# THE CHANCERY COURT OF THE FIRST JUDICIAL DISTRICT OF HINDS COUNTY, MISSISSIPPI

#### STATE OF MISSISSIPPI,

Case No. 2015-1814

Plaintiff,

V.

PURDUE PHARMA L.P.; PURDUE PHARMA INC.; THE PURDUE FREDERICK COMPANY, INC.; TEVA PHARMACEUTICALS USA, INC.; CEPHALON, INC.; JOHNSON & JOHNSON; JANSSEN PHARMACEUTICALS, INC.; ORTHO-MCNEIL-JANSSEN PHARMACEUTICALS, INC. n/k/a JANSSEN PHARMACEUTICALS, INC.; JANSSEN PHARMACEUTICA, INC. n/k/a JANSSEN PHARMACEUTICALS, INC.: ENDO HEALTH SOLUTIONS INC.; ENDO PHARMACEUTICALS, INC.; ALLERGAN PLC f/k/a ACTAVIS PLC; ACTAVIS, INC. f/k/a WATSON PHARMACEUTICALS, INC.; WATSON LABORATORIES, INC.; ACTAVIS LLC; and ACTAVIS PHARMA, INC. f/k/a WATSON PHARMA, INC.; MALLINCKRODT LLC; and SPECGX LLC,

Defendants.



# FINAL CONSENT JUDGMENT AND DISMISSAL WITH PREJUDICE

The State of Mississippi ("*State*") and Teva Pharmaceuticals USA, Inc. ("*Teva*"<sup>1</sup> or "*Defendants*") (together with the State, the "*Parties*," and each a "*Party*") have entered into a consensual resolution of the above-captioned litigation (the "*Action*") pursuant to a settlement agreement entitled Teva Global Opioid Settlement Agreement, dated as of November 22, 2022 (as subsequently updated) (the "*Agreement*"), a copy of which is attached hereto as Exhibit A. The Agreement shall become effective by its terms upon the entry of this Final Consent Judgment (the "*Judgment*") by the Court without trial or adjudication of any contested issue of fact or law, and without finding or admission of wrongdoing or liability of any kind.

#### **RECITALS:**

1. Each Party warrants and represents that it engaged in arm's-length negotiations in good faith. In hereby executing the Agreement, the Parties intend to effect a good-faith settlement.

2. The State has determined that the Agreement is in the public interest.

3. Teva denies the allegations against it and that it has any liability whatsoever to the State, its Subdivisions, its Special Districts, and/or (a) any of the State's or Subdivisions' or Special Districts' departments, agencies, divisions, boards, commissions, districts, instrumentalities of any kind and attorneys, including its Attorney General and any person in his or her official capacity whether elected or appointed to serve any of the foregoing and any agency, person, or other entity claiming by or through any of the foregoing, (b) any public entities, public instrumentalities, public educational institutions, unincorporated districts, fire districts, irrigation districts, and other Special Districts in the State, and (c) any person or entity acting in a *parens patriae*, sovereign,

<sup>&</sup>lt;sup>1</sup> This Consent Judgment resolves litigation as to "Teva" as the term is defined in the Teva Global Opioid Settlement Agreement, which definition includes (i) Teva Pharmaceutical Industries Ltd. and (ii) all of its respective past and present direct or indirect parents, subsidiaries, divisions, affiliates, joint ventures, predecessors, successors, assigns, including but not limited to Teva Pharmaceuticals USA, Inc., the Actavis Generic Entities, and Anda Inc.

quasi-sovereign, private attorney general, *qui tam*, taxpayer, or other capacity seeking relief on behalf of or generally applicable to the general public.

4. The Parties recognize that the outcome of the Action is uncertain and a final resolution through the adversarial process likely will require protracted litigation.

5. The Parties agree to the entry of the injunctive relief terms pursuant to Exhibits P and Q of the Agreement.

6. Therefore, without any admission of liability or wrongdoing by Teva or any other Released Entities (as defined in the Agreement), the Parties now mutually consent to the entry of this Judgment and agree to dismissal of the claims with prejudice pursuant to the terms of the Agreement to avoid the delay, expense, inconvenience, and uncertainty of protracted litigation.

# NOW THEREFORE, IT IS HEREBY ORDERED, ADJUDGED AND DECREED THAT:

In consideration of the mutual promises, terms, and conditions set forth in the Agreement, the adequacy of which is hereby acknowledged by all Parties, it is agreed by and between Defendants and the State, and adjudicated by the Court, as follows:

1. The foregoing Recitals are incorporated herein and constitute an express term of this Judgment.

2. The Parties have entered into a full and final settlement of all Released Claims of Releasors (as defined in the Agreement) against Teva (including but not limited to the State) and the Released Entities pursuant to the terms and conditions set forth in the Agreement.

3. The "Definitions" set forth in Section I of the Agreement are incorporated by reference into this Judgment. The State is a "Settling State" within the meaning of the Agreement. Unless otherwise defined herein, capitalized terms in this Judgment shall have the same meaning given to them in the Agreement.

3

4. The Parties agree that the Court has jurisdiction over the subject matter of the Action and over the Parties with respect to the Action and this Judgment. This Judgment shall not be construed or used as a waiver of any jurisdictional defense Teva or any other Released Entity may raise in any other proceeding.

5. The Court finds that the Agreement was entered into in good faith.

6. The Court finds that entry of this Judgment is in the public interest and reflects a negotiated settlement agreed to by the Parties. The Action is dismissed with prejudice, subject to a retention of jurisdiction by the Court as provided herein and in the Agreement.

7. By this Judgment, the Agreement is hereby approved by the Court, and the Court hereby adopts the Agreement's terms as its own determination of this matter and the Parties' respective rights and obligations.

8. The Court shall have authority to resolve disputes identified in Section XV.G.2 of the Agreement, governed by the rules and procedures of the Court.

9. By this Judgment, the State-Subdivision Agreement, the Mississippi State-Local Government Opioid Litigation Memorandum of Understanding, a copy of which is attached hereto as Exhibit B and as incorporated into the Agreement pursuant to Exhibit O of the Agreement, is hereby approved by the Court as the means by which relevant funds paid pursuant to the Agreement will be divided within the State, subject to the full acceptance by any Subdivision or Special District receiving such funds of the terms of the Agreement, including the releases provided therein.

10. The Parties have satisfied the Condition to Effectiveness of Agreement set forth in Section XI of the Agreement and the Release set forth in Sections V.A, D, and E of the Agreement, as follows:

4

- a. The Attorney General of the State exercised the fullest extent of his or her powers to release Teva and all other Released Entities from all Released Claims pursuant to the release attached hereto as Exhibit B (the "*Release*").
- b. Teva has determined that there is sufficient State participation and sufficient resolution of the Claims of the Litigating Subdivisions and Litigating Special Districts in the Settling States to proceed with the Agreement.
- c. The Settlement Participation Form for each Initial Participating Subdivision and Initial Participating Special District in the State has been delivered to Teva. As stated in the Settlement Participation Form, and for the avoidance of doubt, nothing in the Settlement Participation Form executed by the Participating Subdivisions and Participating Special Districts is intended to modify in any way the terms of the Agreement to which the Participating Subdivisions and Participating Special Districts agree. As stated in the Settlement Participation Form, to the extent the executed version of the Settlement Participation Form differs from the Agreement in any respect, the Agreement controls.
- d. Pursuant to the Settlement Participation Form, each Participating Subdivision and Participating Special District in the State is dismissing with prejudice any Released Claims that it has filed against Teva and the Released Entities.

11. Release. The Parties acknowledge that the Release, which is incorporated by reference herein, is an integral part of this Judgment. Pursuant to the Agreement and the Release and without limitation and to the maximum extent of the power of the State's Attorney General, Teva and the other Released Entities are, as of the Effective Date, hereby released from any and all Released Claims of (a) the State, its Participating Subdivisions, its Participating Special Districts and any of their departments, agencies, divisions, boards, commissions, Subdivisions, districts, instrumentalities of any kind and attorneys, including the State's Attorney General, and any person in his or her official capacity whether elected or appointed to serve any of the foregoing, and any agency, person, or other entity claiming by or through any of the foregoing, (b) any public entities, public instrumentalities, public educational institutions, unincorporated districts, fire districts, irrigation districts, water districts, emergency services districts, library districts, healthcare districts, hospital districts, and Sheriffs and law enforcement districts, library districts, coroner's offices, and public transportation authorities, and other Special Districts in the State,

including those with the regulatory authority to enforce state and federal controlled substances acts or the authority to bring Claims related to Covered Conduct seeking money (including abatement (or remediation and/or restitution)) or revoke a pharmaceutical distribution license, and (c) any person or entity acting in a *parens patriae*, sovereign, quasi-sovereign, private attorney general, qui tam, taxpayer, or other capacity seeking relief, including but not limited to, fines, penalties, or punitive damages, on behalf of or generally applicable to the general public with respect to the State or any Subdivision or Special District in the State, whether or not any of them participate in the Agreement. Pursuant to the Agreement and the Release and to the maximum extent of the State's power, Teva and the other Released Entities are, as of the Effective Date, hereby released from any and all Released Claims of (1) the State, (2) all past and present executive departments, state agencies, divisions, boards, commissions and instrumentalities with the regulatory authority to enforce state and federal controlled substances acts, (3) any of the State's past and present executive departments, agencies, divisions, boards, commissions and instrumentalities that have the authority to bring Claims related to Covered Conduct seeking money (including abatement and/or remediation) or revocation of a pharmaceutical distribution license, (4) any Participating Subdivision, and (5) any Participating Special District. For the purposes of clause (3) above, executive departments, agencies, divisions, boards, commissions, and instrumentalities are those that are under the executive authority or direct control of the State's Governor. Further, the provisions set forth in Section V of the Agreement are incorporated by reference into this Judgment as if fully set forth herein. The Parties acknowledge, and the Court finds, that those provisions are an integral part of the Agreement and this Judgment, and shall govern the rights and obligations of all participants in the settlement. Any modification of those rights and obligations may be made based only on a writing signed by all affected parties and approved by the Court.

12. <u>Release of Unknown Claims</u>. The State expressly waives, releases, and forever discharges any and all provisions, rights, and benefits conferred by any law of any state or territory of the United States or other jurisdiction, or principle of common law, which is similar, comparable, or equivalent to § 1542 of the California Civil Code, which reads:

**General Release; extent.** A general release does not extend to claims that the creditor or releasing party does not know or suspect to exist in his or her favor at the time of executing the release that, if known by him or her, would have materially affected his or her settlement with the debtor or released party.

13. The State may hereafter discover facts other than or different from those which it knows, believes, or assumes to be true with respect to the Released Claims, but the State expressly waived and fully, finally, and forever settled, released and discharged, through the Agreement and Release, any and all Released Claims that may exist as of the Effective Date but which the State does not know or suspect to exist, whether through ignorance, oversight, error, negligence or through no fault whatsoever, and which, if known, would have materially affected the State's decision to enter into the Agreement.

14. Mississippi does not have a statue that bars or releases opioid claims.

15. <u>Costs and Fees.</u> The Parties will bear their own costs and attorneys' fees except as otherwise provided in the Agreement.

16. <u>No Admission of Liability</u>. Defendants are consenting to this Judgment solely for the purpose of effectuating the Agreement, and nothing contained herein may be taken as or construed to be an admission or concession of any violation of law, rule, or regulation, or of any other matter of fact or law, or of any liability or wrongdoing, all of which Defendants expressly deny. No Defendant or Released Entity admits that it caused or contributed to any public nuisance, and no Defendant or Released Entity admits any wrongdoing that was or could have been alleged by the State, its Participating Subdivisions and/or Participating Special Districts, or any other person or entity. No part of this Judgment shall constitute evidence of any liability, fault, or wrongdoing by Defendants or any other Released Entity. The Parties acknowledge that payments made under the Agreement are not a fine, penalty, or payment in lieu thereof and are properly characterized as described in Section VIII.G of the Agreement.

17. <u>No Waiver</u>. This Judgment is entered based on the Agreement without trial or adjudication of any contested issue of fact or law or finding of liability of any kind. This Judgment shall not be construed or used as a waiver of Teva's right, or any other Released Entity's right, to defend itself from, or make any arguments in, any other regulatory, governmental, private individual, or class claims or suits relating to the subject matter or terms of this Judgment. Notwithstanding the foregoing, the State may enforce the terms of this Judgment as expressly provided in the Agreement.

18. <u>No Private Right of Action</u>. This Judgment is not intended for use by any third party for any purpose, including submission to any court for any purpose, except pursuant to Section XV.A of the Agreement. Except as expressly provided in the Agreement, no portion of the Agreement or this Judgment shall provide any rights to, or be enforceable by, any person or entity that is not a Settling State or Released Entity. The State shall allow Participating Subdivisions and Participating Special Districts in the State to notify it of any perceived violations of the Agreement or this Judgment. No Settling State, including the State, may assign or otherwise convey any right to enforce any provision of the Agreement.

19. <u>Admissibility</u>. It is the intent of the Parties that this Judgment not be admissible in other cases against Defendants or binding on Defendants in any respect other than in connection with the enforcement of this Judgment or the Agreement. For the avoidance of doubt, nothing herein shall prohibit Defendants from entering this Judgment or the Agreement into evidence in

any litigation or arbitration concerning (1) Defendants' right to coverage under an insurance contract or (2) the enforcement of the releases provided for by the Agreement and this Judgment.

20. <u>Preservation of Privilege</u>. Nothing contained in the Agreement or this Judgment. and no act required to be performed pursuant to the Agreement or this Judgment, is intended to constitute, cause, or effect any waiver (in whole or in part) of any attorney-client privilege, work product protection, or common interest/joint defense privilege, and each Party agrees that it shall not make or cause to be made in any forum any assertion to the contrary.

21. <u>Mutual Interpretation</u>. The Parties agree and stipulate that the Agreement was negotiated on an arm's-length basis between parties of equal bargaining power and was drafted jointly by counsel for each Party. Accordingly, the Agreement is incorporated herein by reference and shall be mutually interpreted and not construed in favor of or against any Party, except as expressly provided for in the Agreement.

22. <u>Retention of Jurisdiction</u>. The Court shall retain jurisdiction of the Parties for the limited purpose of the resolution of disputes identified in Section XV.G.2 of the Agreement. The Court shall have jurisdiction over Participating Subdivisions and Participating Special Districts in the State for the limited purposes identified in the Agreement.

23. <u>Successors and Assigns</u>. This Judgment is binding on Defendants' successors and assigns.

24. <u>Modification</u>. This Judgment shall not be modified (by the Court, by any other court, or by any other means) without the consent of the State and Defendants, or as provided for in Section XVI.T of the Agreement.

So ORDERED this 1St day of MOVEMBER, 2023.

9

Enter:

By Order:

any Grove

#### **APPROVED, AGREED TO AND PRESENTED BY:**

STATE OF MISSISSIPPI LYNN FITCH, ATTORNEY GENERAL

<u>/s/Tricia Beale</u> Tricia L. Beale, Esq. Special Assistant Attorney General Consumer Protection Division Mississippi Attorney General's Office 1141 Bayview Ave, Suite 402 Biloxi, Mississippi 39530 Telephone: 228-386-4404 tricia.beale@ago.ms.gov

OF COUNSEL:

John L. Davidson, MSB No. 9073 Davidson Bowie, PLLC 200 Concourse, Suite 275 1062 Highland Colony Parkway Ridgeland, Mississippi 39157 Telephone: (601) 932-0028 jdavidson@dbslawfirm.net

Joe Tatum, MSB No. 10308 TATUM WADE, PLLC 124 East Amite Street Jackson, MS 39201 Telephone: (601) 948-7770 Fax: (601) 948-1551 jntatum@aol.com

#### **Counsel for TEVA PHARMACEUTICALS USA, INC.**

/s/ Stephen L. Thomas Stephen L. Thomas, MSB No. 8309 Bradley Arant Boult Cummings LLP Suite 1000, One Jackson Place 188 East Capitol Street Post Office Box 1789 Jackson, MS 39215-1789 Telephone: (601) 948-8000 Facsimile: (601) 948-3000 <u>sthomas@babc.com</u>

Eric W. Sitarchuk Rebecca J. Hillyer Morgan Lewis & Bockius LLP 1701 Market Street Philadelphia, PA 19103 Telephone: (215) 964-5000 eric.sitarchuk@morganlewis.com rebecca.hillyer@morganlewis.com

# TEVA GLOBAL OPIOID SETTLEMENT AGREEMENT

I.	Definitions	
II.	Participation by States and Condition to Preliminary Agreement	
III.	Cessation of Litigation Activities	
IV.	Injunctive Relief	19
v.	Release	19
VI.	Monetary Relief Overview and Maximum Payments	
VII.	Annual Payments to Settlement Fund	
VIII.	Allocation and Use of Settlement Funds	
IX.	Settlement Product	43
X.	Participation by Subdivisions and Special Districts	45
XI.	Condition to Effectiveness of Agreement and Filing of Consent Judgment	49
XII.	Potential Payment Adjustments	50
XIII.	Additional Restitution Amount	51
XIV.	Plaintiffs' Attorneys' Fees and Costs	51
XV.	Enforcement and Dispute Resolution	51
XVI.	Miscellaneous	58

#### TEVA GLOBAL OPIOID SETTLEMENT AGREEMENT

Whereas, the Settling States, Participating Subdivisions, Participating Special Districts, and Teva (as those terms are defined below) share a common desire to resolve disputes between them relating to opioid medications according to the terms set out in this agreement dated as of November 22, 2022 (the "*Agreement*");

Whereas, the Parties, Participating Subdivisions, and Participating Special Districts agree and understand that upon satisfaction of the conditions set forth in Sections II and XI, this Agreement will be binding on the Settling States, Teva, Participating Subdivisions, and Participating Special Districts;

Whereas, the Parties, Participating Subdivisions, and Participating Special Districts agree and understand that this Agreement will then be filed as part of Consent Judgments in the respective courts of each of the Settling States, pursuant to the terms set forth in Section III;

Whereas, the Parties, Participating Subdivisions, and Participating Special Districts agree and understand that they shall at all times act in good faith to implement and execute their obligations under this Agreement and shall not act in any way to purposefully frustrate the right of any party to receive the benefits due under the Agreement;

Whereas, it is recognized that Naloxone Hydrochloride Nasal Spray is a medication that counteracts the life-threatening effects of opioid overdose and significantly reduces opioid-overdose mortality;

Whereas, the Parties, Participating Subdivisions, and Participating Special Districts to this Agreement now desire to avoid further expense and proceedings and to settle their disputes under the terms and conditions of this Agreement as set forth below;

NOW, THEREFORE, IT IS HEREBY AGREED by and between the Parties, Participating Subdivisions, and Participating Special Districts by and through their respective counsel, as follows:

#### I. <u>Definitions</u>

Unless otherwise specified, the following definitions apply:

- 1. *"Abatement Accounts Fund"* means a component of the Settlement Fund described in subsection VIII.F.
- 2. "Actavis Generic Entities" means Actavis LLC (f/k/a Actavis Inc.), Actavis Elizabeth LLC, Actavis Kadian LLC, Actavis Pharma, Inc. (f/k/a Watson Pharma, Inc.), Actavis Kadian LLC, Actavis Laboratories UT, Inc. (f/k/a Watson Laboratories, Inc. Utah), Actavis Mid Atlantic LLC, Actavis Totowa LLC, Actavis Laboratories FL, Inc. (f/k/a Watson Laboratories, Inc. Florida), Actavis South Atlantic LLC, Warner Chilcott Company LLC, and Watson Laboratories, Inc.



- 3. *"Additional Restitution Amount"* means the amount available to Settling States listed in Exhibit M-3 of \$28,669,762.00.
- 4. *"Agreement"* means this Teva Global Opioid Agreement, inclusive of all exhibits.
- 5. *"Alleged Harms"* means the alleged past, present, and future financial or societal and related expenditures arising out of the alleged misuse and abuse of opioid products, non-exclusive examples of which are described in the documents listed on Exhibit A, that have allegedly arisen as a result of the physical and bodily injuries sustained by individuals suffering from opioid-related addiction, abuse, death, and other related diseases and disorders, and that have allegedly been caused by Teva.
- 6. "*Allergan*" means Allergan Finance, LLC (f/k/a Actavis, Inc., which, in turn, was f/k/a/ Watson Pharmaceuticals, Inc.) and Allergan Limited (f/k/a Allergan plc, which, in turn, was f/k/a Actavis plc).
- 7. *"Allergan Global Opioid Settlement Agreement"* means the settlement agreement between and among States, Participating Subdivisions, Participating Special Districts, and Allergan to resolve opioid-related Claims against Allergan and other released entities (as defined therein).
- 8. *"Allocation Statute"* means a state law that governs allocation, distribution, and/or use of some or all of the Settlement Fund amounts allocated to that State and/or its Subdivisions and/or its Special Districts. In addition to modifying the allocation, as set forth in subsection VIII.E.2, an Allocation Statute may, without limitation, contain a Statutory Trust, further restrict expenditure of funds, form an advisory committee, establish oversight and reporting requirements, or address other default provisions and other matters related to the funds. An Allocation Statute is not required to address all three (3) types of funds comprising the Settlement Fund or all default provisions.
- 9. "Annual Payment" means the total amount of the Net Abatement Amount payable into the Settlement Fund by Teva on each Payment Date (including the Initial Year Payment), as calculated by the Settlement Fund Administrator pursuant to subsection VII.B.4 or agreed to pursuant to subsection VII.B.5, which shall not exceed the maximum payment for any given year as set forth in Exhibit M-1. This term does not include the Additional Restitution Amount, the Settlement Product Cash Conversion Amount, or amounts paid pursuant to Section XIV.
- 10. "Appropriate Official" means the official defined in subsection XVI.F.3.
- 11. *"Attorney Fee and Cost Payment"* means the total amount of the Global Settlement Attorney Fee Amount payable by Teva on the Payment Date of each year into the (1) Attorney Fee and Cost Fund, described in Exhibit R, (2) the State Cost Fund described in Exhibit S, and (3) the State Outside Counsel Fee Fund described in



Exhibit T, for attorneys' fees, expenses, and costs of the Settling States, and Participating Subdivisions.

- 12. "*Attorney Fee and Cost Fund*" means an account consisting of \$331,295,027.54 to pay attorneys' fees and costs of Litigating Subdivisions that become Participating Subdivisions and the MDL Expense Fund amounts pursuant to the agreement on attorneys' fees and costs attached as Exhibit R.
- 13. "*Bar*" means either (1) a ruling by the highest court of the State, or the intermediate court of appeals when not subject to further review by the highest court of the State in a State with a single intermediate court of appeals, setting forth the general principle that no Subdivisions or Special Districts in the State may maintain Released Claims against Released Entities, whether on the ground of the Agreement (or the release in it) or otherwise; (2) a law barring Subdivisions and Special Districts in the State from maintaining or asserting Released Claims against Released Entities (either through a direct bar or through a grant of authority to release claims and that authority is exercised in full); or (3) a Settlement Class Resolution in the State with full force and effect. For the avoidance of doubt, a law or ruling that is conditioned or predicated upon payment by a Released Entity (apart from payments by Teva incurred under the Agreement) shall not constitute a Bar.
- 14. "Base Payment" means the payments made pursuant to subsection VII.D.
- 15. "*Case-Specific Resolution*" means either (1) a law barring specified Subdivisions or Special Districts from maintaining Released Claims against Released Entities (either through a direct Bar or through a grant of authority to release claims and that authority is exercised in full) or (2) a ruling by a court of competent jurisdiction over a particular Subdivision or Special District that has the legal effect of barring the Subdivision or Special District from maintaining any Released Claims at issue against Released Entities, whether on the ground of the Agreement (or the release in it) or otherwise. For the avoidance of doubt, a law, ruling, or release that is conditioned or predicated upon a post-Effective Date payment by a Released Entity (apart from payments by Teva incurred under the Agreement or injunctive relief obligations incurred by it) shall not constitute a Case-Specific Resolution.
- 16. "*Claim*" means any past, present or future cause of action, claim for relief, crossclaim or counterclaim, theory of liability, demand, derivative claim, request, assessment, charge, covenant, damage, debt, lien, loss, fine, penalty, restitution, reimbursement, disgorgement, expenses, judgment, right, obligation, dispute, suit, contract, controversy, agreement, parens patriae claim, promise, performance, warranty, omission, or grievance of any nature whatsoever, whether legal, equitable, statutory, regulatory or administrative, whether arising under federal, state or local common law, statute, regulation, guidance, ordinance or principles of equity, whether filed or unfiled, whether asserted or unasserted, whether known or unknown, whether accrued or unaccrued, whether foreseen, unforeseen or unforeseeable, whether discovered or undiscovered, whether suspected or unsuspected, whether fixed or contingent, and whether existing or hereafter arising,



in all such cases, including but not limited to any request for declaratory, injunctive, or equitable relief, compensatory, punitive, or statutory damages, absolute liability, strict liability, restitution, subrogation, contribution, indemnity, apportionment, disgorgement, reimbursement, attorney fees, expert fees, consultant fees, fines, penalties, expenses, costs or any other legal, equitable, civil, administrative, or regulatory remedy whatsoever. Claim does not include any individuals' personal injury or wrongful death cause of action.

- 17. *"Claim Over"* means a Claim asserted by a Non-Released Entity against a Released Entity on the basis of contribution, indemnity, or other claim-over on any theory relating to a Non-Party Covered Conduct Claim asserted by a Releasor.
- 18. "*Compensatory Restitution Amount*" means the aggregate amount of payments by Teva hereunder other than amounts paid as attorneys' fees and costs or identified pursuant to subsection VIII.C as being used to pay attorneys' fees and investigation costs or litigation costs, plus the actual aggregate cost of Settlement Product provided to the Settling States by Teva.
- 19. "*Consent Judgment*" means a state-specific consent judgment, the general terms of which shall be agreed by the Settling States and Teva prior to the Reference Date and shall include (1) approval of this Agreement and (2) the release set forth in Section V, including the full and final resolution of any Released Claims that the Settling State has brought against Released Entities.
- 20. "*Court*" means the respective court for each Settling State to which the Agreement and the Consent Judgment are presented for approval and/or entry as to that Settling State, or the Northern District of Ohio for purposes of administering the Attorney Fee and Cost Fund and any related fee and cost agreements.
- 21. "Covered Conduct" means any actual or alleged act, failure to act, negligence, statement, error, omission, breach of any duty, conduct, event, transaction, agreement, service, work, misstatement, misleading statement, or other activity of any kind whatsoever from the beginning of time through the Reference Date of this Agreement (and any past, present, or future consequence of any such act, failure to act, negligence, statement, error, omission, breach of duty, conduct, event, transaction, agreement, service, work, misstatement, misleading statement, or other activity) arising from or relating in any way to (a) the availability, discovery, research, development, manufacture, packaging, repackaging, marketing, promotion, advertising, labeling, relabeling, recall, withdrawal, distribution, delivery, monitoring, reporting, supply, sale, prescribing, dispensing, physical security, warehousing, use or abuse of, or operating procedures relating to, any Product, or any system, plan, policy, procedure, or advocacy relating to any Product or class of Products, including, but not limited to, any unbranded or branded promotion, marketing, or advertising, unbranded information, patient support or assistance, educational programs, consultancy, research, or other programs, campaigns, lobbying, or grants, sponsorships, charitable donations, or other funding relating to any Product or class of Products; (b) the characteristics,



properties, risks, or benefits of any Product or class of Products; (c) the monitoring, reporting, disclosure, non-monitoring, non-reporting, or non-disclosure to federal, state, or other regulators of orders for any Product or class of Products; (d) the selective breeding, harvesting, extracting, purifying, exporting, importing, applying for quota for, procuring quota for, handling, promoting, manufacturing, processing, packaging, supplying, distributing, converting, or selling of, or otherwise engaging in any activity relating to, precursor or component Products, including but not limited to natural, synthetic, semi-synthetic, or chemical raw materials, starting materials, finished active pharmaceutical ingredients, drug substances, or any related intermediate Products; or (e) diversion control programs or suspicious order monitoring related to any Product. The foregoing is not intended to apply to claims alleging contamination of products.

- 22. "*Covered Special District*" means a Special District that is (1) a school district with K-12 student enrollment of at least 25,000 or 0.12% of a State's population, whichever is greater; (2) a fire district that covers a population of 25,000, or 0.20% of a State's population if a State's population is greater than 18 million (though, if a fire district's population is not easily calculable from state data sources and agreed to between the State and Teva, it is calculated by dividing the population of the county or counties a fire district serves by the number of fire districts in the county or counties); or (3) a healthcare district or hospital district with at least 125 hospital beds in one or more hospitals rendering services in that district.
- 23. "Designated State" means New York.
- 24. *"Effective Date"* means the date sixty (60) days after the Reference Date.
- 25. *"Eligible State*" means a State that is not a Prior Settling State and is thus eligible to participate in this Agreement and become a Settling State.
- 26. *"Enforcement Committee"* means a committee consisting of representatives of the Settling States and of the Participating Subdivisions. Exhibit B contains the organizational bylaws of the Enforcement Committee. Notice pursuant to subsection XVI.P shall be provided when there are changes in membership or contact information.
- 27. *"Exhibit G Participant"* means a Participating Subdivision or Participating Special District that appears in Exhibit G at the relevant point in time. Nothing about the use of the term Exhibit G Participant changes the ability to amend the list of entities listed on Exhibit G pursuant to this Agreement.
- 28. *"Force Majeure Event"* means any event reasonably beyond the control of Teva that prevents Teva from manufacturing or distributing Settlement Product, including wars, hostilities, revolution, riots, civil commotion, national emergency, unavailability of supplies, epidemics, fire, flood, earthquake, force of nature, explosion, terrorist act, embargo, or any act of God, or any law, regulation, ordinance, or other act or order of any court or governmental authority.



- 29. "*Global Settlement Abatement Amount*" means the total abatement amount of \$3,611,561,762.00. (This figure does not reflect the application of the Prior Settlements Credit or potential offsets. It also does not include amounts paid to the Additional Restitution Amount, which may be used for abatement.)
- 30. "*Global Settlement Amount*" means \$4,246,567,371.76 and consists of the Global Settlement Abatement Amount, the Global Settlement Attorney Fee Amount, the Additional Restitution Amount, and the Settlement Product Cash Conversion Amount.
- 31. "*Global Settlement Attorney Fee Amount*" means \$366,335,847.76, which consists of the Attorney Fee and Cost Fund, the State Outside Counsel Fee Fund, and the State Cost Fund.
- 32. *"Implementation Administrator"* means the vendor agreed to by the Parties and retained by Teva and Allergan to provide notice pursuant to subsection X.A and to manage the initial joinder period for Subdivisions and Special Districts, including the issuance and receipt of Settlement Participation Forms.
- 33. *"Implementation Costs"* means the costs for the Implementation Administrator, which shall be paid for pursuant to subsection VI.C.
- 34. *"Incentive A"* means the incentive payment described in subsection VII.E.5.
- 35. *"Incentive B"* means the incentive payment described in subsection VII.E.6.
- 36. *"Incentive C"* means the incentive payment described in subsection VII.E.7.
- 37. *"Incentive D"* means the incentive payment described in subsection VII.E.8.
- 38. *"Incentive Payment"* means the payments made pursuant to subsection VII.E.
- 39. *"Initial Participating Special District"* means a Special District that meets the requirements set forth in subsection X.L.
- 40. *"Initial Participating Subdivision"* means a Subdivision that meets the requirements set forth in subsection X.D.
- 41. *"Initial Participation Date"* means the date ninety (90) days after the Preliminary Agreement Date, unless it is extended by written agreement of Teva and the Enforcement Committee.
- 42. "*Initial Year Payment*" means the first Annual Payment of the Net Abatement Amount payable into the Settlement Fund by Teva on the Payment Date as calculated by the Settlement Fund Administrator pursuant to subsection VII.B.4 or agreed to pursuant to subsection VII.B.5, which shall not exceed the maximum payment for the Initial Year Payment as set forth in Exhibit M-1.



- 43. *"Injunctive Relief Terms"* means the terms described in Section IV and set forth in Exhibit P.
- 44. *"Later Litigating Special District"* means a Special District (or Special District official asserting the right of or for the Special District to recover for Alleged Harms to the Special District and/or the people thereof) that is not a Litigating Special District and that files a lawsuit bringing a Released Claim against a Released Entity, or that adds such a Claim to a pre-existing lawsuit, after the Preliminary Agreement Date. It may also include a Litigating Special District whose Claims were resolved by a Bar or Case-Specific Resolution, which is later revoked following the execution date of this Agreement, when such Litigating Special District takes any affirmative step in its lawsuit other than seeking a stay, removal or dismissal with prejudice.
- 45. *"Later Litigating Subdivision"* means a Subdivision (or Subdivision official asserting the right of or for the Subdivision to recover for Alleged Harms to the Subdivision and/or the people thereof) that is not a Litigating Subdivision and that files a lawsuit bringing a Released Claim against a Released Entity, or that adds such a Claim to a pre-existing lawsuit, after the Preliminary Agreement Date. It may also include a Litigating Subdivision whose Claims were resolved by a Bar or Case-Specific Resolution, which is later revoked following the execution date of this Agreement, when such Litigating Subdivision takes any affirmative step in its lawsuit other than seeking a stay, removal, or dismissal with prejudice.
- 46. *"Later Participating Special District"* means a Participating Special District that meets the requirements of subsection X.M but is not an Initial Participating Special District.
- 47. *"Later Participating Subdivision"* means a Participating Subdivision that meets the requirements of subsection X.E but is not an Initial Participating Subdivision.
- 48. *"Litigating Special District"* means a Special District (or Special District official asserting the right of or for the Special District to recover for Alleged Harms to the Special District and/or the people thereof) that brought any Released Claims against any Released Entities on or before the Preliminary Agreement Date that were not separately resolved prior to that date. Exhibit C includes an agreed list of the Litigating Special Districts. Exhibit C will be updated (including with any corrections) periodically, and a final version of Exhibit C will be attached hereto as of the Effective Date.
- 49. *"Litigating Subdivision"* means a Subdivision (or Subdivision official asserting the right of or for the Subdivision to recover for Alleged Harms to the Subdivision and/or the people thereof) that brought any Released Claims against any Released Entities on or before the Preliminary Agreement Date that were not separately resolved prior to that date. A Prior Settling Subdivision shall not be considered a Litigating Subdivision. Exhibit C includes an agreed list of the Litigating Subdivisions. Exhibit C will be updated (including with any corrections)



periodically, and a final version of Exhibit C will be attached hereto as of the Effective Date.

- 50. "National Arbitration Panel" means the panel described in subsection XV.G.4.
- 51. "*National Disputes*" means the disputes described in subsection XV.G.4.a.
- 52. *"Net Abatement Amount"* means \$2,945,529,111.00, which is the Global Settlement Abatement Amount adjusted for the Prior Settlements Credit pursuant to subsection VII.C.2.
- 53. *"Non-Litigating Covered Special District"* means a Covered Special District that is not a Litigating Special District.
- 54. *"Non-Litigating Special District"* means a Special District that is neither a Litigating Special District nor a Later Litigating Special District.
- 55. *"Non-Litigating Subdivision"* means a Subdivision that is not (1) a Litigating Subdivision, (2) a Later Litigating Subdivision, or (3) a Prior Settling Subdivision.
- 56. *"Non-Participating Special District"* means a Special District that is not a Participating Special District.
- 57. *"Non-Participating Subdivision"* means a Subdivision that is not a Participating Subdivision. For the avoidance of doubt, Non-Participating Subdivision also includes Prior Settling Subdivisions.
- 58. *"Non-Party Covered Conduct Claim"* means a Claim against any Non-Released Entity involving, arising out of, or related to Covered Conduct (or conduct that would be Covered Conduct if engaged in by a Released Entity).
- 59. *"Non-Party Settlement"* means a settlement by any Releasor that settles any Non-Party Covered Conduct Claim and includes a release of any Non-Released Entity.
- 60. *"Non-Released Entity"* means an entity that is not a Released Entity.
- 61. *"Non-Settling State"* means a State that is an Eligible State but not a Settling State.
- 62. "Opioid Remediation" means care, treatment, and other programs and expenditures (including reimbursement for past such programs or expenditures except where this Agreement restricts the use of funds solely to future Opioid Remediation) designed to (1) address the misuse and abuse of opioid products, (2) treat or mitigate opioid use or related disorders, or (3) mitigate other alleged effects of the opioid abuse crisis, including on those injured as a result of the opioid abuse crisis. Exhibit E provides a non-exhaustive list of expenditures that qualify as being paid for Opioid Remediation. Qualifying expenditures may include reasonable related administrative expenses.



- 63. "*Participating Special District*" means a Special District that signs the Settlement Participation Form annexed hereto as Exhibit K and meets the requirements for becoming a Participating Special District under Section X. Participating Special Districts include both Initial Participating Special Districts and Later Participating Special Districts.
- 64. *"Participating Subdivision"* means a Subdivision that signs a Settlement Participation Form annexed hereto as Exhibit K and meets requirements for becoming a Participating Subdivision under Section X. Participating Subdivisions include both Initial Participating Subdivisions and Later Participating Subdivisions.
- 65. "Parties" means Teva and the Settling States (each, a "Party").
- 66. "*Payment Date*" means the date on which Teva makes its Annual Payments (including its Initial Year Payment), Additional Restitution Payments, Settlement Product Cash Conversion Amount, and Attorney Fee and Cost Payments, pursuant to Section VII and XIII and Exhibit M. The first Payment Date is thirty (30) days after the Effective Date. The second Payment Date is July 15, 2024. The Payment Date is July 15 in all subsequent years.
- 67. "*Payment Year*" means the calendar year during which the applicable Annual Payment is due pursuant to subsection VII.B. Payment Year 1 is 2023, Payment Year 2 is 2024 and so forth. References to payment "for a Payment Year" mean the Annual Payment due that year. References to eligibility "for a Payment Year" mean eligibility in connection with the Annual Payment due during that year.
- 68. "*Preliminary Agreement Date*" means the date on which Teva gives notice to the Settling States and MDL Plaintiffs' Executive Committee of its determination that a sufficient number of States have agreed to be Settling States to proceed with notice pursuant to subsection X.A. This date shall be no more than fourteen (14) days after the end of the notice period to States (as set forth in subsection II.A) unless it is extended by written agreement of Teva and the Enforcement Committee.
- 69. "*Primary Subdivision*" means a Subdivision that has a population of 30,000 or more. A list of Primary Subdivisions in each State is provided in Exhibit I, and such list shall be updated if any Primary Subdivision is inadvertently missed or included.
- 70. *"Prior Settlements Credit"* means the credit of \$666,032,651.00, reflecting that the allocations for Prior Settling States and Prior Settling Subdivisions for Claims related to the Covered Conduct against Teva and/or other Released Entities were or will be separately settled. The credit is applied pursuant to subsection VI.A.1.



- 71. *"Prior Settling State"* means Florida, Louisiana, Rhode Island, Texas, and West Virginia and all Subdivisions and Special Districts within those States, and Oklahoma,<sup>1</sup> whose Claims were released as part of those States' settlements
- 72. *"Prior Settling Subdivision"* means the City and County of San Francisco, California, Cuyahoga County, Ohio, and Summit County, Ohio.
- 73. "Product" means any chemical substance, whether used for medicinal or nonmedicinal purposes, and whether natural, synthetic, or semi-synthetic, or any finished pharmaceutical product made from or with such substance, that is an opioid or opiate, as well as any product containing any such substance. It also includes: 1) the following when used in combination with opioids or opiates: benzodiazepine, carisoprodol, zolpidem, or gabapentin; and 2) a combination or "cocktail" of any stimulant or other chemical substance prescribed, sold, bought, or dispensed to be used together that includes opioids or opiates. For the avoidance of doubt, "Product" does not include benzodiazepine, carisoprodol, zolpidem, or gabapentin when not used in combination with opioids or opiates. "Product" includes but is not limited to any substance consisting of or containing buprenorphine, codeine, fentanyl, hydrocodone, hydromorphone, meperidine, methadone, morphine, naloxone, naltrexone, oxycodone, oxymorphone, pentazocine, propoxyphene, tapentadol, tramadol, opium, heroin, carfentanil, any variant of these substances, or any similar substance. "Product" also includes any natural, synthetic, semisynthetic or chemical raw materials, starting materials, finished active pharmaceutical ingredients, drug substances, and any related intermediate products used or created in the manufacturing process for any of the substances described in the preceding sentence.
- 74. *"Reference Date"* means the date on which Teva is to inform the Settling States and MDL Plaintiffs' Executive Committee of its determination whether there is sufficient resolution of Claims and potential Claims at the Subdivision level to go forward with the settlement. The Reference Date shall be no later than thirty (30) days after the Initial Participation Date, unless it is extended by written agreement of Teva and the Enforcement Committee.
- 75. *"Released Claims"* means any and all Claims that directly or indirectly are based on, arise out of, or in any way relate to or concern the Covered Conduct occurring prior to the Reference Date. Without limiting the foregoing, "Released Claims" include any Claims that have been asserted against the Released Entities by any Settling State or any of its Litigating Subdivisions or Litigating Special Districts in any federal, state or local action or proceeding (whether judicial, arbitral, or administrative) based on, relating to, in whole or in part, the Covered Conduct, or any such Claims that could be or could have been asserted now or in the future in those actions or in any comparable action or proceeding brought by a State, any of



<sup>&</sup>lt;sup>1</sup> Claims of Oklahoma Subdivisions and Special Districts were not released as part of Teva's settlement with Oklahoma and therefore have the opportunity to participate. Terms related to Oklahoma Subdivisions and Special Districts are to be addressed in Exhibit H, which shall be prepared by Teva and presented to the Oklahoma Subdivisions and Special Districts during the notice period to States.

its Subdivisions or Special Districts, or any Releasors (whether or not such State, Subdivision, Special District, or Releasor has brought such action or proceeding). Released Claims also include all Claims against Released Entities asserted in any proceeding to be dismissed pursuant to the Agreement, whether or not such claims relate to Covered Conduct. "Released Claims" shall be interpreted broadly. This Agreement does not release Claims by private individuals. Claims by private individuals shall be treated in accordance with applicable law. Released Claims is also used herein to describe Claims brought by a Later Litigating Subdivision or other non-party Subdivision or Special District that would have been Released Claims if they had been brought by a Releasor against a Released Entity.

- 76. *"Released Entities"* means Teva; and (1) all of Teva's respective past and present direct or indirect parents, subsidiaries, divisions, affiliates, joint ventures (but excluding joint venture partners), predecessors, successors and assigns; (2) Teva's insurers (solely in their role as insurers with respect to the Released Claims); and (3) Teva's past and present officers, directors, members, shareholders (solely in their capacity as shareholders of the foregoing entities), partners, trustees, employees, agents and attorneys (for actions that occurred during and related to their work for, or employment with, Teva). Any person or entity described in clauses (2)-(3) shall be a Released Entity solely in the capacity described in such clause. A list of all of the indirect parents, subsidiaries, affiliates and joint ventures released pursuant to clause (1) is attached as Exhibit J. For the avoidance of doubt, any entity acquired, or joint venture entered into, by Teva after the Reference Date is not a Released Entity, regardless of whether they are listed on Exhibit J.
- 77. "Releasors" means (1) each Settling State; (2) each Participating Subdivision; (3) each Participating Special District; and (4) without limitation and to the maximum extent of the power of each Settling State's Attorney General and/or Participating Subdivision and Participating Special District to release Claims, (a) the Settling State's, Participating Subdivision's, and Participating Special District's departments, agencies, divisions, boards, commissions, Subdivisions, districts, instrumentalities of any kind and attorneys, including its Attorney General, and any person in their official capacity whether elected or appointed to serve any of the foregoing and any agency, person, or other entity claiming by or through any of the foregoing, (b) any public entities, public instrumentalities, public educational institutions, unincorporated districts, fire districts, irrigation districts, water districts, emergency services districts, school districts, healthcare districts, hospital districts, Sheriffs and law enforcement districts, library districts, coroner's offices, and public transportation authorities, and other Special Districts in a Settling State, including those with the regulatory authority to enforce state and federal controlled substances acts or the authority to bring Claims related to Covered Conduct seeking money (including abatement (or remediation and/or restitution)) or revoke a pharmaceutical distribution license, and (c) any person or entity acting in a parens patriae, sovereign, quasi-sovereign, private attorney general, qui tam, taxpayer, or other capacity seeking relief, including but not limited to, fines, penalties, or punitive damages, on behalf of or generally applicable to the general public with respect to a Settling State or a Subdivision or Special District in a Settling State,



whether or not any of them participate in the Agreement. "Releasors" does not include persons acting in an individual capacity, regardless of the type of relief sought. The inclusion of a specific reference to a type of entity in this definition shall not be construed as meaning that the entity is not a Subdivision. In addition to being a Releasor as provided herein, Participating Subdivisions and Participating Special Districts shall also provide a Settlement Participation Form providing for a release to the fullest extent of the Participating Subdivision's and Participating Special District's authority, which is attached as Exhibit K. Each Settling State's Attorney General represents that he or she has or has obtained (or will obtain no later than the Effective Date) the authority set forth in the Representation and Warranty subsection of Section V.

- 78. *"Revocation Event"* means with respect to a Bar, Settlement Class Resolution, or Case-Specific Resolution, a legislative amendment or a revocation, rescission, reversal, overruling, or interpretation that in any way limits the effect of such Bar, Settlement Class Resolution, or Case-Specific Resolution on Released Claims or any other action or event that otherwise deprives the Bar, Settlement Class Resolution or Case-Specific Resolution of force or effect in any material respect.
- "Settlement Class Resolution" means a class action resolution in a court of 79. competent jurisdiction in a Settling State with respect to a class of Subdivisions and Special Districts in that State that (1) conforms with that Settling State's statutes, case law, and/or rules of procedure regarding class actions; (2) is approved and entered as an order of a court of competent jurisdiction in that State and has become final as defined in "State-Specific Finality"; (3) is binding on all Non-Participating Subdivisions and Non-Participating Special Districts in that State (other than opt outs as permitted under the next sentence); (4) provides that all such Non-Participating Subdivisions or Non-Participating Special Districts may not bring Released Claims against Released Entities, whether on the ground of the Agreement (or the releases herein) or otherwise; and (5) does not impose any costs or obligations on Teva other than those provided for in the Agreement, or contain any provision inconsistent with any provision of the Agreement. If applicable state law requires that opt-out rights be afforded to members of the class, a class action resolution otherwise meeting the foregoing requirements shall qualify as a Settlement Class Resolution unless Subdivisions collectively representing more than 1% of the total population of all of that State's Subdivisions listed in Exhibit G opt out. In seeking certification of any Settlement Class, the applicable State and Participating Subdivisions shall make clear that certification is sought solely for settlement purposes and shall have no applicability beyond approval of the settlement for which certification is sought. Nothing in this Agreement constitutes an admission by any Party that class certification would be appropriate for litigation purposes in any case.
- 80. *"Settlement Fund"* means the interest-bearing fund established under the Agreement into which Annual Payments by Teva are made pursuant to Section VII. The Settlement Fund comprises the Abatement Accounts Fund, State Fund, and Subdivision Fund.



- 81. "Settlement Fund Administrator" means the entity that determines the Annual Payments (including calculating Incentive Payments pursuant to Section VI and any amounts subject to offset pursuant to Sections VII.C and XII), and administers and distributes amounts into the Settlement Fund. It shall also administer and distribute the Additional Restitution Amount pursuant to Section XIII. The duties of the Settlement Fund Administrator shall be governed by this Agreement. Prior to the Initial Participation Date, the Parties shall agree to selection and removal processes for and a detailed description of the Settlement Fund Administrator's duties all of which shall be appended to the Agreement as Exhibit L.
- 82. "Settlement Fund Administrator Costs" means any costs and fees associated with or arising out of the duties of the Settlement Fund Administrator with regard to Teva and Allergan's payments to the Settlement Fund as described in Exhibit L and elsewhere in this Agreement, including those arising from the use of a bank or other financial institution to receive and disburse payments.
- 83. *"Settlement Fund Escrow"* means the interest-bearing escrow fund established pursuant to this Agreement to hold disputed payments made under this Agreement.
- 84. "Settlement Participation Form" means the form attached as Exhibit K that Participating Subdivisions and Participating Special Districts must execute and provide to Teva and the Implementation Administrator or Settlement Fund Administrator, and which shall (1) make such Participating Subdivisions and Participating Special Districts signatories to this Agreement, (2) include a full and complete release of any and all of such Participating Subdivisions' and Participating Special Districts' Claims and (3) require prompt cessation of litigation activity as set forth in Section III, and request for dismissal with prejudice of any Released Claims that have been filed against Released Entities by any such Participating Subdivisions or Participating Special Districts within fourteen (14) business days after the Reference Date.
- 85. *"Settlement Payment Schedule"* means the schedule of payments attached to this Agreement as Exhibit M. Actual payment amounts are subject to adjustments consistent with this Agreement.
- 86. "Settlement Product" means finished good kits (two (2) devices per kit) of "Naloxone Hydrochloride Nasal Spray" (4 mg strength) that is listed in Teva's then-current generics catalog, which can be viewed at www.tevagenerics.com, and is provided to the Settling State as part of the settlement, at no cost as set forth in Section IX and Exhibit D.
- 87. "Settlement Product Cash Conversion Amount" means the resulting dollar amount from when a Settling State has elected to convert all or a portion of its Settlement Product allocation into a cash payment pursuant to Section IX and Exhibit D. The aggregate, maximum amount that could be paid from the conversion of Settlement Product into cash is \$240,000,000.00.



- 88. *"Settlement Product Election Form"* means the form a Settling State uses to submit its election of the Settling State's allocation of Settlement Product or cash conversion of Settlement Product pursuant to Section IX and Exhibit D.
- 89. *"Settling State"* means any Eligible State that has entered into this Agreement.
- 90. "*Special District*" means (1) formal and legally recognized sub-entities of a State recognized by the U.S. Census Bureau<sup>2</sup> and those listed on Exhibit C, and (2) any person, official, or entity thereof acting in an official capacity. Special Districts do not include sub-entities of a State that provide general governance for a defined area that would qualify as a Subdivision. Entities that include any of the following words or phrases in its name shall not be considered a Special District: mosquito, pest, insect, spray, vector, animal, air quality, air pollution, clean air, coastal water, tuberculosis, and sanitary.
- 91. "*State*" means any state of the United States of America, the District of Columbia, American Samoa, Guam, the Northern Mariana Islands, Puerto Rico, and the U.S. Virgin Islands. Additionally, the use of non-capitalized "state" to describe something (e.g., "state court") shall also be read to include parallel entities in commonwealths, territories, and the District of Columbia (e.g., "territorial court").
- 92. *"State Allocation Percentage"* means the allocation percentages for Eligible States as set forth in Exhibit F-2, which have been adjusted from the State Global Allocation Percentages to account for the Prior Settlements Credit.
- 93. *"State Cost Fund"* means the fund totaling \$6,371,058.22 and described in Exhibit S.
- 94. *"State Global Allocation Percentage"* means the allocation percentages for all States as set forth in Exhibit F-1, which represents allocations before the Prior Settlements Credit is applied.
- 95. *"State Fund"* means a component of the Settlement Fund described in subsection VIII.D.
- 96. *"State Outside Counsel Fee Fund"* means the fund totaling \$28,669,762.00 and described in Exhibit T.
- 97. *"State-Specific Finality"* means, with respect to the Settling State in question:
  - a. the Agreement and the Consent Judgment have been approved and entered by the Court as to Teva, including the release of all Released Claims against Released Entities as provided in this Agreement;



<sup>&</sup>lt;sup>2</sup> All such entities are found on the "Special District," "School District," and "DEP School District" tabs of the Census Bureau's 2017 Government Units Listing spreadsheet available at https://www2.census.gov/programs-surveys/gus/datasets/2017/govt\_units\_2017.ZIP.

- b. for all lawsuits brought by the Settling State against Released Entities for Released Claims, either previously filed or filed as part of the entry of the Consent Judgment, the Court has stated in the Consent Judgment or otherwise entered an order finding that all Released Claims against Released Entities asserted in the lawsuit have been resolved by agreement; and
- c. (1) the time for appeal or to seek review of or permission to appeal from the approval and entry as described in subsection (a) hereof and entry of such order described in subsection (b) hereof has expired; or (2) in the event of an appeal, the appeal has been dismissed or denied, or the approval and entry described in (a) hereof and the order described in subsection (b) hereof have been affirmed in all material respects (to the extent challenged in the appeal) by the court of last resort to which such appeal has been taken and such dismissal or affirmance has become no longer subject to further appeal (including, without limitation, review by the United States Supreme Court).
- 98. "State-Subdivision Agreement" means an agreement that a Settling State reaches with the Subdivisions in that State regarding the allocation, distribution, and/or use of funds allocated to that State and to Exhibit G Participants in that State. A State-Subdivision Agreement shall be effective if approved pursuant to the provisions of Exhibit O or if adopted by statute. Preexisting agreements addressing funds other than those allocated pursuant to this Agreement shall qualify if the approval requirements of Exhibit O are met. A State and its Subdivisions may revise, supplement, or refine a State-Subdivision Agreement if approved pursuant to the provisions of Exhibit O or if adopted by statute.
- 99. "*Statewide Payment Amount*" means the amount from an Annual Payment to be paid to a Settling State, its separate types of funds (if applicable), and its Exhibit G Participants.
- 100. "*Statutory Trust*" means a trust fund established by state law to receive funds allocated to a State's Abatement Accounts Fund and restrict their expenditure to Opioid Remediation purposes subject to reasonable administrative expenses. A State may give a Statutory Trust authority to allocate one or more of the three Settlement Funds, but this is not required.
- 101. "*Subdivision*" means (1) a formal and legally recognized sub-entity of a State that provides general governance for a defined area, such as a municipality, county, parish, city, town, incorporated township, village, borough, or any other entities that provide municipal-type government within a State, and (2) any person, official, or entity thereof acting in an official capacity on behalf of the Subdivision (including, without limitation, district attorneys, county attorneys, city attorneys, Sheriffs, and any other official, employee, or representative). Unless otherwise specified, "Subdivision" includes all functional counties and parishes and other functional levels of sub-entities of a State that provide general governance for a defined area. Historic, non-functioning sub-entities of a State (such as Connecticut



counties) are not Subdivisions, unless the entity has filed a lawsuit that includes a Released Claim against a Released Entity in a direct, parens patriae, or any other capacity. For purposes of this Agreement, the term Subdivision does not include Special Districts.

- 102. "Subdivision and Special District Allocation Percentage" means for Subdivisions and Special Districts in a Settling State that are eligible to receive an allocation from the Subdivision Fund pursuant to subsection VIII.D or subsection VIII.E, the percentage as set forth in Exhibit G. The aggregate Subdivision and Special District Allocation Percentage of all Subdivisions and Special Districts receiving a Subdivision and Special District Allocation Percentage in each State shall equal 100%. Immediately upon the effectiveness of any State-Subdivision Agreement, Allocation Statute, Statutory Trust, or voluntary redistribution allowed by subsection VIII.E.3 (or upon the effectiveness of an amendment to any State-Subdivision Agreement, Allocation Statute, Statutory Trust, or voluntary redistribution allowed by subsection VIII.E.3) that addresses allocation from the Subdivision Fund, whether before or after the Initial Participation Date, Exhibit G will automatically be amended to reflect the allocation from the Subdivision Fund pursuant to the State-Subdivision Agreement, Allocation Statute, Statutory Trust, or voluntary redistribution allowed by subsection VIII.E.3. The Subdivision and Special District Allocation Percentages contained in Exhibit G may not change once notice is distributed pursuant to subsection X.A, except upon the effectiveness of any State-Subdivision Agreement, Allocation Statute, Statutory Trust, or voluntary redistribution allowed by subsection VIII.E.3 (or upon the effectiveness of an amendment to any State-Subdivision Agreement, Allocation Statute, Statutory Trust, or voluntary redistribution allowed by subsection VIII.E.3) that addresses allocation from the Subdivision Fund. For the avoidance of doubt, no Subdivision or Special District not listed on Exhibit G shall receive an allocation from the Subdivision Fund and no provision of this Agreement shall be interpreted to create such an entitlement.
- 103. "Subdivision Fund" means a component of the Settlement Fund described in subsection VIII.D.
- 104. *"Teva"* means (i) Teva Pharmaceutical Industries Ltd. and (ii) all of its respective past and present direct or indirect parents, subsidiaries, divisions, affiliates, joint ventures, predecessors, successors, assigns, including but not limited to Teva Pharmaceuticals USA, Inc., the Actavis Generic Entities, and Anda Inc.
- 105. *"Threshold Motion"* means a motion to dismiss or equivalent dispositive motion made at the outset of litigation under applicable procedure. A Threshold Motion must include as potential grounds for dismissal, any applicable Bar or the relevant release by a Settling State, Participating Subdivision, or Participating Special District provided under this Agreement and, where appropriate under applicable law, any applicable limitations defense.



## II. Participation by States and Condition to Preliminary Agreement

- A. *Notice to States.* On November 22, 2022, this Agreement shall be distributed to all Eligible States. The Eligible States' Attorneys General shall then have a period of thirty (30) days to decide whether to become Settling States. Eligible States will decide whether to become Settling States for both this Agreement and the Allergan Global Opioid Settlement Agreement, or decline participation in both settlements. If a State is only an Eligible State with respect to one of the Agreement for which it is an Eligible State. States that determine to become Settling States shall so notify the Enforcement Committee and Teva within thirty (30) days after November 22, 2022, and shall further commit to obtaining any necessary additional State releases prior to the Effective Date. This notice period for States may be extended by written agreement of Teva and the Enforcement Committee.
- **B.** *Ineligible States.* Non-Settling States and Prior Settling States shall not be eligible for any payments or have any rights in connection with this Agreement, except for Subdivisions and Special Districts within Oklahoma as specified in Exhibit H.
- C. *Condition to Preliminary Agreement.* Following the notice period to Eligible States set forth in subsection II.A above, Teva shall determine on or before the Preliminary Agreement Date whether, in its sole discretion enough States have agreed to become Settling States to proceed with notice to Subdivisions as set forth in Section X below. The determination to proceed shall be in the sole discretion of Teva and may be based on any criteria or factors deemed relevant by Teva. If Teva determines that this condition has been satisfied, and that notice to the Subdivisions should proceed, it will so notify the Settling States by providing notice to the Enforcement Committee on the Preliminary Agreement Date. If Teva determines that this condition has not been satisfied, it will so notify the Settling States by providing notice to the Enforcement Committee, and this Agreement will have no further effect and all releases and other commitments or obligations contained herein will be void other than Teva's funding of Implementation Costs incurred to date. The Preliminary Agreement Date may be extended by written agreement of Teva and the Enforcement Committee.
- **D.** *Later Joinder by States.* After the Preliminary Agreement Date, an Eligible State may only become a Settling State with the consent of Teva, in its sole discretion. If a State becomes a Settling State more than thirty (30) days after the Preliminary Agreement Date, the Subdivisions and Special Districts in that State that become Participating Subdivisions and Participating Special Districts within ninety (90) days of the State becoming a Settling State shall be considered Initial Participating Subdivisions or Initial Participating Special Districts.

# III. <u>Cessation of Litigation Activities</u>

**A.** Following the Preliminary Agreement Date, if Teva has determined to proceed with notice pursuant to subsection X.A, all Litigating States that intend to become Settling States and that are engaged in or have engaged in discovery and/or substantive motion practice ("*Active Litigation*") against a Released Entity shall make reasonable efforts to



immediately cease litigation activity (e.g., written and document discovery, depositions, expert disclosures, and motion practice) against Teva, where feasible, or to minimize litigation activity by means of agreed deadline extensions and agreed postponement of depositions, document productions, and motion practice. Teva shall cooperate in such efforts. The obligations under this subsection do not extend past the Reference Date if Teva determines it is not going forward with the Agreement. This subsection III.A does not apply to Litigating States with a trial date within six (6) months of the Preliminary Agreement Date, though such Litigating States and Teva shall engage in good faith discussions regarding the potential cessation of litigation activity.

- B. Following the execution of the Settlement Participation Form, attached as Exhibit K, indicating its intention to participate in the global settlement, a Litigating Subdivision or Litigating Special District shall take reasonable steps to immediately cease all litigation activity (e.g., written and document discovery, depositions, expert disclosures, and motion practice) against Teva, where feasible, or minimize litigation activity by means of an agreed upon temporary "stay" of litigation and/or deadline extensions or postponement of litigation activity including depositions, document productions, and motion practice, unless the Litigating Subdivision or Litigating Special District reasonably concludes that it would be prejudiced by doing so. Teva shall cooperate in such efforts. The obligations under this subsection do not extend past the Reference Date if Teva determines it is not going forward with the settlement. This paragraph III.B does not apply to Litigating Subdivisions and Litigating Special Districts with a trial date within six (6) months of the Preliminary Agreement Date, though such Litigating Subdivisions and Litigating Special Districts and Teva shall engage in good faith discussions regarding the potential cessation of litigation activity.
- C. Following the Reference Date, the Settling States shall endeavor to file Consent Judgments (the contents of which must be agreed upon with Teva) within thirty (30) days of the Reference Date. Participating Subdivisions and Participating Special Districts, as applicable, shall request dismissal of their actions with prejudice within fourteen (14) days of the Reference Date. The Settling States, Participating Subdivisions, and Participating Special Districts shall use best efforts to get Consent Judgments or orders of dismissal with prejudice, as applicable, entered promptly after filing.

## IV. <u>Injunctive Relief</u>

**A.** *Entry of Injunctive Relief.* As part of the Consent Judgment, the Parties agree to the Injunctive Relief Terms attached as Exhibit P.

## V. <u>Release</u>

A. *Scope.* As of the Effective Date, the Released Entities will be released and forever discharged from all of the Releasors' Released Claims. Each Settling State (for itself and its Releasors) and Participating Subdivision (for itself and its Releasors), and Participating Special District (for itself and its Releasors) will, on or before the Effective Date, absolutely, unconditionally, and irrevocably covenant not to bring, file, or claim, or to cause, assist in bringing, or permit to be brought, filed, or claimed, or to otherwise seek to



establish liability for any Released Claims against any Released Entity in any forum whatsoever. The releases provided for in the Agreement are intended to be broad and shall be interpreted so as to give the Released Entities the broadest possible bar against any liability relating in any way to Released Claims and extend to the full extent of the power of each Settling State and its Attorney General to release Claims. The Release shall be a complete bar to any Released Claim.

- **B.** Claim Over and Non-Party Settlement.
  - 1. *Statement of Intent.* It is the intent of the Parties that:
    - a. Released Entities should not seek contribution or indemnification (other than pursuant to an insurance contract) from other parties for their payment obligations under this Agreement;
    - b. the payments made under this Agreement shall be the sole payments made by the Released Entities to the Releasors involving, arising out of, or related to Covered Conduct (or conduct that would be Covered Conduct if engaged in by a Released Entity);
    - c. Claims by Releasors against non-Parties should not result in additional payments by Released Entities, whether through contribution, indemnification or any other means; and
    - d. the Settlement meets the requirements of the Uniform Contribution Among Joint Tortfeasors Act and any similar state law or doctrine that reduces or discharges a released party's liability to any other parties. Any amounts payable by Teva pursuant to this Agreement, including but not limited to the Net Abatement Amount and any attorneys' fees, shall not be reduced or otherwise affected by any obligation by Teva to pay any contractual indemnity or agreed-to contribution amount to Allergan.

The provisions of this subsection V.B are intended to be implemented consistent with these principles. This Agreement and the releases and dismissals provided for herein are made in good faith.

- 2. *Contribution/Indemnity Prohibited.* No Released Entity shall seek to recover for amounts paid under this Agreement based on indemnification, contribution, or any other theory from a manufacturer, pharmacy, hospital, pharmacy benefit manager, health insurer, third-party vendor, trade association, distributor, or health care practitioner, provided that a Released Entity shall be relieved of this prohibition with respect to any entity that asserts a Claim Over against it. For the avoidance of doubt, nothing herein shall prohibit a Released Entity from recovering amounts owed pursuant to insurance contracts.
- 3. *Non-Party Settlement*. To the extent that, on or after the Reference Date, any Releasor enters into a Non-Party Settlement, including in any bankruptcy case or





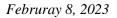
through any plan of reorganization (whether individually or as a class of creditors), the Releasor will include (or in the case of a Non-Party Settlement made in connection with a bankruptcy case, will cause the debtor to include), unless prohibited from doing so under applicable law, in the Non-Party Settlement a prohibition on contribution or indemnity of any kind substantially equivalent to that required from Teva in subsection V.B.2, or a release from such Non-Released Entity in favor of the Released Entities (in a form equivalent to the releases contained in this Agreement) of any Claim Over. However, and notwithstanding the foregoing, this provision shall not preclude Allergan from seeking indemnification under its agreement with Teva. The obligation to obtain the prohibition and/or release required by this subsection is a material term of this Agreement.

- 4. *Claim Over*. In the event that any Releasor obtains a judgment with respect to Non-Party Covered Conduct against a Non-Released Entity that does not contain a prohibition like that in subsection V.B.3, or any Releasor files a Non-Party Covered Conduct Claim against a Non-Released Entity in bankruptcy or a Releasor is prevented for any reason from obtaining a prohibition/release in a Non-Party Settlement as provided in subsection V.B.3, and such Non-Released Entity asserts a Claim Over against a Released Entity, that Releasor and Teva shall take the following actions to ensure that the Released Entities do not pay more with respect to Covered Conduct to Releasors or to Non-Released Entities than the amounts owed under this Agreement by Teva:
  - a. Teva shall notify that Releasor of the Claim-Over within sixty (60) days of the assertion of the Claim-Over or sixty (60) days of the Effective Date of this Agreement, whichever is later;
  - b. Teva and that Releasor shall meet and confer concerning the means to hold Released Entities harmless and ensure that it is not required to pay more with respect to Covered Conduct than the amounts owed by Teva under this Agreement;
  - c. That Releasor and Teva shall take steps sufficient and permissible under the law of the State of the Releasor to hold Released Entities harmless from the Claim-Over and ensure Released Entities are not required to pay more with respect to Covered Conduct than the amounts owed by Teva under this Agreement. Such steps may include, where permissible:
    - (i) Filing of motions to dismiss or such other appropriate motion by Teva or Released Entities, and supported by Releasors, in response to any Claim filed in litigation or arbitration;
    - (ii) Reduction of that Releasor's Claim and any judgment it has obtained or may obtain against such Non-Released Entity by whatever amount or percentage is necessary to extinguish such Claim-Over under applicable law, up to the amount that Releasor has obtained,



may obtain, or has authority to control from such Non-Released Entity;

- (iii) Placement into escrow of funds paid by the Non-Released Entities such that those funds are available to satisfy the Claim-Over;
- (iv) Return of monies paid by Teva to that Releasor under this Agreement to permit satisfaction of a judgment against or settlement with the Non-Released Entity to satisfy the Claim-Over;
- Payment of monies to Teva by that Releasor to ensure it is held harmless from such Claim-Over, up to the amount that Releasor has obtained, may obtain, or has authority to control from such Non-Released Entity;
- (vi) Credit to Teva under this Agreement to reduce the overall amounts to be paid under the Agreement such that it is held harmless from the Claim-Over; and
- (vii) Such other actions as that Releasor and Teva may devise to hold Teva harmless from the Claim Over.
- d. The actions of that Releasor and Teva taken pursuant to paragraph (c) must, in combination, ensure Teva is not required to pay more with respect to Covered Conduct than the amounts owed by Teva under this Agreement.
- e. In the event of any dispute over the sufficiency of the actions taken pursuant to paragraph (c), that Releasor and Teva may seek review by the National Arbitration Panel, provided that, if the Parties agree, such dispute may be heard by the state Court where the relevant Consent Judgment was filed. The National Arbitration Panel shall have authority to require Releasors to implement a remedy that includes one or more of the actions specified in paragraph (c) sufficient to hold Released Entities fully harmless. In the event that the panel's actions do not result in Released Entities being held fully harmless, Teva shall have a Claim for breach of this Agreement by Releasors, with the remedy being payment of sufficient funds to hold Teva harmless from the Claim Over. For the avoidance of doubt, the prior sentence does not limit or eliminate any other remedy that Teva may have.
- 5. To the extent that the Claim Over is based on a contractual indemnity, the obligations under subsection V.B.4 shall extend solely to a Non-Party Covered Conduct Claim against a pharmacy, clinic, hospital or other purchaser or dispenser of Products, a manufacturer that sold Products, a consultant, and/or a pharmacy benefit manager or other third-party payor. Teva shall notify the Settling States, to the extent permitted by applicable law, in the event that any of these types of Non-Released Entities asserts a Claim-Over arising out of contractual indemnity against it.





C. *General Release*. In connection with the releases provided for in the Agreement, each Settling State (for itself and its Releasors), Participating Subdivision and Participating Special District expressly waives, releases, and forever discharges any and all provisions, rights, and benefits conferred by any law of any state or territory of the United States or other jurisdiction, or principle of common law, which is similar, comparable, or equivalent to § 1542 of the California Civil Code, which reads:

**General Release; extent.** A general release does not extend to claims that the creditor or releasing party does not know or suspect to exist in his or her favor at the time of executing the release that, if known by him or her, would have materially affected his or her settlement with the debtor or released party.

A Releasor may thereafter discover facts other than or different from those which it knows, believes, or assumes to be true with respect to the Released Claims, but each Settling State (for itself and its Releasors), Participating Subdivision and Participating Special District hereby expressly waives and fully, finally, and forever settles, releases, and discharges, upon the Effective Date, any and all Released Claims that may exist as of such date but which Releasors do not know or suspect to exist, whether through ignorance, oversight, error, negligence or through no fault whatsoever, and which, if known, would materially affect the Settling States' decision to enter into the Agreement, the Participating Subdivisions' decision to participate in the Agreement.

- **D.** *Res Judicata.* Nothing in the Agreement shall be deemed to reduce the scope of the res judicata or claim preclusive effect that the settlement memorialized in the Agreement, and/or any Consent Judgment or other judgment entered on the Agreement, gives rise to under applicable law.
- Е. Representation and Warranty. The signatories hereto on behalf of their respective Settling States, its Participating Subdivisions, and its Participating Special Districts expressly represent and warrant that they will obtain on or before the Effective Date (or have obtained) the authority to settle and release, to the maximum extent of the State's power, all Released Claims of (1) their respective Settling States; (2) any of the respective Settling State's past and present executive departments, state agencies, divisions, boards, commissions and instrumentalities with the regulatory authority to enforce state and federal controlled substances acts; (3) any of their respective Settling State's past and present executive departments, agencies, divisions, boards, commissions and instrumentalities that have the authority to bring Claims related to Covered Conduct seeking money (including abatement and/or remediation) or revocation of a pharmaceutical distribution license; (4) any Participating Subdivisions; and (5) any Participating Special District. For the purposes of clause (3) above, executive departments, agencies, divisions, boards, commissions, and instrumentalities are those that are under the executive authority or direct control of the State's Governor. Also, for the purposes of clause (3), a release from a State's Governor is sufficient to demonstrate that the appropriate releases have been obtained.



- **F.** *Effectiveness.* The releases set forth in the Agreement shall not be impacted in any way by any dispute that exists, has existed, or may later exist between or among the Releasors. Nor shall such releases be impacted in any way by any current or future law, regulation, ordinance, or court or agency order limiting, seizing, or controlling the distribution or use of the Settlement Fund or any portion thereof, or by the enactment of future laws, or by any seizure of the Settlement Fund or any portion thereof.
- **G.** *Cooperation.* Releasors (i) will not encourage any person or entity to bring or maintain any Released Claim against any Released Entity and (ii) will reasonably cooperate with and not oppose any effort by a Released Entity to secure the prompt dismissal of any and all Released Claims.
- H. Non-Released Claims. Notwithstanding the foregoing or anything in the definition of Released Claims, the Agreement does not waive, release or limit any criminal liability, Claims for any outstanding liability under any tax or securities law, Claims against parties who are not Released Entities, Claims by private individuals, Claims for Medicaid rebates, Claims asserted, or that could be asserted, by any State or Subdivision, related to the causes of action in *In re: Generic Pharmaceuticals Pricing Antitrust Litigation*, in the United States District court for the District of Pennsylvania, MDL No. 2724, and any related action (such excluded claims include, but are not limited to, all antitrust claims and any claims related to any non-opioid generic drugs), and any claims arising under the Agreement for enforcement of the Agreement.

# VI. Monetary Relief Overview and Maximum Payments

- **A.** Excluding Teva's share of Implementation Costs and Settlement Fund Administrator Costs, there are four main categories of monetary payments:
  - 1. Annual Payments to the Settlement Fund. These payments are generally addressed in Section VII. The maximum amount Teva shall pay in Annual Payments to the Settlement Fund is the Net Abatement Amount of \$2,945,529,111.00, which reflects the application of the Prior Settlements Credit to the Global Settlement Abatement Amount. Annual Payments will be made over thirteen (13) years on the Payment Dates. The actual amount paid will depend on, among other things, the level of participation of Eligible States, their Subdivisions, and their Special Districts.
  - 2. *Cash Conversion of Settlement Product.* These potential monetary payments are generally addressed in Section IX. The maximum monetary amount Teva shall pay for the cash conversion of Settlement Product is \$240,000,000.00. Payments for cash conversion of Settlement Product will be made over twelve (12) years on the Payment Dates. The actual amount paid will depend on, among other things, the level of participation of Eligible States and the number of Settling States opting for cash conversion.
  - 3. *Additional Restitution Amount*. These payments are generally addressed in Section XIII. The maximum amount Teva shall pay for the Additional Restitution Amount



is \$28,669,762.00. Payments for the Additional Restitution Amount will be made over six (6) years on the Payment Dates. The actual amount paid will depend on the number of Eligible States listed in Exhibit F-2 that become Settling States.

- 4. *Attorney Fee and Cost Payments*. These payments are generally addressed in Section XIV and Exhibits M, R, S and T. They consist of payments for the State Outside Counsel Fee Fund, the State Cost Fund, and the Attorney Fee and Cost Fund. These payments will be made over six (6) years on the Payment Dates. The maximum amount Teva shall pay into these funds is the Global Settlement Attorney Fee Amount of \$366,335,847.76.
- **B.** The aggregate maximum amount Teva shall pay for these for these payment categories is \$3,580,534,720.76. This figure does not include costs related to injunctive relief and document disclosure addressed in Exhibits P and V, Implementation Costs and Settlement Fund Administrator Costs addressed in this Agreement, or WAC value of Settlement Product.
- C. Settlement Fund Administrator and Implementation Costs. If this Agreement becomes effective, Teva shall be responsible for one-third of the Implementation Costs. The full amount of the Implementation Costs shall be jointly advanced by Teva and Allergan. If this Agreement becomes effective, then Teva shall deduct from Teva's Initial Year Payment the difference between the excess amount it advanced for Implementation Costs and its one-third obligation for such costs. Settlement Fund Administrator Costs shall be paid out of interest accrued on the Settlement Fund. Should such interest prove insufficient to fully cover the costs, the remaining cost amounts shall be paid one-third by Teva, one-third by Allergan and one-third from the Settlement Fund through the disbursement of Teva's final Annual Payment.

## VII. <u>Annual Payments to Settlement Fund</u>

## A. Structure of Payments to Settlement Fund

- 1. All payments under this Section VII shall be made into the Settlement Fund, except that where specified, they shall be made into the Settlement Fund Escrow. The Settlement Fund shall be allocated and used only as specified in Section VIII.
- Teva shall pay into the Settlement Fund the Net Abatement Amount consisting of \$2,945,529,111.00 minus: (1) any offsets specified in subsection VII.C below; (2) any unearned Incentive Payments under subsection VII.E below; and (3) any adjustments under Section XII below.
- 3. The payments to the Settlement Fund shall be divided into Base Payments and Incentive Payments as provided in subsections VII.D and VII.E below and set out in Exhibit M-1.



### **B.** Settlement Fund Payment Process

- 1. Except as otherwise provided in this Agreement, Teva shall make one Initial Year Payment (the first Annual Payment) and twelve (12) additional Annual Payments of equal installments of the Net Abatement Amount (after all applicable offsets) into the Settlement Fund. The Settlement Payment Schedule is set forth in Exhibit M. Annual Payments shall be made on the Payment Date, provided that the necessary wire instructions and W-9 form for the Settlement Fund are provided to Teva at least twenty-one (21) days before the relevant payment is due. If there is a delay in making a payment because wire instructions and/or a W-9 form were not provided at least twenty-one (21) days in advance of the Payment Date, then the Annual Payment will be made within twenty-one (21) days of both the wire instructions and W-9 form being provided.
- 2. The Initial Year Payment shall consist of only Base Payments (after all applicable offsets). The other twelve (12) Annual Payments shall each consist of Base Payments (after all applicable offsets) and Incentive Payments (after all applicable offsets). The amount of the Initial Year Payment and each other Annual Payment, payable by Teva shall not exceed the maximum amounts allocated to each Payment Year in Exhibit M.
- 3. To determine each Annual Payment for Payment Year 2 forward, the Settlement Fund Administrator shall use the data in its records sixty (60) days prior to the Payment Date for each payment. Prior to the Effective Date, the Parties will include an exhibit to the Agreement setting forth in detail the process for the Settlement Fund Administrator obtaining relevant data and for distributing funds to Settling States and Exhibit G Participants consistent with the terms of this Agreement as quickly as practical.
- 4. The Settlement Fund Administrator shall determine the Annual Payment and the Statewide Payment Amount for each Settling State, consistent with the provisions in Exhibit L, by:
  - a. determining, for each Settling State, the amount of Base Payments and Incentive Payments to which the State is entitled by applying the criteria in this Section;
  - b. applying any reductions or offsets required by Sections VII and XII; and
  - c. determining the total amount owed by Teva to all Settling States and Exhibit G Participants.
- 5. If, no later than fifty (50) days prior to the Payment Date for each payment for Payment Year 2 forward, Teva and the Enforcement Committee inform the Settlement Fund Administrator that they agree on the amount of the Annual Payment and the Statewide Payment Amount for each Settling State, Teva shall pay the agreed-upon Annual Payment amount on the Payment Date and the Settlement



Fund Administrator shall treat those amounts as the determination described in subsection VII.B.4. If the Settlement Fund Administrator is not so informed, it shall give notice to Teva, the Settling States, and the Enforcement Committee of the amount of the Annual Payment, and the Statewide Payment Amount for each Settling State, following the determination described in subsection VII.B.4, and the following timeline shall apply:

- a. Within twenty-one (21) days of the notice provided by the Settlement Fund Administrator, Teva, any Settling State or the Enforcement Committee may dispute, in writing, the calculation of the Annual Payment, or the Statewide Payment Amount for a Settling State. Such disputing party must provide a written notice of dispute to the Settlement Fund Administrator, the Enforcement Committee, any affected Settling State, and Teva identifying the nature of the dispute, the amount of money that is disputed, and the Settling State(s) affected.
- b. Within twenty-one (21) days of the sending of a written notice of dispute, any affected party may submit a response, in writing, to the Settlement Fund Administrator, the Enforcement Committee, any affected Settling State, and Teva identifying the basis for disagreement with the notice of dispute.
- If no response is filed, the Settlement Fund Administrator shall adjust the c. amount calculated consistent with the written notice of dispute, and Teva shall pay the adjusted amount as the Annual Payment on the Payment Date. If a written response to the written notice of dispute is timely sent to the Settlement Fund Administrator, the Settlement Fund Administrator shall notify Teva of the preliminary amount to be paid, which shall be the greater of the amount originally calculated by the Settlement Fund Administrator or the amount that would be consistent with the notice of dispute, *provided*, *however* that in no circumstances shall the preliminary amount to be paid be higher than the maximum amount of Base Payments and Incentive Payments for that payment as set forth in Exhibit M. For the avoidance of doubt, a transfer of payments from the Settlement Fund Escrow for other Payment Years does not count toward determining whether the amount to be paid is higher than the maximum amount of Base Payments and Incentive Payments for that payment as set forth in Exhibit M.
- d. The Settlement Fund Administrator shall place any disputed amount of the preliminary amount paid by Teva into the Settlement Fund Escrow and shall disburse any undisputed amount to each Settling State and its Exhibit G Participants.
- 6. If a Settling State informs the Settlement Fund Administrator that it and its Exhibit G Participants have reached consensus on the amount of its Statewide Payment Amount, determined pursuant to subsections VII.B.3 or VII.B.4, to be distributed to the Settling State, among its separate types of funds (if applicable), and among its Exhibit G Participants, the Settlement Administrator shall disburse the Statewide



Payment Amount pursuant to the consensus distribution amounts provided by the Settling State. For a Settling States that does not so notify the Settlement Fund Administrator, the Settlement Fund Administrator shall allocate the Settling State's Statewide Payment Amount, pursuant to Section VII, among the separate types of funds for the Settling State (if applicable), and among its Exhibit G Participants using the following procedures:

- a. As soon as possible for each payment and following the determination described in subsections VII.B.3 and VII.B.4, the Settlement Fund Administrator shall give notice to the relevant Settling States and their Exhibit G Participants of the amount to be received by each Settling State, the amount to be received by the separate types of funds for each Settling State (if applicable), and the amount to be received by each Settling State's Exhibit G Participants.
- b. Within twenty-one (21) days of the notice provided by the Settlement Fund Administrator, any Settling State or Exhibit G Participant may dispute, in writing, the calculation of the amount to be received by a Settling State and/or its Exhibit G Participants. A dispute will be deemed invalid and disregarded if it challenges the allocations adopted by a State-Subdivision Agreement approved pursuant to the provisions of <u>Exhibit O</u> or by statute. Such disputing party must provide a written notice of dispute to the Settlement Fund Administrator, any affected Settling State, and any affected Exhibit G Participant identifying the nature of the dispute, the amount of money that is disputed, and the Settling State(s) affected.
- c. Within twenty-one (21) days of the sending of a written notice of dispute, any affected Settling State or any affected Exhibit G Participant may submit a response, in writing, to the Settlement Fund Administrator, any affected Settling State and any affected Exhibit G Participant identifying the basis for disagreement with the notice of dispute.
- d. If no response is filed, the Settlement Fund Administrator shall adjust the amount calculated consistent with the written notice of dispute.
- e. The Settlement Fund Administrator shall place any disputed amount into the Settlement Fund Escrow and shall disburse any undisputed amount to the Settling State and its Exhibit G Participants.
- 7. Disputes described in this subsection (other than those for which no response is filed under subsections VII.B.5.c or VII.B.6.d) shall be resolved in accordance with the terms of Section XV.
- 8. The Settlement Fund Administrator may combine the disbursements of Annual Payments with disbursement of funds under other comparable opioid settlements. In determining when disbursements for each Annual Payment will be made, the



Settlement Fund Administrator may take into account the timeline for the availability of disbursements under other comparable opioid settlements.

9. For the avoidance of doubt, Subdivisions and Special Districts not listed on Exhibit G shall not receive an allocation from the Subdivision Fund.

# C. Offsets to Annual Payments to the Settlement Fund for Non-Settling States

- 1. An offset equal to the Net Abatement Amount of \$2,945,529,111.00 times the State Allocation Percentage assigned to each Non-Settling State in Exhibit F-2 shall be deducted from the total amount to be paid by Teva to the Settlement Fund.
- 2. Non-Settling States shall not be eligible for any payments or have any rights in connection with this Agreement. Accordingly, the stated maximum dollar amounts of the Annual Payments specified in Exhibit M are reduced by the aggregate State Allocation Percentage of Non-Settling States as set forth in Exhibit F-2.

# **D.** Base Payments

- 1. Teva shall make Base Payments into the Settlement Fund in an amount equal to 45% of the Net Abatement Amount of \$2,945,529,111.00 minus any offsets for Non-Settling States specified in subsection VII.C.1. The maximum total for Base Payments is \$1,325,488,100.00. The Base Payments will be paid in accordance with the Settlement Payment Schedule specified by Exhibit M-1, subject to potential offsets for Non-Settling States as provided in subsection VII.C.1.
- 2. The Base Payments will be allocated by Settling State proportionate to each Settling State's State Allocation Percentage in Exhibit F-2, adjusted for any Non-Settling State.

# E. Incentive Abatement Payments

- 1. Teva shall make potential Incentive Payments totaling up to a maximum of 55% of the Net Abatement Amount of \$2,945,529,111.00 for all Settling States with the actual amount depending on whether and the extent to which the criteria set forth below are met in each Settling State. The maximum total for Incentive Payments is \$1,620,041,011.00.
- 2. The maximum total Incentive Payment for any Settling State shall be no more than the maximum total for Incentive Payments listed in subsection VII.E.1 times the Settling State's State Allocation Percentage specified in Exhibit F-2. Incentive Payments are state-specific, with each Settling State receiving an Incentive Payment based on the incentives for which it is eligible for that year under the criteria set forth below and any offset specified in Section XII.
- 3. The Incentive Payments shall be divided among four (4) categories, referred to as Incentives A–D. Incentives A–C will be due in installments over the twelve (12) Payment Years beginning with Payment Year 2, and Incentive D will be due in





installments over ten (10) years beginning with Payment Year 4, as shown on Exhibit M-1. The total amount of Incentive Payments in an Annual Payment shall be the sum of the Incentive Payments for which individual Settling States are eligible for that Payment Year under the criteria set forth below. The Incentive Payments shall be made with respect to a specific Settling State based on its eligibility for that Payment Year under the criteria set forth below.

- The maximum amount available for Incentive Payments, \$1,620,041,011.00, is 4. divided into two pools. The maximum amount of Incentive Payments for Incentives A-C shall be \$1,413,853,973.00, which is 48% of the maximum Net Abatement Amount. A Settling State may be eligible for its full allocable share of this payment by either achieving Incentive A or by fully earning both Incentives B and C. The maximum amount of Incentive Payments for Incentive D shall be \$206,187,038.00, which is 7% of the maximum Net Abatement Amount. (These figures represent maximum payments prior to being adjusted for any offsets and assumes every State is a Settling State and will satisfy the requirements specified below to earn its maximum incentive amount. The Incentive Payments will be paid in accordance with the payment schedule in Exhibit M-1, subject to potential deductions as provided herein.) A Settling State qualifies to receive Incentive Payments in addition to Base Payments if it meets the incentive eligibility requirements specified below. Settling States may qualify for Incentive Payments in four ways. If a Settling State qualifies for Incentive A, it will become entitled to receive the maximum payment allocable to the State for Incentives A-C as stated in subsection VII.E.5. If a Settling State does not qualify for Incentive A, it can alternatively qualify for Incentive B and/or Incentive C. A Settling State can qualify for Incentive D regardless of whether it qualifies for another Incentive Payment.
- 5. Incentive A: Full Participation or Fully Released Claims of Litigating Subdivisions, Litigating Special Districts, Non-Litigating Subdivisions with Population Greater Than 10,000, and Non-Litigating Covered Special Districts.
  - a. A Settling State's total potential Incentive A payment allocation is \$1,413,853,973.00 times the percentage allocation assigned that Settling State in Exhibit F-2.
  - b. A State qualifies for Incentive A by: (1) complete participation in the form of releases consistent with Section V above from all Litigating Subdivisions, Litigating Special Districts, and Subdivisions with a population of 10,000 or more, and Non-Litigating Covered Special Districts; (2) a Bar; or (3) a combination of approaches in clauses (1)-(2) that achieves the same level of resolution of Subdivision and Special District Claims (e.g., a law barring future litigation combined with full joinder by Litigating Subdivisions and Litigating Special Districts). For purposes of Incentive A, a Subdivision or Special District is considered a "Litigating Subdivision" or "Litigating Special District" if it has brought Released Claims against Released Entities on or before the Reference Date; all other Subdivisions and Special Districts are considered "Non-



Litigating." For purposes of Incentive A, Non-Litigating Covered Special Districts shall not include a Special District with any of the following words or phrases in its name: mosquito, pest, insect, spray, vector, animal, air quality, air pollution, clean air, coastal water, tuberculosis, and sanitary.

- c. If a Settling State qualifies for Incentive A after receiving an Incentive Payment under Incentives B or C, described below, the Settling State's payments under Incentive A will equal the remainder of its total potential Incentive A payments less any payments previously received under Incentives B or C. A Settling State that receives all of its total potential Incentive A payment allocation shall not receive additional Incentive Payments under Incentives B or C.
- d. A Settling State that is not eligible for Incentive A as of two (2) years after the Effective Date shall not be eligible for Incentive A for that Payment Year or any subsequent Payment Years.
- 6. Incentive B: Early Participation or Released Claims by Litigating Subdivisions and Litigating Special Districts.
  - a. If a Settling State does not qualify for Incentive A, it may still qualify to receive up to 60% of its total potential Incentive A payment allocation under Incentive B.
  - b. A Settling State can qualify for an Incentive B payment if Litigating Subdivisions and Litigating Special Districts collectively representing at least 75% of the Settling State's litigating population are either Participating Subdivisions, Participating Special Districts, or have their claims resolved through Case-Specific Resolutions.
    - (i) A Settling State's litigating population is the sum of the population of all Litigating Subdivisions and Litigating Special Districts. A Settling State's litigating population shall include all Litigating Subdivisions and Litigating Special Districts whose populations overlap in whole or in part with other Litigating Subdivisions and Litigating Special Districts, for instance in the case of a Litigating Special District, city, or township contained within a county.
    - (ii) For example, if School District A is a Litigating Special District in City B with a population of 1, City B is itself a Litigating Subdivision with a population of 8, and City B is located within County C, and County C is a Litigating Subdivision with a population 10, then each of their individual populations shall be added together (i.e., 1 + 8 + 10) to determine the total litigating population (i.e., 19).
  - c. The following time periods apply to Incentive B payments:



- (i) <u>Period 1</u>: Zero to two hundred ten (210) days after the Effective Date.
- (ii) <u>Period 2</u>: Two hundred eleven (211) days to one year after the Effective Date.
- (iii) <u>Period 3</u>: One year and one day to two years after the Effective Date.
- Within Period 1: If Litigating Subdivisions and Litigating Special Districts d. collectively representing at least 75% of a Settling State's litigating population are Participating Subdivisions or Participating Special Districts, or have their Claims resolved through Case-Specific Resolutions during Period 1, then a sliding scale will determine the share of the funds available under Incentive B, with a maximum of 60% of the Settling State's total potential Incentive Payment allocation available. Under that sliding scale, if Litigating Subdivisions and Litigating Special Districts collectively representing 75% of a Settling State's litigating population become Participating Subdivisions or Participating Special Districts, or achieve Case-Specific Resolution status by the end of Period 1, a Settling State will receive 50% of the total amount available to it under Incentive B. If more Litigating Subdivisions and Litigating Special Districts become Participating Subdivisions or Participating Special Districts, or achieve Case-Specific Resolution status, the Settling State shall receive an increased percentage of the total amount available to it under Incentive B as shown in the table below.

Participation or Case-Specific	Incentive B Award
<b>Resolution Levels</b>	(As percentage of total
(As percentage of litigating	amount available to Settling State
population)	for Incentive B)
75%	50%
76%	52%
77%	54%
78%	56%
79%	58%
80%	60%
85%	70%
90%	80%
95%	90%
100%	100%

e. <u>Within Period 2</u>: If a Settling State did not qualify for an Incentive B payment in Period 1 but Litigating Subdivisions and Litigating Special Districts collectively representing at least 75% of the Settling State's litigating population become Participating Subdivisions or Participating Special Districts, or achieve Case-Specific Resolution status by the end of



Period 2, then the Settling State qualifies for 75% of the Incentive B payment it would have qualified for in Period 1.

- f. <u>Within Period 3</u>: If a Settling State did not qualify for an Incentive B payment in Periods 1 or 2, but Litigating Subdivisions and Litigating Special Districts collectively representing at least 75% of the Settling State's litigating population become Participating Subdivisions or Participating Special Districts, or achieve Case-Specific Resolution status by the end of Period 3, then the Settling State qualifies for 50% of the Incentive B payment it would have qualified for in Period 1.
- g. A Settling State that receives the Incentive B payment for Periods 1 and/or 2 can receive additional payments if it secures participation from additional Litigating Subdivisions and/or Litigating Special Districts (or Case-Specific Resolutions of their Claims) during Periods 2 and/or 3. Those additional payments would equal 75% (for additional participation or Case-Specific Resolutions during Period 2) and 50% (for additional participation or Case-Specific Resolutions during Period 3) of the amount by which the increased litigating population levels would have increased the Settling State's Incentive B payment if they had been achieved in Period 1.
- h. The percentage of the available Incentive B amount for which a Settling State is eligible by the end of Period 3 shall cap its eligibility for that Payment Year and all subsequent Payment Years. If Litigating Subdivisions and Litigating Special Districts that have become Participating Subdivisions or Participating Special Districts, or achieved Case-Specific Resolution status collectively represent less than 75% of a Settling State's litigating population by the end of Period 3, the Settling State shall not receive any Incentive B payment.
- i. If there are no Litigating Subdivisions or Litigating Special Districts in a Settling State, and that Settling State is otherwise eligible for Incentive B, that Settling State will receive its full allocable share of Incentive B.
- j. Incentives earned under Incentive B shall accrue after each of Periods 1, 2, and 3. Calculations to increase Incentive Payments in later periods based on additional joinder shall not reduce any amount already vested at the end of a prior period.
- 7. Incentive C: Participation or Release of Claims by Primary Subdivisions
  - a. If a Settling State does not qualify for Incentive A, it may still qualify to receive up to 40% of its total potential Incentive A payment allocation under Incentive C, which has two parts.
  - b. <u>Part 1</u>: Under Incentive C, Part 1, a Settling State can receive up to 75% of its Incentive C allocation. A Settling State can qualify for a payment under



Incentive C, Part 1 only if Primary Subdivisions (whether Litigating Primary Subdivisions or Non-Litigating Primary Subdivisions as of the Reference Date) collectively representing at least 60% of the Settling State's Primary Subdivision population become Participating Subdivisions or achieve Case-Specific Resolution status.

- A Settling State's Primary Subdivision population is the sum of the population of all Primary Subdivisions (whether Litigating Primary Subdivisions or Non-Litigating Primary Subdivisions as of the Reference Date). A Settling State's Primary Subdivision population shall include all Primary Subdivisions whose populations overlap in whole or in part with other Primary Subdivisions, for instance in the case of a Primary Subdivision that is a city contained within a Primary Subdivisions that is a county. Because Primary Subdivisions include Subdivisions, the Settling State's Primary Subdivision population population may be greater than the Settling State's total population. (Special Districts are not relevant for purposes of Incentive C calculations.)
- (ii) For example, if City A is a Primary Subdivision with a population of 1 within County B, and County B is a Primary Subdivision with a population of 10, then each of their individual populations shall be added together (i.e., 1+10) to determine the total Primary Subdivision population (i.e., 11).
- c. A sliding scale will determine the share of the funds available under Incentive C, Part 1 to Settling States meeting the minimum 60% threshold. Under that sliding scale, if a Settling State secures participation or Case-Specific Resolutions from Primary Subdivisions representing 60% of its total Primary Subdivision population, it will receive 40% of the total amount potentially available to it under Incentive C, Part 1. If a Settling State secures participation or Case-Specific Resolutions from Primary Subdivisions representing more than 60% of its Primary Subdivision population, the Settling State shall be entitled to receive a higher percentage of the total amount potentially available to it under Incentive C, Part 1, on the scale shown in the table below. If there are no Primary Subdivisions, and that Settling State is otherwise eligible for Incentive C, Part 1.



Participation or Case-Specific	Incentive C, Part 1 Award
<b>Resolution Levels</b>	(As percentage of total
(As percentage of total Primary	amount available to Settling State
Subdivision population)	for Incentive C, Part 1)
60%	40%
70%	45%
80%	50%
85%	55%
90%	60%
91%	65%
92%	70%
93%	80%
94%	90%
95%	100%

- d. <u>Part 2</u>: If a Settling State qualifies to receive an incentive under Incentive C, Part 1, the Settling State can also qualify to receive an additional incentive amount equal to 25% of its total potential Incentive C allocation by securing 100% participation of the ten (10) largest Subdivisions by population in the Settling State. (Special Districts are not relevant for purposes of this calculation.) If a Settling State does not qualify for any amount under Incentive C, Part 1, it cannot qualify for Incentive C, Part 2.
- e. Incentives earned under Incentive C shall accrue on an annual basis up to three years after the Effective Date. At one, two, and three years after the Effective Date, the Settlement Fund Administrator will conduct a lookback to assess which Subdivisions had agreed to participate or had their Claim resolved through a Case-Specific Resolution that year. Based on the lookback, the Settlement Fund Administrator will calculate the incentives accrued under Incentive C for the year. The percentage of the available Incentive C amount, for both Part 1 and Part 2, for which a Settling State is eligible three years after the Effective Date shall cap its eligibility for that Payment Year and all subsequent Payment Years.
- 8. Incentive D: No Qualifying Lawsuits Surviving Threshold Motions at Two Look-Back Dates.
  - a. A Settling State's total potential Incentive D payment allocation is \$206,187,038.00 times the percentage allocation assigned that Settling State in Exhibit F-2.
  - b. If, at any time within five and one-half (5.5) years of the Preliminary Agreement Date, any Subdivision or Special District within a Settling State files litigation pursuing Released Claims against any Released Entity (a *"Qualifying Lawsuit"*), then Teva shall, within thirty (30) days of Teva or any Released Entity being served or otherwise informed of the prosecution



of such Released Claims, provide notice to the Settling State in which such Released Claims are being pursued and shall give the relevant Settling State a reasonable opportunity to extinguish the Released Claims without any payment or any other obligations being imposed upon any Released Entities (apart from the Global Settlement Amount payable by Teva under the Agreement or the Injunctive Relief Terms incurred by it). The relevant Settling State and Teva shall confer and use reasonable efforts to promptly resolve a Qualifying Lawsuit so that it is dismissed with prejudice. Nothing in this subsection creates an obligation for a Settling State to make a monetary payment or incur any other obligation to an entity filing a Qualifying Lawsuit.

- c. <u>Part 1:</u> Under Incentive D, Part 1, a Settling State shall receive 50% of its total potential Incentive D payment allocation if, at two years after the Effective Date (the "*First Look-Back Date*"), there are no pending Released Claims from a Qualifying Lawsuit that survived a Threshold Motion within the Settling State against any Released Entities.
  - (i) After the First Look-Back Date, a Settling State can become reeligible for Incentive Payment D, Part 1 if the lawsuit that survived a Threshold Motion is dismissed pursuant to a later motion on grounds included in the Threshold Motion, in which case the Settling State shall become eligible for Incentive Payment D less any litigation fees and cost incurred by the Released Entity in the interim, except that if the dismissal motion occurs after the completion of opening statements in such action, the Settling State shall not be eligible for Incentive Payment D.
- d. <u>Part 2:</u> Under Incentive D, Part 2, a Settling State shall receive 50% of its total potential Incentive D payment allocation if, at five and one-half (5.5) years after the Preliminary Agreement Date (the "*Second Look-Back* Date"), there are no pending Released Claims from a Qualifying Lawsuit that survived a Threshold Motion within the Settling State against any Released Entities.

### VIII. <u>Allocation and Use of Settlement Funds</u>

- A. *Components of Settlement Fund*. The Settlement Fund shall be comprised of an Abatement Accounts Fund, a State Fund, and a Subdivision Fund for each Settling State. The payments under Section VI into the Settlement Fund shall be initially allocated among those three (3) sub-funds and distributed and used as provided below or as provided for by a State-Subdivision Agreement (or other State-specific allocation of funds). Unless otherwise specified herein, payments placed into the Settlement Fund do not revert back to Teva.
- **B.** Use of Settlement Payments. It is the intent of the Parties that the payments disbursed from the Settlement Fund to Settling States and Exhibit G Participants be for Opioid Remediation, subject to limited exceptions that must be documented in accordance with



subsection VIII.C. In no event may less than 85% of Teva's payments pursuant to subsection VI.A.1–4 over the entirety of all Payment Years (but not any single Payment Year) be spent on Opioid Remediation.

- C. While disfavored by the Parties, a Settling State or Exhibit G Participant may use monies from the Settlement Fund (that have not been restricted by this Agreement solely to future Opioid Remediation) for purposes that do not qualify as Opioid Remediation. If, at any time, a Settling State or Exhibit G Participant uses any monies from the Settlement Fund for a purpose that does not qualify as Opioid Remediation, such Settling State or Exhibit G Participant shall identify such amounts and report to the Settlement Fund Administrator and Teva how such funds were used, including if used to pay attorneys' fees, investigation costs, litigation costs, or costs related to the operation and enforcement of this Agreement. It is the intent of the Parties that the reporting under this subsection VIII.C shall be available to the public. For the avoidance of doubt, (a) any amounts not identified under this subsection VIII.C as used to pay attorneys' fees, investigation costs, or litigation costs shall be included in the "Compensatory Restitution Amount" for purposes of subsection VIII.G and (b) Participating Subdivisions not listed on Exhibit G or Participating Special Districts that receive monies from the Settlement Fund indirectly may only use such monies from the Settlement Fund for purposes that qualify as Opioid Remediation.
- **D.** Allocation of Settlement Fund. The allocation of the Settlement Fund allows for different approaches to be taken in different states, such as through a State-Subdivision Agreement. Given the uniqueness of States and their Subdivisions, Settling States and Participating Subdivisions are encouraged to enter into State-Subdivision Agreements in order to direct the allocation of their portion of the Settlement Fund. As set out below, the Settlement Fund Administrator will make an initial allocation to three (3) state-level sub-funds. The Settlement Fund Administrator will then, for each Settling State and its Exhibit G Participants, apply the terms of this Agreement and any relevant State-Subdivision Agreement, Statutory Trust, Allocation Statute, or voluntary redistribution of funds as set out below before disbursing the funds.
  - 1. <u>Base Payments</u>. The Settlement Fund Administrator will allocate Base Payments under subsection VII.D among the Settling States in proportion to their respective State Allocation Percentages. Base Payments for each Settling State will then be allocated 15% to its State Fund, 70% to its Abatement Accounts Fund, and 15% to its Subdivision Fund. Amounts may be reallocated and will be distributed as provided in subsection VIII.E.
  - 2. <u>Incentive Payments</u>. The Settlement Fund Administrator will treat Incentive Payments under subsection VII.E on a State-specific basis. Incentive payments for which a Settling State is eligible under subsection VII.E will be allocated 15% to its State Fund, 70% to its Abatement Accounts Fund, and 15% to its Subdivision Fund. Amounts may be reallocated and will be distributed as provided in subsection VIII.E.
  - 3. <u>Application of Adjustments</u>. If any offset under Section XII applies with respect to a Settling State, the offset shall be applied proportionally to all amounts that would



otherwise be apportioned and distributed to the State Fund, the Abatement Accounts Fund, and the Subdivision Fund for that State.

- 4. <u>Settlement Fund Administrator</u>. Prior to the Initial Participation Date, Teva and the Enforcement Committee will agree to a detailed mechanism consistent with the foregoing for the Settlement Fund Administrator to follow in allocating, apportioning, and distributing payments, which shall be appended hereto as Exhibit L.
- **E.** Settlement Fund Reallocation and Distribution. As set forth below, within a particular Settling State's account, amounts contained in the Settlement Fund sub-funds may be reallocated and distributed per a State-Subdivision Agreement or other means. If the apportionment of amounts is not addressed and controlled under subsections VIII.E.1–2, then the default provisions of subsection VIII.E.4 apply. It is not necessary that a State-Subdivision Agreement or other means of allocating funds pursuant to subsections VIII.E.1–2 address all of the Settlement Fund sub-funds. For example, a Statutory Trust might only address disbursements from a Settling State's Abatement Accounts Fund.
  - 1. Distribution by State-Subdivision Agreement. If a Settling State has a State-Subdivision Agreement, amounts apportioned to that State's State Fund, Abatement Accounts Fund, and Subdivision Fund under subsection VIII.D shall be reallocated and distributed as provided by that agreement. Any State-Subdivision Agreement entered into or amended after July 26, 2022 shall be applied only if it requires: (1) that all amounts be used for Opioid Remediation except as allowed by subsection VIII.C, and (2) that at least 70% of amounts be used solely for future Opioid Remediation (references to "future Opioid Remediation" include amounts paid to satisfy any future demand by another governmental entity to make a required reimbursement in connection with the past care and treatment of a person related to the Alleged Harms). For a State-Subdivision Agreement to be applied to the relevant portion of an Annual Payment, notice must be provided to Teva and the Settlement Fund Administrator at least ten (10) days prior to the Settlement Administrator's disbursement of such portion to a Settling State and its Participating Subdivisions and Special Districts.
  - 2. <u>Distribution by Allocation Statute</u>. If a Settling State has an Allocation Statute and/or a Statutory Trust that addresses allocation or distribution of amounts apportioned to such State's State Fund, Abatement Accounts Fund, and/or Subdivision Fund and that, to the extent any or all such sub-funds are addressed, requires (1) all amounts to be used for Opioid Remediation except as allowed by subsection VIII.C, and (2) at least 70% of all amounts to be used solely for future Opioid Remediation, then, to the extent allocation or distribution is addressed, the amounts apportioned to that State's State Fund, Abatement Accounts Fund, and Subdivision Fund under subsection VIII.D shall be allocated and distributed as addressed and provided by the applicable Allocation Statute or Statutory Trust. For the avoidance of doubt, an Allocation Statute or Statutory Trust need not address all three (3) sub-funds that comprise the Settlement Fund, and if the applicable Allocation Statute or Statutory Trust does not address distribution of all or some of



these three (3) sub-funds, the applicable Allocation Statute or Statutory Trust does not replace the default provisions in subsection VIII.E.4 of any such unaddressed fund. For example, if an Allocation Statute or Statutory Trust that meets the requirements of this subsection VIII.E only addresses funds restricted to abatement, then the default provisions in this Agreement concerning allocation among the three (3) sub-funds comprising the Settlement Fund and the distribution of the State Fund and Subdivision Fund for that State would still apply, while the distribution of the applicable State's Abatement Accounts Fund would be governed by the qualifying Allocation Statute or Statutory Trust.

- 3. <u>Voluntary Redistribution</u>. A Settling State may choose to reallocate all or a portion of its State Fund to its Abatement Accounts Fund. An Exhibit G Participant may choose to reallocate all or a portion of its allocation from the Subdivision Fund to the State's Abatement Accounts Fund or to another Participating Subdivision or Participating Special District. The Settlement Fund Administrator is not required to honor voluntary redistribution for which notice is provided to it less than sixty (60) days prior to the Payment Date.
- 4. <u>Distribution in the Absence of a State-Subdivision Agreement, Allocation Statute,</u> <u>or Statutory Trust</u>. If subsections VIII.E.1–2 do not apply, and subject to any voluntary redistribution pursuant to subsection VIII.E.3, amounts apportioned to that State's State Fund, Abatement Accounts Fund, and Subdivision Fund under subsection VII.D shall be distributed as follows:
  - a. Amounts apportioned to that State's State Fund shall be distributed to that State.
  - b. Amounts apportioned to that State's Abatement Accounts Fund shall be distributed consistent with subsection VIII.F. Each Settling State shall submit to the Settlement Fund Administrator a designation of a lead state agency or other entity to serve as the single point of contact for that Settling State's funding requests from the Abatement Accounts Fund and other communications with the Settlement Fund Administrator. The designation of an individual entity is for administrative purposes only and such designation shall not limit funding to such entity or even require that such entity receive funds from this Agreement. The designated entity shall be the only entity authorized to request funds from the Settlement Fund Administrator to be disbursed from that Settling State's Abatement Accounts Fund. If a Settling State has established a Statutory Trust, then that Settling State's single point of contact may direct the Settlement Fund Administrator to release the State's Abatement Accounts Fund to the Statutory Trust.
  - c. Amounts apportioned to that State's Subdivision Fund shall be distributed to Participating Subdivisions in that State listed on Exhibit G per the Subdivision Allocation Percentage listed in Exhibit G. Subsection X.I shall



govern amounts that would otherwise be distributed to Non-Participating Subdivisions listed in Exhibit G.

- d. Special Districts shall not be allocated funds from the Subdivision Fund, except through a voluntary redistribution allowed by subsection VIII.E.3. A Settling State may allocate funds from its State Fund or Abatement Accounts Fund for Special Districts.
- 5. <u>Restrictions on Distribution</u>. No amounts may be distributed from the Subdivision Fund contrary to Section X, *i.e.*, no amounts may be distributed directly to Non-Participating Subdivisions or to Later Participating Subdivisions in excess of what is permissible under subsection X.E. Amounts allocated to the Subdivision Fund that cannot be distributed by virtue of the preceding sentence shall be distributed into the sub-account in the Abatement Accounts Fund for the Settling State in which the Subdivision is located, unless those payments are redirected elsewhere by a State-Subdivision Agreement described in subsection VIII.E.1 or by an Allocation Statute or a Statutory Trust described in subsection VIII.E.2.
- **F.** *Provisions Regarding Abatement Accounts Fund.* 
  - 1. <u>State-Subdivision Agreement, Allocation Statute, and Statutory Trust Fund</u> <u>Provisions</u>. A State-Subdivision Agreement, Allocation Statute, or Statutory Trust may govern the operation and use of amounts in that State's Abatement Accounts Fund so long as it complies with the requirements of subsections VIII.E.1 or VIII.E.2 as applicable, and all direct payments to Subdivisions comply with subsections X.E–H.
  - 2. <u>Absence of a State-Subdivision Agreement, Allocation Statute, or Statutory Trust</u>. In the absence of a State-Subdivision Agreement, Allocation Statute, or Statutory Trust that addresses distribution, the Abatement Accounts Fund will be used solely for future Opioid Remediation and the following shall apply with respect to a Settling State:
    - a. *Regional Remediation*.
      - (i) At least 50% of distributions for remediation from a State's Abatement Accounts Fund shall be annually allocated and tracked to the regional level. A Settling State may allow the Advisory Committee established pursuant to subsection VIII.F.2.d to define its regions and assign regional allocations percentages. Otherwise, a Settling State shall (1) define its initial regions, which shall consist of one (1) or more Subdivisions and which shall be designated by the State agency with primary responsibility for substance abuse disorder services employing, to the maximum extent practical, existing regions established in that State for opioid abuse treatment or other public health purposes; and (2) assign initial regional allocation percentages to the regions based on the Subdivision



Allocation Percentages in Exhibit G and an assumption that all Subdivisions listed on Exhibit G will become Participating Subdivisions.

- (ii) This minimum regional expenditure percentage is calculated on the Settling State's initial Abatement Accounts Fund allocation and does not include any additional amounts a Settling State has directed to its Abatement Accounts Fund from its State Fund, or any other amounts directed to the fund. A Settling State may dedicate more than 50% of its Abatement Accounts Fund to the regional expenditure and may annually adjust the percentage of its Abatement Accounts Fund dedicated to regional expenditures as long as the percentage remains above the minimum amount.
- (iii) The Settling State (1) has the authority to adjust the definition of the regions, and (2) may annually revise the percentages allocated to each region to reflect the number of Subdivisions in each region that are Non-Participating Subdivisions.
- b. *Subdivision Block Grants.* Certain Subdivisions listed on Exhibit G shall be eligible to receive regional allocation funds in the form of a block grant for future Opioid Remediation. A Participating Subdivision listed on Exhibit G eligible for block grants is a county or parish (or in the case of States that do not have counties or parishes that function as political subdivisions, a city) that (1) does not contain a Litigating Subdivision or a Later Litigating Subdivision for which it has the authority to end the litigation through a release, Bar, or other action; (2) either (i) has a population of 400,000 or more or (ii) in the case of California has a population of 750,000 or more; and (3) has funded or otherwise managed an established health care or treatment infrastructure (e.g., health department or similar agency). Each Subdivision listed on Exhibit G eligible to receive block grants shall be assigned its own region.
- c. *Small States*. Notwithstanding the provisions of subsection VIII.F.2.a, Settling States with populations under four (4) million that do not have existing regions described in subsection VIII.F.2.a shall not be required to establish regions. However, such a Settling State that contains one (1) or more Subdivisions listed on Exhibit G eligible for block grants under subsection VIII.F.2.b shall be divided regionally so that each block-grant eligible Subdivision listed on Exhibit G is a region and the remainder of the State is a region.
- d. *Advisory Committee*. The Settling State shall designate an Opioid Settlement Remediation Advisory Committee (the "*Advisory Committee*") to provide input and recommendations regarding remediation spending from that Settling State's Abatement Accounts Fund. A Settling State may elect to use an existing advisory committee or similar entity (created outside



of a State-Subdivision Agreement or Allocation Statute); *provided*, *however*, the Advisory Committee or similar entity shall meet the following requirements:

- Written guidelines that establish the formation and composition of the Advisory Committee, terms of service for members, contingency for removal or resignation of members, a schedule of meetings, and any other administrative details;
- (ii) Composition that includes at least an equal number of local representatives as state representatives;
- (iii) A process for receiving input from Subdivisions and other communities regarding how the opioid crisis is affecting their communities, their abatement needs, and proposals for abatement strategies and responses; and
- (iv) A process by which Advisory Committee recommendations for expenditures for Opioid Remediation will be made to and considered by the appropriate state agencies.
- 3. <u>Abatement Accounts Fund Reporting</u>. The Settlement Fund Administrator shall track and assist in the report of remediation disbursements as agreed to among the Parties.
- **G.** *Nature of Payment.* Teva, the Settling States, the Participating Subdivisions, and the Participating Special Districts, acknowledge and agree that notwithstanding anything to the contrary in this Agreement, including, but not limited to, the scope of the Released Claims:
  - 1. Teva has entered into this Agreement to avoid the delay, expense, inconvenience, and uncertainty of further litigation;
  - The Settling States, the Participating Subdivisions, and the Participating Special Districts sought compensatory restitution (within the meaning of 26 U.S.C. § 162(f)(2)(A)) as damages for the Alleged Harms allegedly suffered by the Settling States, Participating Subdivisions and Participating Special Districts;
  - 3. By executing this Agreement the Settling States, the Participating Subdivisions, and the Participating Special Districts certify that: (a) the Compensatory Restitution Amount is no greater than the amount, in the aggregate, of the Alleged Harms allegedly suffered by the Settling States, Participating Subdivisions and Participating Special Districts; and (b) the portion of the Compensatory Restitution Amount received by each Settling State, Participating Subdivision or Participating Special Districts is no greater than the amount of the Alleged Harms allegedly suffered by such Settling State, Participating Subdivision or Participating Special Districts; state, Participating Subdivision or Participating Special Districts;



- 4. The payment of the Compensatory Restitution Amount by Teva constitutes, and is paid for, compensatory restitution (within the meaning of 26 U.S.C. § 162(f)(2)(A)) for alleged damage or harm (as compensation for alleged damage or harm arising out of alleged bodily injury) allegedly caused by Teva;
- 5. The Compensatory Restitution Amount is being paid as compensatory restitution (within the meaning of 26 U.S.C. § 162(f)(2)(A)) in order to restore, in whole or in part, the Settling States, Participating Subdivisions and Participating Special Districts to the same position or condition that they would be in had the Settling States, Participating Subdivisions and Participating Special Districts not suffered the Alleged Harms;
- 6. No portion of the Compensatory Restitution Amount represents reimbursement to any Settling State, Participating Subdivision, Participating Special District, or other person or entity for the costs of any investigation or litigation. The entire Compensatory Restitution Amount is properly characterized as described in subsection VIII.G. No portion of the Compensatory Restitution Amount constitutes disgorgement or is properly characterized as the payment of statutory or other fines, penalties, punitive damages, other punitive assessments, or attorneys' fees; and
- 7. The Designated State, on behalf of all Settling States, Participating Subdivisions, and Participating Special Districts (the "Form 1098-F Filer") shall complete and file Form 1098-F with the Internal Revenue Service on or before February 28 (March 31 if filed electronically) of the year following the calendar year in which the order entering this Agreement becomes binding. On the Form 1098-F, the Form 1098-F Filer shall identify the entire Compensatory Restitution Amount received by the Form 1098-F Filer as remediation/restitution, including the provision of Settlement Product set out in Section IX below. The Form 1098-F Filer shall also, on or before January 31 of the year following the calendar year in which the order entering this Agreement becomes binding, furnish Copy B of such Form 1098-F (or an acceptable substitute statement) to Teva.

### IX. <u>Settlement Product</u>

- **A.** The Settlement Product is Naloxone Hydrochloride Nasal Spray (generic Narcan®), a medication that counteracts the life-threatening effects of opioid overdose and significantly reduces opioid-overdose mortality.
- **B.** For the purposes of this Agreement, Teva has agreed to provide the Settling States Settlement Product valued at \$1,200,000,000, which equals 9,600,000 kits of Settlement Product, valued at a fixed WAC of \$125 per kit, allocated in accordance with the allocation percentage as reflected in Exhibit D-1. Teva shall cover the cost of the Settlement Product distribution set forth in this Agreement. For the avoidance of doubt, Participating Subdivisions and Participating Special Districts are not eligible to make a Settlement Product election pursuant to this Agreement.



- C. Consistent with the Settlement Product Election Form contained in Exhibit D, each Settling State shall have the discretion to convert any portion of the Settlement Product allocated to the Settling State into a cash value equaling twenty percent (20%) of the WAC value of the Settling State's allocated Settlement Product in the following years: 2023, 2025, 2027, 2029, and 2031. The State's election shall apply and remain in place for each following year until the next election date.
- **D.** Within thirty (30) days of the Effective Date, each Settling State shall notify Teva and the Settlement Fund Administrator of its Settlement Product election by submitting the Settlement Product Election Form reflected in Exhibit D.
- **E.** Settling States that do not make a Settlement Product Election within 30 days of the Effective Date shall be deemed to have elected to receive the full Settlement Product Cash Conversion Amount for the first two-year period, allocated in accordance with the State Allocation Percentage as reflected in Exhibit D-1. Commencing within thirty (30) days of the Effective Date, the Settling States that have submitted a Settlement Product Election Form may place periodic orders for Settlement Product consistent with Section IX and Exhibit D.
- **F.** By or before January 1, 2025, 2027, 2029 and 2031, each Settling State may submit a new or updated Settlement Product Election Form, which will be effective beginning with the Forecast submitted on the same date for the following calendar year. Settling States that do not submit a new or updated Settlement Product Election Form will be deemed to have made no changes to their most recent Settlement Product Election Form.
- **G.** As is reflected in Exhibit D and the Settlement Product Election Form contained therein, Settling States may elect to convert all or a percentage of their allocation of Settlement Product into a Settlement Product Cash Conversion Amount, in the manner and method described in Exhibit D.
- **H.** Teva will make Settlement Product Cash Conversion Amount payments to Settling States that have elected to receive a full or partial Settlement Product Cash Conversion beginning with its second Annual Payment in accordance with the Settlement Payment Schedule as set forth in Exhibit M-2.
- **I.** The Parties understand that the provision of Settlement Product constitutes compensatory restitution within the meaning of 26 U.S.C. § 162(f)(2)(A) and that the receipt of Settlement Product must be reported on IRS Form 1098-F consistent with subsection VIII.G.7 above.
- J. In addition to offering Naloxone Hydrochloride Nasal Spray per this Section IX and Exhibit D, Teva, at its sole discretion, may also offer Settling States different versions or greater amounts of Settlement Product or different products that can be accepted by the Settling State in lieu of its full allotment of the Settlement Product or Settlement Product Cash Conversion Amount. Distribution and other terms related to such substitute product shall be set out in Teva's offer. Nothing in this subsection IX.J changes the terms of this Agreement regarding the provision of Settlement Product or the calculation or availability of the Settlement Product Cash Conversion Amount. With regard to the annual product



delivery schedule, to the extent that the Settling State's needs for each drug varies from year to year, such that the Settling State needs a reasonably lesser quantity one year to be offset by a reasonably greater quantity the next year, Teva will use reasonable commercial efforts to be flexible in meeting that variation in demand.

**K.** In the event of a Force Majeure Event, Teva shall promptly provide written notice to the Settling States. Teva and the States shall meet and confer within seven (7) days of such written notice to establish a commercially reasonable plan to resolve any inability to supply as quickly as reasonably possible, it being understood that, unless otherwise agreed to by the Parties, it is Teva's obligation to use reasonable efforts which are consistent with accepted industry practices to resume performance as soon as practicable under the circumstances.

# X. <u>Participation by Subdivisions and Special Districts</u>

- Α. *Notice.* No later than fifteen (15) days after the Preliminary Agreement Date, the Settling States, with the cooperation of Teva, shall send individual written notice (which may be delivered via e-mail or other electronic means) of the opportunity to participate in this Agreement and the requirements of participation to all Subdivisions and Special Districts in the Settling State that are (1) Litigating Subdivisions or Litigating Special Districts, or (2) Non-Litigating Subdivisions listed in Exhibit G.<sup>3</sup> To the extent a Non-Litigating Special District is entitled to an allocation for a direct payment through its inclusion in Exhibit G pursuant to a State-Subdivision Agreement, Allocation Statute, Statutory Trust, or voluntary redistribution, the Settling States shall also send individual written notice (which may be delivered via e-mail or other electronic means) of the opportunity to participate in this Agreement and the requirements of participation to such Special Districts. Unless otherwise agreed by the Parties, the version of Exhibit G used for notice shall be the one in place as of the Preliminary Agreement Date. Teva's share of costs of the written notice shall be paid by Teva as part of the Implementation Costs. Notice (which may be delivered via e-mail or other electronic means) shall also be provided simultaneously to counsel of record for Litigating Subdivisions, Litigating Special Districts, and known counsel for Non-Litigating Subdivisions listed on Exhibit G and Non-Litigating Special Districts listed on Exhibit G. The notice will include that the deadline for becoming an Initial Participating Subdivision or Initial Participating Special District is the Initial Participation Date. Nothing contained herein shall preclude a Settling State from providing further notice to or otherwise contacting any of its Subdivisions or Special Districts about becoming a Participating Subdivision or Participating Special District, including beginning any of the activities described in this paragraph prior to the Preliminary Agreement Date.
- **B.** *Requirements for Becoming a Participating Subdivision: Non-Litigating Subdivisions.* A Non-Litigating Subdivision in a Settling State may become a Participating Subdivision by



<sup>&</sup>lt;sup>3</sup> Because Teva has settled with Oklahoma, but not with Oklahoma Subdivisions and Special Districts, Teva shall send individual written notice of the opportunity to participate in this Agreement and the requirements of participation to all Oklahoma Subdivisions and Special Districts. For purposes of this Section X, references to a "Subdivision in a Settling State" or "Special District in a Settling State" shall include Subdivisions and Special Districts in Oklahoma.

returning an executed Settlement Participation Form to the Implementation Administrator or Settlement Fund Administrator (which may be executed and returned by electronic means established by the Implementation Administrator or Settlement Fund Administrator) specifying (1) that the Subdivision agrees to the terms of this Agreement pertaining to Subdivisions, (2) that the Subdivision releases all Released Claims against all Released Entities, (3) that the Subdivision agrees to use monies it receives, if any, from the Settlement Fund pursuant to the applicable requirements of Section VIII, and (4) that the Subdivision submits to the jurisdiction of the Court where the Consent Judgment is filed for purposes limited to that Court's role under the Agreement. The required Settlement Participation Form is attached as Exhibit K. A Non-Litigating Subdivision will decide whether to become a Participating Subdivision for both this Agreement and the Allergan Global Opioid Settlement Agreement, or neither.

- C. Requirements for Becoming a Participating Subdivision: Litigating Subdivisions/Later Litigating Subdivisions. A Litigating Subdivision or Later Litigating Subdivision in a Settling State may become a Participating Subdivision by returning an executed Settlement Participation Form to the Implementation Administrator or Settlement Fund Administrator (which may be executed and returned by electronic means established by the Implementation Administrator or Settlement Fund Administrator) that, in addition to the requirements set out in subsection X.B for Non-Litigating Subdivisions, commits it to promptly dismissal its legal action. The required Settlement Participation Form is attached as Exhibit K. A Litigating Subdivision or Later Litigating Subdivision will decide whether to become a Participating Subdivision for both this Agreement and the Allergan Global Opioid Settlement Agreement, or neither. Except for trials begun before the Initial Participation Date, a Litigating Subdivision or a Later Litigating Subdivision may not become a Participating Subdivision after the completion of opening statements in a trial of a legal action it brought that includes a Released Claim against a Released Entity.
- **D.** *Initial Participating Subdivisions.* A Subdivision qualifies as an Initial Participating Subdivision if it meets the applicable requirements for becoming a Participating Subdivision set forth in subsections X.B or X.C by the Initial Participation Date. Provided however, all Subdivision Settlement Participation Forms shall be held by the Implementation Administrator until Teva provides the notice in subsection XI.B that it intends to proceed with the settlement, at which time the obligations created by such forms become effective. If Teva determines not to proceed, all Settlement Participation Forms shall be returned to Counsel for Litigating Subdivisions or to the Subdivisions not represented by counsel or destroyed to the extent that such destruction is not prohibited by then existing document preservation obligations.
- **E.** *Later Participating Subdivisions.* A Subdivision that is not an Initial Participating Subdivision may become a Later Participating Subdivision by meeting the applicable requirements for becoming a Participating Subdivision after the Initial Participation Date and agreeing to be subject to the terms of a State-Subdivision Agreement (if any) or any other structure adopted or applicable pursuant to subsections VIII.E or VIII.F. The following provisions govern what a Later Participating Subdivision can receive (but do not apply to Initial Participating Subdivisions):



- 1. A Later Participating Subdivision shall not receive any share of any Base or Incentive Payments paid to the Subdivision Fund that were due before it became a Participating Subdivision.
- 2. A Later Participating Subdivision that becomes a Participating Subdivision after Initial Participation Date but before June 15, 2023 shall receive 75% of the share of the Initial Year Payment that it would have received had it become an Initial Participating Subdivision (unless the Later Participating Subdivision is subject to subsections X.E.3 or X.E.4 below). A Later Participating Subdivision that becomes a Participating Subdivision after June 15, 2023 shall receive no share of the Initial Year Payment.
- 3. A Later Participating Subdivision that, after the Initial Participation Date, maintains a lawsuit for a Released Claim(s) against a Released Entity and has judgment entered against it on every such Claim before it became a Participating Subdivision (other than a consensual dismissal with prejudice) shall receive 50% of the share of future Base Payments or Incentive Payments that it would have received had it become a Later Participating Subdivision prior to such judgment; *provided*, *however*, that if the Subdivision appeals the judgment and the judgment is affirmed with finality before the Subdivision becomes a Participating Subdivision, the Subdivision shall not receive any share of any Base Payments or Incentive Payments.
- 4. A Later Participating Subdivision that becomes a Participating Subdivision while a Bar or Case-Specific Resolution involving a different Subdivision exists in its State shall receive 25% of the share of future Base Payments or Incentive Payments that it would have received had it become a Later Participating Subdivision without such Bar or Case-Specific Resolution.
- **F.** *No Increase in Payments*. Amounts to be received by Later Participating Subdivisions or Later Participating Special Districts shall not increase the payments due from Teva.
- **G.** *Ineligible Subdivisions and Special Districts.* Except for Subdivisions and Special Districts in Oklahoma, prior Settling Subdivisions, and Subdivisions and Special Districts in Non-Settling States or Prior Settling States are not eligible to be Participating Subdivisions or Participating Special Districts.
- **H.** *Non-Participating Subdivisions and Non-Participating Special Districts.* Non-Participating Subdivisions and Non-Participating Special Districts shall not directly receive any portion of any Base Payments or Incentive Payments, including from the State Fund and direct distributions from the Abatement Accounts Fund; however, a Settling State may choose to fund future Opioid Remediation that indirectly benefits Non-Participating Subdivisions and Non-Participating Special Districts.
- I. Unpaid Allocations to Later Participating and Non-Participating Subdivisions. Any Base Payments and Incentive Payments allocated pursuant to subsection VIII.E to a Later Participating or Non-Participating Subdivision or a Later Participating or Non-



Participating Special District that cannot be paid pursuant to Section X, will be allocated to the Abatement Accounts Fund for the Settling State in which the Subdivision is located, unless those payments are redirected elsewhere by a State-Subdivision Agreement or by a Statutory Trust.

- J. Requirements for Becoming a Participating Special District: Non-Litigating Special Districts. A Non-Litigating Special District in a Settling State may become a Participating Special District by returning an executed Settlement Participation Form to the Implementation Administrator or Settlement Fund Administrator (which may be executed and returned by electronic means established by the Implementation Administrator or Settlement Fund Administrator agrees to the terms of this Agreement pertaining to Special Districts, (2) that the Special District releases all Released Claims against all Released Entities, (3) that the Special District agrees to use monies it receives, if any, from the Settlement Fund pursuant to the applicable requirements of Section VIII, and (4) that the Special District submits to the jurisdiction of the Court where the Consent Judgment is filed for purposes limited to that Court's role under the Agreement. The required Settlement Participation Form is attached as Exhibit K. A Non-Litigating Special District will decide whether to become a Participating Special District for both this Agreement and the Allergan Global Opioid Settlement Agreement, or neither.
- K. Requirements for Becoming a Participating Special District: Litigating Special Districts/Later Litigating Special Districts. A Litigating Special District or Later Litigating Special District in a Settling State may become a Participating Special District by returning an executed Settlement Participation Form to the Implementation Administrator or Settlement Fund Administrator (which may be executed and returned by electronic means established by the Implementation Administrator or Settlement Fund Administrator) that, in addition to the requirements set out in subsection X.J for Non-Litigating Special Districts, commits it to promptly dismiss its legal action. The required Settlement Participation Form is attached as Exhibit K. A Litigating Special District or a Later Litigating Special District will decide whether to become a Participating Special District for both this Agreement and the Allergan Global Opioid Settlement Agreement, or neither. Except for trials begun before the Initial Participation Date, a Litigating Special District or a Later Litigating Special District may not become a Participating Special District after the completion of opening statements in a trial of a legal action it brought that includes a Released Claim against a Released Entity.
- L. *Initial Participating Special Districts*. A Special District qualifies as an Initial Participating Special District if it meets the applicable requirements for becoming a Participating Special District set forth in subsections X.J or X.K by the Initial Participation Date. Provided however, all Special District Settlement Participation Forms shall be held by the Implementation Administrator until Teva provides the notice in subsection XI.B that it intends to proceed with the settlement, at which time the obligations created by such forms become effective.
- **M.** *Later Participating Special Districts.* A Special District that is not an Initial Participating Special District may become a Later Participating Special District by meeting the applicable requirements for becoming a Participating Special District after the Initial



Participation Date and agreeing to be subject to the terms of a State-Subdivision Agreement (if any) or any other structure adopted or applicable pursuant to subsections VIII.E or VIII.F. or any agreement reached by the applicable Settling State with Initial Participating Special Districts. The following provisions govern what a Later Participating Special District can receive (but do not apply to Initial Participating Special Districts):

- 1. Except for the Initial Year Payment, a Later Participating Special District shall not receive any share of any Base or Incentive Payments paid to the Subdivision Fund that were due before it became a Participating Special District.
- 2. A Later Participating Special District that becomes a Participating Special District after Initial Participation Date but before June 15, 2023 shall receive 75% of the share of the Initial Year Payment that it would have received had it become an Initial Participating Special District (unless the Later Participating Special District is subject to subsections X.M.3 or X.M.4 below). A Later Participating Special District that becomes a Participating Special District after June 15, 2023 shall receive no share of the Initial Year Payment.
- 3. A Later Participating Special District that, after the Initial Participation Date, maintains a lawsuit for a Released Claim(s) against a Released Entity and has judgment entered against it on every such Claim before it became a Participating Special District (other than a consensual dismissal with prejudice) shall receive 50% of the share of future Base Payments or Incentive Payments that it would have received had it become a Later Participating Special District prior to such judgment; *provided, however*, that if the Special District appeals the judgment and the judgment is affirmed with finality before the Special District becomes a Participating Special District, the Special District shall not receive any share of any Base Payments or Incentive Payments.
- 4. A Later Participating Special District that becomes a Participating Special District while a Bar or Case-Specific Resolution involving a different Special District exists in its State shall receive 25% of the share of future Base Payments or Incentive Payments that it would have received had it become a Later Participating Special District without such Bar or Case-Specific Resolution.

### XI. <u>Condition to Effectiveness of Agreement and Filing of Consent Judgment</u>

- A. *Determination to Proceed With Settlement.* Teva will determine on or before the Reference Date whether there has been a sufficient resolution of the Claims of the Litigating Subdivisions and Litigating Special Districts in the Settling States (through participation under Section X, Case-Specific Resolution(s), and Bar(s)) to proceed with this Agreement. The determination shall be in the sole discretion of Teva, in good faith, and may be based on any criteria or factors deemed relevant by Teva.
- **B.** *Notice by Teva*. On or before the Reference Date, Teva shall inform the Settling States and MDL Plaintiffs' Executive Committee of its determination pursuant to subsection XI.A. If Teva determines to proceed, the Parties will proceed to file the Consent Judgments. If Teva



determines not to proceed, this Agreement will have no further effect and all releases (including those given by Participating Subdivisions and Special Districts) and other commitments or obligations contained herein will be void and Settlement Participation Forms shall be returned to the Subdivision or Special District or destroyed to the extent not prohibited by then existing legal obligations or document holds.

#### XII. Potential Payment Adjustments

A. Settlement Class Resolution Opt Outs. If a Settling State is eligible for Incentive A on the basis of a Settlement Class Resolution, and a Primary Subdivision that opted out of the Settlement Class Resolution maintains a lawsuit asserting a Released Claim against a Released Entity, the following shall apply: If the lawsuit asserting a Released Claim either survives a Threshold Motion or has an unresolved Threshold Motion fewer than sixty (60) days prior to the scheduled start of a trial involving a Released Claim, and is resolved with finality on terms requiring payment by the Released Entity, Teva shall receive a dollar-for-dollar offset for the amount paid against its obligation to make remaining Incentive A payments that would be apportioned to that State or Participating Subdivisions listed on Exhibit G.

#### **B.** Revoked Bar, Settlement Class Resolution, or Case-Specific Resolution.

- 1. If Teva made a payment as a result of the existence of a Bar, Settlement Class Resolution, or Case-Specific Resolution in a Settling State, and that Bar, Settlement Class Resolution, or Case-Specific Resolution is subject to a Revocation Event, Teva shall receive a dollar-for-dollar offset against its obligation to make remaining payments that would be apportioned to that State and its Exhibit G Participants. This offset will be calculated as the dollar amount difference between (1) the total amount of Incentive Payments paid by Teva during the time the Bar, Settlement Class Resolution, or Case-Specific Resolution subject to the Revocation Event was in effect, and (2) the total amount of Incentive Payments that would have been due from Teva during that time without the Bar, Settlement Class Resolution, or Case-Specific Resolution subject to the Revocation Event being in effect. The amount of Incentive Payments that would have been due, referenced in (2) above, will be calculated based on considering any Subdivision or Special District that provides a release within one hundred eighty (180) days after the Revocation Event as having been a Participating Subdivision or Participating Special District (in addition to all other Participating Subdivisions and Participating Special Districts) during the time that the Bar, Settlement Class Resolution, or Case-Specific Resolution subject to the Revocation Event was in effect. If a Revocation Event causes a Settling State to no longer qualify for one or both parts of Incentive D, the Settling State and its Exhibit G participants shall return to Teva all relevant payments made under Incentive D through offsets as set forth above.
- 2. Notwithstanding anything to the contrary in paragraph 1 above, if a Bar or Case-Specific Resolution is reinstated by the Settling State, either through the same or different means as the initial Bar or Case-Specific Resolution, Teva's right to an offset is extinguished and any amounts withheld to offset amounts paid on account



of the revoked, rescinded, reversed, or overruled Bar or Case-Specific Resolution shall be returned to the Settling State, less and except any Incentive Payments that would have been paid during the period in which the Bar or Case-Specific Resolution was revoked, rescinded, reversed, or overruled.

#### XIII. Additional Restitution Amount

Additional Restitution Amount. Teva shall pay an Additional Restitution Amount to each Settling State listed in Exhibit N in the amount and on the schedule set forth in Exhibit M-3. The maximum Additional Restitution Amount of \$28,669,762.00 shall be reduced by the allocation set forth on Exhibit F-2 for any Non-Settling States listed on Exhibit N. The Settlement Fund Administrator shall allocate such funds among and within the Settling States listed in Exhibit N at the same time as its allocation of Annual Payments pursuant to subsection VII.B.

Additional Restitution Amount funds shall not be subject to allocation as provided in Sections VIII.D through VIII.F

### XIV. Plaintiffs' Attorneys' Fees and Costs

Attorneys' fees and costs are addressed in the following exhibits and are incorporated herein by reference:

- 1. The State Outside Counsel Fee Fund is addressed in Exhibit T.
- 2. The State Cost Fund is addressed in Exhibit S.
- 3. The Attorney Fee and Cost Fund is addressed and the Agreement on Attorneys' Fees, Expenses and Costs is set forth in Exhibit R.

#### XV. Enforcement and Dispute Resolution

- A. *Enforceability.* The terms of the Agreement and Consent Judgment applicable to or in a Settling State will be enforceable solely by that Settling State and Teva. Settling States or Participating Subdivisions shall not have enforcement rights with respect either to the terms of this Agreement that apply only to or in other States or to any Consent Judgment entered into by another Settling State. Participating Subdivisions shall not have enforcement rights against Teva with respect to the Agreement or any Consent Judgment except as to payments that would be allocated to the Subdivision Fund or Abatement Accounts Fund pursuant to Section VII; *provided, however*, that each Settling State shall allow Participating Subdivisions in that State to notify it of any perceived violations of the Agreement or Consent Judgment.
- **B.** *Consent to Jurisdiction and Service of Process.* Teva consents to the jurisdiction of the Court in which the Consent Judgment is filed, and any appellate court thereof, limited to resolution of disputes identified in subsection XV.G.2; for a civil action for any appropriate relief to enforce compliance with the Parties' Agreement for Injunctive Relief pursuant to Exhibit P, subsection K.5 herein; and for any proceedings for or related to the enforcement or collection of any payments on the Consent Judgment for resolution in the Court in which



the Consent Judgment is filed. Teva further agrees any service of process or notice required for such action or proceeding may be effectuated on Teva through delivery of all required papers by hand or by a nationally recognized private courier on Teva's representatives identified in subsection XVI.P herein. To be clear, for the purposes of this Agreement only, Teva consents to personal jurisdiction before such courts, and will not contend service must be effectuated through personal service of the Hague Convention process.

### C. Specific Terms Dispute Resolution.

- 1. Any dispute that is addressed by the provisions set forth in the Injunctive Relief Terms in Exhibit P shall be resolved as provided therein and pursuant to subsection XV.E.3 herein.
- 2. In the event Teva believes the 85% threshold established in subsection VIII.B is not being satisfied, any Party may request that Teva and the Enforcement Committee meet and confer regarding the use of funds under subsection VIII.B. The completion of such meet-and-confer process is a precondition to further action regarding any such dispute. Further action concerning subsection VIII.B shall: (i) be limited to Teva seeking to reduce its Annual Payments by no more than 5% of the difference between the actual amount of Opioid Remediation and the 85% threshold established in subsection VIII.B; (ii) only reduce Annual Payments to those Settling States and its Participating Subdivisions that are below the 85% threshold established in subsection VIII.B; and (iii) not reduce Annual Payments restricted to future Opioid Remediation.
- **D.** *State-Subdivision Enforcement.* 
  - 1. A Participating Subdivision shall not have enforcement rights against a Settling State in which it is located with respect to the Agreement or any Consent Judgment except: (1) as provided for in a State-Subdivision Agreement, Allocation Statute, or Statutory Trust with respect to intrastate allocation; or (2) in the absence of a State-Subdivision Agreement, Allocation Statute, or Statutory Trust, as to allegations that: (a) the Settling State's use of Abatement Accounts Fund monies were not used for uses similar to or in the nature of those uses contained in Exhibit E; or (b) a Settling State failed to pay funds directly from the Abatement Accounts Fund to a Participating Subdivision eligible to receive a block grant pursuant to subsection VIII.F.2.b.
  - 2. A Settling State shall have enforcement rights against a Participating Subdivision located in its territory: (1) as provided for in a State-Subdivision Agreement, Allocation Statute, or Statutory Trust; or (2) in the absence of a State-Subdivision Agreement, Allocation Statute, or Statutory Trust, as to allegations that the uses of Abatement Accounts Fund monies by Participating Subdivisions listed on Exhibit G were not for uses similar to or in the nature of those uses contained in Exhibit E.



3. As between Settling States and Participating Subdivisions, the above rights are contractual in nature and nothing herein is intended to limit, restrict, change, or alter any other existing rights under law.

#### **E.** Enforcement Committee Actions to Enforce Agreement.

- 1. The Parties agree that in the event of any failure by Teva to make any required payments under this Agreement, the Enforcement Committee, on its own or through its designee such as a Settling State or Participating Subdivision acting by its authorization and on its behalf, shall have the ability and right to file an action or proceeding in any New York state court, or federal court of the United States of America, sitting in New York, for or related to the enforcement or collection of such payments.
- 2. If any National Dispute involving a Settling State, Participating Subdivision, and/or Teva is pending before a National Arbitration Panel concerning a given year's payment to all Settling States, any action or proceeding pursuant to this subsection XV.E shall be stayed as to any disputed amounts only, but may proceed as to any and all undisputed amounts. In the event there is a dispute between the Parties as to the disputed amounts at issue, the Enforcement Committee or any party to that dispute may seek an expedited determination from the National Arbitration Panel for that proceeding as to the disputed and undisputed amounts.
- 3. The Parties further agree that in the event of Teva's breach of the Parties' Agreement for Injunctive Relief (Exhibit P attached hereto), the Enforcement Committee, on its own or through its designee such as a Settling State or Participating Subdivision acting by its authorization and on its behalf, shall have the ability and right to file a civil action pursuant to Exhibit P, subection K.5, in any New York state court, or federal court of the United States of America, sitting in New York, seeking any appropriate relief to enforce compliance with such Agreement for Injunctive Relief.
- 4. Teva consents to the jurisdiction of the New York state court, or federal court of the United States of America, sitting in New York, and any appellate court from any thereof, in which any action or proceeding is initiated pursuant to this subsection XV.E, and for enforcement or collection of any related judgment entered by such court. Teva further agrees any service of process or notice required for such action or proceeding, including for any action or proceeding for enforcement or collection of any judgment entered thereon, may be effectuated on Teva through delivery of all required papers by hand or by a nationally recognized private courier on Teva's representatives identified in subsection XVI.P herein. For the purposes of this Agreement only, Teva consents to personal jurisdiction before such courts and will not contend service must be effectuated through personal service or the Hague Convention process.
- 5. The enforcement rights under this subsection XV.E are in addition to, and not in lieu of, any other enforcement and collection rights of the Parties herein, including



but not limited to enforcement rights as to payments as allowed by subsection XV.A.

- **F.** *Subdivision Payment Enforcement.* A Participating Subdivision shall have the same right as a Settling State pursuant to subsection XV.G.4.a.iv to seek resolution of any failure by Teva to make its required Base Payments and/or Incentive Payments in a Payment Year.
- G. Other Dispute Resolution Terms.
  - 1. Except as provided in subsection XV.C, the parties to a dispute shall promptly meet and confer in good faith to resolve any dispute. If the parties cannot resolve the dispute informally, and unless otherwise agreed in writing, they shall follow the remaining provisions of this subsection XV.G to resolve the dispute.
  - 2. Except as provided in subsections XV.C and XV.G.4, disputes not resolved informally shall be resolved in either the Court that entered the relevant Consent Judgment or, if no Consent Judgment was entered, a state or territorial court with jurisdiction located wherever the seat of state government is located. State court proceedings shall be governed by the rules and procedures of the forum. For the avoidance of doubt, disputes to be resolved in state court include, but are not limited to, the following:
    - a. disputes concerning whether expenditures qualify for Opioid Remediation;
    - b. disputes between a Settling State and Participating Subdivisions located in such Settling State as provided by subsection XV.D, except to the extent the State-Subdivision Agreement provides for other dispute resolution mechanisms. For the avoidance of doubt, disputes between a Settling State and any Participating Subdivision shall not be considered National Disputes;
    - c. whether this Agreement and relevant Consent Judgment are binding under state law;
    - d. the extent of the Attorney General's or other participating entity's authority under state law, including the extent of the authority to release Claims;
    - e. whether the requirements of a Bar, a Case-Specific Resolution, State-Specific Finality, Later Litigating Subdivision, Litigating Subdivision, or a Threshold Motion have been met; and
    - f. all other disputes not specifically identified in subsections XV.C and XV.G.4.
  - 3. Any Party may request that the National Arbitration Panel provide an interpretation of any provision of the settlement that is relevant to the state court determination, and the National Arbitration Panel shall make reasonable best efforts to supply such interpretation within the earlier of thirty (30) days or the time period required by



the state court proceedings. Any Party may submit that interpretation to the state court to the extent permitted by, and for such weight provided by, the state court's rules and procedures. If requested by a Party, the National Arbitration Panel shall request that its interpretation be accepted in the form of an amicus curiae brief, and any attorneys' fees and costs for preparing any such filing shall be paid for by the requesting Party.

- 4. National Disputes involving a Settling State, Participating Subdivision, and/or Teva shall be resolved by a National Arbitration Panel.
  - a. "*National Disputes*" are disputes that are exceptions to subsection XV.G.2's presumption of resolution in state courts because they involve issues of interpretation of Agreement terms applicable to all Settling States without reference to a particular State's law. Disputes between a State and any Participating Subdivisions shall not be considered National Disputes. National Disputes are limited to the following:
    - (i) the amount of offset and/or credit attributable to Non-Settling States;
    - (ii) issues involving the scope and definition of "Product";
    - (iii) interpretation and application of the terms "Covered Conduct" and "Released Entities";
    - (iv) disputes over a given year's Annual Payment or the payment of the Additional Restitution Amount to all Settling States (for the avoidance of doubt, disputes between a Settling State and Teva over the amounts owed to only that State shall not be considered National Disputes);
    - (v) questions regarding the performance and/or removal of the Settlement Fund Administrator;
    - (vi) disputes involving liability of successor entities;
    - (vii) disputes that require a determination of sufficient Subdivision and Special District participation to qualify for Incentives A, B, C, or D,;
    - (viii) disputes that require interpretation of Agreement terms (i) that concretely affect four (4) or more Settling States; and (ii) do not turn on unique definitions and interpretations under State law; and
    - (ix) any dispute subject to resolution under subsection XV.G.2 but for which all parties to the dispute agree to arbitration before the National Arbitration Panel under the provisions of this subsection XV.G.4.



- b. The "*National Arbitration Panel*" shall be comprised of three (3) neutral arbitrators. One (1) arbitrator shall be chosen by Teva, one (1) arbitrator shall be chosen by the Enforcement Committee with due input from Participating Subdivisions, and the third arbitrator shall be agreed upon by the first two (2) arbitrators. The membership of the National Arbitration Panel is intended to remain constant throughout the term of this Agreement, but in the event that replacements are required, the retiring arbitrator shall be replaced by the party that selected him/her.
  - (i) The National Arbitration Panel shall make reasonable best efforts to decide all matters within one hundred eighty (180) days of filing, and in no event shall it take longer than one (1) year.
  - (ii) The National Arbitration Panel shall conduct all proceedings in a reasonably streamlined process consistent with an opportunity for the parties to be heard. Issues shall be resolved without the need for live witnesses where feasible, and with a presumption in favor of remote participation to minimize the burdens on the parties.
  - (iii) To the extent allowed under state law, a Settling State, Participating Subdivision, and (at any party's request) the National Arbitration Panel may certify to an appropriate state court any question of state law. The National Arbitration Panel shall be bound by a final state court determination of such a certified question. The time period for the arbitration shall be tolled during the course of the certification process.
  - (iv) The arbitrators will give due deference to any authoritative interpretation of state law, including any declaratory judgment or similar relief obtained by a Settling State, Participating Subdivision, or Teva on a state law issue.
  - (v) The decisions of the National Arbitration Panel shall be binding on Settling States, Participating Subdivisions, Teva, and the Settlement Fund Administrator. In any proceeding before the National Arbitration Panel involving a dispute between a Settling State and Teva whose resolution could prejudice the rights of a Participating Subdivision(s) or Participating Special District(s) in that Settling State, such Participating Subdivision(s) or Participating Special District(s) shall be allowed to file a statement of view in the proceeding.
- c. Nothing herein shall be construed so as to limit or otherwise restrict a State from seeking injunctive or other equitable relief in state court to protect the health, safety, or welfare of its citizens.



- d. Each party shall bear its own costs in any arbitration or court proceeding arising under this subsection XV.G. The costs for the arbitrators on the National Arbitration Panel shall be divided and paid equally by the disputing sides for each individual dispute, *e.g.*, a dispute between Teva and Settling States/Participating Subdivisions shall be split 50% by Teva and 50% by the Settling States/Participating Subdivisions that are parties to the dispute; a dispute between a Settling State and a Participating Subdivision shall be split 50% by the Settling State and a Participating Subdivision shall be split 50% by the Settling State and 50% by any Participating Subdivisions that are party to the dispute.
- 5. Prior to initiating an action to enforce pursuant to this subsection XV.G, the complaining party must:
  - a. Provide written notice to the Enforcement Committee of its complaint, including the provision of the Consent Judgment and/or Agreement that the practice appears to violate, as well as the basis for its interpretation of the disputed provision. The Enforcement Committee shall establish a reasonable process and timeline for obtaining additional information from the involved parties; *provided, however*, that the date the Enforcement Committee establishes for obtaining additional information from the parties shall not be more than forty-five (45) days following the notice. The Enforcement Committee may advise the involved parties of its views on the complaint and/or seek to resolve the complaint informally.
  - b. Wait to commence any enforcement action until thirty (30) days after the date that the Enforcement Committee establishes for obtaining additional information from the involved parties.
- 6. If the parties to a dispute cannot agree on the proper forum for resolution of the dispute under the provisions of subsections XV.G.2 or XV.G.4, a committee comprising the Enforcement Committee and sufficient representatives of Teva such that the members of the Enforcement Committee have a majority of one (1) member will determine the forum where the dispute will be initiated within twenty-eight (28) days of receiving notification of the dispute relating to the proper forum. The forum identified by such committee shall be the sole forum for determining where the dispute shall be heard, and the committee's identification of such forum shall not be entitled to deference by the forum selected.
- **H.** *No Effect.* Nothing in this Agreement shall be interpreted to limit the Settling State's Civil Investigative Demand ("CID") or investigative subpoena authority, to the extent such authority exists under applicable state law and the CID or investigative subpoena is issued pursuant to such authority, and Teva reserves all of its rights in connection with a CID or investigative subpoena issued pursuant to such authority.



#### XVI. Miscellaneous

- **A.** *No Admission.* Teva does not admit liability or wrongdoing. Neither this Agreement nor the Consent Judgments shall be considered, construed, or represented to be (1) an admission, concession, or evidence of liability or wrongdoing or (2) a waiver or any limitation of any defense otherwise available to Teva.
- **B.** *Population of Subdivisions.* The population figures for Subdivisions shall be the published U.S. Census Bureau's population estimates for July 1, 2019, released May 2020. These population figures shall remain unchanged during the term of this Agreement.
- **C.** *Population of Special Districts.* For any purpose in this Agreement in which the population of a Special District is used, other than the use of "Covered Special District": (a) School Districts' population will be measured by the number of students enrolled who are eligible under the Individuals with Disabilities Education Act ("*IDEA*") or Section 504 of the Rehabilitation Act of 1973; (b) Health Districts' and Hospital Districts' population will be measured at 25% of discharges; and (c) all other Special Districts' (including Fire Districts' and Library Districts') population will be measured at 10% of the population served.
- **D.** *Population Associated with Sheriffs.* For any purpose in this Agreement in which the population associated with a lawsuit by a sheriff is used, the population will be measured at 20% of the capacity of the jail(s) operated by the sheriff.
- **E.** *Most-Favored-Nation Provision.* 
  - 1. If Teva enters into any settlement agreement with any Non-Settling State after November 23, 2022 that resolves Claims similar in scope to the Claims released by a Settling State under this Agreement on overall payment terms that are more favorable to such Non-Settling State on a net present value basis (calculated with a 7% discount rate) on overall payment terms the Non-Settling State would have received under this Agreement based on the same level of participation, then the Settling States, individually or collectively, may elect to seek review, pursuant to Section XVI.E.3, of the overall payment terms of this Agreement and the Non-Settling State agreement so that the Settling State(s) may obtain, with respect to Teva, overall payment terms at least as favorable as those obtained by such Non-Settling State. "Overall payment terms" refers to consideration of all payment terms of the two agreements, taken together, including, but not limited to the amount of payments, the timing of payments, and conditions or contingencies on payments.
  - 2. For any settlement with a Non-Settling State involving Released Claims, Teva shall provide the Enforcement Committee with a copy of the settlement agreement or relevant Consent Judgment within thirty (30) calendar days of the consummation of such settlement. The Enforcement Committee will promptly distribute such copy to all Settling States.



- 3. In the event that the one or more Settling State(s) believes that the overall payment terms of an agreement by Teva with a Non-Settling State are more favorable to the Non-Settling State, when compared based on the totality of the considerations set forth in Section XVI.E.1, the Settling State(s) and Teva shall engage in the following process:
  - a. The Settling State(s) shall provide notice, within sixty (60) calendar days of the date on which a settlement agreement or Consent Judgment is provided to the Enforcement Committee, to Teva of its intent to seek revision of this Agreement to provide payment terms that are, on an overall basis, as favorable as those obtained by the Non-Settling State. Such notice shall be confidential and not disclosed publicly to the extent allowed by law and shall state, in detail, the basis for the Settling State's belief that it is entitled to a revision of the Agreement.
  - b. Teva shall, within thirty (30) calendar days, provide a response to the Settling State(s), explaining its position, in detail, as to whether the Settling State(s) is entitled to more favorable overall payment terms than those provided for in this Agreement.
  - c. In the event the Settling State(s) and Teva do not reach agreement as to the application of Section XVI.E.1, the Settling State(s) may petition the National Arbitration Panel to seek a ruling from the Panel as to the applicability of Section XVI.E.1, provided that the Settling State(s) may seek such review only if at least five (5) Settling States co-sign the petition. The Panel shall consider submissions and argument by the parties pursuant to the procedures set forth in Section XV.G.4.
  - d. The Settling State(s) and Teva shall be bound by the determination of the National Arbitration Panel.
- This Section XVI.E does not apply to, and there is no ability of any Settling State 4. to seek or obtain revision of this Agreement based on, any Non-Settling State agreement with Teva that is entered into: (a) either the earlier of (i) after the close of expert discovery or (ii) after a date ninety (90) calendar days prior to the scheduled start date of a trial between Teva and the Non-Settling State or any severed or bifurcated portion thereof, provided that, where, in order to complete a settlement, a Non-Settling State and Teva jointly request an adjournment of the scheduled start date of a trial within ninety (90) days of that date, this exception will apply as if the trial date had not been adjourned; (b) with a Non-Settling State that previously litigated to judgment a case related to opioids against any manufacturer, distributor, or pharmacy; or, (c) the earlier of: (i) after a Non-Settling State has obtained any court order or judicial determination that grants judgment (in whole or in part) against Teva in the Non-Settling State's case; (ii) after a sanctions ruling against Teva in the Non-Settling State's case against Teva; or, (iii) after any ruling has issued in the Non-Settling State's case against any manufacturer, distributor, or pharmacy on the issue of joint and several liability.



The National Arbitration Panel shall have no power to review agreements that satisfy any of the conditions described in this paragraph.

- 5. This Section does not apply to, and there is no ability of any Settling State to seek or obtain revision of this Agreement based on, any agreement between Teva and (a) federally-recognized tribe(s), (b) Non-Participating Subdivisions or (3) Non-Participating Special Districts. This Section XVI.E\_will not apply to any agreement entered into more than six (6) months after the Reference Date.
- **F.** *Tax Reporting and Cooperation.* 
  - 1. Upon request by Teva, the Settling States, Participating Subdivisions, and Participating Special Districts agree to perform such further acts and to execute and deliver such further documents as may be reasonably necessary for Teva to establish the statements set forth in subsection VIII.G to the satisfaction of their tax advisors, their independent financial auditors, the Internal Revenue Service, or any other governmental authority, including as contemplated by Treasury Regulations Section 1.162-21(b)(3)(ii) and any subsequently proposed or finalized relevant regulations or administrative guidance.
  - 2. Without limiting the generality of subsection XVI.F, each Settling State, Participating Subdivision, and Participating Special District shall cooperate in good faith with Teva with respect to any tax claim, dispute, investigation, audit, examination, contest, litigation, or other proceeding relating to this Agreement.
  - 3. The Designated State, on behalf of all Settling States, Participating Subdivisions, and Participating Special Districts, shall designate one of its officers or employees to act as the "appropriate official" within the meaning of Treasury Regulations Section 1.6050X-1(f)(1)(ii)(B) (the "Appropriate Official").
  - 4. Neither Teva nor the Settling States, Participating Subdivisions, and Participating Special Districts make any warranty or representation to any Settling jurisdiction or Releasor as to the tax consequences of the payment of the Compensatory Restitution Amount (or any portion thereof).
- **G.** *No Third-Party Beneficiaries.* Except as expressly provided in this Agreement, no portion of this Agreement shall provide any rights to, or be enforceable by, any person or entity that is not a Settling State or Released Entity. No Settling State may assign or otherwise convey any right to enforce any provision of this Agreement.
- **H.** *Calculation.* Any figure or percentage referred to in this Agreement shall be carried to seven decimal places.
- I. *Construction.* None of the Parties and no Participating Subdivision shall be considered to be the drafter of this Agreement or of any of its provisions for the purpose of any statute, case law, or rule of interpretation or construction that would or might cause any provision to be construed against the drafter of this Agreement. The headings of the provisions of



this Agreement are not binding and are for reference only and do not limit, expand, or otherwise affect the contents or meaning of this Agreement.

- **J.** *Cooperation.* Each Party and each Participating Subdivision agrees to use its best efforts and to cooperate with the other Parties and Participating Subdivisions to cause this Agreement and the Consent Judgments to become effective, to obtain all necessary approvals, consents and authorizations, if any, and to execute all documents and to take such other action as may be appropriate in connection herewith. Consistent with the foregoing, each Party and each Participating Subdivision agrees that it will not directly or indirectly assist or encourage any challenge to this Agreement or any Consent Judgment by any other person, and will support the integrity and enforcement of the terms of this Agreement and the Consent Judgments.
- **K.** *Entire Agreement.* This Agreement, its exhibits and any other attachments, including the attorneys' fees and cost agreement in Exhibit R, embodies the entire agreement and understanding between and among the Parties and Participating Subdivisions relating to the subject matter hereof and supersedes (1) all prior agreements and understandings relating to such subject matter, whether written or oral and (2) all purportedly contemporaneous oral agreements and understandings relating to such subject matter.
- L. *Execution*. This Agreement may be executed in counterparts and by different signatories on separate counterparts, each of which shall be deemed an original, but all of which shall together be one and the same Agreement. One or more counterparts of this Agreement may be delivered by facsimile or electronic transmission with the intent that it or they shall constitute an original counterpart hereof. One or more counterparts of this Agreement may be signed by electronic signature.
- **M.** Good Faith and Voluntary Entry. Each Party warrants and represents that it negotiated the terms of this Agreement in good faith. Each of the Parties and signatories to this Agreement warrants and represents that it freely and voluntarily entered into this Agreement without any degree of duress or compulsion. The Parties state that no promise of any kind or nature whatsoever (other than the written terms of this Agreement) was made to them to induce them to enter into this Agreement.
- **N.** *No Prevailing Party.* The Parties each agree that they are not the prevailing party in this action, for purposes of any Claim for fees, costs, or expenses as prevailing parties arising under common law or under the terms of any statute, because the Parties have reached a good faith settlement. The Parties each further waive any right to challenge or contest the validity of this Agreement on any ground, including, without limitation, that any term is unconstitutional or is preempted by, or in conflict with, any current or future law.
- **O.** *Non-Admissibility.* The settlement negotiations resulting in this Agreement have been undertaken by the Parties and by certain representatives of the Participating Subdivisions in good faith and for settlement purposes only, and no evidence of negotiations or discussions underlying this Agreement shall be offered or received in evidence in any action or proceeding for any purpose. This Agreement shall not be offered or received in evidence in any action or proceeding for any purpose other than in an action or proceeding



arising under or relating to this Agreement or in any litigation or arbitration concerning Teva's right to coverage under an insurance contract.

- **P.** *Notices.* All notices or other communications under this Agreement shall be in writing (including but not limited to electronic communications) and shall be given to the recipients indicated below:
  - 1. For the Attorney(s) General:

Josh Stein, Attorney General North Carolina Department of Justice Attn: Daniel Mosteller PO Box 629 Raleigh, NC 27602 Dmosteller@ncdoj.gov

Tom Miller, Attorney General Office of the Attorney General of Iowa Attn: Nathan Blake 1305 E. Walnut St. Des Moines, IA 50319 Nathan.Blake@ag.iowa.gov

Jonathan Skrmetti, Attorney General Office of the Tennessee Attorney General Attn: Michael Leftwich P.O. Box 20207 Nashville, TN, 37202-0207 <u>Michael.Leftwich@ag.tn.gov</u>

2. For the Plaintiffs' Executive Committee:

Paul F. Farrell Farrell Law P.O. Box 1180 Huntington, WV 25714-1180 paul@farrellfuller.com

Jayne Conroy Simmons Hanly Conroy LLC 112 Madison Avenue, 7th Floor New York, NY 10016-7416 JConroy@simmonsfirm.com

Joseph F. Rice Motley Rice LLC 28 Bridgeside Blvd.

# EXHIBIT A

Mount Pleasant, SC 29464 jrice@motleyrice.com

Peter Mougey Levin Papantonio Rafferty 316 South Baylen St. Pensacola, FL 32502 pmougey@levinlaw.com

Paul J. Geller Robbins Geller Rudman & Dowd LLP 120 East Palmetto Park Road Boca Raton, FL 33432 <u>PGeller@rgrdlaw.com</u>

Steven Skikos Skikos, Crawford, Skikos & Joseph, LLC One Sansom Street, Suite 2830 San Francisco, CA 94104 sskikos@skikos.com

3. For Teva:

Eric W. Sitarchuk Rebecca J. Hillyer Morgan Lewis & Bockius LLP 1701 Market Street Philadelphia, PA 19103 Eric.sitarchuck@morganlewis.com Rebecca.hillyer@morganlewis.com

Frank Cavanagh Director and Counsel - Government Investigations and Litigation Teva Pharmaceuticals 400 Interpace Pkwy Parsippany, NJ 07054 frank.cavanagh@tevapharm.com

Any Party or the Plaintiffs' Executive Committee may change or add the contact information of the persons designated to receive notice on its behalf by notice given (effective upon the giving of such notice) as provided in this subsection.

**Q.** *No Waiver*. The waiver of any rights conferred hereunder shall be effective only if made by written instrument executed by the waiving Party or Parties. The waiver by any Party of any breach of this Agreement shall not be deemed to be or construed as a waiver of any other breach, whether prior, subsequent, or contemporaneous, nor shall such waiver be deemed to be or construed as a waiver by any other Party.



- **R.** *Preservation of Privilege.* Nothing contained in this Agreement or any Consent Judgment, and no act required to be performed pursuant to this Agreement or any Consent Judgment, is intended to constitute, cause, or effect any waiver (in whole or in part) of any attorneyclient privilege, work product protection, or common interest/joint defense privilege, and each Party agrees that it shall not make or cause to be made in any forum any assertion to the contrary.
- S. Successors.
  - 1. This Agreement shall be binding upon, and inure to the benefit of, Teva and its respective successors and assigns.
  - 2. Teva shall not sell the majority of its voting stock or substantially all its assets without obtaining the acquiror's agreement that it will constitute a successor with respect to Teva's obligations under this Agreement.
  - 3. Teva shall not in one (1) transaction, or a series of related transactions, sell, or transfer assets (other than sales or transfers of inventories, or sales or transfers to an entity owed directly or indirectly by Teva) having a fair market value equal to twenty-five percent (25%) or more of the consolidated assets of Teva where the sale or transfer transaction is announced after the Reference Date, is not for fair consideration, and would foreseeably and unreasonably jeopardize Teva's ability to make the payments under this Agreement that are due on or before the third Payment Date following the close of a sale or transfer transaction. The above restriction shall not apply if Teva obtains the acquiror's agreement that it will be either a guarantor of or successor to the percentage of Teva's remaining Payment Obligations under this Agreement equal to the percentage of Teva's consolidated assets being sold or transferred in such transaction. Percentages under this section shall be determined in accordance with the United States generally accepted accounting principles and as of the date of Teva's most recent publicly filed consolidated balance sheet prior to the date of entry into the sale or transfer agreement at issue. This subsection XVI.S.3 shall be enforceable solely by the Enforcement Committee, and any objection under this subsection XVI.S.3 not raised within twenty (20) calendar days from the date that Teva transmits notice of the transaction to the Enforcement Committee is waived. Any dispute under this subsection XVI.S.3 shall be a National Dispute as described in subsection XV.E and must be raised exclusively with the National Arbitration Panel as described therein within twenty (20) calendar days of the announcement, and the sole remedy shall be an order enjoining the transaction.
- **T.** *Modification, Amendment, Alteration.* After the Reference Date, any modification, amendment, or alteration of this Agreement by the Parties shall be binding only if evidenced in writing signed by Teva along with the signatures of at least thirty-seven (37) of those then-serving Attorneys General of the Settling States along with a representation from each Attorney General that either: (1) the advisory committee or similar entity established or recognized by that Settling State (either pursuant to subsection VIII.F.2, by a State-Subdivision Agreement, or by statute) voted in favor of the modification,



amendment, or alteration of this Agreement including at least one Participating Subdivision-appointed member; or (2) in States without any advisory committee, that 50.1% of the Participating Subdivisions by population expressed approval of the modification, amendment, or alteration of this Agreement in writing. Provided, however, in the event the modification, amendment, or alteration relates to injunctive relief, interstate allocation between the Settling States, intrastate allocation in a particular Settling State, or fees or costs of Settling States and Participating Subdivisions, then every Settling State and each Participating Subdivision affected by that modification, amendment, or alteration must assent in writing. Provided further that, in the event the modification, amendment, or alteration of injunctive relief against Teva will not be effective unless and until any Consent Judgment is modified by a court of competent jurisdiction, except as otherwise provided by the Injunctive Terms.

#### **U.** *Termination.*

- 1. Unless otherwise agreed to by Teva and the Settling State in question, this Agreement and all of its terms (except subsection XVI.O and any other non-admissibility provisions, which shall continue in full force and effect) shall be canceled and terminated with respect to the Settling State, and the Agreement and all orders issued by the courts in the Settling State pursuant to the Agreement shall become null and void and of no effect if one or more of the following conditions applies:
  - a. A Consent Judgment approving this Agreement without modification of any of the Agreement's terms has not been entered as to the Settling State by a court of competent jurisdiction on or before one hundred eighty (180) days after the Effective Date; or
  - b. This Agreement or the Consent Judgment as to that Settling State has been disapproved by a court of competent jurisdiction to which it was presented for approval and/or entry (or, in the event of an appeal from or review of a decision of such a court to approve this Agreement and the Consent Judgment, by the court hearing such appeal or conducting such review), and the time to appeal from such disapproval has expired, or, in the event of an appeal from such disapproval has been dismissed or the disapproval has been affirmed by the court of last resort to which such appeal has been taken and such dismissal or disapproval has become no longer subject to further appeal (including, without limitation, review by the United States Supreme Court).
- 2. If this Agreement is terminated with respect to a Settling State and its Participating Subdivisions for whatever reason pursuant to subsection XVI.U.1, then:
  - a. An applicable statute of limitation or any similar time requirement (excluding any statute of repose) shall be tolled from the date the Settling State signed this Agreement until the later of the time permitted by



applicable law or for one year from the date of such termination, with the effect that Teva and the Settling State in question shall be in the same position with respect to the statute of limitation as they were at the time the Settling State filed its action; and

- b. Teva and the Settling State and its Participating Subdivisions in question shall jointly move the relevant court of competent jurisdiction for an order reinstating the actions and Claims dismissed pursuant to the terms of this Agreement governing dismissal, with the effect that Teva and the Settling State and its Participating Subdivisions in question shall be in the same position with respect to those actions and Claims as they were at the time the action or Claim was stayed or dismissed.
- 3. Unless Teva and the Enforcement Committee agree otherwise, this Agreement, with the exception of the Injunctive Relief Terms that have their own provisions on duration, shall terminate as to all Parties as of the Payment Date for Payment Year 13, *provided* that Teva has performed its payment obligations under the Agreement as of that date. Notwithstanding any other provision in this Agreement, all releases under this Agreement will remain effective despite any termination under this paragraph.
- V. *Waiver*. Teva, for good and valuable consideration the receipt of which is acknowledged, hereby (a) waives, foregoes and relinquishes all rights to utilize and/or seek relief under any of the following laws of the State of Texas for the restructuring of any of its business affairs: Tex. Bus. Orgs. Code § 10.003 (Contents of Plan of Merger: More Than One Successor) or any other statute of Subchapter A of Chapter 10 of Tex. Bus. Orgs. Code to the extent such statute relates to multi-successor mergers (and/or any other similar laws or statutes in any other state or territory); Tex. Bus. Orgs. Code §§ 11.01–11.414 (Winding Up and Termination of Domestic Entity); or Tex. Bus. & Com. Code §§ 23.01-23.33 (Assignments for the Benefit of Creditors) (collectively, the "Texas Statutes"), and (b) agrees, warrants and represents that it will not file, request or petition for relief under the Texas Statutes, in each case until such time as all of Teva's obligations incurred hereunder are satisfied in full. The foregoing waiver and relinquishment includes, without limitation, until such time as all of Teva's obligations hereunder are satisfied in full, Teva's rights to execute a divisional merger or equivalent transaction or restructuring that in each case has the intent or foreseeable effect of (i) separating material assets from material liabilities and (ii) assigning or allocating all or a substantial portion of those liabilities to any subsidiary or affiliate that files for relief under chapter 11 of the Bankruptcy Code, or pursuant to which such subsidiary or affiliate that files for relief under chapter 11 of the Bankruptcy Code would be assuming or retaining all or a substantial portion of those liabilities.
- W. Affirmative Representation of Solvency. Teva Pharmaceutical Industries Ltd. and Teva Pharmaceuticals USA, Inc. hereby warrant and represent that, as of the date of the execution of this Agreement, it is not insolvent as such term is defined and interpreted under 11 U.S.C. §§101 et seq. ("Code") including, without limitation, Code §§ 547 and 548.



X. *Governing Law.* Except (1) as otherwise provided in the Agreement or (2) as necessary, in the sole judgment of the National Arbitration Panel, to promote uniformity of interpretation for matters within the scope of the National Arbitration Panel's authority, this Agreement shall be governed by and interpreted in accordance with the respective laws of the Settling State, without regard to the conflict of law rules of such Settling State, that is seeking to enforce the Agreement against Teva or against which Teva is seeking enforcement. Notwithstanding any other provision in this subsection on governing law, any disputes relating to the Settlement Fund Escrow shall be governed by and interpreted in accordance with the law of the state where the escrow agent has its primary place of business.

# EXHIBIT A

Teva Global Settlement Exhibits	
Exhibit A Alleged Harms	
Exhibit B Enforcement Committee Organizational Bylaws	
Exhibit C Litigating Subdivisions and Special District List	
Exhibit D Settling States Plan for Acceptance and Delivery of Settlement Product	
Exhibit E List of Opioid Remediation UsesE1	
Exhibit F-1 "State Global Allocation Percentages"F-1	
Exhibit F-2 "State Allocation Percentages"F-3	
Exhibit G Subdivisions and Special Districts Eligible to Receive Direct Allocations from the Subdivision Fund and Subdivision Fund Allocation Percentages G-1	
Exhibit H Participation by Oklahoma Subdivisions and Special Districts	
Exhibit I Primary Subdivisions and Subdivisions with Population Over 10,000I-1	
Exhibit J Teva's Subsidiaries, Affiliates, and Joint VenturesJ-1	
Exhibit K Subdivision and Special District Settlement Participation Form	
Exhibit L Settlement Fund AdministratorL-1	
Exhibit M Settlement Payment Schedule M-1	
Exhibit N Additional Restitution Amount AllocationN-1	
Exhibit O Adoption of a State-Subdivision Agreement	
Exhibit P Teva Injunctive Term SheetP-1	
Exhibit Q Anda Injunctive ReliefQ-1	
Exhibit R Agreement on Attorneys' Fees, Expenses and Costs	
Exhibit S Agreement on the State Outside Counsel Fee Fund for Manufacturer Settlements	
Exhibit T Agreement on the State Cost Fund Administration	

## Exhibit A <u>Alleged Harms</u>

The following export reports that were filed in connection with the case captioned *In re National Prescription Opiate Litigation*, No. 1-17-md-02804 (S.D. Ohio):

- 1. Expert report of Professor David Cutler, dated March 25, 2019.
- 2. Expert report of Dr. Jeffrey B. Liebman, dated March 25, 2019.
- 3. Expert report of Professor Thomas McGuire regarding damages to Bellwethers, dated March 25, 2019.
- 4. Report of Professor Thomas McGuire regarding public nuisance, dated March 25, 2019.

## **Exhibit B Enforcement Committee Organizational Bylaws**

## **ARTICLE I**

These bylaws constitute the code of rules adopted by the Settling States and Participating Subdivisions for the creation of an Enforcement Committee (the "Committee") to exist and operate during the term of the Agreement in connection with Teva and shall control the regulation and management of the Committee's affairs.

#### ARTICLE II <u>Purpose</u>

The Committee is organized for the sole purpose of evaluating and taking such action as deemed reasonable, necessary, and appropriate by the members of the Committee on the matters delegated to the Committee under that certain Settlement Agreement between the Settling States and Teva dated November 22, 2022.

## ARTICLE III Members of the Committee

#### (1) Number of Members

The Committee will consist of thirteen (13) members (the "Members"). Upon majority resolution of the Committee, the number of Members may be increased or decreased from time to time, but in no event shall a decrease have the effect of decreasing the total number of Members to less than seven Members.

#### (2) Initial Members

The Committee initially will consist of eight (8) Settling State Members and five (5) Participating Subdivision Members; two (2) of the Participating Subdivisions shall be counties; two (2) shall be municipalities, and the fifth Participating Subdivision Member may be either a county or a municipality. The initial Settling State Members are representatives from: California, Illinois, Iowa, New York, North Carolina, Ohio, Tennessee and Virginia. The initial Participating Subdivision Members are: [•]. Until the date fifteen (15) months from the Effective Date contained in the Settlement Agreement, the Participating Subdivisions may designate their outside counsel to serve as their representative. After the date fifteen (15) months from the Effective Date, an employee or official of the Participating Subdivision.

#### (3) Term of Members

The term of office for Members of the Committee will be until the end of the term of the Settlement Agreement, thirteen (13) years, unless and until a Member withdraws or resigns from the Committee.

## (4) **Resignation**

Any Member may resign at any time by delivering written notice to the Chairperson of the Committee. Such resignation shall take effect upon receipt or, if later, at the time specified in the notice.

## (5) Removal

(a) Any Member may be removed without cause, at any time, by a majority of the entire Committee, at a Regular or Special Meeting called for that purpose. Any Member under consideration of removal must first be notified about the consideration by written notice at least five days prior to the meeting at which the vote takes place.

(b) In the event that any Member is not a Settling State or a Participating Subdivision or the Member subsequently becomes a Later Litigating Subdivision, the Member shall be removed immediately without notice or vote of the Committee.

## (6) Vacancies

In the event of a vacancy, the Members of the same type (Settling State or Participating Subdivision) shall select another Settling State or Participating Subdivision to fill that Member's position.

## (7) Compensation

Members shall not receive any salaries or other compensation for their services, but, by resolution of the Committee, may be reimbursed for any actual expenses incurred in the performance of their duties for the Committee, as long as a majority of disinterested Members approve the reimbursement. Any reimbursement shall be sought from the Settlement Fund Administrator.

## ARTICLE IV Conflicts of Interest and Code of Ethics

If a Member, agent, or employee of the Committee has a conflict of interest, he or she may not participate in a vote, discussion, or decision about the matter. Each Member shall follow any applicable state or local law with respect to conflicts, gifts, and ethics.

## ARTICLE V Committee Meetings

## (1) Place of Meetings

Meetings of the Committee will be held at any place that the Chairperson may designate, including by telephonic or electronic means.

## (2) **Regular Meetings**

Regular meetings of the Committee shall be held as deemed necessary by the Chairperson or any three members.



## (3) Notice of Meetings

Written notice of the date, time, place and subject of each meeting must be provided to the Members at least 72 hours before the scheduled time of the meeting, except when there is an emergency or urgent public necessity.

#### (4) Quorum

A majority of the incumbent Members (not counting vacancies) shall constitute a quorum for the purposes of convening a meeting or conducting business.

#### (5) Voting and Proxy

When it is necessary to vote on any matter before the Committee, Members may vote by electronic means as provided in these Bylaws. Proxy voting is permitted. In order for a matter to pass, the matter must have a majority vote of Members present and must have at least one vote from a Settling State Member and a Participating Subdivision Member. In the event that there is a Quorum, but no Settling State or Participating Subdivision Member is present, then a matter may pass with a simple majority vote.

#### (6) Minutes

The Committee shall prepare and keep minutes. The minutes must state the subject of each deliberation and indicate each vote, order, decision, or other action taken.

#### **ARTICLE VI**

#### **Officers**

#### (1) **Roster of Officers**

The Committee shall have a Chairperson, a Vice Chairperson, and a Secretary. The Committee may have at its discretion, such other officers as may be appointed by the Members of the Committee. One person may hold two or more offices, except those serving as Chairperson.

## (2) Election and Removal of Officers

All officers shall serve two-year terms. The election shall be conducted at the first meeting of the fiscal year. Officers shall remain in office until their successors have been selected. Officers may serve consecutive terms without limit. The election of officers shall be by majority vote of the Members of the Committee attending the meeting.

#### (3) Vacancies

If a vacancy occurs during the term of office for any elected officer, the Members of the Committee shall elect a new officer to fill the remainder of the term as soon as practical, by majority vote of Members present.



## (4) Chairperson

The Chairperson will supervise and control the affairs of the Committee and shall exercise such supervisory powers as may be given him/her by the Members of the Committee. The Chairperson will perform all duties incident to such office and such other duties as may be provided in these bylaws or as may be prescribed from time to time by the Committee. The Chairperson shall preside at all meetings and shall exercise parliamentary control in accordance with Robert's Rules of Order.

## (5) Vice Chairperson

The Vice Chairperson shall act in place of the Chairperson in the event of the Chairperson's absence, inability, or refusal to act, and shall exercise and discharge such other duties as may be required by the Committee. The Vice Chairperson shall serve as the parliamentarian and interpret any ambiguities of the bylaws.

#### (6) Secretary

The Secretary will keep and maintain all records related to the Committee and take minutes of all meetings.

#### (7) **Records**

All elected officers and committee chairpersons shall relinquish their records to the Chairperson immediately upon the completion of their term of office or completion of a project.

#### (8) **Resignation**

An officer may resign the office while not resigning membership from the Committee, by submitting a letter to the Chairperson. Vacancies occurring in any office shall be appointed for the remainder of the term.

## ARTICLE VII <u>Duties</u>

## (1) **Prior to the Reference Date**

The Committee shall be responsible for any additional negotiations with Teva, including, but not limited to, negotiating extensions of any periods created by the Settlement Agreement.

## (2) After the Effective Date

The Committee shall establish procedures for the receipt of notices that a dispute exists concerning the Agreement and review of such disputes, pursuant to Section XV of the Agreement. Members may engage with Teva, Settling States, and Participating Subdivisions attempting to resolve any dispute without further action by the Committee. The Committee may request additional information from Teva, Settling States, and Participating Subdivisions to the extent the Committee believes such information is necessary to understand, resolve, or provide advice related to a dispute. The Committee



shall endeavor to provide advice relative to the dispute no later than 60 days after receipt of notice.

## ARTICLE VIII Rules of Procedure

The proceedings and business of the Committee shall be governed by Robert's Rules of Order unless otherwise waived by the Committee.

## ARTICLE IX Operations

#### (1) **Records**

The Committee will keep correct and complete records and will also keep minutes of the proceedings of the Committee meetings and Committees. The Committee will keep such records at its principal place of business at a place designated by the Chairperson.

All elected officers and committee chairpersons shall relinquish their records to the Chairperson, immediately upon the completion of their term of office.

#### (2) Inspection of Books and Records

The minutes of a meeting are public records and shall be available for public inspection and copying on request to the Committee's Chairperson or the Chairperson's designee.

#### (3) Amendments

The bylaws may be amended at any time by a vote of a majority of Members present and must have at least one vote from a Settling State Member and a Participating Subdivision Member. In the event that there is a Quorum, but no Settling State or Participating Subdivision Member is present, then a matter may pass with a simple majority vote.



- 1. Abbeville city, AL
- 2. Alabaster city, AL
- 3. Albertville city, AL
- 4. Alexander City city, AL
- 5. Anniston city, AL
- 6. Arab city, AL
- 7. Argo town, AL
- 8. Ashland town, AL
- 9. Ashville city, AL
- 10. Athens city, AL
- 11. Attalla city, AL
- 12. Attentus Mouton, LLC d/b/a Lawrence Medical Center, AL
- 13. Auburn city, AL
- 14. Autauga County, AL
- 15. Baldwin County, AL
- 16. Barbour County, AL
- 17. Bay Minette city, AL
- 18. Berry town, AL
- 19. Bessemer city, AL
- 20. Bibb County, AL
- 21. Bibb County Healthcare Authority, AL
- 22. Birmingham city, AL
- 23. Blount County, AL
- 24. Boaz city, AL
- 25. Brent city, AL
- 26. Brewton (AL), City of, AL
- 27. Bridgeport city, AL
- 28. Brookwood town, AL
- 29. Brundidge city, AL
- 30. Bullock County, AL
- 31. Butler County, AL
- 32. Butler town, AL
- 33. Calera city, AL
- 34. Calhoun County, AL
- 35. Camp Hill town, AL
- 36. Carbon Hill city, AL
- 37. Cedar Bluff town, AL
- 38. Center Point city, AL
- 39. Centre city, AL
- 40. Centreville city, AL
- 41. Chambers County, AL
- 42. Cherokee County, AL
- 43. Cherokee town, AL
- 44. Chickasaw city, AL
- 45. Childersburg city, AL
- 46. Chilton County, AL
- 47. Choctaw County, AL
- 48. Clanton city, AL
- 49. Clarke County, AL

- 50. Clay County, AL
- 51. Cleburne County, AL
- 52. Cleveland town, AL
- 53. Coffee County, AL
- 54. Colbert County, AL
- 55. Columbiana city, AL
- 56. Conecuh County, AL
- 57. Coosa County, AL
- 58. Cordova city, AL
- 59. Covington County, AL
- 60. Crenshaw County, AL
- 61. Cullman city, AL
- 62. Cullman County, AL
- 63. Cullman Regional Medical Center, Inc., AL
- 64. Dadeville city, AL
- 65. Dale County, AL
- 66. Dale County Healthcare Authority, AL
- 67. Daleville city, AL
- 68. Dallas County, AL
- 69. Daphne city, AL
- 70. Dauphin Island town, AL
- 71. DCH Health Care Authority, AL
- 72. De Kalb County, AL
- 73. Decatur city, AL
- 74. Demopolis city, AL
- 75. Dora city, AL
- 76. Dothan city, AL
- 77. Double Springs town, AL
- 78. Douglas town, AL
- 79. East Brewton city, AL
- 80. Elmore County, AL
- 81. Enterprise city, AL
- 82. Escambia County, AL
- Escambia County Health Care Authority d/b/a D.W. McMillan Memorial Hospital and Atmore Community Hospital, AL
- 84. Etowah County, AL
- 85. Eufaula city, AL
- 86. Evergreen city, AL
- 87. Fairfield city, AL
- 88. Fairhope city, AL
- 89. Family Oriented Primary Health Care Clinic, AL
- 90. Faunsdale town, AL
- 91. Fayette city, AL
- 92. Fayette County, AL
- 93. Florence city, AL
- 94. Foley city, AL



- 95. Fort Deposit town, AL
- 96. Fort Payne city, AL
- 97. Franklin County, AL
- 98. Fultondale city, AL
- 99. Gadsden city, AL
- 100. Geneva city, AL
- 101. Geneva County, AL
- 102. Geneva County Health Care Authority, AL
- 103. Georgiana town, AL
- 104. Geraldine town, AL
- 105. Gilbertown town, AL
- 106. Grant town, AL
- 107. Graysville city, AL
- 108. Greene County, AL
- 109. Greene County Hospital Board, AL
- 110. Greensboro city, AL
- 111. Greenville city, AL
- 112. Guin city, AL
- 113. Gulf Shores city, AL
- 114. Guntersville city, AL
- 115. Gurley town, AL
- 116. Hale County, AL
- 117. Haleyville city, AL
- 118. Hamilton city, AL
- 119. Hammondville town, AL
- 120. Hartselle city, AL
- 121. Headland city, AL
- 122. Health Care Authority of Clarke County, AL
- 123. Health Care Authority of Cullman County, AL
- 124. Health Care Authority of Morgan County - Decatur city, AL
- 125. Health Care Authority of the City of Huntsville d/b/a HH Health System, AL
- 126. Health Care Authority of the City of Huntsville d/b/a Huntsville Hospital, AL
- 127. Health Care Authority of the City of Huntsville d/b/a Huntsville Hospital for Women and Children, AL
- 128. Health Care Authority of the City of Huntsville d/b/a Madison Hospital, AL
- 129. Healthcare Authority for Baptist Health, AL
- 130. Healthcare Authority for Baptist Health, an affiliate of UAB Health

System d/b/a Baptist Medical Center South (Montgomery), AL

- 131. Healthcare Authority for Baptist Health, an affiliate of UAB Health System d/b/a Prattville Baptist Hospital, AL
- 132. Helena city, AL
- 133. Henagar city, AL
- 134. Henry County, AL
- 135. HH Health System-Athens Limestone, LLC d/b/a Athens Limestone Hospital, AL
- 136. Hh Health System-Morgan, Llc D/B/A Decatur Morgan Hospital-Decatur, AL
- HH Health System-Morgan, LLC d/b/a Decatur Morgan Hospital-Decatur and Decatur Morgan Hospital-Parkway, AL
- HH Health System-Shoals, LLC d/b/a Helen Keller Hospital and Red Bay Hospital, AL
- 139. Homewood city, AL
- 140. Hoover city, AL
- 141. Houston County, AL
- 142. Hueytown city, AL
- 143. Huntsville city, AL
- 144. Irondale city, AL
- 145. J. Paul Jones Hospital, AL
- 146. Jackson County, AL
- 147. Jackson County Health Care Authority, AL
- 148. Jacksonville city, AL
- 149. Jasper city, AL
- 150. Jefferson County, AL
- 151. Jefferson County Board of Health, AL
- 152. Killen town, AL
- 153. Lakeland Community Hospital HCA Winston County, AL
- 154. Lamar County, AL
- 155. Lanett city, AL
- 156. Lauderdale County, AL
- 157. Lawrence County, AL
- 158. Leeds city, AL
- 159. Leesburg town, AL
- 160. Leighton town, AL
- 161. Level Plains town, AL
- 162. Limestone County, AL
- 163. Lincoln city, AL
- 164. Linden city, AL

- 165. Locust Fork town, AL
- 166. Louisville town, AL
- 167. Lowndes County, AL
- 168. Loxley town, AL
- 169. Luverne city, AL
- 170. Macon County, AL
- 171. Madison city, AL
- 172. Madison County, AL
- 173. Marengo County, AL
- 174. Marion city, AL
- 175. Marion County, AL
- 176. Marshall County, AL
- 177. Marshall County Health Care Authority, Marshall Medical North (Guntersville), AL
- Marshall County Health Care Authority, Marshall Medical South (Boaz), AL
- 179. McKenzie town, AL
- 180. Medical West Hospital Authority, AL
- 181. Midfield city, AL
- 182. Millbrook city, AL
- 183. Mobile city, AL
- 184. Mobile County, AL
- 185. Mobile County Board of Health, AL
- 186. Monroe County, AL
- 187. Monroe County Health Care Authority d/b/a Monroe County Hospital, AL
- 188. Monroeville city, AL
- 189. Montgomery city, AL
- 190. Montgomery County, AL
- 191. Moody city, AL
- 192. Morgan County, AL
- 193. Moulton city, AL
- 194. Mountain Brook city, AL
- 195. Munford town, AL
- 196. Muscle Shoals city, AL
- 197. Nauvoo town, AL
- 198. New Hope city, AL
- 199. Northport city, AL
- 200. Oakman town, AL
- 201. Oneonta city, AL
- 202. Opelika city, AL
- 203. Opp city, AL
- 204. Orange Beach city, AL
- 205. Oxford city, AL
- 206. Ozark city, AL
- 207. Parrish town, AL
- 208. Pelham city, AL

- 209. Pell City city, AL
- 210. Perry County, AL
- 211. Phenix City city, AL
- 212. Pickens County, AL
- 213. Piedmont city, AL
- 214. Pike County, AL
- 215. Pleasant Grove city, AL
- 216. Powell town, AL
- 217. Prattville city, AL
- 218. Priceville town, AL
- 219. Prichard city, AL
- 220. Ragland town, AL
- 221. Rainbow City city, AL
- 222. Rainsville city, AL
- 223. Randolph County, AL
- 224. Red Bay city, AL
- 225. Roanoke city, AL
- 226. Robertsdale city, AL
- 227. Rockford town, AL
- 228. Russell County, AL
- 229. Russellville city, AL
- 230. Saraland city, AL
- 231. Satsuma city, AL
- 232. Scottsboro city, AL
- 233. Selma city, AL
- 234. Semmes (AL), City of, AL
- 235. Sheffield city, AL
- 236. Shelby County, AL
- 237. Sheriff of Etowah County, AL
- 238. Sheriff of Fayette County, AL
- 239. Sheriff of Jefferson County, AL
- 240. Sheriff of Lamar County, AL
- 241. Sipsey town, AL
- 242. Slocomb city, AL
- 243. Spanish Fort city, AL
- 244. Springville city, AL
- 245. St Clair County, AL
- 246. Sumiton city, AL
- 247. Summerdale town, AL
- 248. Sumter County, AL
- 249. Sweet Water town, AL
- 250. Sylacauga city, AL
- 251. Sylacauga Health Care Authority, AL
- 252. Talladega city, AL
- 253. Talladega County, AL
- 254. Tallapoosa County, AL
- 255. Thomasville city, AL
- 256. Tombigbee Health Care Authority, AL
- 257. Troy city, AL
- 258. Trussville city, AL

# EXHIBIT A

259. Tuscaloosa city, AL 260. Tuscaloosa County, AL 261. Tuscumbia city, AL 262. Tuskegee city, AL 263. Union Springs city, AL 264. Uniontown town, AL 265. Vance town, AL 266. Vernon city, AL 267. Vestavia Hills city, AL 268. Walker County, AL 269. Washington County, AL 270. Weaver city, AL 271. West Blocton town, AL 272. Wetumpka (AL), City of, AL 273. Wilcox County, AL 274. Winfield city, AL 275. Winston County, AL 276. Woodville town, AL 277. Yellow Bluff town, AL 278. Adona city, AR 279. Alexander city, AR 280. Alicia town, AR 281. Allport town, AR 282. Alma city, AR 283. Almyra town, AR 284. Alpena town, AR 285. Altheimer city, AR 286. Altus city, AR 287. Amagon town, AR 288. Amity city, AR 289. Anthonyville town, AR 290. Antoine town, AR 291. Arkadelphia city, AR 292. Arkansas City, AR 293. Arkansas County, AR 294. Ash Flat city, AR 295. Ashdown city, AR 296. Ashley County, AR 297. Atkins city, AR 298. Aubrey town, AR 299. Augusta city, AR 300. Austin city, AR 301. Avoca town, AR 302. Bald Knob city, AR 303. Banks town, AR 304. Barling city, AR 305. Bassett town, AR 306. Batesville city, AR 307. Bauxite town, AR 308. Baxter County, AR

309. Bay city, AR

- 310. Bearden city, AR
- 311. Beaver town, AR
- 312. Beebe city, AR
- 313. Beedeville town, AR
- 314. Bella Vista city, AR
- 315. Bellefonte town, AR
- 316. Belleville city, AR
- 317. Ben Lomond town, AR
- 318. Benton city, AR
- 319. Benton County, AR
- 320. Bentonville city, AR
- 321. Bergman town, AR
- 322. Berryville city, AR
- 323. Big Flat town, AR
- 324. Bigelow town, AR
- 325. Biggers town, AR
- 326. Birdsong town, AR
- 327. Black Oak town, AR
- 328. Black Rock city, AR
- 329. Black Springs town, AR
- 330. Blevins city, AR
- 331. Blue Eye town, AR
- 332. Blue Mountain town, AR
- 333. Bluff City town, AR
- 334. Blytheville city, AR
- 335. Bodcaw town, AR
- 336. Bonanza city, AR
- 337. Bono city, AR
- 338. Boone County, AR
- 339. Booneville city, AR
- 340. Bradford city, AR
- 341. Bradley city, AR
- 342. Bradley County, AR
- 343. Branch city, AR
- 344. Briarcliff city, AR
- 345. Brinkley city, AR
- 346. Brookland city, AR
- 347. Bryant city, AR
- 348. Buckner city, AR
- 349. Bull Shoals city, AR
- 350. Burdette town, AR
- 351. Cabot city, AR
- 352. Caddo Valley town, AR
- 353. Caldwell town, AR
- 354. Cale town, AR
- 355. Calhoun County, AR
- 356. Calico Rock city, AR
- 357. Calion city, AR
- 358. Camden city, AR
- 359. Cammack Village city, AR
- 360. Campbell Station city, AR

- 361. Caraway city, AR
- 362. Carlisle city, AR
- 363. Carroll County, AR
- 364. Carthage city, AR
- 365. Casa town, AR
- 366. Cash town, AR
- 367. Caulksville town, AR
- 368. Cave City city, AR
- 369. Cave Springs city, AR
- 370. Cedarville city, AR
- 371. Centerton city, AR
- 372. Central City town, AR
- 373. Charleston city, AR
- 374. Cherokee Village city, AR
- 375. Cherry Valley city, AR
- 376. Chester town, AR
- 377. Chicot County, AR
- 378. Chidester city, AR
- 379. Clarendon city, AR
- 380. Clark County, AR
- 381. Clarksville city, AR
- 382. Clay County, AR
- 383. Cleburne County, AR
- 384. Cleveland County, AR
- 385. Clinton city, AR
- 386. Coal Hill city, AR
- 387. Colt city, AR
- 388. Columbia County, AR
- 389. Concord town, AR
- 390. Conway city, AR
- 391. Conway County, AR
- 392. Corning city, AR
- 393. Cotter city, AR
- 394. Cotton Plant city, AR
- 395. Cove town, AR
- 396. Coy town, AR
- 397. Craighead County, AR
- 398. Crawford County, AR
- 399. Crawfordsville town, AR
- 400. Crittenden County, AR
- 401. Cross County, AR
- 402. Crossett city, AR
- 403. Cushman city, AR
- 404. Daisy town, AR
- 405. Dallas County, AR
- 406. Damascus town, AR
- 407. Danville city, AR
- 408. Dardanelle city, AR
- 409. Datto town, AR

8/28/2023

- 410. De Queen city, AR
- 411. De Valls Bluff city, AR

- 412. Decatur city, AR
- 413. Delaplaine town, AR
- 414. Delight city, AR
- 415. Dell town, AR
- 416. Denning town, AR
- 417. Dermott city, AR
- 418. Des Arc city, AR
- 419. Desha County, AR
- 420. DeWitt city, AR
- 421. Diamond City city, AR
- 422. Diaz city, AR
- 423. Dierks city, AR
- 424. Donaldson town, AR
- 425. Dover city, AR
- 426. Drew County, AR
- 427. Dumas city, AR
- 428. Dyer city, AR
- 429. Dyess town, AR
- 430. Earle city, AR
- 431. East Camden town, AR
- 432. Edmondson town, AR
- 433. Egypt town, AR
- 434. El Dorado city, AR
- 435. Elaine city, AR
- 436. Elkins city, AR
- 437. Elm Springs city, AR
- 438. Emerson town, AR
- 439. Emmet city, AR
- 440. England city, AR
- 441. Enola town, AR
- 442. Etowah town, AR
- 443. Eudora city, AR
- 444. Eureka Springs city, AR
- 445. Evening Shade city, AR
- 446. Everton town, AR
- 447. Fairfield Bay city, AR
- 448. Fargo town, AR
- 449. Farmington city, AR
- 450. Faulkner County, AR
- 451. Fayetteville city, AR
- 452. Felsenthal town, AR
- 453. Fifty-Six city, AR
- 454. Fisher city, AR
- 455. Flippin city, AR
- 456. Fordyce city, AR
- 457. Foreman city, AR
- 458. Forrest City city, AR
- 459. Fort Smith city, AR460. Fouke city, AR

Fountain Hill town, AR

Fountain Lake town, AR

EXHIBIT A

461.

462.

C-5

463. Fourche town, AR 464. Franklin County, AR 465. Franklin town, AR 466. Fredonia (Biscoe) town, AR 467. Friendship town, AR 468. Fulton County, AR 469. Fulton town, AR 470. Garfield town, AR 471. Garland County, AR 472. Garland town, AR 473. Garner town, AR 474. Gassville city, AR 475. Gateway town, AR 476. Gentry city, AR 477. Georgetown town, AR 478. Gilbert town, AR 479. Gillett city, AR 480. Gillham town, AR 481. Gilmore city, AR 482. Glenwood city, AR 483. Goshen town, AR 484. Gosnell city, AR 485. Gould city, AR 486. Grady city, AR 487. Grannis city, AR 488. Grant County, AR 489. Gravette city, AR 490. Green Forest city, AR 491. Greenbrier city, AR 492. Greene County, AR 493. Greenland city, AR 494. Greenway city, AR 495. Greenwood city, AR 496. Greers Ferry city, AR 497. Griffithville town, AR 498. Grubbs city, AR 499. Guion town, AR 500. Gum Springs town, AR 501. Gurdon city, AR 502. Guy city, AR 503. Hackett city, AR 504. Hamburg city, AR 505. Hampton city, AR 506. Hardy city, AR 507. Harrell town, AR 508. Harrisburg city, AR 509. Harrison city, AR 510. Hartford city, AR 511. Hartman city, AR 512. Haskell city, AR 513. Hatfield town, AR

- 514. Havana city, AR
- 515. Haynes town, AR
- 516. Hazen city, AR
- 517. Heber Springs city, AR
- 518. Hector town, AR
- 519. Helena-West Helena city, AR
- 520. Hempstead County, AR
- 521. Hermitage city, AR
- 522. Hickory Ridge city, AR
- 523. Higden town, AR
- 524. Higginson town, AR
- 525. Highfill town, AR
- 526. Highland city, AR
- 527. Hindsville town, AR
- 528. Holland city, AR
- 529. Holly Grove city, AR
- 530. Hope city, AR
- 531. Horatio city, AR
- 532. Horseshoe Bend city, AR
- 533. Horseshoe Lake town, AR
- 534. Hot Spring County, AR
- 535. Hot Springs city, AR
- 536. Houston town, AR
- 537. Howard County, AR
- 538. Hoxie city, AR
- 539. Hughes city, AR
- 540. Humnoke city, AR
- 541. Humphrey city, AR
- 542. Hunter town, AR
- 543. Huntington city, AR
- 544. Huntsville city, AR
- 545. Huttig city, AR
- 546. Imboden town, AR
- 547. Independence County, AR
- 548. Izard County, AR
- 549. Jackson County, AR
- 550. Jacksonport town, AR
- 551. Jacksonville city, AR
- 552. Jasper city, AR
- 553. Jefferson County, AR
- 554. Jennette town, AR
- 555. Jericho town, AR
- 556. Johnson city, AR
- 557. Johnson County, AR
- 558. Joiner city, AR
- 559. Jonesboro city, AR
- 560. Judsonia city, AR
- 561. Junction City city, AR
- 562. Keiser city, AR
- 563. Kensett city, AR
- 564. Keo town, AR

565. Kibler city, AR 566. Kingsland city, AR 567. Knobel city, AR 568. Knoxville town, AR 569. Lafayette County, AR 570. Lafe town, AR 571. LaGrange town, AR 572. Lake City city, AR 573. Lake View city, AR 574. Lake Village city, AR 575. Lakeview city, AR 576. Lamar city, AR 577. Lavaca city, AR 578. Lawrence County, AR 579. Leachville city, AR 580. Lead Hill town, AR 581. Lee County, AR 582. Leola town, AR 583. Lepanto city, AR 584. Leslie city, AR 585. Letona town, AR 586. Lewisville city, AR 587. Lexa town, AR 588. Lincoln city, AR 589. Lincoln County, AR 590. Little Flock city, AR 591. Little River County, AR 592. Little Rock city, AR 593. Lockesburg city, AR 594. Logan County, AR 595. London city, AR 596. Lonoke city, AR 597. Lonoke County, AR 598. Lonsdale town, AR 599. Louann town, AR 600. Lowell city, AR 601. Luxora city, AR 602. Lynn town, AR 603. Madison city, AR 604. Madison County, AR 605. Magazine city, AR 606. Magness town, AR 607. Magnolia city, AR 608. Malvern city, AR 609. Mammoth Spring city, AR 610. Manila city, AR Mansfield city, AR 611. 612. Marianna city, AR 613. Marie town, AR 614. Marion city, AR 615. Marion County, AR

616. Marked Tree city, AR 617. Marmaduke city, AR 618. Marshall city, AR 619. Marvell city, AR 620. Maumelle city, AR 621. Mayflower city, AR 622. Maynard town, AR 623. McCaskill town, AR 624. McCrory city, AR 625. McDougal town, AR 626. McGehee city, AR 627. McNab town, AR 628. McNeil city, AR 629. McRae city, AR 630. Melbourne city, AR 631. Mena city, AR 632. Menifee town, AR 633. Midland town, AR 634. Midway town, AR 635. Miller County, AR 636. Mineral Springs city, AR 637. Minturn town, AR Mississippi County, AR 638. 639. Mitchellville city, AR 640. Monette city, AR 641. Monroe County, AR 642. Montgomery County, AR 643. Monticello city, AR 644. Montrose city, AR 645. Moorefield town, AR 646. Moro town, AR 647. Morrilton city, AR 648. Morrison Bluff town, AR 649. Mount Ida city, AR 650. Mount Pleasant town, AR 651. Mount Vernon town, AR 652. Mountain Home city, AR 653. Mountain Pine city, AR 654. Mountain View city, AR 655. Mountainburg city, AR 656. Mulberry city, AR 657. Murfreesboro city, AR 658. Nashville city, AR 659. Nevada County, AR 660. Newark city, AR 661. Newport city, AR 662. Newton County, AR 663. Nimmons town, AR 664. Norfork city, AR 665. Norman town, AR

667. North Little Rock city, AR Oak Grove Heights town, AR 668. 669. Oak Grove town, AR 670. Oakhaven town, AR 671. Oden town, AR 672. Ogden city, AR 673. Oil Trough town, AR 674. O'Kean town, AR 675. Okolona town, AR 676. Ola city, AR 677. Omaha town, AR 678. Oppelo city, AR 679. Osceola city, AR 680. Ouachita County, AR 681. Oxford city, AR 682. Ozan town, AR 683. Ozark city, AR 684. Palestine city, AR 685. Pangburn city, AR 686. Paragould city, AR 687. Paris city, AR 688. Parkdale city, AR 689. Parkin city, AR 690. Patmos town, AR 691. Patterson city, AR 692. Pea Ridge city, AR 693. Peach Orchard city, AR 694. Perla town, AR 695. Perry County, AR 696. Perry town, AR 697. Perrytown town, AR 698. Perryville city, AR 699. Phillips County, AR 700. Piggott city, AR 701. Pike County, AR 702. Pindall town, AR 703. Pine Bluff city, AR 704. Pineville town, AR 705. Plainview city, AR 706. Pleasant Plains town, AR 707. Plumerville city, AR 708. Pocahontas city, AR 709. Poinsett County, AR 710. Polk County, AR 711. Pollard city, AR 712. Pope County, AR 713. Portia town, AR 714. Portland city, AR 715. Pottsville city, AR 716. Powhatan town, AR

717. Poyen town, AR

- 718. Prairie County, AR
- 719. Prairie Grove city, AR
- 720. Prattsville town, AR
- 721. Prescott city, AR
- 722. Pulaski County, AR
- 723. Pyatt town, AR
- 724. Quitman city, AR
- 725. Randolph County, AR
- 726. Ratcliff city, AR
- 727. Ravenden Springs town, AR
- 728. Ravenden town, AR
- 729. Rector city, AR
- 730. Redfield city, AR
- 731. Reed town, AR
- 732. Reyno city, AR
- 733. Rison city, AR
- 734. Rockport city, AR
- 735. Roe town, AR
- 736. Rogers city, AR
- 737. Rondo town, AR
- 738. Rose Bud town, AR
- 739. Rosston town, AR
- 740. Rudy town, AR
- 741. Russell town, AR
- 742. Russellville city, AR
- 743. Salem city, AR
- 744. Salesville city, AR
- 745. Saline County, AR
- 746. Scott County, AR
- 747. Scranton city, AR
- 748. Searcy city, AR
- 749. Searcy County, AR750. Sebastian County, AR
- 751. Sedgwick town, AR
- 752. Sevier County, AR
- 753. Shannon Hills city, AR
- 754. Sharp County, AR
- 755. Sheridan city, AR
- 756. Sherrill town, AR
- 757. Sherwood city, AR
- 758. Shirley town, AR
- 759. Sidney town, AR
- 760. Siloam Springs city, AR
- 761. Smackover city, AR
- 762. Smithville town, AR
- 763. South Lead Hill town, AR
- 764. Sparkman city, AR
- 765. Springdale city, AR
- 766. St Francis County, AR
- 767. St. Charles town, AR
- 768. St. Francis city, AR



769. St. Joe town, AR 770. St. Paul town, AR 771. Stamps city, AR 772. Star City city, AR 773. Stephens city, AR 774. Stone County, AR 775. Strawberry town, AR 776. Strong city, AR 777. Stuttgart city, AR 778. Subiaco town, AR 779. Success town, AR 780. Sulphur Rock town, AR 781. Sulphur Springs city, AR 782. Summit city, AR 783. Sunset town, AR 784. Swifton city, AR 785. Taylor city, AR 786. Texarkana city, AR 787. Thornton city, AR 788. Tillar city, AR 789. Tinsman town, AR 790. Tollette town, AR 791. Tontitown city, AR 792. Traskwood city, AR 793. Trumann city, AR 794. Tuckerman city, AR 795. Tull town, AR 796. Tupelo town, AR 797. Turrell city, AR 798. Twin Groves town, AR 799. Tyronza city, AR 800. Ulm town, AR 801. Union County, AR 802. Valley Springs town, AR 803. Van Buren city, AR 804. Van Buren County, AR 805. Vandervoort town, AR 806. Victoria town, AR 807. Vilonia city, AR 808. Viola town, AR 809. Wabbaseka town, AR 810. Waldenburg town, AR 811. Waldo city, AR 812. Waldron city, AR 813. Walnut Ridge city, AR 814. Ward city, AR 815. Warren city, AR 816. Washington city, AR 817. Washington County, AR 818. Watson city, AR

819. Weiner city, AR

820. Weldon town, AR 821. West Fork city, AR 822. West Memphis city, AR 823. West Point town, AR 824. Western Grove town, AR 825. Wheatley city, AR 826. Whelen Springs town, AR 827. White County, AR 828. White Hall city, AR 829. Wickes town, AR 830. Widener town, AR 831. Wiederkehr Village city, AR 832. Williford town, AR 833. Willisville town, AR 834. Wilmar city, AR 835. Wilmot city, AR 836. Wilson city, AR 837. Wilton city, AR 838. Winchester town, AR 839. Winslow city, AR 840. Winthrop city, AR 841. Woodruff County, AR 842. Wooster town, AR 843. Wrightsville city, AR 844. Wynne city, AR Yell County, AR 845. 846. Yellville city, AR 847. Zinc town, AR 848. Apache County, AZ 849. Bullhead City city, AZ 850. Cochise County, AZ 851. Glendale city, AZ 852. Kingman city, AZ 853. La Paz County, AZ 854. Maricopa County, AZ 855. Mohave County, AZ 856. Navajo County, AZ 857. Phoenix city, AZ 858. Pima County, AZ 859. Pinal County, AZ 860. Prescott city, AZ 861. Surprise city, AZ 862. Tucson city, AZ 863. Yuma County, AZ 864. Alameda County, CA 865. Amador County, CA 866. Anaheim city, CA 867. Butte County, CA 868. Calaveras County, CA

869. Central California Alliance for Health, CA

- 870. Chico city, CA
- 871. Chula Vista city, CA
- 872. Clearlake city, CA
- 873. Contra Costa County, CA
- 874. Costa Mesa city, CA
- 875. Del Norte County, CA
- 876. Downey Unified School District, CA
- 877. Dublin city, CA
- 878. El Dorado County, CA
- 879. El Monte city, CA
- 880. Elk Grove Unified School District, CA
- 881. Encinitas city, CA
- 882. Eureka city, CA
- 883. Fresno County, CA
- 884. Fullerton city, CA
- 885. Glenn County, CA
- 886. Health Plan of San Joaquin, CA
- 887. Humboldt County, CA
- 888. Huntington Beach city, CA
- 889. Imperial County, CA
- 890. Inland Empire Health Plan, CA
- 891. Inyo County, CA
- 892. Irvine city, CA
- 893. Kern County, CA
- 894. Kern High School District, CA
- 895. L.A. Care Health Plan, CA
- 896. La Habra city, CA
- 897. La Mesa city, CA
- 898. Laguna Beach city, CA
- 899. Lakeport city, CA
- 900. Lassen County, CA
- 901. Lassen County Office of Education, CA
- 902. Los Angeles city, CA
- 903. Los Angeles County, CA
- 904. Madera County, CA
- 905. Marin County, CA
- 906. Mariposa County, CA
- 907. Mendocino County, CA
- 908. Merced County, CA
- 909. Modoc County, CA
- 910. Mono County, CA
- 911. Monterey County, CA
- 912. Montezuma Fire Protection District, CA
- 913. Murrieta city, CA
- 914. Napa County, CA
- 915. Nevada County, CA
- 916. Oakland city, CA
- 917. Orange County, CA

- 918. Orange County District Attorney, CA
- 919. Oxnard city, CA
- 920. Placentia city, CA
- 921. Placer County, CA
- 922. Pleasant Valley (CA), School District Board of Education, CA
- 923. Plumas County, CA
- 924. Riverside County, CA
- 925. Sacramento city, CA
- 926. Sacramento County, CA
- 927. San Benito County, CA
- 928. San Bernardino County, CA
- 929. San Clemente city, CA
- 930. San Diego city, CA
- 931. San Diego County, CA
- 932. San Joaquin County, CA
- 933. San Jose city, CA
- 934. San Leandro Unified School District (CA), CA
- 935. San Luis Obispo County, CA
- 936. San Mateo County, CA
- 937. Santa Ana city, CA
- 938. Santa Barbara County, CA
- 939. Santa Barbara San Luis Obispo Regional Health Authority, CA
- 940. Santa Clara County, CA
- 941. Santa Cruz County, CA
- 942. Shasta County, CA
- 943. Siskiyou County, CA
- 944. Sonoma County, CA
- 945. Stockton city, CA
- 946. Susanville Elementary School District, CA
- 947. Sutter County, CA
- 948. Tehama County, CA
- 949. Trinity County, CA
- 950. Tulare County, CA
- 951. Tuolumne County, CA
- 952. Ventura County, CA
- 953. Ventura County Medi-Cal Managed Care, CA
- 954. Westminster city, CA
- 955. Yolo County, CA
- 956. Yuba County, CA
- 957. Adams County, CO
- 958. Alamosa city, CO
- 959. Alamosa County, CO
- 960. Arapahoe County, CO
- 961. Aurora city, CO
- 962. Black Hawk city, CO
- 963. Boulder County, CO



- 964. Brighton city, CO
- 965. Broomfield County-Broomfield City, CO
- 966. Chaffee County, CO
- 967. Commerce City city, CO
- 968. Conejos County, CO
- 969. Crowley County, CO
- 970. Denver County-Denver City, CO
- 971. Federal Heights city, CO
- 972. Fremont County, CO
- 973. Greeley city, CO
- 974. Hudson town, CO
- 975. Huerfano County, CO
- 976. Jefferson County, CO
- 977. Lakewood city, CO
- 978. Larimer County, CO
- 979. Las Animas County, CO
- 980. Mesa County, CO
- 981. Mesa County Valley School District 51, CO
- 982. Northglenn city, CO
- 983. Otero County, CO
- 984. Pueblo County, CO
- 985. Sheridan city, CO
- 986. Teller County, CO
- 987. Thornton city, CO
- 988. Westminster city, CO
- 989. Wheat Ridge city, CO
- 990. Ansonia city, CT
- 991. BEACON FALLS TOWN, CT
- 992. BERLIN TOWN, CT
- 993. BETHLEHEM TOWN, CT
- 994. Bridgeport city, CT
- 995. Bristol city, CT
- 996. COVENTRY TOWN, CT
- 997. Danbury city, CT
- 998. Derby city, CT
- 999. EAST HARTFORD TOWN, CT
- 1000. ENFIELD TOWN, CT
- 1001. FAIRFIELD TOWN, CT
- 1002. MIDDLEBURY TOWN, CT
- 1003. Middletown city, CT
- 1004. Milford city, CT
- 1005. MONROE TOWN, CT
- 1006. Naugatuck borough, CT
- 1007. New Britain city, CT
- 1008. New Haven city, CT
- 1009. New London city, CT
- 1010. NEW MILFORD TOWN, CT
- 1011. NEWTOWN TOWN, CT
- 1012. NORTH HAVEN TOWN, CT

- 1013. Norwalk city, CT 1014. Norwich city, CT 1015. OXFORD TOWN, CT 1016. PROSPECT TOWN, CT 1017. ROXBURY TOWN, CT 1018. SEYMOUR TOWN, CT 1019. Shelton city, CT 1020. SOUTHBURY TOWN, CT 1021. SOUTHINGTON TOWN, CT 1022. STRATFORD TOWN, CT 1023. THOMASTON TOWN, CT 1024. TOLLAND TOWN, CT 1025. Torrington city, CT 1026. WALLINGFORD TOWN, CT 1027. Waterbury city, CT 1028. West Haven city, CT 1029. WETHERSFIELD TOWN, CT 1030. WINDHAM TOWN, CT 1031. WOLCOTT TOWN, CT 1032. WOODBURY TOWN, CT 1033. Dover city, DE 1034. Kent County, DE 1035. Seaford city, DE 1036. Sussex County, DE 1037. Adel city, GA 1038. Advantage Behavioral Health Systems, GA
- 1039. Albany Area Community Service Board d/b/a Aspire Behavioral Health & Developmental Disability Services, GA
- 1040. Albany city, GA
- 1041. Alma city, GA
- 1042. Appling County, GA
- 1043. Arlington city, GA
- 1044. Ashburn city, GA
- 1045. Athens-Clarke County unified government, GA
- 1046. Atkinson County, GA
- 1047. Atlanta city, GA
- 1048. Augusta-Richmond County consolidated government, GA
- 1049. Bacon County, GA
- 1050. Bacon County (GA) Hospital Authority, GA
- 1051. Bainbridge city, GA
- 1052. Banks County, GA
- 1053. Bartow County, GA
- 1054. Ben Hill County, GA
- 1055. Berrien County, GA
- 1056. Bibb County School District, GA



- 1057. Blackshear city, GA
- 1058. Blakely city, GA
- 1059. Brantley County, GA
- 1060. Brooks County, GA
- 1061. Brunswick city, GA
- 1062. Bulloch County, GA
- 1063. Burke County, GA
- 1064. Butts County, GA
- 1065. Calhoun city, GA
- 1066. Camden County, GA
- 1067. Candler County, GA
- 1068. Candler County, Hospital Authority, GA
- 1069. Carroll County, GA
- 1070. Cartersville city, GA
- 1071. Catoosa County, GA
- 1072. Charlton County, GA
- 1073. Chatham County, GA
- 1074. Chatham County Hospital Authority, GA
- 1075. Chatsworth city, GA
- 1076. Chattooga County, GA
- 1077. Cherokee County, GA
- 1078. Clay County, GA
- 1079. Clayton Community MH/SA/DS Service Board, GA
- 1080. Clayton County, GA
- 1081. Clinch County, GA
- 1082. Clinch County Hospital Authority, GA
- 1083. Cobb County, GA
- 1084. Cobb County Community Service Board, GA
- 1085. Colquitt County, GA
- 1086. Columbia County, GA
- 1087. Community Mental Health Center of East Central Georgia d/b/a Serenity Behavioral Health Systems, GA
- 1088. Community Service Board of Middle Georgia, GA
- 1089. Cook County, GA
- 1090. Crisp County, GA
- 1091. Dade County, GA
- 1092. Damascus city, GA
- 1093. Dawson city, GA
- 1094. Dawson County, GA
- 1095. Dawsonville city, GA
- 1096. Decatur County, GA
- 1097. Dekalb County, GA
- 1098. Demorest city, GA

- 1099. Dodge County Hospital Authority d/b/a Dodge County Hospital, GA
- 1100. Dooly County, GA
- 1101. Doraville city, GA
- 1102. Dougherty County, GA
- 1103. Dunwoody city, GA
- 1104. Early County, GA
- 1105. Echols County, GA
- 1106. Effingham County, GA
- 1107. Elbert County, GA
- 1108. Emanuel County, GA
- 1109. Evans County, GA
- 1110. Evans Memorial Hospital, Inc., GA
- 1111. Fannin County, GA
- 1112. Fayette County, GA
- 1113. Fitzgerald city, GA
- 1114. Floyd County, GA
- 1115. Forsyth County, GA
- 1116. Fulton County, GA
- 1117. Gainesville city, GA
- 1118. Gateway Community Service Board, GA
- 1119. Georgia Mountains Community Services d/b/a Avita Community Partners, GA
- 1120. Georgia Pines Community Service Board, GA
- 1121. Glascock County, GA
- 1122. Glynn County, GA
- 1123. Gordon County, GA
- 1124. Grady County, GA
- 1125. Greene County, GA
- 1126. Gwinnett County, GA
- 1127. Habersham County, GA
- 1128. Habersham County Medical Center, GA
- 1129. Hall County, GA
- 1130. Hancock County, GA
- 1131. Heard County, GA
- 1132. Helen city, GA
- 1133. Henry County, GA
- 1134. Highland Rivers Community Service Board d/b/a Highland Rivers Health, GA
- 1135. Hospital Authority of Bainbridge and Decatur County, GA
- 1136. Hospital Authority of Baxley and Appling County, GA
- 1137. Hospital Authority of Bleckley County d/b/a Bleckley Memorial Hospital, GA



- 1138. Houston County, GA
- 1139. Irwin County, GA
- 1140. Jackson city, GA
- 1141. Jackson County, GA
- 1142. Jasper County, GA
- 1143. Jeff Davis County, GA
- 1144. Jefferson County, GA
- 1145. Johnson County, GA
- 1146. Jones County, GA
- 1147. Lakeland city, GA
- 1148. Lanier County, GA
- 1149. Laurens County, GA
- 1150. Lee County, GA
- 1151. Liberty County, GA
- 1152. Lincoln County, GA
- 1153. Long County, GA
- 1154. Lookout Mountain Community Service Board, GA
- 1155. Lowndes County, GA
- 1156. Lumpkin County, GA
- 1157. Macon County, GA
- 1158. Macon-Bibb County Unified Government, GA
- 1159. Madison County, GA
- 1160. Marietta city, GA
- 1161. McDonough city, GA
- 1162. Mcduffie County, GA
- 1163. Mcintosh County, GA
- 1164. Meriwether County, GA
- 1165. Middle Flint Area Community Service Board d/b/a Middle Flint Behavioral Healthcare, GA
- 1166. Milledgeville city, GA
- 1167. Monroe County, GA
- 1168. Montgomery County, GA
- 1169. Moultrie city, GA
- 1170. Murray County, GA
- 1171. Muscogee County-Columbus City, GA
- 1172. Nashville city, GA
- 1173. New Horizons Community Service Board, GA
- 1174. Newton County, GA
- 1175. Oconee County, GA
- 1176. Oglethorpe County, GA
- 1177. Peach County, GA
- 1178. Pierce County, GA
- 1179. Pike County, GA
- 1180. Pineland Behavioral Health and Developmental Disabilities CSB, GA
- 1181. Polk County, GA

- 1182. Pooler city, GA
- 1183. Pulaski County, GA
- 1184. Rabun County, GA
- 1185. Randolph County, GA
- 1186. Richmond Hill city, GA
- 1187. Ringgold city, GA
- 1188. River Edge Behavioral Health, GA
- 1189. Rockdale County, GA
- 1190. Rome city, GA
- 1191. Sandy Springs city, GA
- 1192. Satilla Community Services d/b/a Unison Behavioral Health, GA
- 1193. Savannah city, GA
- 1194. Schley County, GA
- 1195. Screven County, GA
- 1196. Seminole County, GA
- 1197. Sheriff of Appling County, GA
- 1198. Sheriff of Baldwin County, GA
- 1199. Sheriff of Bibb County, GA
- 1200. Sheriff of Coffee County, GA
- 1201. Sheriff of Crawford County, GA
- 1202. Sheriff of Crisp County, GA
- 1203. Sheriff of Glynn County, GA
- 1204. Sheriff of Harris County, GA
- 1205. Sheriff of Houston County, GA
- 1206. Sheriff of Jeff Davis County, GA
- 1207. Sheriff of Jones County, GA
- 1208. Sheriff of Laurens County, GA
- 1209. Sheriff of Meriwether County, GA
- 1210. Sheriff of Murray County, GA
- 1211. Sheriff of Oconee County, GA
- 1212. Sheriff of Peach County, GA
- 1213. Sheriff of Pierce County, GA
- 1214. Sheriff of Screven County, GA
- 1215. Sheriff of Telfair County, GA
- 1216. Sheriff of Tift County, GA
- 1217. Sheriff of Ware County, GA
- 1218. Sheriff of Wayne County, GA
- 1219. Snellville city, GA
- 1220. Spalding County, GA
- 1221. Springfield city, GA
- 1222. Stephens County, GA
- 1223. Sumter County, GA
- 1224. Taliaferro County, GA
- 1225. Tattnall County, GA
- 1226. Taylor County Hospital District Health Facilities Corporation d/b/a Taylor Regional Hospital, GA
- 1227. Telfair County, GA
- 1228. Tifton city, GA
- 1229. Toombs County, GA

- 1230. Towns County, GA
- 1231. Troup County, GA
- 1232. Twiggs County, GA
- 1233. Union County, GA
- 1234. Valdosta and Lowndes County, Hospital Authority of d/b/a South Georgia Medical Center, GA
- 1235. Valdosta city, GA
- 1236. View Point Health, GA
- 1237. Villa Rica city, GA
- 1238. Walton County, GA
- 1239. Ware County, GA
- 1240. Warren County, GA
- 1241. Warwick city, GA
- 1242. Washington County, GA
- 1243. Wayne County, GA
- 1244. Wayne County Hospital Authority, GA
- 1245. Whitfield County, GA
- 1246. Wilcox County, GA
- 1247. Wilkes County, GA
- 1248. Wilkinson County, GA
- 1249. Winder city, GA
- 1250. Woodbury city, GA
- 1251. Woodstock city, GA
- 1252. Worth County, GA
- 1253. Hawaii County, HI
- 1254. Kauai County, HI
- 1255. Adair County, IA
- 1256. Adams County, IA
- 1257. Allamakee County, IA
- 1258. Appanoose County, IA
- 1259. Audubon County, IA
- 1260. Benton County, IA
- 1261. Black Hawk County, IA
- 1262. Bremer County, IA
- 1263. Buchanan County, IA
- 1264. Buena Vista County, IA
- 1265. Calhoun County, IA
- 1266. Carroll County, IA
- 1267. Cedar County, IA
- 1268. Cerro Gordo County, IA
- 1269. Cherokee County, IA
- 1270. Chickasaw County, IA
- 1271. Clay County, IA
- 1272. Clayton County, IA
- 1273. Clinton County, IA
- 1274. Dallas County, IA
- 1275. Delaware County, IA
- 1276. Des Moines County, IA
- 1277. Emmet County, IA

1278. Fayette County, IA 1279. Fremont County, IA 1280. Hamilton County, IA 1281. Hancock County, IA 1282. Hardin County, IA 1283. Harrison County, IA 1284. Henry County, IA 1285. Howard County, IA 1286. Humboldt County, IA 1287. Ida County, IA 1288. Jasper County, IA 1289. Johnson County, IA 1290. Jones County, IA 1291. Keokuk County, IA 1292. Lee County, IA 1293. Lyon County, IA 1294. Madison County, IA 1295. Mahaska County, IA 1296. Marion County, IA 1297. Mills County, IA 1298. Mitchell County, IA 1299. Monroe County, IA 1300. Montgomery County, IA 1301. Muscatine County, IA 1302. O Brien County, IA 1303. Osceola County, IA 1304. Plymouth County, IA 1305. Pocahontas County, IA 1306. Polk County, IA 1307. Pottawattamie County, IA 1308. Poweshiek County, IA 1309. Sac County, IA 1310. Scott County, IA 1311. Shelby County, IA 1312. Sioux County, IA 1313. Tama County, IA 1314. Taylor County, IA 1315. Union County, IA 1316. Webster County, IA 1317. Winnebago County, IA 1318. Winneshiek County, IA 1319. Worth County, IA 1320. Wright County, IA 1321. Ada County, ID 1322. Adams County, ID 1323. Bannock County, ID 1324. Bingham County, ID

- 1325. Blaine County, ID
- 1326. Boise City, ID
- 1327. Boise County, ID
- 1328. Bonneville County, ID



1329. Camas County, ID 1330. Canyon County, ID 1331. Caribou County, ID 1332. Cassia County, ID 1333. Chubbuck city, ID 1334. Elmore County, ID 1335. Gooding County, ID 1336. Latah County, ID 1337. Minidoka County, ID 1338. Owyhee County, ID 1339. Payette County, ID 1340. Pocatello city, ID 1341. Preston city, ID 1342. Twin Falls city, ID 1343. Twin Falls County, ID 1344. Addison village, IL 1345. Alexander County, IL 1346. Anna city, IL 1347. Aurora East School District 131, IL 1348. Bedford Park village, IL 1349. Bellwood village, IL 1350. Bensenville village, IL 1351. Benton city, IL 1352. Berkeley village, IL 1353. Berwyn city, IL 1354. Bolingbrook village, IL 1355. Bond County, IL 1356. Boone County, IL 1357. Bridgeview village, IL 1358. Broadview village, IL 1359. Burbank city, IL 1360. Bureau County, IL 1361. Calhoun County, IL 1362. Carbondale city, IL 1363. Central Dispatch of West Franklin County, IL 1364. Champaign County, IL 1365. Chicago city, IL 1366. Chicago Heights city, IL 1367. Chicago Ridge village, IL 1368. Christian County, IL 1369. City of Chicago School District 299, IL 1370. Coles County, IL 1371. Cook County, IL 1372. Countryside city, IL 1373. Dekalb County, IL

- 1374. Dolton village, IL
- 1375. Dupage County, IL
- 1376. Edwards County, IL
- 1377. Effingham County, IL

1378. Evergreen Park village, IL 1379. Forest Park village, IL 1380. Franklin County, IL 1381. Franklin Park village, IL 1382. Gallatin County, IL 1383. Granite City city, IL 1384. Hamilton County, IL 1385. Hardin County, IL 1386. Harrisburg city, IL 1387. Harvey city, IL 1388. Harwood Heights village, IL 1389. Henry County, IL 1390. Herrin city, IL 1391. Hillside village, IL 1392. Hodgkins village, IL 1393. Hoffman Estates village, IL 1394. Jasper County, IL 1395. Jefferson County, IL 1396. Jersey County, IL 1397. Johnson County, IL 1398. Joliet Township High School District 204. IL 1399. Kane County, IL 1400. Kankakee city, IL 1401. Kankakee County, IL 1402. Kendall County, IL 1403. La Grange Park village, IL 1404. Lake County, IL 1405. Lasalle County, IL 1406. Lawrence County, IL 1407. Lee County, IL 1408. Livingston County, IL 1409. LYONS TOWNSHIP, IL 1410. Lyons village, IL 1411. Macon County, IL 1412. Macoupin County, IL 1413. Marion city, IL 1414. Marion County, IL 1415. Massac County, IL 1416. Massac Hospital District, IL 1417. Maywood village, IL 1418. McCook village, IL 1419. Mchenry County, IL 1420. Mclean County, IL 1421. Melrose Park village, IL 1422. Merrionette Park village, IL 1423. Metropolis city, IL 1424. North Riverside village, IL

- 1425. Northlake city, IL
- 1426. Oak Lawn village, IL
- 1427. Oak Park village, IL



- 1428. Orland Fire Protection District, IL
- 1429. Orland Park village, IL
- 1430. Palos Heights city, IL
- 1431. Palos Hills city, IL
- 1432. Pekin city, IL
- 1433. Peoria city, IL
- 1434. Piatt County, IL
- 1435. Posen village, IL
- 1436. Princeton city, IL
- 1437. Pulaski County, IL
- 1438. River Forest village, IL
- 1439. River Grove village, IL
- 1440. Riverside village, IL
- 1441. Rockford city, IL
- 1442. Saline County, IL
- 1443. Sangamon County, IL
- 1444. Schiller Park village, IL
- 1445. Schuyler County, IL
- 1446. Sesser city, IL
- 1447. Shelby County, IL
- 1448. Sheriff of Lake County, IL
- 1449. St Clair County, IL
- 1450. Stone Park village, IL
- 1451. Streator city, IL
- 1452. Summit village, IL
- 1453. Thornton Township High School District 205, IL
- 1454. Thornton-Fractional Township High School District 215, IL
- 1455. Tinley Park village, IL
- 1456. Union County, IL
- 1457. Wabash County, IL
- 1458. Washington County, IL
- 1459. Waukegan Community Unit School District 60, IL
- 1460. West Frankfort city, IL
- 1461. White County, IL
- 1462. Will County, IL
- 1463. Williamson County, IL
- 1464. Winnebago County, IL
- 1465. Alexandria city, IN
- 1466. Allen County, IN
- 1467. Atlanta town, IN
- 1468. Austin city, IN
- 1469. Beech Grove city, IN
- 1470. Benton County, IN
- 1471. Blackford County, IN
- 1472. Bloomington city, IN
- 1473. Brownstown town, IN
- 1474. Chandler town, IN
- 1475. Connersville city, IN

- 1476. Danville town, IN 1477. Delaware County, IN 1478. Elwood city, IN 1479. Evansville city, IN 1480. Fayette County, IN 1481. Fishers city, IN 1482. Fort Wayne city, IN 1483. Fort Wayne Community Schools, IN 1484. Franklin city, IN 1485. Franklin County, IN 1486. Gary city, IN 1487. Greenwood city, IN 1488. Hammond city, IN 1489. Harrison County, IN 1490. Hartford City city, IN 1491. Howard County, IN 1492. Huntington city, IN 1493. Jackson County, IN 1494. Jasper city, IN 1495. Jay County, IN 1496. Jeffersonville city, IN 1497. Jennings County, IN 1498. Kokomo city, IN 1499. La Porte County, IN 1500. Lafayette city, IN 1501. Lake County, IN 1502. Lawrence city, IN 1503. Lawrence County, IN 1504. Logansport city, IN 1505. Madison city, IN 1506. Madison County, IN 1507. Marion County-Indianapolis City, IN 1508. Marshall County, IN 1509. Martinsville city, IN 1510. Mishawaka city, IN 1511. Monroe County, IN 1512. Montpelier city, IN 1513. Mooresville town, IN 1514. Morgan County, IN 1515. Muncie city, IN 1516. New Albany city, IN 1517. New Castle city, IN 1518. Noblesville city, IN 1519. Orange County, IN 1520. Pendleton town, IN
- 1521. Penn-Harris-Madison School Corporation, IN
- 1522. Peru city, IN
- 1523. Plainfield town, IN
- 1524. Porter County, IN



- 1525. Portland city, IN 1526. Pulaski County, IN 1527. Richmond city, IN 1528. Ripley County, IN 1529. School City of Mishawaka, IN 1530. Scott County, IN 1531. Seymour city, IN 1532. Shelbyville city, IN 1533. Sheridan town, IN 1534. Smith-Green Community Schools, IN 1535. South Bend city, IN 1536. South Bend Community School Corporation, IN 1537. St Joseph County, IN 1538. Starke County, IN 1539. Terre Haute city, IN 1540. Tippecanoe County, IN 1541. Upland town, IN 1542. Vanderburgh County, IN 1543. Vigo County, IN 1544. West Lafayette city, IN 1545. Westfield city, IN 1546. Zionsville town, IN 1547. Allen County, KS 1548. Barber County, KS 1549. Bourbon County, KS 1550. Cherokee County, KS 1551. Cowley County, KS 1552. Crawford County, KS 1553. Dickinson County, KS 1554. Elk County, KS 1555. Elkhart city, KS 1556. Finney County, KS 1557. Ford County, KS 1558. Grant County, KS 1559. Greenwood County, KS 1560. Harvey County, KS 1561. Johnson County, KS 1562. Leavenworth County, KS 1563. Manter city, KS 1564. Meade County, KS 1565. Montgomery County, KS 1566. Morton County, KS 1567. Neosho County, KS 1568. Overland Park city, KS 1569. Pratt County, KS 1570. Reno County, KS 1571. Sedgwick County, KS 1572. Seward County, KS
- 1573. Shawnee County, KS

- 1574. Stanton County, KS
- 1575. Ulysses city, KS
- 1576. Unified Government of Wyandotte County/Kansas City, Kansas, KS
- 1577. Wabaunsee County, KS
- 1578. Wichita city, KS
- 1579. Adair County, KY
- 1580. Allen County, KY
- 1581. Anderson County, KY
- 1582. Arh Tug Valley Health Services, Inc. f/k/a Highlands Hospital Corporation, KY
- 1583. Ballard County, KY
- 1584. Baptist Health Madisonville, Inc., KY
- 1585. Bath County, KY
- 1586. Bell County, KY
- 1587. Bellefonte city, KY
- 1588. Benham city, KY
- 1589. Boone County, KY
- 1590. Bourbon County, KY
- 1591. Boyd County, KY
- 1592. Boyle County, KY
- 1593. Bracken County, KY
- 1594. Breathitt County, KY
- 1595. Breathitt County Public Schools, KY
- 1596. Breckinridge County, KY
- 1597. Buckhorn city, KY
- 1598. Bullitt County, KY
- 1599. Bullitt County Public Schools, KY
- 1600. Caldwell County, KY
- 1601. Calloway County, KY
- 1602. Campbell County, KY
- 1603. Campbellsville city, KY
- 1604. Carlisle County, KY
- 1605. Carter County, KY
- 1606. Casey County, KY
- 1607. Christian County, KY
- 1608. Clark County, KY
- 1609. Clay County, KY
- 1610. Clinton County, KY
- 1611. Columbia city, KY
- 1612. Covington city, KY
- 1613. Cumberland County, KY
- 1614. Daviess County, KY
- 1615. Edmonson County, KY
- 1616. Elliott County, KY
- 1617. Estill County, KY
- 1618. Estill County Emergency Medical Services, KY
- 1619. Estill County Public Schools, KY

- 1620. Fayette County Public Schools, KY
- 1621. Fleming County, KY
- 1622. Florence city, KY
- 1623. Floyd County, KY
- 1624. Franklin County, KY
- 1625. Fulton County, KY
- 1626. Gallatin County, KY
- 1627. Garrard County, KY
- 1628. Grant County, KY
- 1629. Grayson city, KY
- 1630. Grayson County Hospital Foundation, Inc., KY
- 1631. Green County, KY
- 1632. Greenup city, KY
- 1633. Greenup County, KY
- 1634. Hancock County, KY
- 1635. Hardin County, KY
- 1636. Hardin Memorial Hospital, KY
- 1637. Harlan city, KY
- 1638. Harlan County, KY
- 1639. Harrison County, KY
- 1640. Harrison County Public Schools, KY
- 1641. Hart County, KY
- 1642. Hart County Public Schools, KY
- 1643. Henderson city, KY
- 1644. Henderson County, KY
- 1645. Henry County, KY
- 1646. Hickman County, KY
- 1647. Hillview city, KY
- 1648. Hopkins County, KY
- 1649. Hyden city, KY
- 1650. Inez city, KY
- 1651. Jamestown city, KY
- 1652. Jefferson County Public Schools, KY
- 1653. Jenkins city, KY
- 1654. Jessamine County, KY
- 1655. Johnson County Public School District, KY
- 1656. Kenton County, KY
- 1657. Kentucky River District Health Department, KY
- 1658. Knott County, KY
- 1659. Knox County, KY
- 1660. Larue County, KY
- 1661. LaRue County Public Schools, KY
- 1662. Laurel County, KY
- 1663. Lawrence County, KY
- 1664. Lawrence County Public Schools, KY
- 1665. Lee County, KY
- 1666. Leslie County, KY

- 1667. Letcher County, KY
- 1668. Lewis County, KY
- 1669. Lexington-Fayette urban county, KY
- 1670. Lincoln County, KY
- 1671. Logan County, KY
- 1672. London city, KY
- 1673. Louisville/Jefferson County Metro Government, KY
- 1674. Loyall city, KY
- 1675. Lynch city, KY
- 1676. Madison County, KY
- 1677. Manchester city, KY
- 1678. Marshall County, KY
- 1679. Martin County, KY
- 1680. Martin County Public Schools, KY
- 1681. Mason County, KY
- 1682. Mccracken County, KY
- 1683. Mclean County, KY
- 1684. Meade County, KY
- 1685. Menifee County Public Schools, KY
- 1686. Mercer County, KY
- 1687. Monroe County, KY
- 1688. Montgomery County, KY
- 1689. Morehead city, KY
- 1690. Morgan County, KY
- 1691. Morganfield city, KY
- 1692. Mount Washington city, KY
- 1693. Muhlenberg County, KY
- 1694. Murray city, KY
- 1695. Nicholas County, KY
- 1696. Ohio County, KY
- 1697. Oldham County, KY
- 1698. Owen County, KY
- 1699. Owensboro city, KY
- 1700. Owsley County, KY
- 1701. Owsley County Public Schools, KY
- 1702. Paducah city, KY
- 1703. Paintsville city, KY
- 1704. Pendleton County, KY
- 1705. Perry County, KY
- 1706. Pike County, KY
- 1707. Pikeville Medical Center Inc. d/b/a Pikeville Medical Center, KY
- 1708. Pineville city, KY
- 1709. Pippa Passes city, KY
- 1710. Powell County, KY
- 1711. Prestonsburg city, KY
- 1712. Pulaski County, KY
- 1713. Rowan County, KY
- 1714. Russell city, KY
- 1715. Russell County, KY

# EXHIBIT A

- 1716. Russell Springs city, KY
- 1717. Scott County, KY
- 1718. Shelby County, KY
- 1719. Shepherdsville city, KY
- 1720. South Shore city, KY
- 1721. Spencer County, KY
- 1722. St. Claire Medical Center, Inc., KY
- 1723. Taylor County, KY
- 1724. Taylor County Hospital District Health Facilities Corporation, KY
- 1725. The Harrison Memorial Hospital, Inc., KY
- 1726. The Medical Center at Franklin, Inc., KY
- 1727. Todd County, KY
- 1728. Union County, KY
- 1729. Vanceburg city, KY
- 1730. Warfield city, KY
- 1731. Warren County, KY
- 1732. Wayne County, KY
- 1733. Webster County, KY
- 1734. West Liberty city, KY
- 1735. Whitesburg city, KY
- 1736. Whitley County, KY
- 1737. Winchester city, KY
- 1738. Wolfe County, KY
- 1739. Wolfe County Public Schools, KY
- 1740. Woodford County, KY
- 1741. Worthington city, KY
- 1742. ACUSHNET TOWN, MA
- 1743. Agawam Town city, MA
- 1744. Amesbury Town city, MA
- 1745. ANDOVER TOWN, MA
- 1746. AQUINNAH TOWN, MA
- 1747. ATHOL TOWN, MA
- 1748. AUBURN TOWN, MA
- 1749. AYER TOWN, MA
- 1750. Barnstable Town city, MA
- 1751. BELCHERTOWN TOWN, MA
- 1752. Beverly city, MA
- 1753. BILLERICA TOWN, MA
- 1754. Boston city, MA
- 1755. Boston Housing Authority, MA
- 1756. Boston Public Health Commission, MA
- 1757. Braintree Town city, MA
- 1758. BREWSTER TOWN, MA
- 1759. BRIDGEWATER TOWN, MA
- 1760. Brockton city, MA
- 1761. BROOKLINE TOWN, MA
- 1762. Cambridge city, MA

1763. CANTON TOWN, MA 1764. CARVER TOWN, MA 1765. CHARLTON TOWN, MA 1766. CHELMSFORD TOWN, MA 1767. Chelsea city, MA 1768. Chicopee city, MA 1769. CLARKSBURG TOWN, MA 1770. CLINTON TOWN, MA 1771. DANVERS TOWN, MA 1772. DEDHAM TOWN, MA 1773. DENNIS TOWN, MA 1774. DOUGLAS TOWN, MA 1775. DUDLEY TOWN, MA 1776. EAST BRIDGEWATER TOWN, MA 1777. EASTHAM TOWN, MA 1778. Easthampton Town city, MA 1779. EASTON TOWN, MA 1780. Everett city, MA 1781. FAIRHAVEN TOWN, MA 1782. Fall River city, MA 1783. FALMOUTH TOWN, MA 1784. Fitchburg city, MA 1785. FRAMINGHAM TOWN, MA 1786. FREETOWN TOWN, MA 1787. GEORGETOWN TOWN, MA 1788. Gloucester city, MA 1789. GRAFTON TOWN, MA 1790. Greenfield Town city, MA 1791. HANSON TOWN, MA 1792. Haverhill city, MA 1793. HOLLISTON TOWN, MA 1794. Holyoke city, MA 1795. HOPEDALE TOWN, MA 1796. HULL TOWN, MA 1797. KINGSTON TOWN, MA 1798. LAKEVILLE TOWN, MA 1799. LEICESTER TOWN, MA 1800. Leominster city, MA 1801. LEVERETT TOWN, MA 1802. LONGMEADOW TOWN, MA 1803. Lowell city, MA

1804. LUDLOW TOWN, MA

1806. Lynn city, MA

1808. Malden city, MA

1805. LUNENBURG TOWN, MA

1807. LYNNFIELD TOWN, MA

1809. MARBLEHEAD TOWN, MA

1812. MATTAPOISETT TOWN, MA

1810. MARSHFIELD TOWN, MA

1811. MASHPEE TOWN, MA

8/28/2023



1010	
	Medford city, MA
	Melrose city, MA
	Methuen Town city, MA
	MIDDLEBOROUGH TOWN, MA
	MILFORD TOWN, MA
	MILLBURY TOWN, MA
	MILLIS TOWN, MA
	NANTUCKET TOWN, MA
	NATICK TOWN, MA
	New Bedford city, MA
	Newburyport city, MA
	North Adams city, MA
	NORTH ANDOVER TOWN, MA
1826.	NORTH ATTLEBOROUGH
1007	TOWN, MA
	NORTH READING TOWN, MA
	Northampton city, MA
	NORTHBRIDGE TOWN, MA
	NORTON TOWN, MA
	NORWELL TOWN, MA
	NORWOOD TOWN, MA
	ORANGE TOWN, MA
	OXFORD TOWN, MA
	Palmer Town city, MA
1836.	
	PEMBROKE TOWN, MA
	Pittsfield city, MA
	PLAINVILLE TOWN, MA
	PLYMOUTH TOWN, MA PROVINCETOWN TOWN, MA
1042.	Quincy city, MA RANDOLPH TOWN, MA
	REHOBOTH TOWN, MA
	Revere city, MA
	ROCKLAND TOWN, MA
	Salem city, MA
	SALISBURY TOWN, MA
	SANDWICH TOWN, MA
	SCITUATE TOWN, MA
	SEEKONK TOWN, MA
	SHEFFIELD TOWN, MA
	SHIELED TOWN, MA SHIRLEY TOWN, MA
	SOMERSET TOWN, MA
1854.	
	SOUTH HADLEY TOWN, MA
1850.	
1857.	e :
	Springfield city, MA
1859.	· · ·
	STOUGHTON TOWN, MA
	STURBRIDGE TOWN, MA
1002.	STORDALDOL TOWN, MA

1863. SUDBURY TOWN, MA 1864. SUTTON TOWN, MA 1865. SWAMPSCOTT TOWN, MA 1866. TEMPLETON TOWN, MA 1867. TEWKSBURY TOWN, MA 1868. TRURO TOWN, MA 1869. TYNGSBOROUGH TOWN, MA 1870. UPTON TOWN, MA 1871. WAKEFIELD TOWN, MA 1872. WALPOLE TOWN, MA 1873. WARE TOWN, MA 1874. WARREN TOWN, MA 1875. Watertown Town city, MA 1876. WELLFLEET TOWN, MA 1877. WEST BOYLSTON TOWN, MA 1878. WEST BRIDGEWATER TOWN, MA 1879. West Springfield Town city, MA 1880. WEST TISBURY TOWN, MA 1881. WESTBOROUGH TOWN, MA 1882. WESTFORD TOWN, MA 1883. Weymouth Town city, MA 1884. WILLIAMSBURG TOWN, MA 1885. WILMINGTON TOWN, MA 1886. WINCHENDON TOWN, MA 1887. Winthrop Town city, MA 1888. Woburn city, MA 1889. Worcester city, MA 1890. Aberdeen city, MD 1891. Allegany County, MD 1892. Annapolis city, MD 1893. Anne Arundel County, MD 1894. Baltimore city, MD 1895. Baltimore City Public Schools, MD 1896. Baltimore County, MD 1897. Bel Air town, MD 1898. Berlin town, MD 1899. Bowie city, MD 1900. Calvert County, MD 1901. Cambridge city, MD 1902. Caroline County, MD 1903. Carroll County, MD 1904. Cecil County, MD 1905. Charles County, MD 1906. Charlestown town, MD 1907. Cottage City town, MD 1908. Cumberland city, MD 1909. Dorchester County, MD 1910. Forest Heights town, MD

- 1911. Frederick city, MD
- 1912. Frederick County, MD



- 1913. Frostburg city, MD
- 1914. Garrett County, MD
- 1915. Grantsville town, MD
- 1916. Hagerstown city, MD
- 1917. Harford County, MD
- 1918. Havre de Grace city, MD
- 1919. Howard County, MD
- 1920. Laurel city, MD
- 1921. Montgomery County, MD
- 1922. Mountain Lake Park town, MD
- 1923. North Brentwood town, MD
- 1924. North East town, MD
- 1925. Oakland town, MD
- 1926. Perryville town, MD
- 1927. Prince Georges County, MD
- 1928. Rockville city, MD
- 1929. Seat Pleasant city, MD
- 1930. Somerset County, MD
- 1931. St Marys County, MD
- 1932. Talbot County, MD
- 1933. Upper Marlboro town, MD
- 1934. Vienna town, MD
- 1935. Washington County, MD
- 1936. Westminster city, MD
- 1937. Wicomico County, MD
- 1938. Androscoggin County, ME
- 1939. Aroostook County, ME
- 1940. Auburn city, ME
- 1941. Augusta city, ME
- 1942. Bangor city, ME
- 1943. Bangor School Department, ME
- 1944. Biddeford city, ME
- 1945. Board of Education of Cape Elizabeth School Department, ME
- 1946. Calais city, ME
- 1947. Cumberland County, ME
- 1948. Ellsworth School Department, ME
- 1949. Kennebec County, ME
- 1950. Knox County, ME
- 1951. Lewiston city, ME
- 1952. Lincoln County, ME
- 1953. Maine Regional School Unit 10, ME
- 1954. Maine Regional School Unit 13, ME
- 1955. Maine Regional School Unit 25, ME
- 1956. Maine Regional School Unit 26, ME
- 1957. Maine Regional School Unit 29, ME
- 1958. Maine Regional School Unit 34, ME
- 1959. Maine Regional School Unit 40, ME
- 1960. Maine Regional School Unit 50, ME
- 1961. Maine Regional School Unit 57, ME
- 1962. Maine Regional School Unit 60, ME

- 1963. Maine Regional School Unit 71, ME
- 1964. Maine Regional School Unit 9, ME
- 1965. Maine School Administrative District 11, ME
- 1966. Maine School Administrative District 15, ME
- 1967. Maine School Administrative District 28/Five Town Central School District, ME
- 1968. Maine School Administrative District 35, ME
- 1969. Maine School Administrative District 44, ME
- 1970. Maine School Administrative District 53, ME
- 1971. Maine School Administrative District 55, ME
- 1972. Maine School Administrative District 6, ME
- 1973. Maine School Administrative District 61, ME
- 1974. Maine School Administrative District 72, ME
- 1975. Penobscot County, ME
- 1976. Portland city, ME
- 1977. Portland School Department, ME
- 1978. Rockland city, ME
- 1979. Saco city, ME
- 1980. Sagadahoc County, ME
- 1981. Sanford city, ME
- 1982. Scarborough School Department, ME
- 1983. Somerset County, ME
- 1984. South Portland School Department, ME
- 1985. St. George Municipal School District, ME
- 1986. Waldo County, ME
- 1987. Washington County, ME
- 1988. Waterville city, ME
- 1989. Waterville School Department, ME
- 1990. York County, ME
- 1991. Alcona County, MI
- 1992. Alger County, MI
- 1993. Alpena County, MI
- 1994. Antrim County, MI
- 1995. Arenac County, MI
- 1996. Baraga County, MI
- 1997. Bay County, MI
- 1998. Benzie County, MI
- 1999. Berrien County, MI
- 2000. Branch County, MI

- 2001. Calhoun County, MI
- 2002. CANTON CHARTER TOWNSHIP, MI
- 2003. Cass County, MI
- 2004. Charlevoix County, MI
- 2005. Cheboygan County, MI
- 2006. Chippewa County, MI
- 2007. CLINTON CHARTER TOWNSHIP, MI
- 2008. Clinton County, MI
- 2009. Crawford County, MI
- 2010. Delta County, MI
- 2011. Detroit city, MI
- 2012. Detroit Wayne, Mental Health Authority, MI
- 2013. Dickinson County, MI
- 2014. East Lansing city, MI
- 2015. Eaton County, MI
- 2016. Escanaba city, MI
- 2017. Flint city, MI
- 2018. Genesee County, MI
- 2019. Grand Rapids city, MI
- 2020. Grand Traverse County, MI
- 2021. Gratiot County, MI
- 2022. HARRISON CHARTER TOWNSHIP, MI
- 2023. Hillsdale County, MI
- 2024. Houghton County, MI
- 2025. HURON CHARTER TOWNSHIP, MI
- 2026. Ingham County, MI
- 2027. Ionia County, MI
- 2028. Iosco County, MI
- 2029. Iron County, MI
- 2030. Iron Mountain city, MI
- 2031. Isabella County, MI
- 2032. Jackson city, MI
- 2033. Kalamazoo County, MI
- 2034. Kent County, MI
- 2035. Lake County, MI
- 2036. Lansing city, MI
- 2037. Leelanau County, MI
- 2038. Lenawee County, MI
- 2039. Livingston County, MI
- 2040. Livonia city, MI
- 2041. Luce County, MI
- 2042. Macomb County, MI
- 2043. Manistee County, MI
- 2044. Marquette County, MI
- 2045. Mason County, MI
- 2046. Monroe County, MI

- 2047. Montcalm County, MI 2048. Montmorency County, MI 2049. Muskegon County, MI 2050. Newaygo County, MI 2051. NORTHVILLE CHARTER TOWNSHIP, MI 2052. Oakland County, MI 2053. Oceana County, MI 2054. Ogemaw County, MI 2055. Ontonagon County, MI 2056. Osceola County, MI 2057. Otsego County, MI 2058. PITTSFIELD CHARTER TOWNSHIP, MI 2059. Pontiac city, MI 2060. Presque Isle County, MI 2061. Romulus city, MI 2062. Roscommon County, MI 2063. Saginaw County, MI 2064. Sanilac County, MI 2065. Sault Ste. Marie city, MI 2066. Shiawassee County, MI 2067. St Clair County, MI 2068. Sterling Heights city, MI 2069. Traverse City city, MI 2070. Tuscola County, MI 2071. VAN BUREN CHARTER TOWNSHIP, MI 2072. Warren city, MI 2073. Washtenaw County, MI 2074. Wayne city, MI 2075. Wayne County, MI 2076. Westland city, MI 2077. Wexford County, MI 2078. Anoka County, MN 2079. Beltrami County, MN 2080. Big Stone County, MN 2081. Carlton County, MN 2082. Carver County, MN 2083. Coon Rapids city, MN 2084. Dakota County, MN 2085. Douglas County, MN 2086. Duluth city, MN 2087. Freeborn County, MN 2088. Hennepin County, MN
- 2089. Itasca County, MN
- 2090. Mcleod County, MN
- 2091. Meeker County, MN
- 2092. Minneapolis city, MN
- 2093. Minnesota Prairie County Alliance, MN

- 2094. Minnetonka School District No. 276, MN
- 2095. Morrison County, MN
- 2096. Mower County, MN
- 2097. North St. Paul city, MN
- 2098. Olmsted County, MN
- 2099. Pine County, MN
- 2100. Proctor city, MN
- 2101. Ramsey County, MN
- 2102. Rochester city, MN
- 2103. Roseau County, MN
- 2104. Sibley County, MN
- 2105. St Louis County, MN
- 2106. St. Paul city, MN
- 2107. Steele County, MN
- 2108. Waseca County, MN
- 2109. Washington County, MN
- 2110. Winona County, MN
- 2111. Wright County, MN
- 2112. Yellow Medicine County, MN
- 2113. Adair County, MO
- 2114. Andrew County, MO
- 2115. Atchison County, MO
- 2116. Audrain County, MO
- 2117. Barry County, MO
- 2118. Barton County, MO
- 2119. Boone County, MO
- 2120. Buchanan County, MO
- 2121. Butler County, MO
- 2122. Callaway County, MO
- 2123. Camden County, MO
- 2124. Cape Girardeau County, MO
- 2125. Cass County, MO
- 2126. Chariton County, MO
- 2127. Christian County, MO
- 2128. Citizens Memorial Hospital District d/b/a Citizens Memorial Hospital, MO
- 2129. Clinton County, MO
- 2130. Cole County, MO
- 2131. Crawford County, MO
- 2132. Dade County, MO
- 2133. De Kalb County, MO
- 2134. Dent County, MO
- 2135. Douglas County, MO
- 2136. Dunklin County, MO
- 2137. Franklin County, MO
- 2138. Gasconade County, MO
- 2139. Greene County, MO
- 2140. Grundy County, MO
- 2141. Harrisonville city, MO

- 2142. Henry County, MO
- 2143. Hickory County, MO
- 2144. Howell County, MO
- 2145. Independence city, MO
- 2146. Iron County, MO
- 2147. Jackson County, MO
- 2148. Jasper County, MO
- 2149. Jefferson County, MO
- 2150. Johnson County, MO
- 2151. Joplin city, MO
- 2152. Kansas City city, MO
- 2153. Kinloch Fire Protection District, MO
- 2154. Knox County, MO
- 2155. Lafayette County, MO
- 2156. Lawrence County, MO
- 2157. Lewis County, MO
- 2158. Lincoln County, MO
- 2159. Livingston County, MO
- 2160. Madison County, MO
- 2161. Maries County, MO
- 2162. Mcdonald County, MO
- 2163. Miller County, MO
- 2164. Moniteau County, MO
- 2165. Montgomery County, MO
- 2166. Morgan County, MO
- 2167. New Madrid County, MO
- 2168. Nodaway County, MO
- 2169. Northeast Ambulance and Fire Protection District, MO
- 2170. Osage County, MO
- 2171. Ozark County, MO
- 2172. Pemiscot County, MO
- 2173. Perry County, MO
- 2174. Pettis County, MO
- 2175. Phelps County, MO
- 2176. Pike County, MO
- 2177. Polk County, MO
- 2178. Pulaski County, MO
- 2179. Ralls County, MO
- 2180. Randolph County, MO
- 2181. Ray County, MO
- 2182. Reynolds County, MO
- 2183. Ripley County, MO
- 2184. Schuyler County, MO
- 2185. Scott County, MO
- 2186. Sedalia city, MO
- 2187. Shannon County, MO
- 2188. Shelby County, MO
- 2189. Springfield city, MO
- 2190. St Charles County, MO

EXHIBIT A

2191. St Clair County, MO

C-23

2192. St Francois County, MO 2193. St Louis County, MO 2194. St. Joseph city, MO 2195. St. Louis city, MO 2196. Ste Genevieve County, MO 2197. Stone County, MO 2198. Taney County, MO 2199. Texas County, MO 2200. Vernon County, MO 2201. Warren County, MO 2202. Washington County, MO 2203. Webster County, MO 2204. Worth County, MO 2205. Wright County, MO 2206. Adams County, MS 2207. Amite County, MS 2208. Amory city, MS 2209. Arcola town, MS 2210. Attala County, MS 2211. Benton County, MS 2212. Bolivar County, MS 2213. Brookhaven city, MS 2214. Caledonia town, MS 2215. Carroll County, MS 2216. Centreville town, MS 2217. Charleston city, MS 2218. Chickasaw County, MS 2219. Claiborne County, MS 2220. Clarke County, MS 2221. Clarksdale city, MS 2222. Cleveland city, MS 2223. Columbia city, MS 2224. Columbus city, MS 2225. Community Hospital, SharkeyIssaquena, MS 2226. Covington County, MS 2227. Desoto County, MS 2228. Diamondhead city, MS 2229. Forrest County, MS 2230. Franklin County, MS 2231. Gautier city, MS 2232. George County, MS 2233. Greene County, MS 2234. Greenwood city, MS 2235. Greenwood LeFlore Hospital, MS 2236. Grenada city, MS 2237. Grenada County, MS 2238. Gulfport city, MS 2239. Hancock County, MS 2240. Harrison County, MS

2241. Hattiesburg city, MS

2242. Hinds County, MS 2243. Holly Springs city, MS 2244. Holmes County, MS 2245. Humphreys County, MS 2246. Indianola city, MS 2247. Issaquena County, MS 2248. Itawamba County, MS 2249. Iuka city, MS 2250. Jackson city, MS 2251. Jackson County, MS 2252. Jefferson County, MS 2253. Jefferson Davis County, MS 2254. Jones County, MS 2255. Jonestown town, MS 2256. Kemper County, MS 2257. Kosciusko city, MS 2258. Lafayette County, MS 2259. Lauderdale County, MS 2260. Laurel city, MS 2261. Lawrence County, MS 2262. Leakesville town, MS 2263. Lee County, MS 2264. Leflore County, MS 2265. Lincoln County, MS 2266. Long Beach city, MS 2267. Lumberton city, MS 2268. Madison County, MS 2269. Marion County, MS 2270. Marshall County, MS 2271. McLain town, MS 2272. Memorial Hospital at Gulfport, MS 2273. Meridian city, MS 2274. Monroe County, MS 2275. Morton city, MS 2276. Moss Point city, MS 2277. Mound Bayou city, MS 2278. Neshoba County, MS 2279. Nettleton city, MS 2280. New Albany city, MS 2281. Ocean Springs city, MS 2282. Panola County, MS 2283. Pascagoula city, MS 2284. Pearl River County, MS 2285. Pearl River County Hospital, MS 2286. Perry County, MS 2287. Philadelphia city, MS 2288. Prentiss County, MS 2289. Quitman city, MS

- 2290. Regional Medical Center, South Central, MS
- 2291. Scott County, MS

- 2292. Shannon town, MS
- 2293. Shubuta town, MS
- 2294. South Sunflower County Hospital, MS
- 2295. Southwest Mississippi Regional Medical Center, MS
- 2296. Starkville city, MS
- 2297. Stone County, MS
- 2298. Summit town, MS
- 2299. Sunflower County, MS
- 2300. Tallahatchie County, MS
- 2301. Tate County, MS
- 2302. Tippah County, MS
- 2303. Tishomingo County, MS
- 2304. Tunica County, MS
- 2305. Tupelo city, MS
- 2306. Union County, MS
- 2307. Verona city, MS
- 2308. Vicksburg city, MS
- 2309. Walthall County, MS
- 2310. Washington County, MS
- 2311. Wayne County, MS
- 2312. Waynesboro city, MS
- 2313. Webb town, MS
- 2314. Wiggins city, MS
- 2315. Yalobusha County, MS
- 2316. Anaconda-Deer Lodge County, MT
- 2317. Cascade County, MT
- 2318. Gallatin County, MT
- 2319. Great Falls city, MT
- 2320. Lake County, MT
- 2321. Missoula city, MT
- 2322. Missoula County, MT
- 2323. Alamance County, NC
- 2324. Alexander County, NC
- 2325. Alleghany County, NC
- 2326. Anson County, NC
- 2327. Ashe County, NC
- 2328. Beaufort County, NC
- 2329. Bertie County, NC
- 2330. Bladen County, NC
- 2331. Brunswick County, NC
- 2332. Buncombe County, NC
- 2333. Burke County, NC
- 2334. Cabarrus County, NC
- 2335. Caldwell County, NC
- 2336. Camden County, NC
- 2337. Canton town, NC
- 2338. Carteret County, NC
- 2339. Caswell County, NC
- 2340. Catawba County, NC

- 2341. Chatham County, NC 2342. Cherokee County, NC 2343. Chowan County, NC 2344. Cleveland County, NC 2345. Columbus County, NC 2346. Craven County, NC 2347. Cumberland County, NC 2348. Currituck County, NC 2349. Dare County, NC 2350. Davidson County, NC 2351. Davie County, NC 2352. Duplin County, NC 2353. Durham County, NC 2354. Fayetteville city, NC 2355. Forsyth County, NC 2356. Franklin County, NC 2357. Gaston County, NC 2358. Granville County, NC 2359. Greene County, NC 2360. Greensboro city, NC 2361. Guilford County, NC 2362. Halifax County, NC 2363. Haywood County, NC 2364. Henderson city, NC 2365. Hickory city, NC 2366. Iredell County, NC 2367. Jacksonville city, NC 2368. Jones County, NC 2369. Lee County, NC 2370. Lenoir County, NC 2371. Lincoln County, NC 2372. Madison County, NC 2373. Martin County, NC 2374. Mcdowell County, NC 2375. Mecklenburg County, NC 2376. Mitchell County, NC 2377. Moore County, NC 2378. New Hanover County, NC 2379. Onslow County, NC 2380. Orange County, NC 2381. Pamlico County, NC 2382. Pasquotank County, NC 2383. Person County, NC 2384. Pitt County, NC
- 2385. Polk County, NC
- 2386. Randolph County, NC
- 2387. Richmond County, NC
- 2388. Robeson County, NC
- 2389. Rockingham County, NC
- 2390. Rowan County, NC
- 2391. Rutherford County, NC



2392. Sampson County, NC 2393. Scotland County, NC 2394. Stokes County, NC 2395. Surry County, NC 2396. Tyrrell County, NC 2397. Vance County, NC 2398. Warren County, NC 2399. Washington County, NC 2400. Watauga County, NC 2401. Wayne County, NC 2402. Wilkes County, NC 2403. Wilmington city, NC 2404. Winston-Salem city, NC 2405. Yadkin County, NC 2406. Yancey County, NC 2407. Barnes County, ND 2408. Benson County, ND 2409. Bismarck city, ND 2410. Burleigh County, ND 2411. Cass County, ND 2412. Devils Lake city, ND 2413. Dickey County, ND 2414. Dunn County, ND 2415. Eddy County, ND 2416. Fargo city, ND 2417. Foster County, ND 2418. Grand Forks city, ND 2419. Grand Forks County, ND 2420. La Moure County, ND 2421. Lisbon city, ND 2422. Mckenzie County, ND 2423. Mclean County, ND 2424. Mercer County, ND 2425. Mountrail County, ND 2426. Pembina County, ND 2427. Pierce County, ND 2428. Ramsey County, ND 2429. Ransom County, ND 2430. Richland County, ND 2431. Rolette County, ND 2432. Sargent County, ND 2433. Stark County, ND 2434. Towner County, ND 2435. Walsh County, ND 2436. Ward County, ND 2437. Wells County, ND 2438. Williams County, ND 2439. Douglas County, NE 2440. Keith County, NE 2441. Knox County, NE 2442. Lincoln County, NE

2443. Sarpy County, NE 2444. South Sioux City city, NE 2445. Belknap County, NH 2446. BELMONT TOWN, NH 2447. Berlin city, NH 2448. Carroll County, NH 2449. Cheshire County, NH 2450. Claremont city, NH 2451. Concord city, NH 2452. Coos County, NH 2453. DERRY TOWN, NH 2454. Dover city, NH 2455. Franklin city, NH 2456. Goshen School District, NH 2457. Grafton County, NH 2458. Hillsborough County, NH 2459. Kearsarge Regional School District -SAU 65, NH 2460. Keene city, NH 2461. Laconia city, NH 2462. Lebanon School District, NH 2463. LONDONDERRY TOWN, NH 2464. Manchester city, NH 2465. Merrimack County, NH 2466. Nashua city, NH 2467. Pittsfield School District, NH 2468. Rochester city, NH 2469. Rockingham County, NH 2470. Strafford County, NH 2471. Sullivan County, NH 2472. Tamworth School District, NH 2473. Atlantic County, NJ 2474. BARNEGAT TOWNSHIP, NJ 2475. Bayonne city, NJ 2476. Bergen County, NJ 2477. BLOOMFIELD TOWNSHIP, NJ 2478. BRICK TOWNSHIP, NJ 2479. Burlington County, NJ 2480. Camden County, NJ 2481. Cape May County, NJ 2482. Clifton city, NJ 2483. Clinton town, NJ 2484. Cumberland County, NJ 2485. Elizabeth city, NJ 2486. Essex County, NJ 2487. Hudson County, NJ 2488. Hunterdon County, NJ 2489. IRVINGTON TOWNSHIP, NJ 2490. Jersey City city, NJ 2491. Monmouth County, NJ

- 2491. Monimouth County,
- 2492. Newark city, NJ

2493. Ocean County, NJ 2494. Paramus borough, NJ 2495. Passaic County, NJ 2496. Paterson city, NJ 2497. Ridgefield borough, NJ 2498. SADDLE BROOK TOWNSHIP, NJ 2499. Sussex County, NJ 2500. TEANECK TOWNSHIP, NJ 2501. Trenton city, NJ 2502. Union County, NJ 2503. Vineland city, NJ 2504. Alamogordo city, NM 2505. Albuquerque city, NM 2506. Bernalillo County, NM 2507. Catron County, NM 2508. Cibola County, NM 2509. Colfax County, NM 2510. Curry County, NM 2511. Dona Ana County, NM 2512. Eddy County, NM 2513. Espanola city, NM 2514. Grant County, NM 2515. Hidalgo County, NM 2516. Hobbs city, NM 2517. Las Cruces city, NM 2518. Lea County, NM 2519. Lincoln County, NM 2520. Luna County, NM 2521. Mckinley County, NM 2522. Mora County, NM 2523. Otero County, NM 2524. Rio Arriba County, NM 2525. Roosevelt County, NM 2526. San Juan County, NM 2527. San Miguel County, NM 2528. Sandoval County, NM 2529. Santa Fe city, NM 2530. Santa Fe County, NM 2531. Sierra County, NM 2532. Socorro County, NM 2533. Taos County, NM 2534. Torrance County, NM 2535. Union County, NM 2536. Valencia County, NM 2537. Albany city, NY 2538. Albany County, NY 2539. Allegany County, NY 2540. AMHERST TOWN, NY 2541. Amityville village, NY 2542. Amsterdam city, NY 2543. Auburn city, NY

2544. BABYLON TOWN, NY 2545. Babylon village, NY 2546. Bellmore Fire District, NY 2547. Bellport village, NY 2548. BROOKHAVEN TOWN, NY 2549. Broome County, NY 2550. Buffalo city, NY 2551. Cattaraugus County, NY 2552. Cayuga County, NY 2553. Centereach Fire District, NY 2554. Centerport Fire District, NY 2555. Chautauqua County, NY 2556. CHEEKTOWAGA TOWN, NY 2557. Chemung County, NY 2558. Chenango County, NY 2559. CLARKSTOWN TOWN, NY 2560. Clinton County, NY 2561. Columbia County, NY 2562. Cortland County, NY 2563. Dutchess County, NY 2564. East Hampton village, NY 2565. East Rockaway village, NY 2566. Erie County, NY 2567. Essex County, NY 2568. Farmingdale village, NY 2569. Floral Park village, NY 2570. Franklin County, NY 2571. Fulton County, NY 2572. Garden City village, NY 2573. Genesee County, NY 2574. Geneva city, NY 2575. Great Neck village, NY 2576. Greene County, NY 2577. Greenport village, NY 2578. Hamilton County, NY 2579. Hauppauge Fire District, NY 2580. HAVERSTRAW TOWN, NY 2581. HEMPSTEAD TOWN, NY 2582. Hempstead village, NY 2583. Herkimer County, NY 2584. Herkimer village, NY 2585. Hicksville Water District, NY 2586. HUNTINGTON TOWN, NY 2587. Island Park village, NY 2588. Islandia village, NY 2589. Islip Terrace Fire District, NY 2590. ISLIP TOWN, NY 2591. Ithaca city, NY 2592. Jefferson County, NY 2593. Kingston city, NY

2594. Lackawanna city, NY

- 2595. Lake Grove village, NY
- 2596. LANCASTER TOWN, NY
- 2597. Lawrence village, NY
- 2598. Levittown Fire District, NY
- 2599. Lewis County, NY
- 2600. Lindenhurst village, NY
- 2601. Livingston County, NY
- 2602. Lloyd Harbor village, NY
- 2603. Long Beach city, NY
- 2604. Lynbrook village, NY
- 2605. Madison County, NY
- 2606. Massapequa Park village, NY
- 2607. Melville Fire District, NY
- 2608. Merrick Library, NY
- 2609. Mill Neck village, NY
- 2610. Miller Place Fire District, NY
- 2611. Millerton village, NY
- 2612. Monroe County, NY
- 2613. Montgomery County, NY
- 2614. Mount Sinai Fire District, NY
- 2615. Mount Vernon city, NY
- 2616. Nassau County, NY
- 2617. Nesconset Fire District, NY
- 2618. New Hyde Park village, NY
- 2619. New York City-Kings County, New York County, Queens County, Richmond County, Bronx County, NY
- 2620. Niagara County, NY
- 2621. Nissequogue village, NY
- 2622. NORTH HEMPSTEAD TOWN, NY
- 2623. North Merrick Fire District, NY
- 2624. North Patchogue Fire District, NY
- 2625. Northport village, NY
- 2626. Ogdensburg city, NY
- 2627. Old Westbury village, NY
- 2628. Oneida County, NY
- 2629. Onondaga County, NY
- 2630. Ontario County, NY
- 2631. Orange County, NY
- 2632. ORANGETOWN TOWN, NY
- 2633. Orleans County, NY
- 2634. Oswego County, NY
- 2635. Otsego County, NY
- 2636. OYSTER BAY TOWN, NY
- 2637. Patchogue village, NY
- 2638. Plainview Old Bethpage Public Library, NY
- 2639. Plattsburgh city, NY
- 2640. Poquott village, NY
- 2641. Port Washington North village, NY

- 2642. Port Washington Water District, NY
- 2643. Poughkeepsie city, NY
- 2644. POUGHKEEPSIE TOWN, NY
- 2645. Putnam County, NY
- 2646. RAMAPO TOWN, NY
- 2647. Rensselaer County, NY
- 2648. Ridge Fire District, NY
- 2649. RIVERHEAD TOWN, NY
- 2650. Rochester city, NY
- 2651. Rochester City School District, NY
- 2652. Rockland County, NY
- 2653. Rockville Centre Public Library, NY
- 2654. Rome city, NY
- 2655. Roslyn Water District, NY
- 2656. Saltaire village, NY
- 2657. Saratoga County, NY
- 2658. Saratoga Springs city, NY
- 2659. Schenectady city, NY
- 2660. Schenectady County, NY
- 2661. Schoharie County, NY
- 2662. Schuyler County, NY
- 2663. Seneca County, NY
- 2664. Smithtown Fire District, NY
- 2665. SMITHTOWN TOWN, NY
- 2666. South Farmingdale Fire District, NY
- 2667. SOUTHAMPTON TOWN, NY
- 2668. SOUTHOLD TOWN, NY
- 2669. Southwestern Central School District, NY
- 2670. St James Fire District, NY
- 2671. St Lawrence County, NY
- 2672. Steuben County, NY
- 2673. Stewart Manor village, NY
- 2674. Stony Brook Fire District, NY
- 2675. STONY POINT TOWN, NY
- 2676. Suffern village, NY
- 2677. Suffolk County, NY
- 2678. Sullivan County, NY
- 2679. Syracuse city, NY
- 2680. Tioga County, NY
- 2681. Tompkins County, NY
- 2682. TONAWANDA TOWN, NY
- 2683. Troy city, NY
- 2684. Ulster County, NY
- 2685. Uniondale Fire District, NY
- 2686. Utica city, NY
- 2687. Valley Stream village, NY
- 2688. Village of the Branch village, NY

- 2689. WAPPINGER TOWN, NY
- 2690. Wappingers Falls village, NY
- 2691. Warren County, NY

- 2692. Washington County, NY
- 2693. West Hampton Dunes village, NY
- 2694. West Haverstraw village, NY
- 2695. West Hempstead Public Library, NY
- 2696. Westbury village, NY
- 2697. Westchester County, NY
- 2698. Wyoming County, NY
- 2699. Yates County, NY
- 2700. Yonkers city, NY
- 2701. Adams County, OH
- 2702. Akron city, OH
- 2703. Allen County, OH
- 2704. Alliance city, OH
- 2705. Ashland city, OH
- 2706. Ashland County, OH
- 2707. Ashtabula County, OH
- 2708. Athens County, OH
- 2709. Auglaize County, OH
- 2710. Aurora city, OH
- 2711. Barberton city, OH
- 2712. Belmont County, OH
- 2713. Board of Education of Boardman Local Schools, OH
- 2714. Board of Education of Liberty Local Schools, OH
- 2715. Boston Heights village, OH
- 2716. BOSTON TOWNSHIP, OH
- 2717. Broadview Heights city, OH
- 2718. Brooklyn Heights village, OH
- 2719. Brown County, OH
- 2720. Brunswick city, OH
- 2721. Butler County, OH
- 2722. Canton city, OH
- 2723. Carroll County, OH
- 2724. Champaign County, OH
- 2725. Cincinnati city, OH
- 2726. Clermont County, OH
- 2727. Cleveland city, OH
- 2728. Clinton County, OH
- 2729. Clinton village, OH
- 2730. Columbiana County, OH
- 2731. Columbus city, OH
- 2732. COPLEY TOWNSHIP, OH
- 2733. Coshocton County, OH
- 2734. COVENTRY TOWNSHIP, OH
- 2735. Crawford County, OH
- 2736. Cuyahoga Falls city, OH
- 2737. Darke County, OH
- 2738. Dayton city, OH
- 2739. Delaware County, OH
- 2740. East Cleveland city, OH

- 2741. Elyria city, OH
- 2742. Erie County, OH
- 2743. Euclid city, OH
- 2744. Fairfield city, OH
- 2745. Fairfield County, OH
- 2746. Fairlawn city, OH
- 2747. Fayette County, OH
- 2748. Findlay city, OH
- 2749. Fostoria city, OH
- 2750. Four County Board of Alcohol, Drug Addiction and Mental Health Services, OH
- 2751. Franklin County, OH
- 2752. Fulton County, OH
- 2753. Gallia County, OH
- 2754. Garfield Heights city, OH
- 2755. Geauga County, OH
- 2756. Green city, OH
- 2757. Guernsey County, OH
- 2758. Hamilton city, OH
- 2759. Hamilton County, OH
- 2760. Hancock County, OH
- 2761. Harrison County, OH
- 2762. Hocking County, OH
- 2763. Huron city, OH
- 2764. Huron County, OH
- 2765. Ironton city, OH
- 2766. Jackson County, OH
- 2767. Jefferson County, OH
- 2768. Kent city, OH
- 2769. Knox County, OH
- 2770. Lake County, OH
- 2771. Lakemore village, OH
- 2772. Lakewood city, OH
- 2773. Lawrence County, OH
- 2774. Lebanon city, OH
- 2775. Lexington village, OH
- 2776. Licking County, OH
- 2777. Lima city, OH
- 2778. Logan County, OH
- 2779. Lorain city, OH
- 2780. Lorain County, OH
- 2781. Lucas County, OH
- 2782. Lucas County Children Services Board of Trustees, OH

- 2783. Lyndhurst city, OH
- 2784. Macedonia city, OH
- 2785. Mansfield city, OH
- 2786. Marietta city, OH
- 2787. Marion County, OH
- 2788. Massillon city, OH

- 2789. Mayfield Heights city, OH
- 2790. Medina County, OH
- 2791. Meigs County, OH
- 2792. Mental Health & Recovery Services Board of Allen, Auglaize, and Hardin Counties, OH
- 2793. Mental Health & Recovery Services Board of Lucas County, OH
- 2794. Mercer County, OH
- 2795. Miami County, OH
- 2796. Middletown city, OH
- 2797. Mogadore village, OH
- 2798. Monroe County, OH
- 2799. Montgomery County, OH
- 2800. Morrow County, OH
- 2801. Munroe Falls city, OH
- 2802. Muskingum County, OH
- 2803. New Franklin city, OH
- 2804. Newburgh Heights village, OH
- 2805. Noble County, OH
- 2806. North Olmsted city, OH
- 2807. North Ridgeville city, OH
- 2808. North Royalton city, OH
- 2809. Norton city, OH
- 2810. Norwalk city, OH
- 2811. Olmsted Falls city, OH
- 2812. Ottawa County, OH
- 2813. PAINESVILLE TOWNSHIP, OH
- 2814. Parma city, OH
- 2815. Parma Heights city, OH
- 2816. Peninsula village, OH
- 2817. Perry County, OH
- 2818. Pike County, OH
- 2819. Portage County, OH
- 2820. Portsmouth city, OH
- 2821. Ravenna city, OH
- 2822. Richfield village, OH
- 2823. Richland County Children's Services, OH
- 2824. Ross County, OH
- 2825. Sandusky city, OH
- 2826. Sandusky County, OH
- 2827. Scioto County, OH
- 2828. Seneca County, OH
- 2829. Seven Hills city, OH
- 2830. Shelby County, OH
- 2831. Silver Lake village, OH
- 2832. SPRINGFIELD TOWNSHIP, OH
- 2833. St. Marys city, OH
- 2834. Stark County, OH
- 2835. Stow city, OH

- 2836. Strongsville city, OH 2837. Tallmadge city, OH 2838. Toledo city, OH 2839. Trumbull County, OH 2840. Tuscarawas County, OH 2841. Valley Fire District, OH 2842. Van Wert city, OH 2843. Van Wert County, OH 2844. Vinton County, OH 2845. Warren city, OH 2846. Warrensville Heights city, OH 2847. Washington County, OH 2848. Wayne County, OH 2849. Wickliffe city, OH 2850. Williams County, OH 2851. Wyandot County, OH 2852. Youngstown city, OH 2853. Ada city, OK 2854. Altus city, OK 2855. Anadarko city, OK 2856. Atoka County, OK 2857. Beckham County, OK 2858. Bethany city, OK 2859. Broken Arrow city, OK 2860. Caddo County, OK 2861. Choctaw County, OK 2862. Cimarron County, OK 2863. Cleveland County, OK 2864. Coal County, OK 2865. Collinsville city, OK 2866. Comanche County, OK 2867. Craig County, OK 2868. Creek County, OK 2869. Custer County, OK 2870. Delaware County, OK 2871. Dewey County, OK 2872. Edmond city, OK 2873. El Reno city, OK 2874. Elk City city, OK 2875. Enid city, OK 2876. Garvin County, OK 2877. Grady County, OK 2878. Greer County, OK 2879. Guthrie city, OK 2880. Harmon County, OK 2881. Harper County, OK 2882. Haskell County, OK
- 2883. Hughes County, OK
- 2884. Jackson County, OK
- 2885. Jefferson County, OK
- 2886. Jenks city, OK



2887. Johnston County, OK 2888. Kay County, OK 2889. Kiowa County, OK 2890. Latimer County, OK 2891. Lawton city, OK 2892. Le Flore County, OK 2893. Lincoln County, OK 2894. Logan County, OK 2895. Love County, OK 2896. Major County, OK 2897. Mayes County, OK 2898. Mcclain County, OK 2899. Mccurtain County, OK 2900. Midwest City city, OK 2901. Muskogee city, OK 2902. Muskogee County, OK 2903. Mustang city, OK 2904. Noble County, OK 2905. Nowata County, OK 2906. Okfuskee County, OK 2907. Oklahoma City, OK 2908. Oklahoma County, OK 2909. Okmulgee County, OK 2910. Osage County, OK 2911. Ottawa County, OK 2912. Owasso city, OK 2913. Pawnee County, OK 2914. Payne County, OK 2915. Pittsburg County, OK 2916. Ponca City city, OK 2917. Pottawatomie County, OK 2918. Roger Mills County, OK 2919. Rogers County, OK 2920. Seminole city, OK 2921. Seminole County, OK 2922. Shawnee city, OK 2923. Stephens County, OK 2924. Stillwater city, OK 2925. Texas County, OK 2926. Tillman County, OK 2927. Tulsa city, OK 2928. Tulsa County, OK 2929. Washington County, OK 2930. Woods County, OK 2931. Woodward County, OK 2932. Yukon city, OK 2933. Clackamas County, OR 2934. Clatsop County, OR 2935. Columbia County, OR 2936. Coos County, OR 2937. Curry County, OR

2938. Jackson County, OR 2939. Josephine County, OR 2940. Lane County, OR 2941. Multnomah County, OR 2942. Portland city, OR 2943. Washington County, OR 2944. Yamhill County, OR 2945. Adams County, PA 2946. Aliquippa city, PA 2947. Allegheny County, PA 2948. Allentown city, PA 2949. Armstrong County, PA 2950. Beaver County, PA 2951. Bedford County, PA 2952. BENSALEM TOWNSHIP, PA 2953. Bradford County, PA 2954. BRISTOL TOWNSHIP, PA 2955. Bucks County, PA 2956. Cambria County, PA 2957. Carbon County, PA 2958. Chester County, PA 2959. Clarion County, PA 2960. Clearfield County, PA 2961. Clinton County, PA 2962. Coatesville city, PA 2963. Columbia County, PA 2964. Cumberland County, PA 2965. Dauphin County, PA 2966. Delaware County, PA 2967. District Attorney of Allegheny County, PA 2968. District Attorney of Berks County, PA 2969. District Attorney of Bucks County, PA 2970. District Attorney of Chester County, PA 2971. District Attorney of Clearfield County, PA 2972. District Attorney of Dauphin County, PA 2973. District Attorney of Delaware County, PA 2974. District Attorney of Erie County, PA 2975. District Attorney of Lehigh County, PA 2976. District Attorney of Northampton County, PA 2977. District Attorney of Philadelphia, PA

2978. District Attorney of Westmoreland County, PA

2979. District Attorney of Wyoming County, PA 2980. Edwardsville borough, PA 2981. Erie County, PA 2982. Exeter borough, PA 2983. FAIRVIEW TOWNSHIP, PA 2984. Fayette County, PA 2985. Forty Fort borough, PA 2986. Franklin County, PA 2987. Greene County, PA 2988. HANOVER TOWNSHIP, PA 2989. Hazleton city, PA 2990. Huntingdon County, PA 2991. Indiana County, PA 2992. Kingston borough, PA 2993. Lackawanna County, PA 2994. Lawrence County, PA 2995. Lehigh County, PA 2996. Lock Haven city, PA 2997. LOWER MAKEFIELD TOWNSHIP. PA 2998. LOWER SOUTHAMPTON TOWNSHIP, PA 2999. Luzerne County, PA 3000. Lycoming County, PA 3001. Mahoning township, PA 3002. Mercer County, PA 3003. MIDDLETOWN TOWNSHIP, PA 3004. Monroe County, PA 3005. Morrisville borough, PA 3006. Nanticoke city, PA 3007. New Castle city, PA 3008. NEWTOWN TOWNSHIP, PA 3009. Norristown borough, PA 3010. Northampton County, PA 3011. Northumberland County, PA 3012. Philadelphia County-Philadelphia City, PA 3013. Pike County, PA 3014. Pittsburgh city, PA 3015. PLAINS TOWNSHIP, PA 3016. Schuylkill County, PA 3017. Southeastern Pennsylvania Transportation Authority, PA 3018. Sugar Notch borough, PA 3019. Tioga County, PA 3020. UNION TOWNSHIP, PA 3021. Wampum borough, PA **3022. WARMINSTER TOWNSHIP, PA** 3023. WARRINGTON TOWNSHIP, PA 3024. Washington County, PA

3025. WEST NORRITON TOWNSHIP, PA 3026. West Pittston borough, PA 3027. Westmoreland County, PA 3028. WILKES BARRE TOWNSHIP, PA 3029. Wilkes-Barre city, PA 3030. WRIGHT TOWNSHIP, PA 3031. Wyoming borough, PA 3032. Wyoming County, PA 3033. York County, PA 3034. Adjuntas, PR 3035. Aguada, PR 3036. Aguadilla, PR 3037. Aibonito, PR 3038. Anasco, PR 3039. Arecibo, PR 3040. Arroyo, PR 3041. Barceloneta, PR 3042. Barranguitas, PR 3043. Bayamon, PR 3044. Cabo Rojo, PR 3045. Caguas, PR 3046. Camuy, PR 3047. Canovanas, PR 3048. Catano, PR 3049. Cayey, PR 3050. Ceiba, PR 3051. Cidra, PR 3052. Coamo, PR 3053. Comerio, PR 3054. Dorado, PR 3055. Fajardo, PR 3056. Guanica, PR 3057. Guayanilla, PR 3058. Hatillo, PR 3059. Hormigueros, PR 3060. Isabela, PR 3061. Jayuya, PR 3062. Juana Diaz, PR 3063. Juncos, PR 3064. Lares, PR 3065. Las Marias, PR 3066. Loiza, PR 3067. Manati, PR 3068. Maricao, PR 3069. Moca, PR 3070. Morovis, PR 3071. Orocovis, PR 3072. Penuelas, PR 3073. Ponce, PR 3074. Quebradillas, PR

3075. Rincon, PR 3076. Rio Grande, PR 3077. Sabana Grande, PR 3078. Salinas, PR 3079. San German, PR 3080. San Juan, PR 3081. San Lorenzo, PR 3082. Santa Isabel, PR 3083. Toa Alta, PR 3084. Trujillo Alto, PR 3085. Vega Alta, PR 3086. Vega Baja, PR 3087. Vieques, PR 3088. Villalba, PR 3089. Yabucoa, PR 3090. Abbeville County, SC 3091. Aiken County, SC 3092. Allendale County, SC 3093. Anderson County, SC 3094. Bamberg County, SC 3095. Barnwell County, SC 3096. Beaufort County, SC 3097. Berkeley County, SC 3098. Calhoun County, SC 3099. Charleston city, SC 3100. Charleston County, SC 3101. Cherokee County, SC 3102. Chester city, SC 3103. Chester County, SC 3104. Chesterfield County, SC 3105. Clarendon County, SC 3106. Colleton County, SC 3107. Columbia city, SC 3108. Dillon County, SC 3109. Dorchester County, SC 3110. Edgefield County, SC 3111. Fairfield County, SC 3112. Florence County, SC 3113. Georgetown city, SC 3114. Georgetown County, SC 3115. Greenville County, SC 3116. Greenwood County, SC 3117. Hampton County, SC 3118. Horry County, SC 3119. Jasper County, SC 3120. Kershaw County, SC 3121. Kershaw County Hospital Board, SC 3122. Lancaster County, SC 3123. Laurens County, SC 3124. Lee County, SC 3125. Lexington County, SC

3126. Marion County, SC 3127. Marlboro County, SC 3128. Mccormick County, SC 3129. Mount Pleasant town, SC 3130. Myrtle Beach city, SC 3131. Newberry County, SC 3132. North Charleston city, SC 3133. Oconee County, SC 3134. Orangeburg city, SC 3135. Orangeburg County, SC 3136. Pickens County, SC 3137. Richland County, SC 3138. Saluda County, SC 3139. Spartanburg County, SC 3140. Summerville town, SC 3141. Sumter County, SC 3142. Union County, SC 3143. Williamsburg County, SC 3144. York County, SC 3145. Pennington County, SD 3146. Alexandria town, TN 3147. Algood city, TN 3148. Anderson County, TN 3149. Arlington town, TN 3150. Baxter town, TN 3151. Bedford County, TN 3152. Bledsoe County, TN 3153. Blount County, TN 3154. Bradley County, TN 3155. Campbell County, TN 3156. Cannon County, TN 3157. Celina city, TN 3158. Centertown town, TN 3159. Claiborne County, TN 3160. Clarksville city, TN 3161. Clay County, TN 3162. Clifton city, TN 3163. Cocke County, TN 3164. Columbia city, TN 3165. Cookeville city, TN 3166. Cornersville town, TN 3167. Crockett County, TN 3168. Crossville city, TN 3169. Cumberland County, TN 3170. Dandridge town, TN 3171. De Kalb County, TN 3172. Decatur County, TN 3173. Decatur town, TN 3174. Eagleville city, TN

- 3175. Fayetteville city, TN
- 3176. Fentress County, TN

- 3177. Franklin County, TN 3178. Gatlinburg city, TN 3179. Germantown city, TN 3180. Giles County, TN 3181. Grainger County, TN 3182. Greene County, TN 3183. Grundy County, TN 3184. Hamblen County Board of Education, TN 3185. Hamilton County, TN 3186. Hancock County, TN 3187. Hancock County Board of Education, TN 3188. Hawkins County, TN 3189. Haywood County, TN 3190. Henderson County, TN 3191. Jefferson County, TN 3192. Johnson County, TN 3193. Knox County, TN 3194. Knoxville city, TN 3195. La Vergne city, TN 3196. Lauderdale County, TN 3197. Lewisburg city, TN 3198. Lexington city, TN 3199. Loudon County, TN 3200. Lynchburg, Moore County metropolitan government, TN 3201. Madison County, TN 3202. Marion County, TN 3203. Marshall County, TN 3204. Maryville city, TN 3205. Meminn County, TN 3206. Meigs County, TN 3207. Memphis city, TN 3208. Metropolitan Government of Nashville & Davidson County, TN 3209. Millington city, TN 3210. Monroe County, TN 3211. Montgomery County, TN 3212. Morgan County, TN 3213. Mount Pleasant city, TN 3214. Murfreesboro city, TN 3215. Obion County, TN 3216. Overton County, TN 3217. Pickett County, TN 3218. Pigeon Forge city, TN 3219. Polk County, TN 3220. Putnam County, TN 3221. Rhea County, TN 3222. Ripley city, TN 3223. Roane County, TN
- 3224. Rutherford County, TN 3225. Rutledge Town, TN 3226. Scott County, TN 3227. Sequatchie County, TN 3228. Sevier County, TN 3229. Shelby County, TN 3230. Shelbyville city, TN 3231. Smith County, TN 3232. Smithville city, TN 3233. Sparta city, TN 3234. Spencer town, TN 3235. Spring Hill city, TN 3236. Sumner County, TN 3237. Union County, TN 3238. Van Buren County, TN 3239. Warren County, TN 3240. Wartrace town, TN 3241. Washington County, TN 3242. Wayne County, TN 3243. White County, TN 3244. Williamson County, TN 3245. Beaver County, UT 3246. Cache County, UT 3247. Carbon County, UT 3248. Daggett County, UT 3249. Davis County, UT 3250. Duchesne County, UT 3251. Emery County, UT 3252. Garfield County, UT 3253. Grand County, UT 3254. Iron County, UT 3255. Juab County, UT 3256. Kane County, UT 3257. Millard County, UT 3258. Piute County, UT 3259. Rich County, UT 3260. Salt Lake County, UT 3261. San Juan County, UT 3262. Sanpete County, UT 3263. Sevier County, UT 3264. Summit County, UT 3265. Tooele County, UT 3266. Tri-County Health Department, UT 3267. Uintah County, UT 3268. Utah County, UT 3269. Wasatch County, UT 3270. Washington County, UT 3271. Wayne County, UT 3272. Weber County, UT 3273. Accomack County, VA 3274. Alexandria city, VA



3275. Alleghany County, VA 3276. Amherst County, VA 3277. Arlington County, VA 3278. Bland County, VA 3279. Botetourt County, VA 3280. Bristol city, VA 3281. Buchanan County, VA 3282. Buena Vista city, VA 3283. Carroll County, VA 3284. Charlotte County, VA 3285. Chesapeake city, VA 3286. Chesterfield County, VA 3287. Covington city, VA 3288. Culpeper County, VA 3289. Cumberland County, VA 3290. Danville city, VA 3291. Dickenson County, VA 3292. Dinwiddie County, VA 3293. Emporia city, VA 3294. Fairfax city, VA 3295. Fairfax County, VA 3296. Fauquier County, VA 3297. Floyd County, VA 3298. Franklin County, VA 3299. Frederick County, VA 3300. Fredericksburg city, VA 3301. Galax city, VA 3302. Giles County, VA 3303. Goochland County, VA 3304. Grayson County, VA 3305. Greensville County, VA 3306. Halifax County, VA 3307. Henrico County, VA 3308. Henry County, VA 3309. Hopewell city, VA 3310. Isle Of Wight County, VA 3311. King And Queen County, VA 3312. Lee County, VA 3313. Lexington city, VA 3314. Loudoun County, VA 3315. Louisa County, VA 3316. Madison County, VA 3317. Martinsville city, VA 3318. Mecklenburg County, VA 3319. Montgomery County, VA 3320. Norfolk city, VA 3321. Northampton County, VA 3322. Northumberland County, VA 3323. Norton city, VA 3324. Page County, VA

3325. Patrick County, VA

3326. Pittsylvania County, VA 3327. Portsmouth city, VA 3328. Prince George County, VA 3329. Prince William County, VA 3330. Pulaski County, VA 3331. Radford city, VA 3332. Richlands town, VA 3333. Richmond city, VA 3334. Richmond County, VA 3335. Roanoke city, VA 3336. Roanoke County, VA 3337. Rockbridge County, VA 3338. Russell County, VA 3339. Salem city, VA 3340. Scott County, VA 3341. Shenandoah County, VA 3342. Sheriff of Virginia Beach city, VA 3343. Smyth County, VA 3344. Stafford County, VA 3345. Tazewell County, VA 3346. Virginia Beach city, VA 3347. Warren County, VA 3348. Washington County, VA 3349. Waynesboro city, VA 3350. Westmoreland County, VA 3351. Winchester city, VA 3352. Wise County, VA 3353. Wythe County, VA 3354. BENNINGTON TOWN, VT 3355. BRATTLEBORO TOWN, VT 3356. SHARON TOWN, VT 3357. St. Albans city, VT 3358. Anacortes city, WA 3359. Bainbridge Island city, WA 3360. Burlington city, WA 3361. Chelan County, WA 3362. Clallam County, WA 3363. Clark County, WA 3364. Everett city, WA 3365. Franklin County, WA 3366. Island County, WA 3367. Jefferson County, WA 3368. Kent city, WA 3369. King County, WA 3370. Kirkland city, WA 3371. Kitsap County, WA 3372. Kittitas County, WA 3373. La Conner School District, WA

- 3374. Lakewood city, WA
- 3375. Lewis County, WA
- 3376. Lincoln County, WA



3377. Mount Vernon city, WA 3378. Mount Vernon School District, WA 3379. Olympia city, WA 3380. Pierce County, WA 3381. San Juan County, WA 3382. Seattle city, WA 3383. Sedro-Woolley city, WA 3384. Sedro-Woolley School District, WA 3385. Skagit County, WA 3386. Snohomish County, WA 3387. Spokane city, WA 3388. Spokane County, WA 3389. Tacoma city, WA 3390. Thurston County, WA 3391. Vancouver city, WA 3392. Walla Walla County, WA 3393. Whatcom County, WA 3394. Whitman County, WA 3395. Adams County, WI 3396. Ashland County, WI 3397. Barron County, WI 3398. Bayfield County, WI 3399. Brown County, WI 3400. Buffalo County, WI 3401. Burnett County, WI 3402. Calumet County, WI 3403. Chippewa County, WI 3404. Clark County, WI 3405. Columbia County, WI 3406. Crawford County, WI 3407. Cudahy city, WI 3408. Dane County, WI 3409. Dodge County, WI 3410. Door County, WI 3411. Douglas County, WI 3412. Dunn County, WI 3413. Eau Claire County, WI 3414. Florence County, WI 3415. Fond Du Lac County, WI 3416. Forest County, WI 3417. Franklin city, WI 3418. Grant County, WI 3419. Green County, WI 3420. Green Lake County, WI 3421. Greenfield city, WI 3422. Iowa County, WI 3423. Iron County, WI 3424. Jackson County, WI 3425. Jefferson County, WI 3426. Juneau County, WI 3427. Kenosha city, WI

3428. Kenosha County, WI 3429. Kewaunee County, WI 3430. La Crosse County, WI 3431. Lafayette County, WI 3432. Langlade County, WI 3433. Lincoln County, WI 3434. Manitowoc County, WI 3435. Marathon County, WI 3436. Marinette city, WI 3437. Marinette County, WI 3438. Marquette County, WI 3439. Menominee County, WI 3440. Milwaukee city, WI 3441. Milwaukee County, WI 3442. Monroe County, WI 3443. Mount Pleasant village, WI 3444. Oak Creek city, WI 3445. Oconto County, WI 3446. Oneida County, WI 3447. Outagamie County, WI 3448. Ozaukee County, WI 3449. Pepin County, WI 3450. Pierce County, WI 3451. Pleasant Prairie village, WI 3452. Portage County, WI 3453. Price County, WI 3454. Racine County, WI 3455. Richland County, WI 3456. Rock County, WI 3457. Rusk County, WI 3458. Sauk County, WI 3459. Sawyer County, WI 3460. Shawano County, WI 3461. Sheboygan County, WI 3462. South Milwaukee city, WI 3463. St Croix County, WI 3464. Sturtevant village, WI 3465. Superior city, WI 3466. Taylor County, WI 3467. Trempealeau County, WI 3468. Union Grove village, WI 3469. Vernon County, WI 3470. Vilas County, WI 3471. Walworth County, WI 3472. Washburn County, WI 3473. Washington County, WI 3474. Waukesha County, WI 3475. Waupaca County, WI 3476. Waushara County, WI 3477. Wauwatosa city, WI 3478. West Allis city, WI



- 3479. Winnebago County, WI
- 3480. Wood County, WI
- 3481. YORKVILLE TOWN, WI
- 3482. Carbon County, WY
- 3483. Casper city, WY
- 3484. Cheyenne city, WY
- 3485. Green River city, WY
- 3486. Riverton city, WY
- 3487. Rock Springs city, WY
- 3488. Sweetwater County, WY

### <u>Exhibit D</u> <u>Settling States Plan for Acceptance and Delivery of Settlement Product</u>

# 1. Completion of the Settlement Product Election Form

Within thirty (30) days of the Effective Date and on or before January 1 in each of the calendar years 2025, 2027, 2029 and 2031 (each, an "Election Year"), before placing any orders for Settlement Product for the two (2) calendar years immediately following the Election Year ("Two-Year Term"), each Settling State must execute and return to the Settlement Fund Administrator the Settlement Product Election Form as set forth below in this Exhibit D if it elects to receive, consistent with the Settlement Product Election Form, all or any portion of the Settlement Product allocated to the Settling State as reflected in Schedule D-1 ("Product Election Amount"). The Two-Year Terms are: (1) 2024-2025; (2) 2026-2027; (3) 2028-2029; (4) 2030-2031; and (5) 2032-2033.

# 2. Settlement Product Allocation

Schedule D-I (attached hereto) sets forth the maximum annual quantity of Settlement Product ("<u>Maximum Annual Quantity</u>") and maximum 10-year total quantity of Settlement Product ("<u>Maximum Total Quantity</u>") for each Settling State. The Parties agree that the total WAC value of the Settlement Product to be provided to a Settling State under this Agreement is set forth next to the Settling State's name on Schedule D-I, and that for purposes of this Agreement the WAC value per kit of Settlement Product is \$125.

For each calendar year during the applicable Two-Year Term, the difference in quantity of Settlement Product between the Settling State's Maximum Annual Quantity and the annual Product Election Amount will be converted (the "Converted Quantity") into a cash value equaling twenty percent (20%) of the WAC value of the Converted Quantity.

A Settling State shall not request in its annual Forecast quantities of Settlement Product that exceed the Product Election Amount for the applicable period. The quantities of Settlement Product set forth in a Settling State's four (4) quarterly Purchase Orders per calendar year shall not exceed the quantities set forth in the Settling State's Forecast.

# 3. Calculation and Payment of Cash Conversion Amount

A Settling State that elects to receive Settlement Product Cash Conversion Amount in any Two-Year Term will receive a Settlement Product Cash Conversion Amount in each year of that Two-Year Term in proportion to 8.33% (i.e. 1/12) of the State's total Settlement Product Cash Conversion Amount. The remaining Settlement Product Cash Conversion Amount owed to the State for that Two-Year Term will be paid out in two equal installments of 1.67% of the State's total Settlement Product Cash Conversion Amount in Payment Years 12 and 13 as reflected in Exhibit M-2.

For example, assume State X is allocated \$60 million in Settlement Product at WAC, which would convert to \$12 million in Settlement Product Cash Conversion (based on the 20% conversion rate). Therefore, State X would receive \$6 million in Settlement Product at WAC annually over 10 years



or \$1 million in Settlement Product Cash Conversion annually over 12 years if it elected full Settlement Product Cash Conversion in Year 1. However, if State X elects to convert to cash for a given Two-Year Term, it would receive: (i) \$999,600 (i.e., 8.33% of \$12 million) in each calendar year of that Two-Year Term, and (ii) \$200,400 (i.e., 1.67% of \$12 million) in Payment Years 12 and 13, for a total Settlement Product Cash Conversion of \$2.4 million.

### 4. Forecast, Orders, Purchase Order Fulfillment, Distribution & Delivery

#### Forecast to TEVA USA

Within one hundred and twenty (120) days of the Effective Date, and each January 1 thereafter, each Settling State that elects to order Settlement Product shall provide Teva USA a written forecast of the estimated quantities of Settlement Product that the Settling State anticipates ordering from Teva USA for delivery during the immediately following calendar year (each, a "<u>Forecast</u>").

### Orders to TEVA USA

The Office of the Attorney General, or a state office, agency, officer or official designated by the Office of the Attorney General, on behalf of each Settling State, shall have the right to place periodic purchase orders setting forth the quantity of the Settlement Product to be delivered and the Settling State's desired delivery date (each, a "<u>Purchase Order</u>") based on annual Forecasts submitted by the Settling State. Not less than six (6) months prior to its desired first delivery date, the Settling State will issue its first Purchase Order. Thereafter, the Settling State shall place periodic Purchase Orders not to exceed four (4) quarterly Purchase Orders per calendar year to Teva USA for fulfillment of Settlement Product over a period of ten (10) calendar years commencing six (6) months after the Settling State submits its first Forecast and ending on December 31, 2033.

Each Purchase Order from the Settling State shall be in writing and directed to Teva USA's affiliate Anda, Inc., 2915 Weston Road, Weston, FL 33331, Attention: Patrick Cochrane, patrick.cochrane@andanet.com and Anthony Mihelich, anthony.mihelich@andanet.com. If the Settling State has any questions regarding the Settlement Product, the Settling State will contact Support, Anda Customer and Sales Attention: Elizabeth Shefferman at elizabeth.shefferman@andanet.com or (954) 217-4500 x76806 ("Anda Customer and Sales Support"). The Settling State shall designate, in each Purchase Order, up to five (5) delivery locations within the Settling State that will receive the Settlement Product on behalf of the Settling State ("Delivery Locations").

#### Fulfillment of Purchase Orders by TEVA USA

Purchase Orders submitted to Teva USA on behalf of a Settling State pursuant to this Agreement shall in all respects be processed and filled by Teva USA as though such Purchase Orders had been submitted by Teva USA's regular paying customers, except to the extent inconsistent with the terms of this Agreement.

The delivery date of Settlement Product for the Settling State's first Purchase Order shall be no earlier than the later of (a) six (6) months after the Settling State submits its first Forecast and (b)



January 1, 2024. For a Settling State's first Purchase Order, Teva USA will use its good faith efforts to ship the order directly to the Delivery Locations within six (6) months of Teva USA's receipt of the Purchase Order, at no cost to the Settling State. For all Purchase Orders received after the first Purchase Order, Teva USA will use its good faith efforts to deliver Settlement Product within ninety (90) days of Teva USA's receipt of the applicable Purchase Order for Settlement Product.

Teva USA shall respond to the Settling State's Purchase Order request within seven (7) calendar days confirming the order. Teva will use commercially reasonable efforts to fulfil the orders but will have the right to allocate the quantities forecasted by the Settling State evenly on a calendar quarter basis during such calendar year. For each Purchase Order received, Teva USA shall provide the Settling State with estimated delivery dates for receipt of the Settlement Product. Teva USA will use good faith efforts to deliver Settlement Product with at least thirteen (13) months remaining shelf life.

Teva USA will have the right to reject any Purchase Order that would result in quantities of Settlement Product being ordered during a calendar year in excess of the annual Forecast for that calendar year. In the event the Settling State desires to order less than the amount set forth in its Forecast, it shall notify Teva USA in writing of any changes to the Settling State's Forecast promptly after the changes are known by the Settling State. The Settling State shall use its good faith efforts to ensure the accuracy of its Forecasts and to monitor its inventory levels of Settlement Product to ensure that it does not order Settlement Product in excess of its requirements thereby increasing available Settlement Product for patients in need and mitigating the possibility of expired Settlement Product in the Settling State's inventory. In the event a Settling State does not order the quantities of Settlement Product set forth in its Forecast in a given calendar year, it will not be permitted to order any shortfall during any subsequent calendar year.

For purposes of this Agreement, the term "Force Majeure Event" means any event reasonably beyond the control of Teva, including wars, hostilities, revolution, riots, civil commotion, national emergency, unavailability of supplies, epidemics, fire, flood, earthquake, force of nature, explosion, terrorist act, embargo, or any act of God, or any law, proclamation, regulation, ordinance, or other act or order of any court or governmental authority. In the event of a Force Majeure Event or other inability to supply any order made by a Settling State for Settlement Product, Teva USA shall promptly provide written notice to the Settling State. Teva USA and the Settling State shall meet and confer within seven (7) days of such written notice to establish a commercially reasonable plan to resolve any inability to supply as quickly as reasonably possible.

Two-Year Term	Settlement Product Election Form for Two- Year Term Due By	Annual Forecast Due By	Purchase Orders (PO)
2024	Within 30 days of	Within 120 days of Effective	May be made 4x/year,
	Effective Date	Date	once a quarter. PO must
2025		January 1, 2024	be submitted at least 90 days <i>before</i> desired
2026	January 1, 2025	January 1, 2025	delivery date, except first
2027		January 1, 2026	order must be submitted at least 6 months beforehand
2028	January 1, 2027	January 1, 2027	
2029		January 1, 2028	
2030	January 1, 2029	January 1, 2029	
2031		January 1, 2030	
2032	January 1, 2031	January 1, 2031	
2033		January 1, 2032	

#### **Summary of Election, Forecast and Purchase Order Process**

#### 5. Delivery to State-Designated Facility

Delivery of the Settlement Product shall occur no more than five (5) business days after the shipment date. Should delivery within this deadline not occur, Teva USA agrees to notify the Settling State in writing and to work in good faith to resolve shipping or delivery issues that may arise.

Shipping shall occur in the same manner that Teva USA regularly ships this Settlement Product and any damages to the Settlement Product or other shipping damages or liability arising prior to receipt of the Settlement Product by the Settling State shall be fully the responsibility of Teva USA. Should damage to Settlement Product occur during shipping, Teva USA agrees to re-ship the amount damaged promptly and at no cost to the Settling State.

The Settling State shall ensure that the Delivery Locations (i) have appropriate storage accommodations and (ii) comply with all applicable state and federal laws surrounding receipt of the Settlement Product. The Settling State reserves the right to designate different Delivery Locations within its state during the pendency of this Agreement at its discretion.

Should the Settling State determine that alternate Delivery Locations will receive the Settlement



Product during the pendency of this Agreement, the Settling State shall notify Teva USA and its affiliate Anda, Inc. in writing through the Purchase Order.

The Settling State shall inspect the Settlement Product within ten (10) business days upon arrival at the Delivery Locations. If the Settling State identifies damages to the Settlement Product during the inspection, the Settling State will notify Anda Customer and Sales Support and Teva USA agrees to work in good faith to replace the damaged Settlement Product promptly. If the Settling State identifies a shortage in the shipment of Settlement Product during the inspection, the Settling State will notify Anda Customer and Sales Support and Teva USA agrees to work in good faith to ship the missing Settlement Product promptly. The Settling State will ship any damaged Settlement Product in accordance with Anda Customer and Sales Support's instructions. The Settling State will destroy and dispose of expired or otherwise unusable Settlement Product in accordance with all applicable laws, rules and regulations.

Delivery of the Settlement Product is complete when Teva USA delivers all units of a particular order to a Delivery Location and when both parties or their designees sign an invoice confirming the amount of units of Settlement Product received by the Settling State.

# 6. Distribution by State

The Settling State may distribute the Settlement Product throughout its state at its sole discretion. The time, place, and manner of any distribution of the Settlement Product by the Settling State will be determined solely by the Settling State. The Settling State will comply with any state or federal laws regarding the distribution of the Settlement Product.

The Settling State retains the right to alter its distribution plan according to the Settling State's needs, including the right to store the Settlement Product at a state facility for any length of time. The Settling State may distribute the Settlement Product as it deems best to address the opioid-related public health crisis in its state, and alteration of distribution to recipients shall be at the sole discretion of the Settling State without regard to the preferences or recommendations of Teva USA.

# Schedule D-I

# **Maximum Settlement Product Quantity**

St. t.	Exhibit D-1 Allocation	<u>Maximum</u> <u>Annual</u>	<u>Total</u> <u>Maximum</u>	
<u>State</u> Alabama	Percentages 1.9398529714%	Quantity	Quantity	<u>Total WAC Value</u> \$23,278,235.66
Alaska	0.2775222702%	18,623 2,664	186,226 26,642	\$3,330,267.24
American Samoa	0.0208128407%	2,004	1,998	\$249,754.09
Arizona	2.8876527444%	200	277,215	\$34,651,832.93
Arkansas	1.1331536145%	10,878	108,783	\$13,597,843.37
California	11.7946460861%	113,229	1,132,286	\$141,535,753.03
Colorado	2.0197920596%	113,229	1,132,280	\$24,237,504.72
Connecticut	1.5726901178%	15,098	193,900	\$18,872,281.41
Delaware	0.5373074251%	5,158	51,582	\$6,447,689.10
District of Columbia	0.2187714966%	2,100	21,002	\$2,625,257.96
Georgia	3.3892042020%	32,536	325,364	\$40,670,450.42
Guam	0.0583909225%	561	5,606	\$700,691.07
Hawaii	0.3946266154%	3,788	37,884	\$4,735,519.38
Idaho	0.5979384226%	5,740	57,402	\$7,175,261.07
Illinois	4.0433257336%	38,816	388,159	\$48,519,908.80
Indiana	2.6947430310%	25,870	258,695	\$32,336,916.37
Iowa	0.9018471346%	8,658	86,577	\$10,822,165.62
Kansas	0.9530870676%	9,150	91,496	\$11,437,044.81
Kentucky	2.4266429216%	23,296	232,958	\$29,119,715.06
Maine	0.6434183438%	6,177	61,768	\$7,721,020.13
Maryland	2.5655492811%	24,629	246,293	\$30,786,591.37
Massachusetts	2.8001102479%	26,881	268,811	\$33,601,322.97
Michigan	4.1353271673%	39,699	396,991	\$49,623,926.01
Minnesota	1.5768831621%	15,138	151,381	\$18,922,597.95
Mississippi	1.0483295400%	10,064	100,640	\$12,579,954.48
Missouri	2.4379633673%	23,404	234,044	\$29,255,560.41
Montana	0.3799177128%	3,647	36,472	\$4,559,012.55
N. Mariana Islands	0.0203068690%	195	1,949	\$243,682.43
Nebraska	0.5070720106%	4,868	48,679	\$6,084,864.13
Nevada	1.4608054311%	14,024	140,237	\$17,529,665.17
New Hampshire	0.7031751667%	6,750	67,505	\$8,438,102.00
New Jersey	3.3490028797%	32,150	321,504	\$40,188,034.56
New Mexico	0.9711484745%	9,323	93,230	\$11,653,781.69

New York	6.5522740824%	62,902	629,018	\$78,627,288.99
North Carolina	3.9508421618%	37,928	379,281	\$47,410,105.94
North Dakota	0.2066740057%	1,984	19,841	\$2,480,088.07
Ohio	5.2957897365%	50,840	508,396	\$63,549,476.84
Oklahoma	0.3711236081%	3,563	35,628	\$4,453,483.30
Oregon	1.6703354774%	16,035	160,352	\$20,044,025.73
Pennsylvania	5.5772341422%	53,541	535,414	\$66,926,809.71
Puerto Rico	0.8631853526%	8,287	82,866	\$10,358,224.23
South Carolina	1.8711051410%	17,963	179,626	\$22,453,261.69
South Dakota	0.2409305541%	2,313	23,129	\$2,891,166.65
Tennessee	3.2675757180%	31,369	313,687	\$39,210,908.62
Utah	1.3938458743%	13,381	133,809	\$16,726,150.49
Vermont	0.3093439854%	2,970	29,697	\$3,712,127.82
Virgin Islands	0.0383716780%	368	3,684	\$460,460.14
Virginia	2.7715922068%	26,607	266,073	\$33,259,106.48
Washington	2.8187420775%	27,060	270,599	\$33,824,904.93
Wisconsin	2.1372468586%	20,518	205,176	\$25,646,962.30
Wyoming	0.2027700082%	1,947	19,466	\$2,433,240.10
Total		960,000	9,600,000	\$1,200,000,000.00

### **Settlement Product Election Form**

State		
Attorney General		
Address:		
City, State, Zip:		
Phone:		
Email:		
Election Year	2023 2025 2027	2029 2031

As of the date the Settling State submits this Settlement Product Election Form, the Settling State identified above, acting through the undersigned Attorney General, or other state office, agency, officer or official designated by the Attorney General hereby elects to receive during each calendar year of the applicable Two-Year Term:

<u>%</u> of the Settling State's Maximum Annual Quantity as Settlement Product (Product Election Amount)

\_\_\_\_% of the Settling State's Maximum Annual Quantity converted to a cash value (Converted Quantity)

#### 100 % Total

The cash value of Settlement Product is equal to twenty percent (20%) of the WAC value of the Settling State's Converted Quantity. This Settlement Election Form shall be applicable to the Two-Year Term immediately following the Election Year, as specified in Section IX of the Agreement.

I have all necessary power and authorization to execute this Settlement Product Election Form on behalf of the Settling State.

Signature:	
Name:	
Title:	
Date:	

#### <u>Exhibit E</u> List of Opioid Remediation Uses

#### <u>Schedule A</u> Core Strategies

Settling States and Exhibit G Participants may choose from among the abatement strategies listed in Schedule B. However, priority may be given to the following core abatement strategies ("*Core Strategies*").<sup>1</sup>

#### A. <u>NALOXONE OR OTHER FDA-APPROVED DRUG TO</u> <u>REVERSE OPIOID OVERDOSES</u>

1. Expand training for first responders, schools, community support groups and families; and

2. Increase distribution to individuals who are uninsured or whose insurance does not cover the needed service.

#### B. <u>MEDICATION-ASSISTED TREATMENT ("MAT")</u> <u>DISTRIBUTION AND OTHER OPIOID-RELATED</u> <u>TREATMENT</u>

- 1. Increase distribution of MAT to individuals who are uninsured or whose insurance does not cover the needed service;
- 2. Provide education to school-based and youth-focused programs that discourage or prevent misuse;
- 3. Provide MAT education and awareness training to healthcare providers, EMTs, law enforcement, and other first responders; and
- 4. Provide treatment and recovery support services such as residential and inpatient treatment, intensive outpatient treatment, outpatient therapy or counseling, and recovery housing that allow or integrate medication and with other support services.



<sup>&</sup>lt;sup>1</sup> As used in this Schedule A, words like "expand," "fund," "provide" or the like shall not indicate a preference for new or existing programs.

#### C. <u>PREGNANT & POSTPARTUM WOMEN</u>

- 1. Expand Screening, Brief Intervention, and Referral to Treatment ("*SBIRT*") services to non-Medicaid eligible or uninsured pregnant women;
- 2. Expand comprehensive evidence-based treatment and recovery services, including MAT, for women with co-occurring Opioid Use Disorder ("*OUD*") and other Substance Use Disorder ("*SUD*")/Mental Health disorders for uninsured individuals for up to 12 months postpartum; and
- 3. Provide comprehensive wrap-around services to individuals with OUD, including housing, transportation, job placement/training, and childcare.

#### D. <u>EXPANDING TREATMENT FOR NEONATAL</u> <u>ABSTINENCE SYNDROME ("NAS")</u>

- 1. Expand comprehensive evidence-based and recovery support for NAS babies;
- 2. Expand services for better continuum of care with infantneed dyad; and
- 3. Expand long-term treatment and services for medical monitoring of NAS babies and their families.

#### E. <u>EXPANSION OF WARM HAND-OFF PROGRAMS AND</u> <u>RECOVERY SERVICES</u>

- 1. Expand services such as navigators and on-call teams to begin MAT in hospital emergency departments;
- 2. Expand warm hand-off services to transition to recovery services;
- 3. Broaden scope of recovery services to include co-occurring SUD or mental health conditions;
- 4. Provide comprehensive wrap-around services to individuals in recovery, including housing, transportation, job placement/training, and childcare; and
- 5. Hire additional social workers or other behavioral health workers to facilitate expansions above.



#### F. TREATMENT FOR INCARCERATED POPULATION

- 1. Provide evidence-based treatment and recovery support, including MAT for persons with OUD and co-occurring SUD/MH disorders within and transitioning out of the criminal justice system; and
- 2. Increase funding for jails to provide treatment to inmates with OUD.

# G. <u>PREVENTION PROGRAMS</u>

- 1. Funding for media campaigns to prevent opioid use (similar to the FDA's "Real Cost" campaign to prevent youth from misusing tobacco);
- 2. Funding for evidence-based prevention programs in schools;
- Funding for medical provider education and outreach regarding best prescribing practices for opioids consistent with CDC guidelines, including providers at hospitals (academic detailing);
- 4. Funding for community drug disposal programs; and
- 5. Funding and training for first responders to participate in prearrest diversion programs, post-overdose response teams, or similar strategies that connect at-risk individuals to behavioral health services and supports.

# H. EXPANDING SYRINGE SERVICE PROGRAMS

1. Provide comprehensive syringe services programs with more wrap-around services, including linkage to OUD treatment, access to sterile syringes and linkage to care and treatment of infectious diseases.

#### I. <u>EVIDENCE-BASED DATA COLLECTION AND</u> <u>RESEARCH ANALYZING THE EFFECTIVENESS OF THE</u> <u>ABATEMENT STRATEGIES WITHIN THE STATE</u>

#### Schedule B Approved Uses

Support treatment of Opioid Use Disorder (OUD) and any co-occurring Substance Use Disorder or Mental Health (SUD/MH) conditions through evidence-based or evidence-informed programs or strategies that may include, but are not limited to, the following:

# A. TREAT OPIOID USE DISORDER (OUD)

Support treatment of Opioid Use Disorder ("*OUD*") and any co-occurring Substance Use Disorder or Mental Health ("*SUD/MH*") conditions through evidence-based or evidence-informed programs or strategies that may include, but are not limited to, those that:<sup>2</sup>

- 1. Expand availability of treatment for OUD and any co-occurring SUD/MH conditions, including all forms of Medication-Assisted Treatment ("*MAT*") approved by the U.S. Food and Drug Administration.
- 2. Support and reimburse evidence-based services that adhere to the American Society of Addiction Medicine ("*ASAM*") continuum of care for OUD and any co-occurring SUD/MH conditions.
- 3. Expand telehealth to increase access to treatment for OUD and any co-occurring SUD/MH conditions, including MAT, as well as counseling, psychiatric support, and other treatment and recovery support services.
- 4. Improve oversight of Opioid Treatment Programs ("*OTPs*") to assure evidence-based or evidence-informed practices such as adequate methadone dosing and low threshold approaches to treatment.
- 5. Support mobile intervention, treatment, and recovery services, offered by qualified professionals and service providers, such as peer recovery coaches, for persons with OUD and any co-occurring SUD/MH conditions and for persons who have experienced an opioid overdose.
- 6. Provide treatment of trauma for individuals with OUD (*e.g.*, violence, sexual assault, human trafficking, or adverse childhood experiences) and family members (*e.g.*, surviving family members after an overdose or overdose fatality), and training of health care personnel to identify and address such trauma.

<sup>&</sup>lt;sup>2</sup> As used in this Schedule B, words like "expand," "fund," "provide" or the like shall not indicate a preference for new or existing programs.



- 7. Support evidence-based withdrawal management services for people with OUD and any co-occurring mental health conditions.
- 8. Provide training on MAT for health care providers, first responders, students, or other supporting professionals, such as peer recovery coaches or recovery outreach specialists, including telementoring to assist community-based providers in rural or underserved areas.
- 9. Support workforce development for addiction professionals who work with persons with OUD and any co-occurring SUD/MH conditions.
- 10. Offer fellowships for addiction medicine specialists for direct patient care, instructors, and clinical research for treatments.
- 11. Offer scholarships and supports for behavioral health practitioners or workers involved in addressing OUD and any co-occurring SUD/MH or mental health conditions, including, but not limited to, training, scholarships, fellowships, loan repayment programs, or other incentives for providers to work in rural or underserved areas.
- 12. Provide funding and training for clinicians to obtain a waiver under the federal Drug Addiction Treatment Act of 2000 ("*DATA 2000*") to prescribe MAT for OUD, and provide technical assistance and professional support to clinicians who have obtained a DATA 2000 waiver.
- 13. Disseminate web-based training curricula, such as the American Academy of Addiction Psychiatry's Provider Clinical Support Service–Opioids web-based training curriculum and motivational interviewing.
- 14. Develop and disseminate new curricula, such as the American Academy of Addiction Psychiatry's Provider Clinical Support Service for Medication–Assisted Treatment.

# B. SUPPORT PEOPLE IN TREATMENT AND RECOVERY

Support people in recovery from OUD and any co-occurring SUD/MH conditions through evidence-based or evidence-informed programs or strategies that may include, but are not limited to, the programs or strategies that:

- 1. Provide comprehensive wrap-around services to individuals with OUD and any cooccurring SUD/MH conditions, including housing, transportation, education, job placement, job training, or childcare.
- 2. Provide the full continuum of care of treatment and recovery services for OUD and any co-occurring SUD/MH conditions, including supportive housing, peer support services and counseling, community navigators, case management, and connections to community-based services.

- 3. Provide counseling, peer-support, recovery case management and residential treatment with access to medications for those who need it to persons with OUD and any co-occurring SUD/MH conditions.
- 4. Provide access to housing for people with OUD and any co-occurring SUD/MH conditions, including supportive housing, recovery housing, housing assistance programs, training for housing providers, or recovery housing programs that allow or integrate FDA-approved mediation with other support services.
- 5. Provide community support services, including social and legal services, to assist in deinstitutionalizing persons with OUD and any co-occurring SUD/MH conditions.
- 6. Support or expand peer-recovery centers, which may include support groups, social events, computer access, or other services for persons with OUD and any co-occurring SUD/MH conditions.
- 7. Provide or support transportation to treatment or recovery programs or services for persons with OUD and any co-occurring SUD/MH conditions.
- 8. Provide employment training or educational services for persons in treatment for or recovery from OUD and any co-occurring SUD/MH conditions.
- 9. Identify successful recovery programs such as physician, pilot, and college recovery programs, and provide support and technical assistance to increase the number and capacity of high-quality programs to help those in recovery.
- 10. Engage non-profits, faith-based communities, and community coalitions to support people in treatment and recovery and to support family members in their efforts to support the person with OUD in the family.
- 11. Provide training and development of procedures for government staff to appropriately interact and provide social and other services to individuals with or in recovery from OUD, including reducing stigma.
- 12. Support stigma reduction efforts regarding treatment and support for persons with OUD, including reducing the stigma on effective treatment.
- 13. Create or support culturally appropriate services and programs for persons with OUD and any co-occurring SUD/MH conditions, including new Americans.
- 14. Create and/or support recovery high schools.
- 15. Hire or train behavioral health workers to provide or expand any of the services or supports listed above.

### C. <u>CONNECT PEOPLE WHO NEED HELP TO THE HELP THEY NEED</u> (CONNECTIONS TO CARE)

Provide connections to care for people who have—or are at risk of developing—OUD and any co-occurring SUD/MH conditions through evidence-based or evidence-informed programs or strategies that may include, but are not limited to, those that:

- 1. Ensure that health care providers are screening for OUD and other risk factors and know how to appropriately counsel and treat (or refer if necessary) a patient for OUD treatment.
- 2. Fund SBIRT programs to reduce the transition from use to disorders, including SBIRT services to pregnant women who are uninsured or not eligible for Medicaid.
- 3. Provide training and long-term implementation of SBIRT in key systems (health, schools, colleges, criminal justice, and probation), with a focus on youth and young adults when transition from misuse to opioid disorder is common.
- 4. Purchase automated versions of SBIRT and support ongoing costs of the technology.
- 5. Expand services such as navigators and on-call teams to begin MAT in hospital emergency departments.
- 6. Provide training for emergency room personnel treating opioid overdose patients on post-discharge planning, including community referrals for MAT, recovery case management or support services.
- 7. Support hospital programs that transition persons with OUD and any co-occurring SUD/MH conditions, or persons who have experienced an opioid overdose, into clinically appropriate follow-up care through a bridge clinic or similar approach.
- 8. Support crisis stabilization centers that serve as an alternative to hospital emergency departments for persons with OUD and any co-occurring SUD/MH conditions or persons that have experienced an opioid overdose.
- 9. Support the work of Emergency Medical Systems, including peer support specialists, to connect individuals to treatment or other appropriate services following an opioid overdose or other opioid-related adverse event.
- 10. Provide funding for peer support specialists or recovery coaches in emergency departments, detox facilities, recovery centers, recovery housing, or similar settings; offer services, supports, or connections to care to persons with OUD and any cooccurring SUD/MH conditions or to persons who have experienced an opioid overdose.
- 11. Expand warm hand-off services to transition to recovery services.





- 12. Create or support school-based contacts that parents can engage with to seek immediate treatment services for their child; and support prevention, intervention, treatment, and recovery programs focused on young people.
- 13. Develop and support best practices on addressing OUD in the workplace.
- 14. Support assistance programs for health care providers with OUD.
- 15. Engage non-profits and the faith community as a system to support outreach for treatment.
- 16. Support centralized call centers that provide information and connections to appropriate services and supports for persons with OUD and any co-occurring SUD/MH conditions.

#### D. ADDRESS THE NEEDS OF CRIMINAL JUSTICE-INVOLVED PERSONS

Address the needs of persons with OUD and any co-occurring SUD/MH conditions who are involved in, are at risk of becoming involved in, or are transitioning out of the criminal justice system through evidence-based or evidence-informed programs or strategies that may include, but are not limited to, those that:

- 1. Support pre-arrest or pre-arraignment diversion and deflection strategies for persons with OUD and any co-occurring SUD/MH conditions, including established strategies such as:
  - 1. Self-referral strategies such as the Angel Programs or the Police Assisted Addiction Recovery Initiative ("*PAARI*");
  - 2. Active outreach strategies such as the Drug Abuse Response Team ("*DART*") model;
  - 3. "Naloxone Plus" strategies, which work to ensure that individuals who have received naloxone to reverse the effects of an overdose are then linked to treatment programs or other appropriate services;
  - 4. Officer prevention strategies, such as the Law Enforcement Assisted Diversion ("*LEAD*") model;
  - 5. Officer intervention strategies such as the Leon County, Florida Adult Civil Citation Network or the Chicago Westside Narcotics Diversion to Treatment Initiative; or
  - 6. Co-responder and/or alternative responder models to address OUD-related 911 calls with greater SUD expertise.



- 2. Support pre-trial services that connect individuals with OUD and any co-occurring SUD/MH conditions to evidence-informed treatment, including MAT, and related services.
- 3. Support treatment and recovery courts that provide evidence-based options for persons with OUD and any co-occurring SUD/MH conditions.
- 4. Provide evidence-informed treatment, including MAT, recovery support, harm reduction, or other appropriate services to individuals with OUD and any co-occurring SUD/MH conditions who are incarcerated in jail or prison.
- 5. Provide evidence-informed treatment, including MAT, recovery support, harm reduction, or other appropriate services to individuals with OUD and any co-occurring SUD/MH conditions who are leaving jail or prison or have recently left jail or prison, are on probation or parole, are under community corrections supervision, or are in re-entry programs or facilities.
- 6. Support critical time interventions ("*CTI*"), particularly for individuals living with dual-diagnosis OUD/serious mental illness, and services for individuals who face immediate risks and service needs and risks upon release from correctional settings.
- 7. Provide training on best practices for addressing the needs of criminal justiceinvolved persons with OUD and any co-occurring SUD/MH conditions to law enforcement, correctional, or judicial personnel or to providers of treatment, recovery, harm reduction, case management, or other services offered in connection with any of the strategies described in this section.

#### E. <u>ADDRESS THE NEEDS OF PREGNANT OR PARENTING WOMEN AND</u> <u>THEIR FAMILIES, INCLUDING BABIES WITH NEONATAL ABSTINENCE</u> <u>SYNDROME</u>

Address the needs of pregnant or parenting women with OUD and any co-occurring SUD/MH conditions, and the needs of their families, including babies with neonatal abstinence syndrome ("*NAS*"), through evidence-based or evidence-informed programs or strategies that may include, but are not limited to, those that:

- 1. Support evidence-based or evidence-informed treatment, including MAT, recovery services and supports, and prevention services for pregnant women—or women who could become pregnant—who have OUD and any co-occurring SUD/MH conditions, and other measures to educate and provide support to families affected by Neonatal Abstinence Syndrome.
- 2. Expand comprehensive evidence-based treatment and recovery services, including MAT, for uninsured women with OUD and any co-occurring SUD/MH conditions for up to 12 months postpartum.



- 3. Provide training for obstetricians or other healthcare personnel who work with pregnant women and their families regarding treatment of OUD and any co-occurring SUD/MH conditions.
- 4. Expand comprehensive evidence-based treatment and recovery support for NAS babies; expand services for better continuum of care with infant-need dyad; and expand long-term treatment and services for medical monitoring of NAS babies and their families.
- 5. Provide training to health care providers who work with pregnant or parenting women on best practices for compliance with federal requirements that children born with NAS get referred to appropriate services and receive a plan of safe care.
- 6. Provide child and family supports for parenting women with OUD and any cooccurring SUD/MH conditions.
- 7. Provide enhanced family support and child care services for parents with OUD and any co-occurring SUD/MH conditions.
- 8. Provide enhanced support for children and family members suffering trauma as a result of addiction in the family; and offer trauma-informed behavioral health treatment for adverse childhood events.
- 9. Offer home-based wrap-around services to persons with OUD and any co-occurring SUD/MH conditions, including, but not limited to, parent skills training.
- 10. Provide support for Children's Services—Fund additional positions and services, including supportive housing and other residential services, relating to children being removed from the home and/or placed in foster care due to custodial opioid use.

#### PART TWO: PREVENTION

### F. <u>PREVENT OVER-PRESCRIBING AND ENSURE APPROPRIATE</u> <u>PRESCRIBING AND DISPENSING OF OPIOIDS</u>

Support efforts to prevent over-prescribing and ensure appropriate prescribing and dispensing of opioids through evidence-based or evidence-informed programs or strategies that may include, but are not limited to, the following:

- 1. Funding medical provider education and outreach regarding best prescribing practices for opioids consistent with the Guidelines for Prescribing Opioids for Chronic Pain from the U.S. Centers for Disease Control and Prevention, including providers at hospitals (academic detailing).
- 2. Training for health care providers regarding safe and responsible opioid prescribing, dosing, and tapering patients off opioids.
- 3. Continuing Medical Education (CME) on appropriate prescribing of opioids.



- 4. Providing Support for non-opioid pain treatment alternatives, including training providers to offer or refer to multi-modal, evidence-informed treatment of pain.
- 5. Supporting enhancements or improvements to Prescription Drug Monitoring Programs ("*PDMPs*"), including, but not limited to, improvements that:
  - 1. Increase the number of prescribers using PDMPs;
  - 2. Improve point-of-care decision-making by increasing the quantity, quality, or format of data available to prescribers using PDMPs, by improving the interface that prescribers use to access PDMP data, or both; or
  - 3. Enable states to use PDMP data in support of surveillance or intervention strategies, including MAT referrals and follow-up for individuals identified within PDMP data as likely to experience OUD in a manner that complies with all relevant privacy and security laws and rules.
- 6. Ensuring PDMPs incorporate available overdose/naloxone deployment data, including the United States Department of Transportation's Emergency Medical Technician overdose database in a manner that complies with all relevant privacy and security laws and rules.
- 7. Increasing electronic prescribing to prevent diversion or forgery.
- 8. Educating dispensers on appropriate opioid dispensing.

#### G. PREVENT MISUSE OF OPIOIDS

Support efforts to discourage or prevent misuse of opioids through evidence-based or evidence-informed programs or strategies that may include, but are not limited to, the following:

- 1. Funding media campaigns to prevent opioid misuse.
- 2. Corrective advertising or affirmative public education campaigns based on evidence.
- 3. Public education relating to drug disposal.
- 4. Drug take-back disposal or destruction programs.
- 5. Funding community anti-drug coalitions that engage in drug prevention efforts.
- 6. Supporting community coalitions in implementing evidence-informed prevention, such as reduced social access and physical access, stigma reduction—including staffing, educational campaigns, support for people in treatment or recovery, or training of coalitions in evidence-informed implementation, including the Strategic Prevention Framework developed by the U.S. Substance Abuse and Mental Health Services Administration ("SAMHSA").



- 7. Engaging non-profits and faith-based communities as systems to support prevention.
- 8. Funding evidence-based prevention programs in schools or evidence-informed school and community education programs and campaigns for students, families, school employees, school athletic programs, parent-teacher and student associations, and others.
- 9. School-based or youth-focused programs or strategies that have demonstrated effectiveness in preventing drug misuse and seem likely to be effective in preventing the uptake and use of opioids.
- 10. Create or support community-based education or intervention services for families, youth, and adolescents at risk for OUD and any co-occurring SUD/MH conditions.
- 11. Support evidence-informed programs or curricula to address mental health needs of young people who may be at risk of misusing opioids or other drugs, including emotional modulation and resilience skills.
- 12. Support greater access to mental health services and supports for young people, including services and supports provided by school nurses, behavioral health workers or other school staff, to address mental health needs in young people that (when not properly addressed) increase the risk of opioid or another drug misuse.

#### H. PREVENT OVERDOSE DEATHS AND OTHER HARMS (HARM REDUCTION)

Support efforts to prevent or reduce overdose deaths or other opioid-related harms through evidence-based or evidence-informed programs or strategies that may include, but are not limited to, the following:

- 1. Increased availability and distribution of naloxone and other drugs that treat overdoses for first responders, overdose patients, individuals with OUD and their friends and family members, schools, community navigators and outreach workers, persons being released from jail or prison, or other members of the general public.
- 2. Public health entities providing free naloxone to anyone in the community.
- 3. Training and education regarding naloxone and other drugs that treat overdoses for first responders, overdose patients, patients taking opioids, families, schools, community support groups, and other members of the general public.
- 4. Enabling school nurses and other school staff to respond to opioid overdoses, and provide them with naloxone, training, and support.
- 5. Expanding, improving, or developing data tracking software and applications for overdoses/naloxone revivals.
- 6. Public education relating to emergency responses to overdoses.



- 7. Public education relating to immunity and Good Samaritan laws.
- 8. Educating first responders regarding the existence and operation of immunity and Good Samaritan laws.
- 9. Syringe service programs and other evidence-informed programs to reduce harms associated with intravenous drug use, including supplies, staffing, space, peer support services, referrals to treatment, fentanyl checking, connections to care, and the full range of harm reduction and treatment services provided by these programs.
- 10. Expanding access to testing and treatment for infectious diseases such as HIV and Hepatitis C resulting from intravenous opioid use.
- 11. Supporting mobile units that offer or provide referrals to harm reduction services, treatment, recovery supports, health care, or other appropriate services to persons that use opioids or persons with OUD and any co-occurring SUD/MH conditions.
- 12. Providing training in harm reduction strategies to health care providers, students, peer recovery coaches, recovery outreach specialists, or other professionals that provide care to persons who use opioids or persons with OUD and any co-occurring SUD/MH conditions.
- 13. Supporting screening for fentanyl in routine clinical toxicology testing.

PART THREE: OTHER STRATEGIES

#### I. FIRST RESPONDERS

In addition to items in section C, D and H relating to first responders, support the following:

- 1. Education of law enforcement or other first responders regarding appropriate practices and precautions when dealing with fentanyl or other drugs.
- 2. Provision of wellness and support services for first responders and others who experience secondary trauma associated with opioid-related emergency events.

# J. LEADERSHIP, PLANNING AND COORDINATION

Support efforts to provide leadership, planning, coordination, facilitations, training and technical assistance to abate the opioid epidemic through activities, programs, or strategies that may include, but are not limited to, the following:

1. Statewide, regional, local or community regional planning to identify root causes of addiction and overdose, goals for reducing harms related to the opioid epidemic, and areas and populations with the greatest needs for treatment intervention services, and



to support training and technical assistance and other strategies to abate the opioid epidemic described in this opioid abatement strategy list.

- 2. A dashboard to (a) share reports, recommendations, or plans to spend opioid settlement funds; (b) to show how opioid settlement funds have been spent; (c) to report program or strategy outcomes; or (d) to track, share or visualize key opioid- or health-related indicators and supports as identified through collaborative statewide, regional, local or community processes.
- 3. Invest in infrastructure or staffing at government or not-for-profit agencies to support collaborative, cross-system coordination with the purpose of preventing overprescribing, opioid misuse, or opioid overdoses, treating those with OUD and any co-occurring SUD/MH conditions, supporting them in treatment or recovery, connecting them to care, or implementing other strategies to abate the opioid epidemic described in this opioid abatement strategy list.
- 4. Provide resources to staff government oversight and management of opioid abatement programs.

# K. <u>TRAINING</u>

In addition to the training referred to throughout this document, support training to abate the opioid epidemic through activities, programs, or strategies that may include, but are not limited to, those that:

- 1. Provide funding for staff training or networking programs and services to improve the capability of government, community, and not-for-profit entities to abate the opioid crisis.
- 2. Support infrastructure and staffing for collaborative cross-system coordination to prevent opioid misuse, prevent overdoses, and treat those with OUD and any co-occurring SUD/MH conditions, or implement other strategies to abate the opioid epidemic described in this opioid abatement strategy list (*e.g.*, health care, primary care, pharmacies, PDMPs, etc.).

# L. <u>RESEARCH</u>

Support opioid abatement research that may include, but is not limited to, the following:

- 1. Monitoring, surveillance, data collection and evaluation of programs and strategies described in this opioid abatement strategy list.
- 2. Research non-opioid treatment of chronic pain.
- 3. Research on improved service delivery for modalities such as SBIRT that demonstrate promising but mixed results in populations vulnerable to opioid use disorders.



- 4. Research on novel harm reduction and prevention efforts such as the provision of fentanyl test strips.
- 5. Research on innovative supply-side enforcement efforts such as improved detection of mail-based delivery of synthetic opioids.
- 6. Expanded research on swift/certain/fair models to reduce and deter opioid misuse within criminal justice populations that build upon promising approaches used to address other substances (*e.g.*, Hawaii HOPE and Dakota 24/7).
- 7. Epidemiological surveillance of OUD-related behaviors in critical populations, including individuals entering the criminal justice system, including, but not limited to approaches modeled on the Arrestee Drug Abuse Monitoring ("ADAM") system.
- 8. Qualitative and quantitative research regarding public health risks and harm reduction opportunities within illicit drug markets, including surveys of market participants who sell or distribute illicit opioids.
- 9. Geospatial analysis of access barriers to MAT and their association with treatment engagement and treatment outcomes.

Alabama	1.5958653635%
Alaska	0.2283101787%
American Samoa	0.0171221696%
Arizona	2.3755949882%
Arkansas	0.9322152924%
California	9.9213830698%
Colorado	1.6616291219%
Connecticut	1.2938102647%
Delaware	0.4420285052%
District of Columbia	0.1799774824%
Florida	7.0259134409%
Georgia	2.7882080114%
Guam	0.0480366565%
Hawaii	0.3246488040%
Idaho	0.4919080117%
Illinois	3.3263363702%
Indiana	2.2168933059%
Iowa	0.7419256132%
Kansas	0.7840793410%
Kentucky	1.9963344879%
Louisiana	1.4650905059%
Maine	0.5293231313%
Maryland	2.1106090494%
Massachusetts	2.3035761083%
Michigan	3.4020234989%
Minnesota	1.2972597706%
Mississippi	0.8624327860%
Missouri	2.0056475170%
Montana	0.3125481816%
N. Mariana Islands	0.0167059202%
Nebraska	0.4171546352%
Nevada	1.2017657135%
New Hampshire	0.5784834777%
New Jersey	2.7551354545%
New Mexico	0.7989379794%
New York	5.3903813405%
North Carolina	3.2502525994%

<u>Exhibit F-1</u>
"State Global Allocation Percentages"



North Dakota	0.1700251989%
Ohio	4.3567051408%
Oklahoma	1.5322312508%
Oregon	1.3741405009%
Pennsylvania	4.5882419559%
Puerto Rico	0.7101195950%
Rhode Island	0.4465429178%
South Carolina	1.5393083548%
South Dakota	0.1982071487%
Tennessee	2.6881474977%
Texas	6.2932157196%
Utah	1.1466798699%
Vermont	0.2544890561%
Virgin Islands	0.0315673573%
Virginia	2.2801150757%
Washington	2.3189040182%
West Virginia	1.0567416533%
Wisconsin	1.7582560561%
Wyoming	0.1668134842%

# EXHIBIT A

Alabama	1.9398529714%
Alaska	0.2775222702%
American Samoa	0.0208128407%
Arizona	2.8876527444%
Arkansas	1.1331536145%
California	11.7946460861%
Colorado	2.0197920596%
Connecticut	1.5726901178%
Delaware	0.5373074251%
District of Columbia	0.2187714966%
Georgia	3.3892042020%
Guam	0.0583909225%
Hawaii	0.3946266154%
Idaho	0.5979384226%
Illinois	4.0433257336%
Indiana	2.6947430310%
Iowa	0.9018471346%
Kansas	0.9530870676%
Kentucky	2.4266429216%
Maine	0.6434183438%
Maryland	2.5655492811%
Massachusetts	2.8001102479%
Michigan	4.1353271673%
Minnesota	1.5768831621%
Mississippi	1.0483295400%
Missouri	2.4379633673%
Montana	0.3799177128%
N. Mariana Islands	0.0203068690%
Nebraska	0.5070720106%
Nevada	1.4608054311%
New Hampshire	0.7031751667%
New Jersey	3.3490028797%
New Mexico	0.9711484745%
New York	6.5522740824%
North Carolina	3.9508421618%
North Dakota	0.2066740057%
Ohio	5.2957897365%

### <u>Exhibit F-2</u> "State Allocation Percentages"



Oklahoma	0.3711236081%
Oregon	1.6703354774%
Pennsylvania	5.5772341422%
Puerto Rico	0.8631853526%
South Carolina	1.8711051410%
South Dakota	0.2409305541%
Tennessee	3.2675757180%
Utah	1.3938458743%
Vermont	0.3093439854%
Virgin Islands	0.0383716780%
Virginia	2.7715922068%
Washington	2.8187420775%
Wisconsin	2.1372468586%
Wyoming	0.2027700082%

# EXHIBIT A

#### EXHIBIT G

#### <u>Subdivisions Eligible to Receive Direct Allocations from the Subdivision Fund and Default</u> <u>Subdivision Fund Allocation Percentages</u>

The Subdivisions and Special Districts set forth on this Exhibit G are eligible to receive direct allocations from the Subdivision Fund, if such Subdivisions and Special Districts are otherwise eligible to receive such funds under this Agreement. By default, the Subdivisions and Special Districts set forth on this Exhibit G shall include all Subdivisions and Special Districts set forth on Exhibit G of the national opioid settlement agreement dated July 21, 2021 with Janssen Pharmaceuticals, Inc., et al., including all amendments up to the Preliminary Agreement Date of this Agreement. A State may elect to add any additional Subdivisions and Special Districts to this Exhibit G at any time prior to the Initial Participation Date.

Immediately upon the effectiveness of any State-Subdivision Agreement, Allocation Statute, Statutory Trust, or voluntary redistribution allowed by subsection VIII.E.3 (or upon the effectiveness of an amendment to any State-Subdivision Agreement, Allocation Statute, Statutory Trust, or voluntary redistribution allowed by subsection VIII.E.3) that addresses allocation from the Subdivision Fund, whether before or after the Initial Participation Date, this Exhibit G will automatically be amended to reflect the allocation from the Subdivision Fund pursuant to the State-Subdivision Agreement, Allocation Statute, Statutory Trust, or voluntary redistribution allowed by subsection VIII.E.3.

For the avoidance of doubt, inclusion on this Exhibit G shall not create any claim for any amount of the Settlement Fund, and no such amounts shall be allocated or distributed to any Subdivision or Special District included herein if such Subdivision or Special District does not otherwise meet all requirements to receive any such funds pursuant to the Agreement.

State ID	Qualifying Subdivision	Consolidated State Allocation
AL1	Abbeville City, Alabama	0.05373276788371%
AL2	Alabaster City, Alabama	0.50906155914420%
AL3	Albertville City, Alabama	0.30073173498551%
AL4	Alexander City, Alabama	0.31021586558805%
AL5	Anniston City, Alabama	0.80101152336447%
AL6	Arab City, Alabama	0.19249341507944%
AL7	Argo Town, Alabama	0.02394095067075%
AL8	Ashland Town, Alabama	0.03903714157458%
AL9	Ashville City, Alabama	0.01799180180480%
AL10	Athens City, Alabama	0.34982234331958%
AL11	Attalla City, Alabama	0.16452490218524%
AL12	Auburn City, Alabama	0.49379760320342%
AL13	Autauga County, Alabama	0.25196509791885%
AL14	Baldwin County, Alabama	1.47023732753838%
AL15	Barbour County, Alabama	0.07277031699064%
AL235	Bay Minette City, Alabama	0.12614031368064%
AL16	Berry Town, Alabama	0.02060389726110%
AL17	Bessemer City, Alabama	0.58643322270761%
AL18	Bibb County, Alabama	0.32904730429155%
AL19	Birmingham City, Alabama	4.18442675390468%
AL20	Blount County, Alabama	0.74378299576171%
AL21	Boaz City, Alabama	0.16593254403002%
AL22	Brent City, Alabama	0.06233303941215%
AL236	Brewton City, Alabama	0.22130588319049%
AL23	Bridgeport City, Alabama	0.00151300231408%
AL24	Brookwood Town, Alabama	0.00696629136887%
AL25	Brundidge City, Alabama	0.01089862331296%
AL26	Bullock County, Alabama	0.06418709145492%
AL27	Butler County, Alabama	0.05373624201937%
AL28	Butler Town, Alabama	0.08203304449913%
AL29	Calera City, Alabama	0.24319709382201%
AL30	Calhoun County, Alabama	0.73004532177506%
AL31	Camp Hill Town, Alabama	0.00607441256105%
AL32	Carbon Hill City, Alabama	0.09325758719295%
AL33	Cedar Bluff Town, Alabama	0.05726177540570%
AL34	Center Point City, Alabama	0.01073160505284%
AL35	Centre City, Alabama	0.14450358825257%
AL36	Centreville City, Alabama	0.02291656767950%
AL37	Chambers County, Alabama	0.42645541213545%
AL39	Cherokee County, Alabama	0.30474566041478%
AL40	Cherokee Town, Alabama	0.00837480986470%
AL41	Chickasaw City, Alabama	0.08065098787772%
AL237	Childersburg City, Alabama	0.09673766459870%
AL42	Chilton County, Alabama	0.65834253848868%
AL43	Choctaw County, Alabama	0.12575403525127%
AL44	Clanton City, Alabama	0.16879497206515%
AL45	Clarke County, Alabama	0.24012462668797%
AL46	Clay County, Alabama	0.16558350703617%
AL47	Cleburne County, Alabama	0.20515352257755%
	-	



State ID	Qualifying Subdivision	Consolidated State Allocation
AL48	Cleveland Town, Alabama	0.01274799988344%
AL49	Coffee County, Alabama	0.31178909707642%
AL50	Colbert County, Alabama	0.31838531182613%
AL238	Columbiana City, Alabama	0.05006719760858%
AL51	Conecuh County, Alabama	0.15445396734178%
AL52	Coosa County, Alabama	0.12178647492221%
AL53	Cordova City, Alabama	0.09563175305939%
AL54	Covington County, Alabama	0.45692575726444%
AL55	Crenshaw County, Alabama	0.14376470128801%
AL56	Cullman City, Alabama	0.53795721169973%
AL57	Cullman County, Alabama	0.89679454743357%
AL58	Dadeville City, Alabama	0.02418310117309%
AL59	Dale County, Alabama	0.24320907471975%
AL60	Daleville City, Alabama	0.07752611649176%
AL61	Dallas County, Alabama	0.20683597829357%
AL62	Daphne City, Alabama	0.32129647516618%
AL63	Dauphin Island Town, Alabama	0.04612275489251%
AL64	De Kalb County, Alabama	0.40059258260517%
AL65	Decatur City, Alabama	1.88368966680214%
AL66	Demopolis City, Alabama	0.14633737991542%
AL67	Dora City, Alabama	0.09240281994643%
AL68	Dothan City, Alabama	1.09030734534639%
AL69	Double Springs Town, Alabama	0.08025220905367%
AL70	Douglas Town, Alabama	0.00097275798472%
AL239	East Brewton City, Alabama	0.02656781932074%
AL71	Elmore County, Alabama	0.55644997087924%
AL72	Enterprise City, Alabama	0.33245406769430%
AL73	Escambia County, Alabama	0.65163401499834%
AL74	Etowah County, Alabama	1.02826912043695%
AL75	Eufaula City, Alabama	0.21259346526420%
AL76	Evergreen City, Alabama	0.04145059439568%
AL77	Fairfield City, Alabama	0.11699106378085%
AL78	Fairhope City, Alabama	0.22328055592462%
AL79	Faunsdale Town, Alabama	0.00027565805375%
AL80	Fayette City, Alabama	0.07882554063416%
AL81	Fayette County, Alabama	0.13876915395782%
AL82	Florence City, Alabama	0.89173419286246%
AL83	Foley City, Alabama	0.34393082614331%
AL84	Fort Deposit Town, Alabama	0.00516071488254%
AL85	Fort Payne City, Alabama	0.58210250156216%
AL86	Franklin County, Alabama	0.28807497174883%
AL87	Fultondale City, Alabama	0.09530547652440%
AL88	Gadsden City, Alabama	0.83652189774753%
AL90	Geneva City, Alabama	0.06639031036577%
AL91	Geneva County, Alabama	0.22068995465343%
AL92	Georgiana Town, Alabama	0.01833389052733%
AL93	Geraldine Town, Alabama	0.01101187364176%
AL94	Gilbertown, Alabama	0.00201561558522%
AL95	Grant Town, Alabama	0.01702349201247%



State ID	Qualifying Subdivision	Consolidated State Allocation
AL96	Graysville City, Alabama	0.03683772148497%
AL97	Greene County, Alabama	0.07053609060731%
AL98	Greensboro City, Alabama	0.02495617752877%
AL99	Greenville City, Alabama	0.17114173446901%
AL100	Guin City, Alabama	0.02535375501618%
AL101	Gulf Shores City, Alabama	0.48785192847313%
AL102	Guntersville City, Alabama	0.25418471345127%
AL103	Gurley Town, Alabama	0.00751669835675%
AL104	Hale County, Alabama	0.13189455379552%
AL105	Haleyville City, Alabama	0.14259976191105%
AL106	Hamilton City, Alabama	0.09032285168011%
AL107	Hammondville Town, Alabama	0.00490310934680%
AL108	Hartselle City, Alabama	0.06358502699195%
AL109	Headland City, Alabama	0.06278880055472%
AL110	Helena City, Alabama	0.13940462856652%
AL111	Henagar City, Alabama	0.03432173295908%
AL112	Henry County, Alabama	0.08134656178648%
AL113	Homewood City, Alabama	0.40003759755067%
AL114	Hoover City, Alabama	1.41830120728766%
AL115	Houston County, Alabama	0.55870611353893%
AL116	Hueytown City, Alabama	0.19444760015375%
AL117	Huntsville City, Alabama	3.18917672789720%
AL118	Irondale City, Alabama	0.17364096921920%
AL119	Jackson County, Alabama	0.15808077015917%
AL120	Jacksonville City, Alabama	0.25009708439633%
AL121	Jasper City, Alabama	1.40982301753567%
AL122	Jefferson County, Alabama	5.50780373047089%
AL123	Killen Town, Alabama	0.01833161772830%
AL124	Lamar County, Alabama	0.16280419850840%
AL125	Lanett City, Alabama	0.12800105424627%
AL126	Lauderdale County, Alabama	0.47859088932963%
AL127	Lawrence County, Alabama	0.45357831391636%
AL129	Leeds City, Alabama	0.14992359703585%
AL130	Leesburg Town, Alabama	0.01918722915732%
AL131	Leighton Town, Alabama	0.00564699646923%
AL132	Level Plains Town, Alabama	0.00350595484612%
AL133	Limestone County, Alabama	0.58188759217962%
AL134	Lincoln City, Alabama	0.18466222627409%
AL135	Linden City, Alabama	0.01718012033418%
AL136	Locust Fork Town, Alabama	0.00390814286871%
AL137	Louisville Town, Alabama	0.00463180207977%
AL138	Lowndes County, Alabama	0.06941452922326%
AL240	Loxley Town, Alabama	0.04113340905681%
AL139	Luverne City, Alabama	0.01532252921863%
AL140	Macon County, Alabama	0.13647706860490%
AL141	Madison City, Alabama	0.47088048355844%
AL142	Madison County, Alabama	1.31238390221929%
AL143	Marengo County, Alabama	0.04980089049941%
AL144	Marion City, Alabama	0.02355243191090%



State ID	Qualifying Subdivision	Consolidated State Allocation
AL145	Marion County, Alabama	0.22296850061784%
AL146	Marshall County, Alabama	0.74162828487587%
AL147	McKenzie Town, Alabama	0.00440552870209%
AL148	Midfield City, Alabama	0.00038923306812%
AL149	Millbrook City, Alabama	0.24754158163587%
AL150	Mobile City, Alabama	3.22757190115156%
AL151	Mobile County, Alabama	2.76021701591658%
AL152	Monroe County, Alabama	0.18825776187055%
AL153	Monroeville City, Alabama	0.10619523592115%
AL154	Montgomery City, Alabama	1.77726471583620%
AL155	Montgomery County, Alabama	0.98033322388421%
AL156	Moody City, Alabama	0.03620711715990%
AL157	Morgan County, Alabama	0.31373818458719%
AL158	Moulton City, Alabama	0.13546080275305%
AL159	Mountain Brook City, Alabama	0.35653362663731%
AL160	Munford Town, Alabama	0.02417891272917%
AL161	Muscle Shoals City, Alabama	0.26828019094231%
AL162	Nauvoo Town, Alabama	0.01870510354600%
AL163	New Hope City, Alabama	0.01307908176496%
AL164	Northport City, Alabama	0.42416628142128%
AL165	Oakman Town, Alabama	0.04189836827309%
AL166	Oneonta City, Alabama	0.27040610221760%
AL167	Opelika City, Alabama	0.53658372677752%
AL168	Opp City, Alabama	0.09265286030826%
AL169	Orange Beach City, Alabama	0.29416707967375%
AL170	Oxford City, Alabama	0.35237875519965%
AL171	Ozark City, Alabama	0.29499421617778%
AL172	Parrish Town, Alabama	0.11686245582433%
AL173	Pelham City, Alabama	0.68738196181712%
AL174	Pell City, Alabama	0.44443071991301%
AL175	Perry County, Alabama	0.05087894401632%
AL176	Phenix City, Alabama	0.62594382078864%
AL177	Pickens County, Alabama	0.28661898422184%
AL178	Piedmont City, Alabama	0.14348703018370%
AL179	Pike County, Alabama	0.02971580831969%
AL181	Pleasant Grove City, Alabama	0.05168400190121%
AL182	Powell Town, Alabama	0.00530497268382%
AL183	Prattville City, Alabama	0.60331346344410%
AL184	Priceville Town, Alabama	0.01217687795583%
AL185	Prichard City, Alabama	0.11003827933194%
AL186	Ragland Town, Alabama	0.01519801230036%
AL187	Rainbow City, Alabama	0.13460113275434%
AL188	Rainsville City, Alabama	0.18816655769234%
AL189	Randolph County, Alabama	0.17748105799125%
AL190	Red Bay City, Alabama	0.06274639661854%
AL241	Roanoke City, Alabama	0.10908084650639%
AL191	Robertsdale City, Alabama	0.08564458709446%
AL192	Rockford Town, Alabama	0.00588596505293%
AL193	Russell County, Alabama	0.17037596353878%



State ID	Qualifying Subdivision	Consolidated State Allocation
AL194	Russellville City, Alabama	0.31690084937415%
AL195	Saraland City, Alabama	0.24847953332688%
AL196	Satsuma City, Alabama	0.06260301546832%
AL197	Scottsboro City, Alabama	0.66355520306333%
AL198	Selma City, Alabama	0.26395099581907%
AL271	Semmes City, Alabama	0.04200467033057%
AL199	Sheffield City, Alabama	0.16093939937308%
AL200	Shelby County, Alabama	1.63752907032528%
AL201	Sipsey Town, Alabama	0.03758758282199%
AL202	Slocomb City, Alabama	0.04424009805052%
AL203	Spanish Fort City, Alabama	0.02939683721014%
AL204	Springville City, Alabama	0.05781214992503%
AL205	St Clair County, Alabama	1.03787114437202%
AL206	Sumiton City, Alabama	0.23258714845438%
AL242	Summerdale Town, Alabama	0.02450324115071%
AL207	Sumter County, Alabama	0.11813782076557%
AL208	Sweet Water Town, Alabama	0.00030000947192%
AL209	Sylacauga City, Alabama	0.23084021018303%
AL209	Talladega City, Alabama	0.22820288665750%
AL210	Talladega County, Alabama	0.51585677368324%
AL212	Tallapoosa County, Alabama	0.19470098477700%
AL212	Tarrant City, Alabama	0.09199699544540%
AL213	Thomasville City, Alabama	0.08852500271049%
AL215	Troy City, Alabama	0.32823721378024%
AL215 AL216	Trussville City, Alabama	0.24448154995938%
AL210 AL217	Tuscaloosa City, Alabama	1.95122494838196%
AL217 AL218	Tuscaloosa County, Alabama	1.01248511560961%
AL210	Tuscumbia City, Alabama	0.08432211027618%
AL220	Tuskegee City, Alabama	0.09179124219610%
AL220 AL221	Union Springs City, Alabama	0.04230906305776%
AL222	Uniontown, Alabama	0.01814515080219%
AL222 AL223	Vance Town, Alabama	0.00962932999198%
AL223 AL224		0.03170902060019%
AL224 AL225	Vernon City, Alabama Vestavia Hills City, Alabama	0.30835957321481%
AL225 AL226	Walker County, Alabama	1.46359656592768%
	•	
AL227	Washington County, Alabama	0.16134379525758%
AL228	Weaver City, Alabama West Pleater Town, Alabama	0.04227639968885% 0.04044773805810%
AL229	West Blocton Town, Alabama	
AL243	Wetumpka City, Alabama	0.16601095559654%
AL230	Wilcox County, Alabama	0.08791066513276%
AL231	Winfield City, Alabama	0.19023873350485%
AL233	Woodville Town, Alabama	0.00046128079736%
AL234 AL243	Yellow Bluff Town, Alabama Attentus Mouton, LLC d/b/a	0.00293074188026%
	Lawrence Medical Center (Lawrence County Health Care Authority), Alabama	0.14143420563150%



State ID	Qualifying Subdivision	Consolidated State Allocation
AL244	Bibb County Healthcare Authority d/b/a Bibb Medical Center, Alabama	0.52488215603592%
AL245	Cullman Regional Medical Center, Inc. (Healthcare Authority of Cullman County), Alabama	0.43745923357493%
AL246	Dale County Healthcare Authority d/b/a Dale Medical Center, Alabama	0.29945201925755%
AL247	DCH Health Care Authority (Tuscaloosa) d/b/a DCH Regional Medical Center and Northport Medical Center, Alabama	2.03896534839883%
AL248	Decatur Morgan Hospital-Parkway (Health Care Authority of the City of Huntsville), Alabama	0.39470005890361%
AL249	Escambia County Health Care Authority d/b/a D.W. McMillan Memorial Hospital and Atmore Community Hospital, Alabama	0.15477293845133%
AL250	Geneva County Health Care Authority d/b/a Wiregrass Medical Center, Alabama	0.48787124726488%
AL251	Greene County Health System, Alabama	0.30954587690265%
AL252	Health Care Authority of Clarke County d/b/a Grove Hill Memorial Hospital, Alabama	0.100938868666801%
AL253	Health Care Authority of the City of Huntsville d/b/a Huntsville Hospital, Alabama	3.03261217443931%
AL254	Healthcare Authority for Baptist Health, an affiliate of UAB Health System d/b/a Baptist Medical Center East (Montgomery), Alabama	0.61909178627386%
AL255	Healthcare Authority for Baptist Health, an affiliate of UAB Health System d/b/a Baptist Medical Center South (Montgomery), Alabama	1.30211153244469%
AL256	Healthcare Authority for Baptist Health, an affiliate of UAB Health System d/b/a Prattville Baptist Hospital, Alabama	0.18505460879230%

State ID	Qualifying Subdivision	Consolidated State Allocation
AL257	HH Health System-Athens Limestone, LLC d/b/a Athens Limestone Hospital (Healthcare Authority of the City of Huntsville), Alabama	0.21708503564384%
AL258	HH Health System-Morgan, LLC d/b/a Decatur Morgan Hospital Decatur, Alabama	1.08542517821921%
AL259	HH Health Systems-Shoals LLC d/b/a Hellen Keller Hospital (Healthcare Authority of the City of Huntsville), Alabama	0.56573675758889%
AL260	HH Health Systems-Shoals, LLC d/b/a Red Bay Hospital (Healthcare Authority of the City of Huntsville), Alabama	0.08222918705539%
AL261	Jackson County Healthcare Authority, Alabama	0.31247087184822%
AL262	Jefferson County Board of Health, Alabama	3.08543617986526%
AL263	Lakeland Community Hospital HCA Winston County, Alabama	0.19514849890595%
AL264	Marshall County Health Care Authority, Alabama	0.29602506041199%
AL265	Marshall County Health Care Authority, Alabama	0.64138762006979%
AL266	Medical West Hospital Authority (UAB), Alabama	0.83442806540712%
AL267	Mobile County Board of Health, Alabama	1.93445993855628%
AL268	Monroe County Health Care Authority d/b/a Monroe County Hospital, Alabama	0.16486682856498%
AL269	Sylacauga Health Care Authority d/b/a Coosa Valley Medical Center, Alabama	0.47777735715122%
AL270	Tombigbee Health Care Authority d/b/a Brian W. Whitfield Memorial Hospital, Alabama	0.20524238901961%

State ID	Qualifying Subdivision	Consolidated State Allocation
AK1	Anchorage Municipality, Alaska	47.657800000%
AK2	Fairbanks City, Alaska	5.122600000%
AK3	Fairbanks North Star Borough, Alaska	10.9627000000%
AK4	Juneau City and Borough, Alaska	5.2324000000%
AK5	Kenai Peninsula Borough, Alaska	9.4922000000%
AK6	Ketchikan Gateway Borough, Alaska	2.2406000000%
AK7	Kodiak Island Borough, Alaska	2.1839000000%
AK8	Matanuska-Susitna Borough, Alaska	15.4726000000%
AK9	Wasilla City, Alaska	1.6351000000%



State ID	Qualifying Subdivision	Consolidated State Allocation
AZ1	Apache County, Arizona	0.3907470000%
AZ2	Apache Junction City, Arizona	0.2201340000%
AZ3	Avondale City, Arizona	0.5677140000%
AZ4	Benson City, Arizona	0.0652960000%
AZ5	Bisbee City, Arizona	0.0643685000%
AZ6	Buckeye City, Arizona	0.2664780000%
AZ7	Bullhead City, Arizona	0.6416380000%
AZ8	Camp Verde Town, Arizona	0.0416227000%
AZ9	Carefree Town, Arizona	0.0231720000%
AZ10	Casa Grande City, Arizona	0.2125144000%
AZ11	Cave Creek Town, Arizona	0.0347580000%
AZ12	Chandler City, Arizona	1.6567980000%
AZ13	Chino Valley Town, Arizona	0.0291788000%
AZ14	Clarkdale Town, Arizona	0.0308952000%
AZ15	Clifton Town, Arizona	0.0102870000%
AZ16	Cochise County, Arizona	1.1773685000%
AZ17	Coconino County, Arizona	1.2011808000%
AZ18	Colorado City Town, Arizona	0.0298778000%
AZ19	Coolidge City, Arizona	0.0644448000%
AZ20	Cottonwood City, Arizona	0.2098299000%
AZ21	Dewey-Humboldt Town, Arizona	0.0660814000%
AZ22	Douglas City, Arizona	0.1565620000%
AZ23	Duncan Town, Arizona	0.0002520000%
AZ24	Eagar Town, Arizona	0.1425540000%
AZ25	El Mirage City, Arizona	0.2259270000%
AZ26	Eloy City, Arizona	1.3418328000%
AZ27	Flagstaff City, Arizona	0.3114360000%
AZ28	Florence Town, Arizona	0.0456484000%
AZ29	Fountain Hills Town, Arizona	0.0984810000%
AZ30	Fredonia Town, Arizona	0.0052328000%
AZ31	Gila Bend Town, Arizona	0.0173790000%
AZ32	Gila County, Arizona	0.7780446000%
AZ33	Gilbert Town, Arizona	0.9906030000%
AZ34	Glendale City, Arizona	1.5235590000%
AZ35	Globe City, Arizona	0.1168266000%
AZ36	Goodyear City, Arizona	0.4402680000%
AZ37	Graham County, Arizona	0.4476494000%
AZ38	Greenlee County, Arizona	0.0794610000%
AZ39	Guadalupe Town, Arizona	0.000000000%
AZ40	Hayden Town, Arizona	0.0263802000%
AZ40 AZ41	Holbrook City, Arizona	0.0575625000%
AZ41 AZ42	Huachuca City Town, Arizona	0.0168805000%
AZ43	Jerome Town, Arizona	0.0012873000%
AZ43	Kearny Town, Arizona	0.0107408000%
AZ44 AZ45	Kingman City, Arizona	0.4853918000%
AZ45 AZ46	La Paz County, Arizona	0.2670171000%
AZ40 AZ47	La Faz County, Arizona Lake Havasu City, Arizona	0.6793526000%
AZ47 AZ48	Litchfield Park City, Arizona	0.0231720000%
AZ48 AZ49	Mammoth Town, Arizona	0.0061376000%
AL47	Manniour rown, Arizona	0.00013/0000%



State ID	Qualifying Subdivision	Consolidated State Allocation
AZ50	Marana Town, Arizona	0.3841282000%
AZ51	Maricopa City, Arizona	0.1047228000%
AZ52	Maricopa County, Arizona	29.8513290000%
AZ53	Mesa City, Arizona	3.5105580000%
AZ54	Miami Town, Arizona	0.0309482000%
AZ55	Mohave County, Arizona	3.0617398000%
AZ56	Navajo County, Arizona	1.0789515000%
AZ57	Nogales City, Arizona	0.0834350000%
AZ58	Oro Valley Town, Arizona	0.3207284000%
AZ59	Page City, Arizona	0.0575608000%
AZ60	Paradise Valley Town, Arizona	0.1969620000%
AZ61	Parker Town, Arizona	0.0156219000%
AZ62	Patagonia Town, Arizona	0.0024790000%
AZ63	Payson Town, Arizona	0.1846614000%
AZ64	Peoria City, Arizona	0.8747430000%
AZ65	Phoenix City, Arizona	12.3275040000%
AZ66	Pima County, Arizona	13.4612693000%
AZ67	Pima Town, Arizona	0.0159618000%
AZ68	Pinal County, Arizona	2.0334636000%
AZ69	Pinetop-Lakeside Town, Arizona	0.0729125000%
AZ70	Prescott City, Arizona	0.5917289000%
AZ71	Prescott Valley Town, Arizona	0.3471419000%
AZ72	Quartzsite Town, Arizona	0.0183911000%
AZ73	Queen Creek Town, Arizona	0.0637230000%
AZ74	Safford City, Arizona	0.1929077000%
AZ75	Sahuarita Town, Arizona	0.1510407000%
AZ76	San Luis City, Arizona	0.0963840000%
AZ77	Santa Cruz County, Arizona	0.2840860000%
AZ78	Scottsdale City, Arizona	2.3114070000%
AZ79	Sedona City, Arizona	0.0690392000%
AZ80	Show Low City, Arizona	0.1441365000%
AZ81	Sierra Vista City, Arizona	0.3084865000%
AZ82	Snowflake Town, Arizona	0.0451290000%
AZ83	Somerton City, Arizona	0.0449792000%
AZ84	South Tucson City, Arizona	0.0578057000%
AZ85	Springerville Town, Arizona	0.0740370000%
AZ86	St. Johns City, Arizona	0.0826620000%
AZ87	Star Valley Town, Arizona	0.0039970000%
AZ88	Superior Town, Arizona	0.0168784000%
AZ89	Surprise City, Arizona	0.5677140000%
AZ90	Taylor Town, Arizona	0.0411380000%
AZ91	Tempe City, Arizona	1.8943110000%
AZ92	Thatcher Town, Arizona	0.0624092000%
AZ93	Tolleson City, Arizona	0.1564110000%
AZ94	Tombstone City, Arizona	0.0215180000%
AZ95	Tucson City, Arizona	4.2720277000%
AZ95	Tusayan Town, Arizona	0.0113096000%
AZ90	Wellton Town, Arizona	0.0122488000%
AZ97 AZ98	Wickenburg Town, Arizona	0.0579300000%
AL70	Wiekenburg Town, AllZolla	0.057550000070



State ID	Qualifying Subdivision	Consolidated State Allocation
AZ99	Willcox City, Arizona	0.0443345000%
AZ100	Williams City, Arizona	0.0324096000%
AZ101	Winkelman Town, Arizona	0.0011420000%
AZ102	Winslow City, Arizona	0.0950165000%
AZ103	Yavapai County, Arizona	2.9740921000%
AZ104	Youngtown, Arizona	0.0289650000%
AZ105	Yuma City, Arizona	0.5285056000%
AZ106	Yuma County, Arizona	1.3258824000%



State ID	Qualifying Subdivision	Consolidated State Allocation
AR1	Adona City, Arkansas	0.0020790506%
AR2	Alexander City, Arkansas	0.0103476018%
AR3	Alicia Town, Arkansas	0.0002309579%
AR4	Allport Town, Arkansas	0.0026587350%
AR5	Alma City, Arkansas	0.1875236673%
AR6	Almyra Town, Arkansas	0.0010881066%
AR7	Alpena Town, Arkansas	0.0141319347%
AR8	Altheimer City, Arkansas	0.0071081808%
AR9	Altus City, Arkansas	0.0161149675%
AR10	Amagon Town, Arkansas	0.0016587759%
AR11	Amity City, Arkansas	0.0105947297%
AR12	Anthonyville Town, Arkansas	0.0010978372%
AR13	Antoine Town, Arkansas	0.0010576270%
AR14	Arkadelphia City, Arkansas	0.2710593166%
AR15	Arkansas City, Arkansas	0.0026365550%
AR16	Arkansas County, Arkansas	0.2272004928%
AR17	Ash Flat City, Arkansas	0.0560964456%
AR18	Ashdown City, Arkansas	0.0210645360%
AR19	Ashley County, Arkansas	0.3024558569%
AR20	Atkins City, Arkansas	0.0507540769%
AR21	Aubrey Town, Arkansas	0.0021166850%
AR22	Augusta City, Arkansas	0.0134645321%
AR23	Austin City, Arkansas	0.0201747613%
AR24	Avoca Town, Arkansas	0.0030227727%
AR25	Bald Knob City, Arkansas	0.1048227005%
AR26	Banks Town, Arkansas	0.0006822846%
AR27	Barling City, Arkansas	0.1588678563%
AR28	Bassett Town, Arkansas	0.0011499243%
AR29	Batesville City, Arkansas	0.1318965785%
AR30	Bauxite Town, Arkansas	0.0049816222%
AR31	Baxter County, Arkansas	0.8690235470%
AR32	Bay City, Arkansas	0.0250493472%
AR32 AR33	Bearden City, Arkansas	0.0161101022%
AR33 AR34	Beaver Town, Arkansas	0.0051365958%
AR35	Beebe City, Arkansas	0.2412092213%
AR35 AR36	Beedeville Town, Arkansas	0.0018030172%
AR30 AR37	Bella Vista City, Arkansas	0.5136648745%
AR37 AR38	Bellefonte Town, Arkansas	0.0008435545%
AR38 AR39		0.0050880860%
	Belleville City, Arkansas	0.0012499489%
AR40	Ben Lomond Town, Arkansas	
AR41	Benton City, Arkansas	1.3762616667%
AR42	Benton County, Arkansas	1.9493524156%
AR43	Bentonville City, Arkansas	1.3212148347%
AR44	Bergman Town, Arkansas	0.0080191338%
AR45	Berryville City, Arkansas	0.1767673815%
AR47	Big Flat Town, Arkansas	0.0005552148%
AR48	Bigelow Town, Arkansas	0.0028351731%
AR49	Biggers Town, Arkansas	0.0002571446%
AR50	Birdsong Town, Arkansas	0.0001210597%



State ID	Qualifying Subdivision	Consolidated State Allocation
AR51	Black Oak Town, Arkansas	0.0003079439%
AR52	Black Rock City, Arkansas	0.0020552966%
AR53	Black Springs Town, Arkansas	0.0007714338%
AR54	Blevins City, Arkansas	0.0042289340%
AR55	Blue Eye Town, Arkansas	0.0007084713%
AR56	Blue Mountain Town, Arkansas	0.0023457827%
AR57	Bluff City Town, Arkansas	0.0001956131%
AR58	Blytheville City, Arkansas	0.3444881956%
AR59	Bodcaw Town, Arkansas	0.0004892473%
AR60	Bonanza City, Arkansas	0.0271534397%
AR61	Bono City, Arkansas	0.0166311169%
AR62	Boone County, Arkansas	0.6844345049%
AR63	Booneville City, Arkansas	0.2395670446%
AR64	Bradford City, Arkansas	0.0196136795%
AR65	Bradley City, Arkansas	0.0127167093%
AR66	Bradley County, Arkansas	0.0903557767%
AR67	Branch City, Arkansas	0.0001595527%
AR68	Briarcliff City, Arkansas	0.0001841653%
AR69	Brinkley City, Arkansas	0.0788794288%
AR70	Brookland City, Arkansas	0.0336729211%
AR71	Bryant City, Arkansas	1.0536173112%
AR72	Buckner City, Arkansas	0.0065180504%
AR72 AR73	Bull Shoals City, Arkansas	0.0692543217%
AR74	Burdette Town, Arkansas	0.0001210597%
AR75	Cabot City, Arkansas	0.9626014299%
AR75 AR76	Caddo Valley Town, Arkansas	0.0447599031%
AR70 AR77	Caldwell Town, Arkansas	0.0042239256%
AR78	Cale Town, Arkansas	0.0007827384%
AR78	Calhoun County, Arkansas	0.1397959405%
AR80	Calico Rock City, Arkansas	0.0024459503%
AR81	Calion City, Arkansas	0.0029361993%
AR81 AR82	Camben City, Arkansas	0.4098542963%
AR82 AR83		0.0112054660%
AR85 AR84	Cammack Village City, Arkansas Campbell Station City, Arkansas	0.0043090681%
AR84 AR85		0.0225855098%
AR85 AR86	Caraway City, Arkansas Carlisle City, Arkansas	0.1468534652%
AR80 AR87		0.5928260605%
AR87 AR88	Carroll County, Arkansas	0.0016610654%
	Carthage City, Arkansas	
AR89	Casa Town, Arkansas	0.0015121018%
AR90	Cash Town, Arkansas	0.0012319187%
AR91	Caulksville Town, Arkansas	0.0006928738%
AR92	Cave City, Arkansas	0.0850463202%
AR93	Cave Springs City, Arkansas	0.0320796835%
AR94	Cedarville City, Arkansas	0.0178802072%
AR95	Centerton City, Arkansas	0.1131077079%
AR96	Central City Town, Arkansas	0.0174268772%
AR97	Charleston City, Arkansas	0.0410054775%
AR98	Cherokee Village City, Arkansas	0.2125413902%
AR99	Cherry Valley City, Arkansas	0.0081466329%



State ID	Qualifying Subdivision	Consolidated State Allocation
AR100	Chester Town, Arkansas	0.0004361585%
AR101	Chicot County, Arkansas	0.2832352637%
AR102	Chidester City, Arkansas	0.0007419559%
AR103	Clarendon City, Arkansas	0.0270484068%
AR104	Clark County, Arkansas	0.3342708117%
AR105	Clarksville City, Arkansas	0.2458837581%
AR106	Clay County, Arkansas	0.0479674136%
AR107	Cleburne County, Arkansas	0.3503158049%
AR108	Cleveland County, Arkansas	0.1143679597%
AR109	Clinton City, Arkansas	0.0824034689%
AR110	Coal Hill City, Arkansas	0.1328713526%
AR111	Colt City, Arkansas	0.0085205444%
AR112	Columbia County, Arkansas	0.0671663991%
AR113	Concord Town, Arkansas	0.0150785188%
AR114	Conway City, Arkansas	2.0922743015%
AR115	Conway County, Arkansas	0.5138971203%
AR116	Corning City, Arkansas	0.0191809554%
AR117	Cotter City, Arkansas	0.0233925747%
AR118	Cotton Plant City, Arkansas	0.0024986099%
AR119	Cove Town, Arkansas	0.0001777260%
AR120	Coy Town, Arkansas	0.0078196572%
AR121	Craighead County, Arkansas	0.9265189050%
AR122	Crawford County, Arkansas	0.9565887967%
AR123	Crawfordsville Town, Arkansas	0.0037229444%
AR124	Crittenden County, Arkansas	0.4864689351%
AR125	Cross County, Arkansas	0.3114968436%
AR126	Crossett City, Arkansas	0.2482926464%
AR127	Cushman City, Arkansas	0.0031235127%
AR128	Daisy Town, Arkansas	0.0019036142%
AR129	Dallas County, Arkansas	0.1170103816%
AR130	Damascus Town, Arkansas	0.0328833141%
AR131	Danville City, Arkansas	0.0554598088%
AR132	Dardanelle City, Arkansas	0.1270318663%
AR133	Datto Town, Arkansas	0.0002041989%
AR134	De Queen City, Arkansas	0.1825177187%
AR135	De Valls Bluff City, Arkansas	0.0153369512%
AR136	Decatur City, Arkansas	0.0461206088%
AR137	Delaplaine Town, Arkansas	0.0012409338%
AR138	Delight City, Arkansas	0.0019036142%
AR130	Dell Town, Arkansas	0.0049627334%
AR140	Denning Town, Arkansas	0.0066893371%
AR140	Dermott City, Arkansas	0.0098811069%
AR142	Des Arc City, Arkansas	0.0461902968%
AR143	Desha County, Arkansas	0.1880442527%
AR145 AR144	Dewitt City, Arkansas	0.0561472449%
AR145	Diamond City, Arkansas	0.0067481498%
AR146	Diaz City, Arkansas	0.0144799456%
AR140 AR147	Diaz City, Arkansas Dierks City, Arkansas	0.0109843817%
AR147 AR148	Donaldson Town, Arkansas	0.0097288521%
	Domaidson 10wii, Arkansas	0.007/200321/0



State ID	Qualifying Subdivision	Consolidated State Allocation
AR149	Dover City, Arkansas	0.0357561215%
AR150	Drew County, Arkansas	0.4314342663%
AR151	Dumas City, Arkansas	0.0345209116%
AR152	Dyer City, Arkansas	0.0039248537%
AR153	Dyess Town, Arkansas	0.0004842389%
AR154	Earle City, Arkansas	0.0169920066%
AR155	East Camden Town, Arkansas	0.0077825952%
AR156	Edmondson Town, Arkansas	0.0080664988%
AR157	Egypt Town, Arkansas	0.0007186312%
AR158	El Dorado City, Arkansas	0.7549722601%
AR159	Elaine City, Arkansas	0.0061272536%
AR160	Elkins City, Arkansas	0.0584820092%
AR161	Elm Springs City, Arkansas	0.0169270407%
AR162	Emerson Town, Arkansas	0.0007712907%
AR163	Emmet City, Arkansas	0.0006732695%
AR164	England City, Arkansas	0.1277733929%
AR165	Enola Town, Arkansas	0.0166283981%
AR166	Etowah Town, Arkansas	0.0016945500%
AR167	Eudora City, Arkansas	0.0090127967%
AR168	Eureka Springs City, Arkansas	0.3891361972%
AR169	Evening Shade City, Arkansas	0.0112877465%
AR170	Evening Shade Only, Arkansas	0.0023825585%
AR170	Fairfield Bay City, Arkansas	0.0994183710%
AR172	Fargo Town, Arkansas	0.0003540210%
AR172	Farmington City, Arkansas	0.0908450240%
AR173	Faulkner County, Arkansas	1.0072116540%
AR174	Fayetteville City, Arkansas	2.1103658624%
AR176	Felsenthal Town, Arkansas	0.0017181610%
AR177	Fifty-Six City, Arkansas	0.0004614866%
AR178	Fisher City, Arkansas	0.0019605666%
AR179	Flippin City, Arkansas	0.0956901320%
AR180	Fordyce City, Arkansas	0.0545063561%
AR180 AR181	Foreman City, Arkansas	0.0020583016%
AR181 AR182	Forrest City, Arkansas	0.2961090931%
AR182 AR183	Fort Smith City, Arkansas	3.8434930088%
AR185 AR184	Fouke City, Arkansas	0.0054372418%
AR184 AR185	Fountain Hill Town, Arkansas	0.0007150537%
AR185 AR186		0.0028270166%
	Fountain Lake Town, Arkansas	0.0009659021%
AR187	Fourche Town, Arkansas	
AR188	Franklin County, Arkansas	0.5981687154%
AR189	Franklin Town, Arkansas	0.0147063245%
AR190	Fredonia (Biscoe) Town, Arkansas	0.0078030580%
AR191	Friendship Town, Arkansas	0.0051302995%
AR192	Fulton County, Arkansas	0.4958178657%
AR193	Fulton Town, Arkansas	0.0066352466%
AR194	Garfield Town, Arkansas	0.0074476060%
AR195	Garland County, Arkansas	1.7334588443%
AR196	Garland Town, Arkansas	0.0002891982%
AR197	Garner Town, Arkansas	0.0077934705%



State ID Qualifying Subdivision Allo	lated State cation
AR198 Gassville City, Arkansas 0.0	0727563250%
	0062878080%
•	0904861377%
	0040265954%
	0024831554%
	0114616089%
	0013801668%
· · · · · · · · · · · · · · · · · · ·	0000954454%
	0480021861%
•	0031660124%
	0272347186%
	0171248002%
	0313103962%
	0009242610%
<b>3</b> /	2664481715%
	0803454535%
	1176088116%
•	0720066419%
	5298528213%
	0237445924%
	0004757962%
	2310067194%
	0499860774%
5 5 7	0045461792%
	0056885194%
	0188333737%
	0030512489%
	0633258293%
	0155481618%
	0171567108%
	0524650830%
	0149258347%
	0225704847%
	0015608978%
	0610374284%
	7509041666%
•	0079703379%
•	0041808536%
•	0719017520%
· ·	0003119506%
	0028832535%
57	0021807923%
	0648458015%
	3767547633%
	0046732490%
	1739214762%
Arkansas	
	2734659153%
AR245 Hermitage City, Arkansas 0.0	0121839606%



State ID	Qualifying Subdivision	Consolidated State Allocation
AR246	Hickory Ridge City, Arkansas	0.0037770349%
AR247	Higden Town, Arkansas	0.0085654767%
AR248	Higginson Town, Arkansas	0.0151972889%
AR249	Highfill Town, Arkansas	0.0156011076%
AR250	Highland City, Arkansas	0.0298718460%
AR251	Hindsville Town, Arkansas	0.0033816590%
AR252	Holland City, Arkansas	0.0148864831%
AR253	Holly Grove City, Arkansas	0.0044608936%
AR254	Hope City, Arkansas	0.2248866206%
AR255	Horatio City, Arkansas	0.0029417800%
AR256	Horseshoe Bend City, Arkansas	0.1112109623%
AR257	Horseshoe Lake Town, Arkansas	0.0014319677%
AR258	Hot Spring County, Arkansas	0.4782149797%
AR259	Hot Springs City, Arkansas	3.5617977507%
AR260	Houston Town, Arkansas	0.0052922849%
AR261	Howard County, Arkansas	0.1730249760%
AR262	Hoxie City, Arkansas	0.0120318489%
AR263	Hughes City, Arkansas	0.0113608689%
AR264	Humnoke City, Arkansas	0.0148176536%
AR265	Humphrey City, Arkansas	0.0142685920%
AR266	Hunter Town, Arkansas	0.0001735762%
AR267	Huntington City, Arkansas	0.0062142563%
AR268	Huntsville City, Arkansas	0.0854508543%
AR269	Huttig City, Arkansas	0.0090756161%
AR270	Imboden Town, Arkansas	0.0007621325%
AR271	Independence County, Arkansas	1.0893020276%
AR272	Izard County, Arkansas	0.5513048629%
AR273	Jackson County, Arkansas	0.1817241049%
AR274	Jacksonport Town, Arkansas	0.0050680525%
AR275	Jacksonville City, Arkansas	2.6389305280%
AR276	Jasper City, Arkansas	0.0070526594%
AR277	Jefferson County, Arkansas	0.5992841535%
AR278	Jennette Town, Arkansas	0.0012409338%
AR279	Jericho Town, Arkansas	0.0009641849%
AR281	Johnson City, Arkansas	0.1307711237%
AR282	Johnson County, Arkansas	0.3131687844%
AR283	Joiner City, Arkansas	0.0294738943%
AR284	Jonesboro City, Arkansas	2.1740597362%
AR285	Judsonia City, Arkansas	0.0470208295%
AR286	Junction City, Arkansas	0.0041819983%
AR287	Keiser City, Arkansas	0.0065363668%
AR288	Kensett City, Arkansas	0.0362397881%
AR289	Kibler City, Arkansas	0.0431741065%
AR290	Kingsland City, Arkansas	0.0062036672%
AR291	Knobel City, Arkansas	0.0009218283%
AR292	Knoxville Town, Arkansas	0.0058832739%
AR293	Lafayette County, Arkansas	0.0910619584%
AR294	Lafe Town, Arkansas	0.0028363178%
AR295	Lagrange Town, Arkansas	0.0008239503%



State ID	Qualifying Subdivision	Consolidated State Allocation
AR296	Lake City, Arkansas	0.0259733220%
AR297	Lake View City, Arkansas	0.0047133160%
AR298	Lake Village City, Arkansas	0.0224886334%
AR299	Lakeview City, Arkansas	0.0193402219%
AR300	Lamar City, Arkansas	0.1021685446%
AR301	Lavaca City, Arkansas	0.0302604964%
AR302	Lawrence County, Arkansas	0.4807663922%
AR303	Leachville City, Arkansas	0.0232401768%
AR304	Lead Hill Town, Arkansas	0.0069168607%
AR305	Lee County, Arkansas	0.0989039387%
AR306	Leola Town, Arkansas	0.0013687190%
AR307	Lepanto City, Arkansas	0.0682260295%
AR308	Leslie City, Arkansas	0.0254444370%
AR309	Lewisville City, Arkansas	0.0166148039%
AR310	Lincoln City, Arkansas	0.0464338472%
AR311	Lincoln County, Arkansas	0.1387881111%
AR312	Little Flock City, Arkansas	0.0530723850%
AR313	Little River County, Arkansas	0.3040825791%
AR314	Little Rock City, Arkansas	6.7135694892%
AR315	Lockesburg City, Arkansas	0.0062672021%
AR316	Logan County, Arkansas	0.5058103018%
AR317	London City, Arkansas	0.0142372538%
AR318	Lonoke City, Arkansas	0.2452247983%
AR319	Lonoke County, Arkansas	0.5819398431%
AR320	Louann Town, Arkansas	0.0002119261%
AR321	Luxora City, Arkansas	0.0119226662%
AR322	Lynn Town, Arkansas	0.0001385175%
AR323	Madison City, Arkansas	0.0058260353%
AR324	Madison County, Arkansas	0.3196927018%
AR325	Magazine City, Arkansas	0.0318730520%
AR326	Magness Town, Arkansas	0.0014179443%
AR327	Magnolia City, Arkansas	0.5824169272%
AR328	Malvern City, Arkansas	0.3835695961%
AR329	Mammoth Spring City, Arkansas	0.0072408314%
AR330	Manila City, Arkansas	0.0409124647%
AR331	Mansfield City, Arkansas	0.0007997669%
AR332	Marianna City, Arkansas	0.0846648246%
AR333	Marie Town, Arkansas	0.0009849339%
AR334	Marion City, Arkansas	0.1126915829%
AR335	Marion County, Arkansas	0.3952336867%
AR336	Marked Tree City, Arkansas	0.0992021520%
AR330 AR337	Marmaduke City, Arkansas	0.0391761304%
AR338	Marvell City, Arkansas	0.0610375715%
AR339	Mauwelle City, Arkansas	0.2572012688%
AR339 AR340	Mayflower City, Arkansas	0.0608694329%
AR340 AR341	Maynard Town, Arkansas	0.0013140561%
AR341 AR342	McCaskill Town, Arkansas	0.0012894435%
AR342 AR343	McCrory City, Arkansas	0.012894433%
AR345 AR344	McDougal Town, Arkansas	0.0001189133%
ANJ##	medougai rowii, Arkalisas	0.000110713370



State ID	Qualifying Subdivision	Consolidated State Allocation
AR345	McGehee City, Arkansas	0.0429993856%
AR346	McNab Town, Arkansas	0.0009151028%
AR347	Mcrae City, Arkansas	0.0307843730%
AR348	Melbourne City, Arkansas	0.0687295865%
AR349	Mena City, Arkansas	0.7716866592%
AR350	Menifee Town, Arkansas	0.0106144770%
AR351	Midland Town, Arkansas	0.0002701664%
AR352	Miller County, Arkansas	0.3769094507%
AR353	Mineral Springs City, Arkansas	0.0133569235%
AR354	Minturn Town, Arkansas	0.0002323889%
AR355	Mississippi County, Arkansas	0.4561503415%
AR356	Mitchellville City, Arkansas	0.0000190318%
AR357	Monette City, Arkansas	0.0230987974%
AR358	Monroe County, Arkansas	0.0751267203%
AR359	Montgomery County, Arkansas	0.2264091685%
AR360	Monticello City, Arkansas	0.0526747196%
AR361	Montrose City, Arkansas	0.0059883068%
AR362	Moorefield Town, Arkansas	0.0009616092%
AR363	Moro Town, Arkansas	0.0019858947%
AR364	Morrilton City, Arkansas	0.2597150469%
AR365	Morrison Bluff Town, Arkansas	0.0001732900%
AR366	Mount Ida City, Arkansas	0.0133550632%
AR367	Mount Pleasant Town, Arkansas	0.0122294653%
AR368	Mount Vernon Town, Arkansas	0.0071675659%
AR369	Mountain Home City, Arkansas	0.8447100025%
AR309 AR370	Mountain Pione City, Arkansas	0.0111311989%
AR370 AR371	Mountainburg City, Arkansas	0.0505877986%
AR371 AR372	Mulberry City, Arkansas	0.0839496278%
AR372 AR373	Multerry City, Arkansas Murfreesboro City, Arkansas	0.0401878235%
AR373 AR374	Nashville City, Arkansas	0.1174004630%
AR374 AR375	Nevada County, Arkansas	0.1042972498%
AR376	Newark City, Arkansas	0.0743959259%
	•	0.2957024125%
AR377 AR378	Newport City, Arkansas	0.2538955941%
	Newton County, Arkansas	
AR379	Norfork City, Arkansas	0.0071735760% 0.0054255078%
AR380	Norman Town, Arkansas	
AR381	Norphlet City, Arkansas	0.0199309247%
AR382	North Little Rock City, Arkansas	1.6145764729%
AR383	Oak Grove Heights Town, Arkansas	0.0108133813%
AR384	Oak Grove Town, Arkansas	0.0031881924%
AR385	Oakhaven Town, Arkansas	0.0008458440%
AR386	Oden Town, Arkansas	0.0002086349%
AR387	Ogden City, Arkansas	0.0000829960%
AR388	Oil Trough Town, Arkansas	0.0018456600%
AR389	O'Kean Town, Arkansas	0.0001714297%
AR390	Okolona Town, Arkansas	0.0019046158%
AR391	Ola City, Arkansas	0.0262882776%
AR392	Omaha Town, Arkansas	0.0030405167%



State ID	Qualifying Subdivision	Consolidated State Allocation
AR393	Oppelo City, Arkansas	0.0090335457%
AR394	Osceola City, Arkansas	0.2492878833%
AR395	Ouachita County, Arkansas	0.2913601460%
AR396	Oxford City, Arkansas	0.0264156336%
AR397	Ozan Town, Arkansas	0.0011369025%
AR398	Ozark City, Arkansas	0.1131238778%
AR399	Palestine City, Arkansas	0.0190803585%
AR400	Pangburn City, Arkansas	0.0157168727%
AR401	Paragould City, Arkansas	1.0056390223%
AR402	Paris City, Arkansas	0.1616167421%
AR403	Parkdale City, Arkansas	0.0007150537%
AR404	Parkin City, Arkansas	0.0145157198%
AR405	Patmos Town, Arkansas	0.0012638292%
AR406	Patterson City, Arkansas	0.0019780244%
AR407	Pea Ridge City, Arkansas	0.1099874863%
AR408	Peach Orchard City, Arkansas	0.0002743162%
AR409	Perla Town, Arkansas	0.0015089537%
AR410	Perry County, Arkansas	0.2411764522%
AR411	Perry Town, Arkansas	0.0054813155%
AR412	Perrytown, Arkansas	0.0014218079%
AR413	Perryville City, Arkansas	0.0413931262%
AR414	Phillips County, Arkansas	0.3245121955%
AR415	Piggott City, Arkansas	0.3895380125%
AR416	Pike County, Arkansas	0.3481536152%
AR417	Pindall Town, Arkansas	0.0030350790%
AR418	Pine Bluff City, Arkansas	0.9840818047%
AR419	Pineville Town, Arkansas	0.0022012551%
AR420	Plainview City, Arkansas	0.0125505741%
AR421	Pleasant Plains Town, Arkansas	0.0024498139%
AR422	Plumerville City, Arkansas	0.0292462276%
AR423	Pocahontas City, Arkansas	0.4671181241%
AR424	Poinsett County, Arkansas	0.4009911787%
AR425	Polk County, Arkansas	0.0691418478%
AR426	Pollard City, Arkansas	0.0004521853%
AR427	Pope County, Arkansas	0.8568421621%
AR428	Portia Town, Arkansas	0.0009455824%
AR429	Portland City, Arkansas	0.0081334680%
AR430	Pottsville City, Arkansas	0.0356473681%
AR431	Powhatan Town, Arkansas	0.0001556891%
AR432	Poyen Town, Arkansas	0.0022812461%
AR433	Prairie County, Arkansas	0.0903177130%
AR434	Prairie Grove City, Arkansas	0.0877670159%
AR435	Prattsville Town, Arkansas	0.0011406231%
AR436	Prescott City, Arkansas	0.0925564594%
AR437	Pulaski County, Arkansas	2.3536109191%
AR438	Pyatt Town, Arkansas	0.0061435666%
AR439	Quitman City, Arkansas	0.0720876345%
AR440	Randolph County, Arkansas	0.0533049170%
AR441	Ratcliff City, Arkansas	0.0038192484%
	racenti eng, minulous	0.000017210170



State ID	Qualifying Subdivision	Consolidated State Allocation
AR442	Ravenden Springs Town,	0.0001143342%
	Arkansas	
AR443	Ravenden Town, Arkansas	0.0021246984%
AR444	Rector City, Arkansas	0.0056501695%
AR445	Redfield City, Arkansas	0.0199888788%
AR446	Reed Town, Arkansas	0.0009294125%
AR447	Reyno City, Arkansas	0.0001714297%
AR448	Rison City, Arkansas	0.0266158258%
AR449	Rockport City, Arkansas	0.0466258829%
AR450	Roe Town, Arkansas	0.0006297682%
AR451	Rogers City, Arkansas	1.7409808606%
AR452	Rondo Town, Arkansas	0.0001282146%
AR453	Rose Bud Town, Arkansas	0.0201332633%
AR454	Rosston Town, Arkansas	0.0012719857%
AR455	Rudy Town, Arkansas	0.0043610122%
AR456	Russell Town, Arkansas	0.0072738867%
AR457	Russellville City, Arkansas	0.9171601007%
AR458	Salem City, Arkansas	0.0044962385%
AR459	Salesville City, Arkansas	0.0064404921%
AR460	Saline County, Arkansas	1.0800200662%
AR461	Scott County, Arkansas	0.3380405487%
AR462	Scranton City, Arkansas	0.0072753177%
AR463	Searcy City, Arkansas	0.9880873649%
AR464	Searcy County, Arkansas	0.2116252857%
AR465	Sebastian County, Arkansas	2.1934833834%
AR465 AR466	Sedgwick Town, Arkansas	0.0005311746%
AR467	Sevier County, Arkansas	0.2613059949%
AR468	Shannon Hills City, Arkansas	0.0498163648%
AR469	Sharp County, Arkansas	0.2811885530%
AR409 AR470	Sharp County, Arkansas Sheridan City, Arkansas	0.2276671308%
AR470 AR471	Sherrill Town, Arkansas	0.0025761682%
AR471 AR472	Sherwood City, Arkansas	0.4241829888%
AR472 AR473	•	0.0009145304%
AR475 AR474	Shirley Town, Arkansas	0.0035774152%
AR474 AR475	Sidney Town, Arkansas	0.7477783644%
	Siloam Springs City, Arkansas	0.0008007686%
AR476	Smackover City, Arkansas	0.0001624146%
AR477	Smithville Town, Arkansas	0.0018313504%
AR478	South Lead Hill Town, Arkansas	
AR479	Sparkman City, Arkansas	0.0035065824%
AR480	Springdale City, Arkansas	2.0136786333%
AR481	Springtown, Arkansas	0.0002924895%
AR482	St Francis County, Arkansas	0.2044215163%
AR483	St. Charles Town, Arkansas	0.0024664131%
AR484	St. Francis City, Arkansas	0.0007137659%
AR485	St. Joe Town, Arkansas	0.0076757020%
AR486	St. Paul Town, Arkansas	0.0041619648%
AR487	Stamps City, Arkansas	0.0180207281%
AR488	Star City, Arkansas	0.0564865270%
AR489	Stephens City, Arkansas	0.0116586529%



State ID	Qualifying Subdivision	Consolidated State Allocation
AR490	Stone County, Arkansas	0.2837768844%
AR491	Strawberry Town, Arkansas	0.0006928738%
AR492	Strong City, Arkansas	0.0029361993%
AR493	Stuttgart City, Arkansas	0.2203815101%
AR494	Subiaco Town, Arkansas	0.0109146937%
AR495	Success Town, Arkansas	0.0001784415%
AR496	Sulphur Rock Town, Arkansas	0.0032654646%
AR497	Sulphur Springs City, Arkansas	0.0120908047%
AR498	Summit City, Arkansas	0.0074467474%
AR499	Sunset Town, Arkansas	0.0016041130%
AR500	Swifton City, Arkansas	0.0178930859%
AR501	Taylor City, Arkansas	0.0014103602%
AR502	Texarkana City, Arkansas	0.7683955804%
AR503	Thornton City, Arkansas	0.0022437548%
AR504	Tillar City, Arkansas	0.0003265465%
AR505	Tinsman Town, Arkansas	0.0003150987%
AR506	Tollette Town, Arkansas	0.0032731918%
AR507	Tontitown City, Arkansas	0.0610355681%
AR508	Traskwood City, Arkansas	0.0177678764%
AR509	Trumann City, Arkansas	0.2319945153%
AR510	Tuckerman City, Arkansas	0.0405439909%
AR511	Tull Town, Arkansas	0.0030797252%
AR512	Tupelo Town, Arkansas	0.0005171511%
AR513	Turrell City, Arkansas	0.0090687475%
AR514	Twin Groves Town, Arkansas	0.0156102657%
AR515	Tyronza City, Arkansas	0.0382955139%
AR516	Ulm Town, Arkansas	0.0000897216%
AR517	Union County, Arkansas	0.4520045466%
AR518	Valley Springs Town, Arkansas	0.0032716177%
AR519	Van Buren City, Arkansas	1.7649031789%
AR520	Van Buren County, Arkansas	0.3641848711%
AR520	Vandervoort Town, Arkansas	0.0000659675%
AR522	Victoria Town, Arkansas	0.0005446257%
AR522 AR523	Vilonia City, Arkansas	0.1035441323%
AR523	Viola Town, Arkansas	0.0032700437%
AR525	Wabbaseka Town, Arkansas	0.0082530968%
AR525 AR526	Waldenburg Town, Arkansas	0.0023526513%
AR520 AR527	Waldo City, Arkansas	0.0028426141%
AR528	Waldron City, Arkansas	0.1501465474%
AR528 AR529	Walnut Ridge City, Arkansas	0.0315460763%
AR529 AR530	- ·	0.1482609634%
AR530 AR531	Ward City, Arkansas Warren City, Arkansas	0.1331456688%
AR531 AR532	Washington City, Arkansas	0.0014218079%
AR533	Washington County, Arkansas Watson City, Arkansas	2.0141562897%
AR534	Watson City, Arkansas	0.0000569524%
AR535	Weiner City, Arkansas	0.0115016760%
AR536	Weldon Town, Arkansas	0.0015514534%
AR537	West Fork City, Arkansas	0.0278779379%
AR538	West Memphis City, Arkansas	0.6402086383%



State ID	Qualifying Subdivision	Consolidated State Allocation
AR539	West Point Town, Arkansas	0.0031173596%
AR540	Western Grove Town, Arkansas	0.0057204300%
AR541	Wheatley City, Arkansas	0.0050976735%
AR542	Whelen Springs Town, Arkansas	0.0002381128%
AR543	White County, Arkansas	0.9979591705%
AR544	White Hall City, Arkansas	0.0551959387%
AR545	Wickes Town, Arkansas	0.0001422380%
AR546	Widener Town, Arkansas	0.0014565804%
AR547	Wiederkehr Village City,	0.0015955272%
	Arkansas	
AR548	Williford Town, Arkansas	0.0025041906%
AR549	Willisville Town, Arkansas	0.0003913692%
AR550	Wilmar City, Arkansas	0.0018078825%
AR551	Wilmot City, Arkansas	0.0171605744%
AR552	Wilson City, Arkansas	0.0038733390%
AR553	Wilton City, Arkansas	0.0002323889%
AR554	Winchester Town, Arkansas	0.0011094280%
AR555	Winslow City, Arkansas	0.0059329284%
AR556	Winthrop City, Arkansas	0.0004315794%
AR557	Woodruff County, Arkansas	0.2136270641%
AR558	Wooster Town, Arkansas	0.0052930004%
AR559	Wrightsville City, Arkansas	0.0089014675%
AR560	Wynne City, Arkansas	0.1541190523%
AR561	Yell County, Arkansas	0.5032932325%
AR562	Yellville City, Arkansas	0.0268081476%
AR563	Zinc Town, Arkansas	0.0018492375%
AR564	Keo Town, Arkansas	0.0137063654%
AR565	Letona Town, Arkansas	0.0096119422%
AR567	Lexa Town, Arkansas	0.0073056542%
AR568	Lonsdale Town, Arkansas	0.0009432928%
AR569	Lowell City, Arkansas	0.2449366017%
AR570	Marshall City, Arkansas	0.0391797079%
AR571	McNeil City, Arkansas	0.0006390694%
AR572	Mountain View City, Arkansas	0.1444262605%
AR573	Nimmons Town, Arkansas	0.0001405209%

State ID	Qualifying Subdivision	Consolidated State Allocation
CA1	Adelanto City, California	
CA2	Agoura Hills City, California	
CA3	Alameda City, California	
CA4	Alameda County, California	
CA5	Albany City, California	
CA6	Alhambra City, California	
CA7	Aliso Viejo City, California	
CA9	Amador County, California	
CA10	American Canyon City, California	
CA11	Anaheim City, California	
CA12	Anderson City, California	
CA13	Antioch City, California	
CA14	Apple Valley Town, California	
CA15	Arcadia City, California	
CA16	Arcata City, California	
CA17	Arroyo Grande City, California	
CA18	Artesia City, California	
CA19	Arvin City, California	
CA20	Atascadero City, California	
CA21	Atwater City, California	
CA22	Auburn City, California	
CA23	Avenal City, California	Allocations in California
CA24	Azusa City, California	will be made in
CA25	Bakersfield City, California	accordance with the
CA26	Baldwin Park City, California	California State-
CA27	Banning City, California	Subdivision Agreement.
CA28	Barstow City, California	Subdivision Agreement.
CA29	Beaumont City, California	
CA30	Bell City, California	
CA31	Bell Gardens City, California	
CA32	Bellflower City, California	
CA32 CA33	Belmont City, California	
CA33 CA34	Benicia City, California	
CA34 CA35	Berkeley City, California	
CA36	Beverly Hills City, California	
CA30 CA37	Blythe City, California	
CA38 CA39	Brawley City, California	
	Brea City, California	
CA40	Brentwood City, California	
CA41	Buena Park City, California	
CA42	Burbank City, California	
CA43	Burlingame City, California	
CA44	Butte County, California	
CA45	Calabasas City, California	
CA46	Calaveras County, California	
CA47	Calexico City, California	
CA48	California City, California	

CA49Camarillo City, CaliforniaCA50Campbell City, CaliforniaCA51Canyon Lake City, CaliforniaCA52Capitola City, CaliforniaCA53Carlsbad City, California	
CA50Campbell City, CaliforniaCA51Canyon Lake City, CaliforniaCA52Capitola City, CaliforniaCA53Carlsbad City, California	
CA52 Capitola City, California CA53 Carlsbad City, California	
CA52Capitola City, CaliforniaCA53Carlsbad City, California	
CA53 Carlsbad City, California	
CA54 Carpinteria City, California	
CA55 Carson City, California	
CA56 Cathedral City, California	
CA57 Ceres City, California	
CA58 Cerritos City, California	
CA59 Chico City, California	
CA60 Chino City, California	
CA61 Chino Hills City, California	
CA62 Chowchilla City, California	
CA63 Chula Vista City, California	
CA64 Citrus Heights City, California	
CA65 Claremont City, California	
CA66 Clayton City, California	
CA67 Clearlake City, California	
CA68 Clovis City, California	
CA69 Coachella City, California	
CA70 Coalinga City California	
CA71 Colton City California Alloc	ations in California
CA72 Coluse County California	will be made in
CA73 Commerce City California acc	cordance with the
CA74 Compton City California	California State-
CA75 Concord City, California Subd	ivision Agreement.
CA76 Contra Costa County, California	
CA77 Corcoran City, California	
CA78 Corona City, California	
CA79 Coronado City, California	
CA80 Costa Mesa City, California	
CA81 Covina City, California	
CA82 Cudahy City, California	
CA83 Culver City, California	
1 27	
CA87 Dana Point City, California	
CA88 Danville Town, California	
CA89 Davis City, California	
CA90 Del Norte County, California	
CA91 Delano City, California	
CA92 Desert Hot Springs City, California	
CA93 Diamond Bar City, California	
CA94 Dinuba City, California	
CA95 Dixon City, California	

State ID	Qualifying Subdivision	Consolidated State Allocation
CA96	Downey City, California	
CA97	Duarte City, California	
CA98	Dublin City, California	
CA99	East Palo Alto City, California	
CA100	Eastvale City, California	
CA101	El Cajon City, California	
CA102	El Centro City, California	
CA103	El Cerrito City, California	
CA104	El Dorado County, California	
CA105	El Monte City, California	
CA106	El Paso De Robles (Paso Robles)	
	City, California	
CA107	El Segundo City, California	
CA108	Elk Grove City, California	
CA109	Emeryville City, California	
CA110	Encinitas City, California	
CA111	Escondido City, California	
CA112	Eureka City, California	
CA113	Exeter City, California	
CA114	Fairfield City, California	
CA115	Farmersville City, California	
CA116	Fillmore City, California	Allocations in California
CA117	Folsom City, California	will be made in
CA118	Fontana City, California	accordance with the
CA119	Fortuna City, California	California State-
CA120	Foster City, California	Subdivision Agreement.
CA121	Fountain Valley City, California	2
CA122	Fremont City, California	
CA123	Fresno City, California	
CA124	Fresno County, California	
CA125	Fullerton City, California	
CA126	Galt City, California	
CA127	Garden Grove City, California	
CA128	Gardena City, California	
CA129	Gilroy City, California	
CA130	Glendale City, California	
CA131	Glendora City, California	
CA132	Glenn County, California	
CA133	Goleta City, California	
CA134	Grand Terrace City, California	
CA135	Grass Valley City, California	
CA136	Greenfield City, California	
CA137	Grover Beach City, California	
CA137 CA138	Half Moon Bay City, California	
CA138 CA139	Hanford City, California	
CA139 CA140	Hawaiian Gardens City, California	
CA140 CA141	-	
CA141	Hawthorne City, California	

State ID	Qualifying Subdivision	Consolidated State Allocation
CA142	Hayward City, California	
CA143	Healdsburg City, California	
CA144	Hemet City, California	
CA145	Hercules City, California	
CA146	Hermosa Beach City, California	
CA147	Hesperia City, California	
CA148	Highland City, California	
CA149	Hillsborough Town, California	
CA150	Hollister City, California	
CA151	Humboldt County, California	
CA152	Huntington Beach City, California	
CA153	Huntington Park City, California	
CA154	Imperial Beach City, California	
CA155	Imperial City, California	
CA156	Imperial County, California	
CA157	Indio City, California	
CA158	Inglewood City, California	
CA159	Inyo County, California	
CA160	Irvine City, California	
CA161	Jurupa Valley City, California	
CA162	Kerman City, California	
CA163	Kern County, California	
CA164	King City, California	Allocations in California
CA165	Kings County, California	will be made in
CA166	Kingsburg City, California	accordance with the
CA167	La Cañada Flintridge City,	California State-
	California	Subdivision Agreement.
CA168	La Habra City, California	
CA169	La Mesa City, California	
CA170	La Mirada City, California	
CA171	La Palma City, California	
CA172	La Puente City, California	
CA173	La Quinta City, California	
CA174	La Verne City, California	
CA175	Lafayette City, California	
CA176	Laguna Beach City, California	
CA177	Laguna Hills City, California	
CA178	Laguna Niguel City, California	
CA179	Laguna Woods City, California	
CA180	Lake County, California	
CA181	Lake Elsinore City, California	
CA182	Lake Forest City, California	
CA183	Lakeport City, California	
CA184	Lakewood City, California	
CA185	Lancaster City, California	
CA186	Larkspur City, California	
CA187	Lassen County, California	
CA188	Lathrop City, California	
- • •	1 ,	

State ID	Qualifying Subdivision	Consolidated State Allocation
CA189	Lawndale City, California	
CA190	Lemon Grove City, California	
CA191	Lemoore City, California	
CA192	Lincoln City, California	
CA193	Lindsay City, California	
CA194	Livermore City, California	
CA195	Livingston City, California	
CA196	Lodi City, California	
CA197	Loma Linda City, California	
CA198	Lomita City, California	
CA199	Lompoc City, California	
CA200	Long Beach City, California	
CA201	Los Alamitos City, California	
CA202	Los Altos City, California	
CA203	Los Angeles City, California	
CA204	Los Angeles County, California	
CA205	Los Banos City, California	
CA206	Los Gatos Town, California	
CA207	Lynwood City, California	
CA208	Madera City, California	
CA209	Madera County, California	
CA210	Malibu City, California	Allocations in California
CA211	Manhattan Beach City, California	will be made in
CA212	Manteca City, California	accordance with the
CA213	Marin County, California	California State-
CA214	Marina City, California	Subdivision Agreement.
CA215	Mariposa County, California	e
CA216	Martinez City, California	
CA217	Marysville City, California	
CA218	Maywood City, California	
CA219	McFarland City, California	
CA220	Mendocino County, California	
CA221	Mendota City, California	
CA222	Menifee City, California	
CA223	Menlo Park City, California	
CA224	Merced City, California	
CA225	Merced County, California	
CA226	Mill Valley City, California	
CA227	Millbrae City, California	
CA228	Milpitas City, California	
CA229	Mission Viejo City, California	
CA230	Modesto City, California	
CA231	Modoc County, California	
CA232	Mono County, California	
CA233	Monrovia City, California	
CA234	Montelair City, California	
CA235	Montebello City, California	
011200	internet energy, cultorinu	

State ID	Qualifying Subdivision	Consolidated State Allocation
CA236	Monterey City, California	
CA237	Monterey County, California	
CA238	Monterey Park City, California	
CA239	Moorpark City, California	
CA240	Moraga Town, California	
CA241	Moreno Valley City, California	
CA242	Morgan Hill City, California	
CA243	Morro Bay City, California	
CA244	Mountain View City, California	
CA245	Murrieta City, California	
CA246	Napa City, California	
CA247	Napa County, California	
CA248	National City, California	
CA249	Nevada County, California	
CA250	Newark City, California	
CA251	Newman City, California	
CA252	Newport Beach City, California	
CA253	Norco City, California	
CA254	Norwalk City, California	
CA255	Novato City, California	
CA256	Oakdale City, California	
CA257	Oakland City, California	Allocations in California
CA258	Oakley City, California	will be made in
CA259	Oceanside City, California	accordance with the
CA260	Ontario City, California	California State-
CA261	Orange City, California	Subdivision Agreement.
CA262	Orange County, California	Subdivision Agreement.
CA263	Orange Cove City, California	
CA264	Orinda City, California	
CA265	Oroville City, California	
CA266	Oxnard City, California	
CA267	Pacific Grove City, California	
CA268	Pacifica City, California	
CA269	Palm Desert City, California	
CA270	Palm Springs City, California	
CA271	Palmdale City, California	
CA272	Palo Alto City, California	
CA273	Palos Verdes Estates City, California	
CA274	Paramount City, California	
CA275	Parlier City, California	
CA276	Pasadena City, California	
CA277	Patterson City, California	
CA278	Perris City, California	
CA279	Petaluma City, California	
CA280	Pico Rivera City, California	
CA281	Piedmont City, California	
CA282	Pinole City, California	
~ _		

in California
made in
e with the
ia State-
Agreement.

State ID	Qualifying Subdivision	Consolidated State Allocation
CA329	San Dimas City, California	
CA330	San Fernando City, California	
CA331	San Francisco City, California	
CA332	San Gabriel City, California	
CA333	San Jacinto City, California	
CA334	San Joaquin County, California	
CA335	San Jose City, California	
CA336	San Juan Capistrano City,	
	California	
CA337	San Leandro City, California	
CA338	San Luis Obispo City, California	
CA339	San Luis Obispo County,	
011007	California	
CA340	San Marcos City, California	
CA341	San Marino City, California	
CA342	San Mateo City, California	
CA343	San Mateo County, California	
CA344	San Pablo City, California	
CA345	San Rafael City, California	
CA346	San Ramon City, California	
CA347	Sanger City, California	
CA348	Santa Ana City, California	
CA349	Santa Barbara City, California	Allocations in California
CA350	Santa Barbara County, California	will be made in
CA350	Santa Clara City, California	accordance with the
CA352	Santa Clara County, California	California State-
CA353	Santa Clarita County, California	Subdivision Agreement.
CA353	Santa Cruz City, California	Subdivision Agreement.
CA355	Santa Cruz County, California	
CA355 CA356	Santa Fe Springs City, California	
CA350 CA357	· · ·	
CA358	Santa Maria City, California Santa Monica City, California	
	•	
CA359 CA360	Santa Paula City, California	
CA361	Santa Rosa City, California	
	Santee City, California	
CA362	Saratoga City, California	
CA363	Scotts Valley City, California	
CA364	Seal Beach City, California	
CA365	Seaside City, California	
CA366	Selma City, California	
CA367	Shafter City, California	
CA368	Shasta County, California	
CA369	Shasta Lake City, California	
CA371	Sierra Madre City, California	
CA372	Signal Hill City, California	
CA373	Simi Valley City, California	
CA374	Siskiyou County, California	
CA375	Solana Beach City, California	
CA376	Solano County, California	



State ID	Qualifying Subdivision	Consolidated State Allocation
CA377	Soledad City, California	
CA378	Sonoma City, California	
CA379	Sonoma County, California	
CA380	South El Monte City, California	
CA381	South Gate City, California	
CA382	South Lake Tahoe City, California	
CA383	South Pasadena City, California	
CA384	South San Francisco City,	
	California	
CA385	Stanislaus County, California	
CA386	Stanton City, California	
CA387	Stockton City, California	
CA388	Suisun City, California	
CA389	Sunnyvale City, California	
CA390	Susanville City, California	
CA391	Sutter County, California	
CA392	Tehachapi City, California	
CA393	Tehama County, California	
CA394	Temecula City, California	
CA395	Temple City, California	
CA396	Thousand Oaks City, California	
CA397	Torrance City, California	
CA398	Tracy City, California	Allocations in California
CA399	Trinity County, California	will be made in
CA400	Truckee Town, California	accordance with the
CA401	Tulare City, California	California State-
CA402	Tulare County, California	Subdivision Agreement.
CA403	Tuolumne County, California	
CA404	Turlock City, California	
CA405	Tustin City, California	
CA406	Twentynine Palms City, California	
CA407	Ukiah City, California	
CA408	Union City, California	
CA409	Upland City, California	
CA410	Vacaville City, California	
CA411	Vallejo City, California	
CA412	Ventura County, California	
CA413	Victorville City, California	
CA414	Visalia City, California	
CA415	Vista City, California	
CA416	Walnut City, California	
CA417	Walnut Creek City, California	
CA418	Wasco City, California	
CA419	Watsonville City, California	
CA420	West Covina City, California	
CA421	West Hollywood City, California	
CA422	West Sacramento City, California	
CA423	West Subranento City, California	
011120		

State ID	Qualifying Subdivision	Consolidated State Allocation
CA424	Whittier City, California	
CA425	Wildomar City, California	
CA426	Windsor Town, California	Allocations in California
CA427	Woodland City, California	will be made in
CA428	Yolo County, California	accordance with the
CA429	Yorba Linda City, California	
CA430	Yuba City, California	California State- Subdivision Agreement.
CA431	Yuba County, California	
CA432	Yucaipa City, California	
CA433	Yucca Valley Town, California	



State ID	Qualifying Subdivision	Consolidated State Allocation
CO1	Adams County, Colorado	
CO2	Alamosa City, Colorado	
CO3	Alamosa County, Colorado	
CO4	Arapahoe County, Colorado	
CO5	Archuleta County, Colorado	
CO6	Arvada City, Colorado	
CO7	Aurora City, Colorado	
CO8	Baca County, Colorado	
CO9	Bent County, Colorado	
CO10	Black Hawk City, Colorado	
CO11	Boulder City, Colorado	
CO12	Boulder County, Colorado	
CO13	Brighton City, Colorado	
CO14	Broomfield City, Colorado	
CO15	Cañon City, Colorado	
CO16	Castle Pines City, Colorado	
CO17	Castle Rock Town, Colorado	
CO18	Centennial City, Colorado	
CO19	Chaffee County, Colorado	
CO20	Cheyenne County, Colorado	
CO21	Clear Creek County, Colorado	
CO22	Colorado Springs City, Colorado	
CO23	Commerce City, Colorado	Allocations in Colorado
CO24	Conejos County, Colorado	will be made in
CO25	Costilla County, Colorado	accordance with the
CO26	Crowley County, Colorado	Colorado Opioids
CO27	Custer County, Colorado	Settlement Memorandum
CO28	Delta County, Colorado	of Understanding.
CO29	Denver City, Colorado	
CO30	Dolores County, Colorado	
CO31	Douglas County, Colorado	
CO32	Durango City, Colorado	
CO32	Eagle County, Colorado	
CO34	El Paso County, Colorado	
CO35	Elbert County, Colorado	
CO36	Englewood City, Colorado	
CO37	Erie Town, Colorado	
CO38	Evans City, Colorado	
CO39	Federal Heights City, Colorado	
CO40	Firestone Town, Colorado	
CO40	Fort Collins City, Colorado	
CO42	Fort Morgan City, Colorado	
CO43	Fountain City, Colorado	
CO44	Frederick Town, Colorado	
CO44	Fremont County, Colorado	
CO46	Fruita City, Colorado	
CO40 CO47	Garfield County, Colorado	
CO48	Gilpin County, Colorado	
CO48 CO49	Golden City, Colorado	
0.047	Golden City, Colorado	

State ID	Qualifying Subdivision	Consolidated State Allocation
CO50	Grand County, Colorado	
CO51	Grand Junction City, Colorado	
CO52	Greeley City, Colorado	
CO53	Greenwood Village City, Colorado	
CO54	Gunnison County, Colorado	
CO55	Hinsdale County, Colorado	
CO56	Hudson Town, Colorado	
CO57	Huerfano County, Colorado	
CO58	Jackson County, Colorado	
CO59	Jefferson County, Colorado	
CO60	Johnstown, Colorado	
CO61	Kiowa County, Colorado	
CO62	Kit Carson County, Colorado	
CO63	La Plata County, Colorado	
CO64	Lafayette City, Colorado	
CO65	Lake County, Colorado	
CO66	Lakewood City, Colorado	
CO67	Larimer County, Colorado	
CO68	Las Animas County, Colorado	
CO69	Lincoln County, Colorado	
CO70	Littleton City, Colorado	
CO71	Logan County, Colorado	
CO72	Lone Tree City, Colorado	Allocations in Colorado
CO73	Longmont City, Colorado	will be made in
CO74	Louisville City, Colorado	accordance with the
CO75	Loveland City, Colorado	Colorado Opioids
CO76	Mesa County, Colorado	Settlement Memorandum
CO77	Mineral County, Colorado	of Understanding.
CO78	Moffat County, Colorado	
CO79	Montezuma County, Colorado	
CO80	Montrose City, Colorado	
CO81	Montrose County, Colorado	
CO82	Morgan County, Colorado	
CO83	Northglenn City, Colorado	
CO84	Otero County, Colorado	
CO85	Ouray County, Colorado	
CO86	Park County, Colorado	
CO87	Parker Town, Colorado	
CO88	Phillips County, Colorado	
CO89	Pitkin County, Colorado	
CO90	Prowers County, Colorado	
CO91	Pueblo City, Colorado	
CO92	Pueblo County, Colorado	
CO93	Rio Blanco County, Colorado	
CO94	Rio Grande County, Colorado	
CO95	Routt County, Colorado	
CO96	Saguache County, Colorado	
CO97	San Juan County, Colorado	
CO98	San Miguel County, Colorado	



State ID	Qualifying Subdivision	Consolidated State Allocation
CO99	Sedgwick County, Colorado	
CO100	Sheridan City, Colorado	
CO101	Steamboat Springs City, Colorado	
CO102	Sterling City, Colorado	
CO103	Summit County, Colorado	
CO104	Superior Town, Colorado	
CO105	Teller County, Colorado	
CO106	Thornton City, Colorado	
CO107	Washington County, Colorado	
CO108	Weld County, Colorado	
CO109	Wellington Town, Colorado	
CO110	Westminster City, Colorado	
CO111	Wheat Ridge City, Colorado	
CO112	Windsor Town, Colorado	
CO113	Yuma County, Colorado	
CO114	Aguilar Town, Colorado	
CO115	Akron Town, Colorado	
CO116	Alma Town, Colorado	
CO117	Antonito Town, Colorado	
CO118	Arriba Town, Colorado	
CO119	Aspen City, Colorado	
CO120	Ault Town, Colorado	Alle estimation Coloredo
CO121	Avon Town, Colorado	Allocations in Colorado will be made in
CO122	Basalt Town, Colorado	accordance with the
CO123	Bayfield Town, Colorado	
CO124	Bennett Town, Colorado	Colorado Opioids Settlement Memorandum
CO125	Berthoud Town, Colorado	of Understanding.
CO126	Bethune Town, Colorado	of Onderstanding.
CO127	Blanca Town, Colorado	
CO128	Blue River Town, Colorado	
CO129	Boone Town, Colorado	
CO130	Bow Mar Town, Colorado	
CO131	Branson Town, Colorado	
CO132	Breckenridge Town, Colorado	
CO133	Brookside Town, Colorado	
CO134	Brush City, Colorado	
CO135	Buena Vista Town, Colorado	
CO136	Burlington City, Colorado	
CO137	Calhan Town, Colorado	
CO138	Campo Town, Colorado	
CO139	Carbondale Town, Colorado	
CO140	Cedaredge Town, Colorado	
CO141	Center Town, Colorado	
CO142	Central City, Colorado	
CO143	Cheraw Town, Colorado	
CO144	Cherry Hills Village City, Colorado	
CO145	Cheyenne Wells Town, Colorado	
CO146	City Of Creede Town, Colorado	
-	•	

State ID	Qualifying Subdivision	Consolidated State Allocation
CO147	Coal Creek Town, Colorado	
CO148	Cokedale Town, Colorado	
CO149	Collbran Town, Colorado	
CO150	Columbine Valley Town, Colorado	
CO151	Cortez City, Colorado	
CO152	Craig City, Colorado	
CO153	Crawford Town, Colorado	
CO154	Crested Butte Town, Colorado	
CO155	Crestone Town, Colorado	
CO156	Cripple Creek City, Colorado	
CO157	Crook Town, Colorado	
CO158	Crowley Town, Colorado	
CO159	Dacono City, Colorado	
CO160	De Beque Town, Colorado	
CO161	Deer Trail Town, Colorado	
CO162	Del Norte Town, Colorado	
CO163	Delta City, Colorado	
CO164	Dillon Town, Colorado	
CO165	Dinosaur Town, Colorado	
CO166	Dolores Town, Colorado	
CO167	Dove Creek Town, Colorado	
CO168	Eads Town, Colorado	
CO169	Eagle Town, Colorado	Allocations in Colorado
CO170	Eaton Town, Colorado	will be made in
CO171	Eckley Town, Colorado	accordance with the
CO172	Edgewater City, Colorado	Colorado Opioids
CO173	Elizabeth Town, Colorado	Settlement Memorandum
CO174	Empire Town, Colorado	of Understanding.
CO175	Estes Park Town, Colorado	
CO176	Fairplay Town, Colorado	
C0177	Flagler Town, Colorado	
CO178	Fleming Town, Colorado	
CO179	Florence City, Colorado	
CO180	Fort Lupton City, Colorado	
CO181	Fowler Town, Colorado	
CO182	Foxfield Town, Colorado	
CO182	Fraser Town, Colorado	
CO184	Frisco Town, Colorado	
CO185	Garden City Town, Colorado	
CO186	Genoa Town, Colorado	
CO180	Georgetown Town, Colorado	
CO188	Gilcrest Town, Colorado	
CO189	Glendale City, Colorado	
CO199	Glenwood Springs City, Colorado	
CO190	Granada Town, Colorado	
CO192	Granby Town, Colorado	
CO192	Grand Lake Town, Colorado	
CO194	Green Mountain Falls Town,	
00177	Colorado	

State ID	Qualifying Subdivision	Consolidated State Allocation
CO195	Grover Town, Colorado	
CO196	Gunnison City, Colorado	
CO197	Gypsum Town, Colorado	
CO198	Hartman Town, Colorado	
CO199	Haswell Town, Colorado	
CO200	Haxtun Town, Colorado	
CO201	Hayden Town, Colorado	
CO202	Hillrose Town, Colorado	
CO203	Holly Town, Colorado	
CO204	Holyoke City, Colorado	
CO205	Hooper Town, Colorado	
CO206	Hot Sulphur Springs Town,	
00200	Colorado	
CO207	Hotchkiss Town, Colorado	
CO208	Hugo Town, Colorado	
CO209	Idaho Springs City, Colorado	
CO210	Ignacio Town, Colorado	
CO211	Iliff Town, Colorado	
CO212	Jamestown Town, Colorado	
CO213	Julesburg Town, Colorado	
CO214	Keenesburg Town, Colorado	
CO215	Kersey Town, Colorado	
CO216	Kim Town, Colorado	Allocations in Colorado
CO217	Kiowa Town, Colorado	will be made in
CO218	Kit Carson Town, Colorado	accordance with the
CO219	Kremmling Town, Colorado	Colorado Opioids
CO220	La Jara Town, Colorado	Settlement Memorandum
CO221	La Junta City, Colorado	of Understanding.
CO222	La Salle Town, Colorado	
CO223	La Veta Town, Colorado	
CO224	Lake City Town, Colorado	
CO225	Lakeside Town, Colorado	
CO226	Lamar City, Colorado	
CO227	Larkspur Town, Colorado	
CO228	Las Animas City, Colorado	
CO229	Leadville City, Colorado	
CO230	Limon Town, Colorado	
CO231	Lochbuie Town, Colorado	
CO232	Log Lane Village Town, Colorado	
CO233	Lyons Town, Colorado	
CO234	Manassa Town, Colorado	
CO235	Mancos Town, Colorado	
CO236	Manitou Springs City, Colorado	
CO237	Manzanola Town, Colorado	
CO238	Marble Town, Colorado	
CO238	Mead Town, Colorado	
CO240		
	Meeker Town, Colorado	
CO241	Merino Town, Colorado Millikan Town, Colorado	
CO242	Milliken Town, Colorado	

State ID	Qualifying Subdivision	Consolidated State Allocation
CO243	Minturn Town, Colorado	
CO244	Moffat Town, Colorado	
CO245	Monte Vista City, Colorado	
CO246	Montezuma Town, Colorado	
CO247	Monument Town, Colorado	
CO248	Morrison Town, Colorado	
CO249	Mount Crested Butte Town, Colorado	
CO250	Mountain View Town, Colorado	
CO251	Mountain Village Town, Colorado	
CO252	Naturita Town, Colorado	
CO253	Nederland Town, Colorado	
CO254	New Castle Town, Colorado	
CO255	Norwood Town, Colorado	
CO256	Nucla Town, Colorado	
CO257	Nunn Town, Colorado	
CO258	Oak Creek Town, Colorado	
CO259	Olathe Town, Colorado	
CO260	Olney Springs Town, Colorado	
CO261	Ophir Town, Colorado	
CO262	Orchard City Town, Colorado	
CO263	Ordway Town, Colorado	
CO264	Otis Town, Colorado	Allocations in Colorado
CO265	Ouray City, Colorado	will be made in
CO266	Ovid Town, Colorado	accordance with the
CO267	Pagosa Springs Town, Colorado	Colorado Opioids
CO268	Palisade Town, Colorado	Settlement Memorandum
CO269	Palmer Lake Town, Colorado	of Understanding.
CO270	Paoli Town, Colorado	
CO271	Paonia Town, Colorado	
CO272	Parachute Town, Colorado	
CO273	Peetz Town, Colorado	
CO274	Pierce Town, Colorado	
CO275	Pitkin Town, Colorado	
CO276	Platteville Town, Colorado	
CO277	Poncha Springs Town, Colorado	
CO278	Pritchett Town, Colorado	
CO279	Ramah Town, Colorado	
CO280	Rangely Town, Colorado	
CO281	Raymer (New Raymer) Town,	
	Colorado	
CO282	Red Cliff Town, Colorado	
CO283	Rico Town, Colorado	
CO284	Ridgway Town, Colorado	
CO285	Rifle City, Colorado	
CO286	Rockvale Town, Colorado	
CO287	Rocky Ford City, Colorado	
CO288	Romeo Town, Colorado	
CO289	Rye Town, Colorado	

State ID	Qualifying Subdivision	Consolidated State Allocation
CO290	Saguache Town, Colorado	
CO291	Salida City, Colorado	
CO292	San Luis Town, Colorado	
CO293	Sanford Town, Colorado	
CO294	Sawpit Town, Colorado	
CO295	Sedgwick Town, Colorado	
CO296	Seibert Town, Colorado	
CO297	Severance Town, Colorado	
CO298	Sheridan Lake Town, Colorado	
CO299	Silt Town, Colorado	
CO300	Silver Cliff Town, Colorado	
CO301	Silver Plume Town, Colorado	
CO302	Silverthorne Town, Colorado	
CO303	Silverton Town, Colorado	
CO304	Simla Town, Colorado	
CO305	Snowmass Village Town,	
	Colorado	
CO306	South Fork Town, Colorado	
CO307	Springfield Town, Colorado	
CO308	Starkville Town, Colorado	Allocations in Colorado
CO309	Stratton Town, Colorado	will be made in
CO310	Sugar City Town, Colorado	accordance with the
CO311	Swink Town, Colorado	Colorado Opioids
CO312	Telluride Town, Colorado	Settlement Memorandum
CO313	Timnath Town, Colorado	of Understanding.
CO314	Trinidad City, Colorado	e
CO315	Two Buttes Town, Colorado	
CO316	Vail Town, Colorado	
CO317	Victor City, Colorado	
CO318	Vilas Town, Colorado	
CO319	Vona Town, Colorado	
CO320	Walden Town, Colorado	
CO321	Walsenburg City, Colorado	
CO322	Walsh Town, Colorado	
CO323	Ward Town, Colorado	
CO324	Westcliffe Town, Colorado	
CO325	Wiggins Town, Colorado	
CO326	Wiley Town, Colorado	
CO327	Williamsburg Town, Colorado	
CO328	Winter Park Town, Colorado	
CO329	Woodland Park City, Colorado	
CO330	Wray City, Colorado	
CO331	Yampa Town, Colorado	
CO332	Yuma City, Colorado	

State ID	Qualifying Subdivision	Consolidated State Allocation
CT1	Andover Town, Connecticut	0.0513214640%
CT2	Ansonia City, Connecticut	0.5316052437%
CT3	Ashford Town, Connecticut	0.1096965130%
CT4	Avon Town, Connecticut	0.5494886534%
CT5	Barkhamsted Town, Connecticut	0.0620629520%
CT6	Beacon Falls Town, Connecticut	0.1953947308%
CT7	Berlin Town, Connecticut	0.5215629385%
CT8	Bethany Town, Connecticut	0.1039156068%
CT9	Bethel Town, Connecticut	0.3522422145%
CT10	Bethlehem Town, Connecticut	0.0078647202%
CT11	Bloomfield Town, Connecticut	0.4888368136%
CT12	Bolton Town, Connecticut	0.1520831395%
CT13	Bozrah Town, Connecticut	0.0582057867%
CT14	Branford Town, Connecticut	0.8903816954%
CT15	Bridgeport City, Connecticut	3.2580743095%
CT16	Bridgewater Town, Connecticut	0.0118125935%
CT17	Bristol City, Connecticut	1.3355768908%
CT18	Brookfield Town, Connecticut	0.3087903124%
CT19	Brooklyn Town, Connecticut	0.1880661562%
CT20	Burlington Town, Connecticut	0.2348761319%
CT21	Canaan Town, Connecticut	0.0343343640%
CT22	Canterbury Town, Connecticut	0.1354310071%
CT23	Canton Town, Connecticut	0.2669011966%
CT24	Chaplin Town, Connecticut	0.0523959290%
CT25	Cheshire Town, Connecticut	0.9783113499%
CT26	Chester Town, Connecticut	0.0772387574%
CT27	Clinton Town, Connecticut	0.5348726093%
CT28	Colchester Town, Connecticut	0.6134395770%
CT29	Colebrook Town, Connecticut	0.0296870114%
CT30	Columbia Town, Connecticut	0.1005666237%
CT31	Cornwall Town, Connecticut	0.0486027928%
CT32	Coventry Town, Connecticut	0.3460011479%
CT33	Cromwell Town, Connecticut	0.4750451453%
CT34	Danbury City, Connecticut	1.1556465907%
CT35	Darien Town, Connecticut	0.6429649345%
CT36	Deep River Town, Connecticut	0.0924563595%
CT37	Derby City, Connecticut	0.3503125449%
CT38	Durham Town, Connecticut	0.0079309232%
СТ39	East Granby Town, Connecticut	0.1455975170%
CT40	East Haddam Town, Connecticut	0.3145696377%
CT41	East Hampton Town, Connecticut	0.4637546663%
CT42	East Hartford Town, Connecticut	1.2645454069%
CT43	East Haven Town, Connecticut	0.8590923735%
CT44	East Lyme Town, Connecticut	0.6375826296%
CT45	East Windsor Town, Connecticut	0.2419743793%
CT46	Eastford Town, Connecticut	0.0446651958%
CT47	Easton Town, Connecticut	0.1354961231%
CT48	Ellington Town, Connecticut	0.4010047839%
CT49	Enfield Town, Connecticut	0.9173431190%



State ID	Qualifying Subdivision	Consolidated State Allocation
CT50	Essex Town, Connecticut	0.1431870357%
CT51	Fairfield Town, Connecticut	1.4212308415%
CT52	Farmington Town, Connecticut	0.6572091547%
CT53	Franklin Town, Connecticut	0.0446032416%
CT54	Glastonbury Town, Connecticut	1.0420644550%
CT55	Goshen Town, Connecticut	0.0030464255%
CT56	Granby Town, Connecticut	0.2928405247%
CT57	Greenwich Town, Connecticut	1.5644702467%
CT58	Griswold Town, Connecticut	0.3865570141%
CT59	Groton Town, Connecticut	1.4033874500%
CT60	Guilford Town, Connecticut	0.8399392493%
CT61	Haddam Town, Connecticut	0.0151716553%
CT62	Hamden Town, Connecticut	1.7724359413%
CT63	Hampton Town, Connecticut	0.0429454985%
CT64	Hartford City, Connecticut	5.3268549899%
CT65	Hartland Town, Connecticut	0.0359782738%
CT66	Harwinton Town, Connecticut	0.0126363764%
CT67	Hebron Town, Connecticut	0.1593443254%
CT68	Kent Town, Connecticut	0.0835899976%
CT69	Killingly Town, Connecticut	0.6116898413%
CT70	Killingworth Town, Connecticut	0.2652963170%
CT71	Lebanon Town, Connecticut	0.2746607824%
CT72		0.5514380850%
CT72 CT73	Ledyard Town, Connecticut	0.1156355161%
	Lisbon Town, Connecticut	
CT74 CT75	Litchfield Town, Connecticut	0.3481982974%
CT75	Lyme Town, Connecticut	0.0023141411%
CT76	Madison Town, Connecticut	0.7594223560%
CT77	Manchester Town, Connecticut	1.3929765818%
CT78	Mansfield Town, Connecticut	0.3058754037%
CT79	Marlborough Town, Connecticut	0.0766010346%
CT80	Meriden City, Connecticut	1.8508778149%
CT81	Middlebury Town, Connecticut	0.0276033951%
CT82	Middlefield Town, Connecticut	0.0075627554%
CT83	Middletown City, Connecticut	1.5343128975%
CT84	Milford City, Connecticut	1.8215679630%
CT85	Monroe Town, Connecticut	0.4307375445%
CT86	Montville Town, Connecticut	0.5806185940%
CT87	Morris Town, Connecticut	0.0099785725%
CT88	Naugatuck Borough, Connecticut	1.0644527326%
CT89	New Britain City, Connecticut	1.5740557511%
CT90	New Canaan Town, Connecticut	0.6136187204%
CT91	New Fairfield Town, Connecticut	0.2962030448%
CT92	New Hartford Town, Connecticut	0.1323482193%
CT93	New Haven City, Connecticut	5.8061427601%
CT94	New London City, Connecticut	1.0536729060%
CT95	New Milford Town, Connecticut	1.0565475001%
CT96	Newington Town, Connecticut	0.7132456565%
СТ97	Newtown, Connecticut	0.5964476353%
CT98	Norfolk Town, Connecticut	0.0442819100%



State ID	Qualifying Subdivision	Consolidated State Allocation
СТ99	North Branford Town,	0.4795791623%
	Connecticut	
CT100	North Canaan Town, Connecticut	0.0913148022%
CT101	North Haven Town, Connecticut	0.7922543069%
CT102	North Stonington Town,	0.1803885830%
	Connecticut	
CT103	Norwalk City, Connecticut	1.5918210823%
CT104	Norwich City, Connecticut	1.1639182124%
CT105	Old Lyme Town, Connecticut	0.0247921386%
CT106	Old Saybrook Town, Connecticut	0.4181170767%
CT107	Orange Town, Connecticut	0.3683598812%
CT108	Oxford Town, Connecticut	0.3955127994%
CT109	Plainfield Town, Connecticut	0.5352043161%
CT110	Plainville Town, Connecticut	0.3937549612%
CT111	Plymouth Town, Connecticut	0.4213382978%
CT112	Pomfret Town, Connecticut	0.1174722050%
CT113	Portland Town, Connecticut	0.3205523149%
CT114	Preston Town, Connecticut	0.1319895374%
CT115	Prospect Town, Connecticut	0.3056173107%
CT116	Putnam Town, Connecticut	0.2953254103%
CT117	Redding Town, Connecticut	0.1726435223%
CT118	Ridgefield Town, Connecticut	0.6645173744%
CT119	Rocky Hill Town, Connecticut	0.3929175425%
CT120	Roxbury Town, Connecticut	0.0037924445%
CT121	Salem Town, Connecticut	0.1075219911%
CT122	Salisbury Town, Connecticut	0.1052257347%
CT123	Scotland Town, Connecticut	0.0395212218%
CT124	Seymour Town, Connecticut	0.5301171581%
CT125	Sharon Town, Connecticut	0.0761294123%
CT126	Shelton City, Connecticut	0.5601099879%
CT127	Sherman Town, Connecticut	0.0494382353%
CT128	Simsbury Town, Connecticut	0.6988446241%
CT129	Somers Town, Connecticut	0.2491740063%
CT130	South Windsor Town, Connecticut	0.7310935932%
CT131	Southbury Town, Connecticut	0.0581965974%
CT132	Southington Town, Connecticut	0.9683065927%
CT133	Sprague Town, Connecticut	0.0874709763%
CT134	Stafford Town, Connecticut	0.3388202949%
CT135	Stamford City, Connecticut	2.9070395589%
CT136	Sterling Town, Connecticut	0.0949826467%
CT137	Stonington Town, Connecticut	0.5576891315%
CT138	Stratford Town, Connecticut	0.9155695700%
CT139	Suffield Town, Connecticut	0.3402792315%
CT140	Thomaston Town, Connecticut	0.2664061562%
CT141	Thompson Town, Connecticut	0.2673479187%
CT142	Tolland Town, Connecticut	0.4342020371%
CT143	Torrington City, Connecticut	1.3652460176%
CT144	Trumbull Town, Connecticut	0.7617744403%
CT145	Union Town, Connecticut	0.0153941764%
	•	



State ID	Qualifying Subdivision	Consolidated State Allocation
CT146	Vernon Town, Connecticut	0.7027162157%
CT147	Voluntown, Connecticut	0.0733181557%
CT148	Wallingford Town, Connecticut	1.5350353996%
CT149	Warren Town, Connecticut	0.0489758024%
CT150	Washington Town, Connecticut	0.1553517897%
CT151	Waterbury City, Connecticut	4.6192219654%
CT152	Waterford Town, Connecticut	0.7608802056%
CT153	Watertown, Connecticut	0.6868118808%
CT154	West Hartford Town, Connecticut	1.6216697477%
CT155	West Haven City, Connecticut	1.4026972589%
CT156	Westbrook Town, Connecticut	0.2586999280%
CT157	Weston Town, Connecticut	0.3664201329%
CT158	Westport Town, Connecticut	0.8921084083%
CT159	Wethersfield Town, Connecticut	0.6208707168%
CT160	Willington Town, Connecticut	0.0975268185%
CT161	Wilton Town, Connecticut	0.6378099925%
CT162	Winchester Town, Connecticut	0.3760305376%
CT163	Windham Town, Connecticut	1.0108949901%
CT164	Windsor Locks Town, Connecticut	0.3174167624%
CT165	Windsor Town, Connecticut	0.7548324123%
CT166	Wolcott Town, Connecticut	0.5443693820%
CT167	Woodbridge Town, Connecticut	0.2435300513%
CT168	Woodbury Town, Connecticut	0.3411988605%
CT169	Woodmont Borough, Connecticut	0.0173159412%
CT170	Woodstock Town, Connecticut	0.1817110623%



State ID	Qualifying Subdivision	Consolidated State Allocation
DE1	Dover City, Delaware	25.0000000% (\$1.00)
DE2	Kent County, Delaware	25.0000000% (\$1.00)
DE3	Middletown, Delaware	0.000000000%
DE4	Milford City, Delaware	0.000000000%
DE5	New Castle County, Delaware	0.000000000%
DE6	Newark City, Delaware	0.000000000%
DE7	Seaford City, Delaware	25.0000000% (\$1.00)
DE8	Smyrna Town, Delaware	0.000000000%
DE9	Sussex County, Delaware	25.0000000% (\$1.00)
DE10	Wilmington City, Delaware	0.000000000%



State ID	Qualifying Subdivision	Consolidated State Allocation
GA1	Acworth City, Georgia	0.1010066057%
GA2	Adel City, Georgia	0.0545649432%
GA3	Albany City, Georgia	0.3157843012%
GA4	Alma City, Georgia	0.0720108615%
GA5	Alpharetta City, Georgia	0.2110377863%
GA6	Americus City, Georgia	0.0651732444%
GA7	Appling County, Georgia	0.1891925647%
GA8	Arlington City, Georgia	0.0057755147%
GA9	Athens-Clarke County Unified	1.3856330305%
	Government, Georgia	
GA10	Atkinson County, Georgia	0.0986720780%
GA11	Atlanta City, Georgia	2.9922320659%
GA12	Augusta-Richmond County	2.7761021713%
	Consolidated Government,	
	Georgia	
GA13	Bacon County, Georgia	0.1326313298%
GA14	Bainbridge City, Georgia	0.0569861790%
GA15	Baker County, Georgia	0.0138992540%
GA16	Baldwin County, Georgia	0.2940093402%
GA17	Banks County, Georgia	0.2108287241%
GA18	Barrow County, Georgia	0.7562315570%
GA19	Bartow County, Georgia	1.0945235112%
GA20	Ben Hill County, Georgia	0.0834031458%
GA21	Berrien County, Georgia	0.1225733642%
GA22	Blackshear City, Georgia	0.0349161927%
GA23	Blakely City, Georgia	0.0158441397%
GA24	Bleckley County, Georgia	0.1430561858%
GA25	Brantley County, Georgia	0.2875410777%
GA26	Braselton Town, Georgia	0.0371467624%
GA27	Brookhaven City, Georgia	0.0913450445%
GA28	Brooks County, Georgia	0.1455943886%
GA29	Brunswick City, Georgia	0.1020085339%
GA30	Bryan County, Georgia	0.2289883650%
GA31	Buford City, Georgia	0.0023586547%
GA32	Bulloch County, Georgia	0.4088475182%
GA32 GA33	Burke County, Georgia	0.1875413288%
GA34	Butts County, Georgia	0.3178860983%
GA35	Calhoun City, Georgia	0.1780085402%
GA36	Calhoun County, Georgia	0.0360783561%
GA30 GA37	Camben County, Georgia	0.3387009665%
GA38		0.0990882539%
GA39	Candler County, Georgia	0.1378274535%
GA40	Canton City, Georgia	1.4108548814%
	Carroll County, Georgia	
GA41 GA42	Carrollton City, Georgia	0.4395018339%
GA42	Cartersville City, Georgia	0.2991406477%
GA43	Catoosa County, Georgia	1.0548339612%
GA44	Chamblee City, Georgia	0.0537051979%
GA45	Charlton County, Georgia	0.1046313818%
GA46	Chatham County, Georgia	1.4544033708%



GA47Chattooga County, Georgia0.33175131GA48Cherokee County, Georgia2.11906838GA49Clarkston City, Georgia0.01752534GA50Clay County, Georgia0.02746371GA51Clayton County, Georgia1.67288813GA52Clinch County, Georgia0.06172068GA53Cobb County, Georgia5.85808019GA54Coffee County, Georgia0.41647559GA55College Park City, Georgia0.18059963	
GA48Cherokee County, Georgia2.11906838GA49Clarkston City, Georgia0.01752534GA50Clay County, Georgia0.02746371GA51Clayton County, Georgia1.67288813GA52Clinch County, Georgia0.06172068GA53Cobb County, Georgia5.85808019GA54Coffee County, Georgia0.41647559	09%
GA49Clarkston City, Georgia0.01752534GA50Clay County, Georgia0.02746371GA51Clayton County, Georgia1.67288813GA52Clinch County, Georgia0.06172068GA53Cobb County, Georgia5.85808019GA54Coffee County, Georgia0.41647559	51%
GA50Clay County, Georgia0.02746371GA51Clayton County, Georgia1.67288813GA52Clinch County, Georgia0.06172068GA53Cobb County, Georgia5.85808019GA54Coffee County, Georgia0.41647559	81%
GA51Clayton County, Georgia1.67288813GA52Clinch County, Georgia0.06172068GA53Cobb County, Georgia5.85808019GA54Coffee County, Georgia0.41647559	04%
GA52Clinch County, Georgia0.06172068GA53Cobb County, Georgia5.85808019GA54Coffee County, Georgia0.41647559	
GA53Cobb County, Georgia5.85808019GA54Coffee County, Georgia0.41647559	
GA54 Coffee County, Georgia 0.41647559	67%
GA56 Colquitt County, Georgia 0.25786123	
GA57 Columbia County, Georgia 1.29057306	
GA58 Columbus City, Georgia 1.82271402	
GA59 Conyers City, Georgia 0.12022319	
GA60 Cook County, Georgia 0.09734056	
GA61 Cordele City, Georgia 0.05839895	
GA62 Covington City, Georgia 0.19690843	
GA63 Coweta County, Georgia 0.97672763	
GA64 Crawford County, Georgia 0.12825695	
GA65 Crisp County, Georgia 0.12966589	
GA66 Cusseta-Chattahoochee County 0.06955386	
Unified Government, Georgia	0070
GA67 Dade County, Georgia 0.17994654	90%
GA68 Dallas City, Georgia 0.09167766	
GA69 Dalton City, Georgia 0.36280925	
GA70 Damascus City, Georgia 0.00050403	
GA71 Dawson City, Georgia 0.01386962	
GA72 Dawson Courty, Georgia 0.31927824	
GA73 Decatur City, Georgia 0.10403405	
GA74 Decatur County, Georgia 0.16333710	
GA75 Dekalb County, Georgia 4.05796029	
GA76 Demorest City, Georgia 0.02335398	
GA77 Dodge County, Georgia 0.32283986	
GA78 Dooly County, Georgia 0.07589702	
GA79 Doraville City, Georgia 0.06194842	-
GA80 Dougherty County, Georgia 0.45191467	
GA81 Douglas City, Georgia 0.23643666	
GA82 Douglas Courty, Georgia 1.24112194	
GA83 Douglas County, Georgia 1.24112194 GA83 Douglasville City, Georgia 0.23132891	
GA84 Dublin City, Georgia 0.25152891	
GA85 Duluth City, Georgia 0.13980838 0.11744005	
GA89 Echols County, Georgia 0.02621873	
GA90 Effingham County, Georgia 0.43702930	
GA91 Elbert County, Georgia 0.26551172	
GA92 Emanuel County, Georgia 0.22784975	
GA93 Evans County, Georgia 0.11569597	
GA94 Fairburn City, Georgia 0.05425524	09%



State ID	Qualifying Subdivision	Consolidated State Allocation
GA95	Fannin County, Georgia	0.5651805280%
GA96	Fayette County, Georgia	0.6527012475%
GA97	Fayetteville City, Georgia	0.1201203794%
GA98	Fitzgerald City, Georgia	0.0569093853%
GA99	Floyd County, Georgia	0.9887350092%
GA100	Forest Park City, Georgia	0.1455200592%
GA101	Forsyth County, Georgia	1.7110664570%
GA102	Franklin County, Georgia	0.5550296650%
GA103	Fulton County, Georgia	3.2792330120%
GA104	Gainesville City, Georgia	0.3640437388%
GA105	Georgetown-Quitman County Unified Government, Georgia	0.0176595651%
GA106	Gilmer County, Georgia	0.4239021158%
GA107	Glascock County, Georgia	0.0283662653%
GA108	Glynn County, Georgia	0.7968809706%
GA109	Gordon County, Georgia	0.4175279543%
GA110	Grady County, Georgia	0.1716497947%
GA111	Greene County, Georgia	0.1737385827%
GA112	Griffin City, Georgia	0.2287480123%
GA113	Grovetown City, Georgia	0.0632622854%
GA114	Gwinnett County, Georgia	4.8912732775%
GA115	Habersham County, Georgia	0.4635124652%
GA116	Hall County, Georgia	1.5772937095%
GA117	Hancock County, Georgia	0.0536800967%
GA118	Haralson County, Georgia	1.0934912667%
GA119	Harris County, Georgia	0.2037540782%
GA120	Hart County, Georgia	0.2935398099%
GA121	Heard County, Georgia	0.1232058232%
GA122	Henry County, Georgia	1.9715208583%
GA123	Hinesville City, Georgia	0.2572364025%
GA124	Holly Springs City, Georgia	0.0823108417%
GA125	Houston County, Georgia	0.8378076437%
GA126	Irwin County, Georgia	0.0610553841%
GA127	Jackson County, Georgia	0.9201220386%
GA128	Jasper County, Georgia	0.1152245534%
GA129	Jeff Davis County, Georgia	0.3659791686%
GA130	Jefferson City, Georgia	0.0881783943%
GA131	Jefferson County, Georgia	0.1517559349%
GA132	Jenkins County, Georgia	0.0808740550%
GA133	Johns Creek City, Georgia	0.1877697040%
GA134	Johnson County, Georgia	0.0876584323%
GA135	Jones County, Georgia	0.2773521617%
GA136	Kennesaw City, Georgia	0.1446191663%
GA130 GA137	Kingsland City, Georgia	0.1313198199%
GA137 GA138	Lagrange City, Georgia	0.2069622772%
GA138 GA139	Lakeland City, Georgia	0.0155232109%
GA140	Lamar County, Georgia	0.2083015245%
GA140 GA141	Laniar County, Georgia	0.0574613256%
GA141 GA142	Laurens County, Georgia	0.5249834521%
UA142	Laurens County, Georgia	0.527903452170



State ID	Qualifying Subdivision	Consolidated State Allocation
GA143	Lawrenceville City, Georgia	0.1647173317%
GA144	Lee County, Georgia	0.2162850866%
GA145	Liberty County, Georgia	0.2931642086%
GA146	Lilburn City, Georgia	0.0538355752%
GA147	Lincoln County, Georgia	0.1000487479%
GA148	Loganville City, Georgia	0.1468681321%
GA149	Long County, Georgia	0.1216766548%
GA150	Lowndes County, Georgia	0.6253829866%
GA151	Lumpkin County, Georgia	0.3139555802%
GA152	Macon County, Georgia	0.1110857755%
GA153	Macon-Bibb County Unified	2.0265214623%
C A 154	Government, Georgia	0 51144240010/
GA154	Madison County, Georgia	0.5114434091%
GA155	Marietta City, Georgia	0.7354006996%
GA156	Marion County, Georgia	0.0615218771%
GA157	McDonough City, Georgia	0.0803644086%
GA158	McDuffie County, Georgia	0.2216409869%
GA159	McIntosh County, Georgia	0.1678759014%
GA160	Meriwether County, Georgia	0.2015834534%
GA161	Milledgeville City, Georgia	0.1343842887%
GA162	Miller County, Georgia	0.0562389307%
GA163	Milton City, Georgia	0.0765630644%
GA164	Mitchell County, Georgia	0.1842864232%
GA165	Monroe City, Georgia	0.1616058698%
GA166	Monroe County, Georgia	0.2463868890%
GA167	Montgomery County, Georgia	0.0685440855%
GA168	Morgan County, Georgia	0.1807932852%
GA169	Moultrie City, Georgia	0.1150272968%
GA170	Murray County, Georgia	0.5636808736%
GA171	Nashville City, Georgia	0.0288042758%
GA172	Newnan City, Georgia	0.2037973462%
GA173	Newton County, Georgia	0.6206699754%
GA174	Norcross City, Georgia	0.0762036242%
GA175	Oconee County, Georgia	0.2721000475%
GA176	Oglethorpe County, Georgia	0.1461658711%
GA177	Paulding County, Georgia	1.7495211188%
GA178	Peach County, Georgia	0.2319656673%
GA179	Peachtree City, Georgia	0.2219833492%
GA180	Peachtree Corners City, Georgia	0.2099400952%
GA181	Perry City, Georgia	0.0954580908%
GA182	Pickens County, Georgia	0.3905362384%
GA183	Pierce County, Georgia	0.2012068205%
GA184	Pike County, Georgia	0.1072270653%
GA185	Polk County, Georgia	0.7130941429%
GA186	Pooler City, Georgia	0.0516303360%
GA187	Powder Springs City, Georgia	0.0633430906%
GA188	Pulaski County, Georgia	0.1671565625%
GA189	Putnam County, Georgia	0.2061208707%
GA190	Rabun County, Georgia	0.3170130000%



State ID	Qualifying Subdivision	Consolidated State Allocation
GA191	Randolph County, Georgia	0.0382245100%
GA192	Richmond Hill City, Georgia	0.0716382402%
GA193	Riverdale City, Georgia	0.0684460876%
GA194	Rockdale County, Georgia	0.7947696030%
GA195	Rome City, Georgia	0.3719383578%
GA196	Roswell City, Georgia	0.2174642134%
GA197	Sandy Springs City, Georgia	0.2590143480%
GA198	Savannah City, Georgia	1.1246685243%
GA199	Schley County, Georgia	0.0238356678%
GA200	Screven County, Georgia	0.1132053955%
GA201	Seminole County, Georgia	0.0804817769%
GA202	Smyrna City, Georgia	0.2661908888%
GA203	Snellville City, Georgia	0.0758688840%
GA204	Spalding County, Georgia	0.5900646014%
GA205	Springfield City, Georgia	0.0124802329%
GA206	St. Marys City, Georgia	0.0962803562%
GA207	Statesboro City, Georgia	0.1844690660%
GA208	Stephens County, Georgia	0.7520555284%
GA209	Stewart County, Georgia	0.0419742764%
GA210	Stockbridge City, Georgia	0.0302698888%
GA211	Sugar Hill City, Georgia	0.0106058369%
GA212	Sumter County, Georgia	0.1314426325%
GA213	Suwanee City, Georgia	0.0700562332%
GA214	Talbot County, Georgia	0.0410357316%
GA215	Taliaferro County, Georgia	0.0068637499%
GA216	Tattnall County, Georgia	0.2930768128%
GA217	Taylor County, Georgia	0.0819435502%
GA218	Telfair County, Georgia	0.1855378735%
GA219	Terrell County, Georgia	0.0334710962%
GA220	Thomas County, Georgia	0.2077911904%
GA221	Thomasville City, Georgia	0.1281973547%
GA222	Tift County, Georgia	0.2088288220%
GA223	Tifton City, Georgia	0.1416502311%
GA224	Toombs County, Georgia	0.2423104056%
GA225	Towns County, Georgia	0.2454408368%
GA226	Treutlen County, Georgia	0.0571447522%
GA227	Troup County, Georgia	0.4334095739%
GA228	Tucker City, Georgia	0.0615225648%
GA229	Turner County, Georgia	0.0490657711%
GA230	Twiggs County, Georgia	0.0640416265%
GA231	Union City, Georgia	0.1531538090%
GA232	Union County, Georgia	0.2949759089%
GA233	Upson County, Georgia	0.3355566667%
GA234	Valdosta City, Georgia	0.2598246932%
GA235	Vidalia City, Georgia	0.1252530050%
GA236	Villa Rica City, Georgia	0.1397113628%
GA230 GA237	Walker County, Georgia	0.8453605309%
GA237 GA238	Walton County, Georgia	0.8194381956%
GA239	Ware County, Georgia	0.5170078559%
	mare county, coorgiu	0.0170070000770



State ID	Qualifying Subdivision	Consolidated State Allocation
GA240	Warner Robins City, Georgia	0.3969845574%
GA241	Warren County, Georgia	0.0447828045%
GA242	Warwick City, Georgia	0.0103298381%
GA243	Washington County, Georgia	0.1959988913%
GA244	Waycross City, Georgia	0.1358274367%
GA245	Wayne County, Georgia	0.6609347902%
GA246	Webster County Unified	0.0143656323%
	Government, Georgia	
GA247	Wheeler County, Georgia	0.0675300652%
GA248	White County, Georgia	0.3873386988%
GA249	Whitfield County, Georgia	0.7644288806%
GA250	Wilcox County, Georgia	0.0828696590%
GA251	Wilkes County, Georgia	0.0976306068%
GA252	Wilkinson County, Georgia	0.0847297279%
GA253	Winder City, Georgia	0.2007720766%
GA254	Woodbury City, Georgia	0.0085236394%
GA255	Woodstock City, Georgia	0.1942956763%
GA256	Worth County, Georgia	0.1491832321%
GA257	Rincon town, Georgia	0.0275488139%
GA258	South Fulton City, Georgia	0.2561412300%
GA259	Stonecrest City, Georgia	0.0904388800%
GA260	Ashburn City, Georgia	0.0207294209%
GA261	Chatsworth City, Georgia	0.1226056863%
GA262	Dawsonville City, Georgia	0.0022440946%
GA263	Helen City, Georgia	0.0478552392%
GA264	Jackson City, Georgia	0.0568159148%
GA265	Ringgold City, Georgia	0.0585728853%



State ID	Qualifying Subdivision	Consolidated State Allocation
HI1	Hawaii County, Hawaii	18.2671692501%
HI2	Kalawao, Hawaii	0.0034501514%
HI3	Kauai County, Hawaii	5.7006273580%
HI4	Maui County, Hawaii	13.9979969296%
HI5	City and County of Honolulu, Hawaii	62.0307563109%



State ID	Qualifying Subdivision	Consolidated State Allocation
ID1	Ada County, Idaho	13.2776278333%
ID2	Adams County, Idaho	0.1446831902%
ID3	Ammon City, Idaho	0.0812916024%
ID4	Bannock County, Idaho	3.0595589832%
ID5	Bear Lake County, Idaho	0.6082712041%
ID6	Benewah County, Idaho	0.6526829809%
ID7	Bingham County, Idaho	1.6421270812%
ID8	Blackfoot City, Idaho	0.6283857401%
ID9	Blaine County, Idaho	0.9137717551%
ID10	Boise City, Idaho	12.7586409110%
ID11	Boise County, Idaho	0.3309644652%
ID12	Bonner County, Idaho	2.5987361786%
ID13	Bonneville County, Idaho	3.7761253875%
ID14	Boundary County, Idaho	0.8788284447%
ID15	Burley City, Idaho	0.4485975363%
ID16	Butte County, Idaho	0.1839745518%
ID17	Caldwell City, Idaho	1.1958553249%
ID18	Camas County, Idaho	0.0422073443%
ID19	Canyon County, Idaho	5.0120113688%
ID20	Caribou County, Idaho	0.4396183832%
ID21	Cassia County, Idaho	0.7270235866%
ID22	Chubbuck City, Idaho	0.4841935447%
ID23	Clark County, Idaho	0.0420924425%
ID24	Clearwater County, Idaho	0.4890418390%
ID25	Coeur D'Alene City, Idaho	2.7593778237%
ID26	Custer County, Idaho	0.2133243878%
ID27	Eagle City, Idaho	0.1711876661%
ID28	Elmore County, Idaho	0.8899512165%
ID29	Franklin County, Idaho	0.5753624958%
ID30	Fremont County, Idaho	0.5716071696%
ID31	Garden City, Idaho	0.5582782838%
ID32	Gem County, Idaho	1.3784025725%
ID33	Gooding County, Idaho	0.6966472013%
ID34	Hayden City, Idaho	0.0047132146%
ID35	Idaho County, Idaho	0.8474305547%
ID36	Idaho Falls City, Idaho	3.8875027578%
ID37	Jefferson County, Idaho	0.9842670749%
ID38	Jerome City, Idaho	0.4169017424%
ID39	Jerome County, Idaho	0.6223444291%
ID40	Kootenai County, Idaho	5.6394798565%
ID41	Kuna City, Idaho	0.1849461724%
ID42	Latah County, Idaho	1.2943861166%
ID43	Lemhi County, Idaho	0.4880814284%
ID44	Lewis County, Idaho	0.2882543555%
ID45	Lewiston City, Idaho	2.0176549375%
ID46	Lincoln County, Idaho	0.1930184422%
ID47	Madison County, Idaho	1.2748404845%
ID48	Meridian City, Idaho	2.4045650754%
ID49	Minidoka County, Idaho	0.9140620922%
,		



State ID	Qualifying Subdivision	Consolidated State Allocation
ID50	Moscow City, Idaho	0.6590552650%
ID51	Mountain Home City, Idaho	0.5706694591%
ID52	Nampa City, Idaho	3.3274647954%
ID53	Nez Perce County, Idaho	1.2765833482%
ID54	Oneida County, Idaho	0.2371656647%
ID55	Owyhee County, Idaho	0.5554298409%
ID56	Payette County, Idaho	1.2750728102%
ID57	Pocatello City, Idaho	2.9494898116%
ID58	Post Falls City, Idaho	0.6781328826%
ID59	Power County, Idaho	0.3505171035%
ID60	Preston City, Idaho	0.1496220047%
ID61	Rexburg City, Idaho	0.1336231941%
ID62	Shoshone County, Idaho	1.2841091340%
ID63	Star City, Idaho	0.0001322772%
ID64	Teton County, Idaho	0.4258195211%
ID65	Twin Falls City, Idaho	1.8245765222%
ID66	Twin Falls County, Idaho	3.3104301873%
ID67	Valley County, Idaho	0.8074710814%
ID68	Washington County, Idaho	0.4917358652%



State ID	Qualifying Subdivision	Consolidated State Allocation
IL1	Adams County, Illinois	
IL3	Addison Village, Illinois	
IL4	Alexander County, Illinois	
IL6	Algonquin Village, Illinois	
IL10	Anna City, Illinois	
IL13	Arlington Heights Village, Illinois	
IL14	Aurora City, Illinois	
IL19	Bartlett Village, Illinois	
IL22	Bedford Park Village, Illinois	
IL23	Belleville City, Illinois	
IL24	Bellwood Village, Illinois	
IL27	Bensenville Village, Illinois	
IL28	Benton City, Illinois	
IL30	Berkeley Village, Illinois	
IL31	Berwyn City, Illinois	
IL37	Bloomington City, Illinois	
IL39	Bolingbrook Village, Illinois	
IL40	Bond County, Illinois	
IL41	Boone County, Illinois	
IL46	Bridgeview Village, Illinois	
IL47	Broadview Village, Illinois	
IL49	Brown County, Illinois	Allocations in Illinois
IL51	Buffalo Grove Village, Illinois	will be made in
IL52	Burbank City, Illinois	accordance with the
IL53	Bureau County, Illinois	Illinois Opioid Allocation
IL56	Calhoun County, Illinois	Agreement.
IL57	Calumet City, Illinois	1 151 0 0 11 0 11 0
IL63	Carbondale City, Illinois	
IL65	Carol Stream Village, Illinois	
IL66	Carpentersville Village, Illinois	
IL67	Carroll County, Illinois	
IL70	Cass County, Illinois	
IL75	Champaign City, Illinois	
IL76	Champaign County, Illinois	
IL84	Chicago City, Illinois	
IL85	Chicago Heights City, Illinois	
IL86	Chicago Ridge Village, Illinois	
IL87	Christian County, Illinois	
IL88	Clark County, Illinois	
IL89	Clay County, Illinois	
IL90	Clinton County, Illinois	
IL90 IL91	Coles County, Illinois	
IL96	Cook County, Illinois	
IL90	Countryside City, Illinois	
IL100	Crawford County, Illinois	
IL100 IL104	Crystal Lake City, Illinois	
IL104 IL106	Cumberland County, Illinois	
11.100	Cumoenana County, IIIII018	

State ID	Qualifying Subdivision	Consolidated State Allocation
IL107	Danville City, Illinois	
IL110	De Witt County, Illinois	
IL111	Decatur City, Illinois	
IL114	Dekalb City, Illinois	
IL115	Dekalb County, Illinois	
IL117	Des Plaines City, Illinois	
IL120	Dolton Village, Illinois	
IL122	Douglas County, Illinois	
IL125	Downers Grove Village, Illinois	
IL127	Dupage County, Illinois	
IL131	Edgar County, Illinois	
IL132	Edwards County, Illinois	
IL136	Effingham County, Illinois	
IL138	Elgin City, Illinois	
IL141	Elk Grove Village, Illinois	
IL142	Elmhurst City, Illinois	
IL144	Evanston City, Illinois	
IL145	Evergreen Park Village, Illinois	
IL147	Fayette County, Illinois	
IL150	Ford County, Illinois	
IL151	Forest Park Village, Illinois	
IL155	Franklin County, Illinois	Allocations in Illinois
IL156	Franklin Park Village, Illinois	will be made in
IL160	Fulton County, Illinois	accordance with the
IL162	Galesburg City, Illinois	Illinois Opioid Allocation
IL163	Gallatin County, Illinois	Agreement.
IL168	Glendale Heights Village, Illinois	
IL169	Glenview Village, Illinois	
IL174	Granite City, Illinois	
IL177	Greene County, Illinois	
IL180	Grundy County, Illinois	
IL181	Gurnee Village, Illinois	
IL182	Hamilton County, Illinois	
IL183	Hancock County, Illinois	
IL184	Hanover Park Village, Illinois	
IL186	Hardin County, Illinois	
IL188	Harrisburg City, Illinois	
IL190	Harvey City, Illinois	
IL191	Harwood Heights Village, Illinois	
IL193	Henderson County, Illinois	
IL194	Henry County, Illinois	
IL195	Herrin City, Illinois	
IL199	Hillside Village, Illinois	
IL201	Hodgkins Village, Illinois	
IL202	Hoffman Estates Village, Illinois	
IL206	Iroquois County, Illinois	
IL207	Jackson County, Illinois	

State ID	Qualifying Subdivision	Consolidated State Allocation
IL210	Jasper County, Illinois	
IL211	Jefferson County, Illinois	
IL212	Jersey County, Illinois	
IL213	Jo Daviess County, Illinois	
IL214	Johnson County, Illinois	
IL215	Joliet City, Illinois	
IL218	Kane County, Illinois	
IL219	Kankakee City, Illinois	
IL220	Kankakee County, Illinois	
IL222	Kendall County, Illinois	
IL224	Knox County, Illinois	
IL225	La Grange Park Village, Illinois	
IL227	Lake County, Illinois	
IL233	Lasalle County, Illinois	
IL234	Lawrence County, Illinois	
IL235	Lee County, Illinois	
IL247	Livingston County, Illinois	
IL250	Logan County, Illinois	
IL251	Lombard Village, Illinois	
IL254	Lyons Township, Illinois	
IL255	Lyons Village, Illinois	
IL259	Macon County, Illinois	Allocations in Illinois
IL260	Macoupin County, Illinois	will be made in
IL261	Madison County, Illinois	accordance with the
IL266	Marion City, Illinois	Illinois Opioid Allocation
IL267	Marion County, Illinois	Agreement.
IL269	Marshall County, Illinois	8
IL270	Mason County, Illinois	
IL271	Massac County, Illinois	
IL275	Maywood Village, Illinois	
IL276	McCook Village, Illinois	
IL277	McDonough County, Illinois	
IL279	McHenry County, Illinois	
IL281	McLean County, Illinois	
IL283	Melrose Park Village, Illinois	
IL284	Menard County, Illinois	
IL285	Mercer County, Illinois	
IL286	Merrionette Park Village, Illinois	
IL287	Metropolis City, Illinois	
IL207 IL292	Moline City, Illinois	
IL292 IL295	Monroe County, Illinois	
IL295 IL296	Montgomery County, Illinois	
IL290	Morgan County, Illinois	
IL299 IL304	Moultrie County, Illinois	
IL304 IL305	Mount Prospect Village, Illinois	
IL303 IL307	Mundelein Village, Illinois	
IL307 IL309	Naperville City, Illinois	
1L307	rapervine City, Illilois	

State ID	Qualifying Subdivision	Consolidated State Allocation
IL317	Normal Town, Illinois	
IL322	North Riverside Village, Illinois	
IL323	Northbrook Village, Illinois	
IL325	Northlake City, Illinois	
IL329	Oak Lawn Village, Illinois	
IL331	Oak Park Village, Illinois	
IL333	Ogle County, Illinois	
IL334	Orland Park Village, Illinois	
IL337	Oswego Village, Illinois	
IL341	Palatine Village, Illinois	
IL342	Palos Heights City, Illinois	
IL343	Palos Hills City, Illinois	
IL346	Park Ridge City, Illinois	
IL347	Pekin City, Illinois	
IL350	Peoria City, Illinois	
IL351	Peoria County, Illinois	
IL352	Perry County, Illinois	
IL354	Piatt County, Illinois	
IL355	Pike County, Illinois	
IL356	Plainfield Village, Illinois	
IL360	Pope County, Illinois	
IL361	Posen Village, Illinois	Allocations in Illinois
IL362	Princeton City, Illinois	will be made in
IL365	Pulaski County, Illinois	accordance with the
IL366	Putnam County, Illinois	Illinois Opioid Allocation
IL367	Quincy City, Illinois	Agreement.
IL369	Randolph County, Illinois	
IL373	Richland County, Illinois	
IL376	River Forest Village, Illinois	
IL377	River Grove Village, Illinois	
IL380	Riverside Village, Illinois	
IL381	Rock Island City, Illinois	
IL382	Rock Island County, Illinois	
IL384	Rockford City, Illinois	
IL388	Romeoville Village, Illinois	
IL395	Saline County, Illinois	
IL396	Sangamon County, Illinois	
IL399	Schaumburg Village, Illinois	
IL400	Schiller Park Village, Illinois	
IL401	Schuyler County, Illinois	
IL402	Scott County, Illinois	
IL403	Sesser City, Illinois	
IL404	Shelby County, Illinois	
IL408	Skokie Village, Illinois	
IL413	Springfield City, Illinois	
IL414	St Clair County, Illinois	
IL415	St. Charles City, Illinois	

State ID	Qualifying Subdivision	Consolidated State Allocation
IL416	Stark County, Illinois	
IL417	Stephenson County, Illinois	
IL421	Stone Park Village, Illinois	
IL422	Streamwood Village, Illinois	
IL423	Streator City, Illinois	
IL425	Summit Village, Illinois	
IL431	Tazewell County, Illinois	
IL433	Tinley Park Village, Illinois	
IL436	Union County, Illinois	
IL437	Urbana City, Illinois	
IL438	Vermilion County, Illinois	
IL441	Wabash County, Illinois	Allocations in Illinois
IL442	Warren County, Illinois	will be made in
IL446	Washington County, Illinois	accordance with the
IL451	Waukegan City, Illinois	Illinois Opioid Allocation
IL453	Wayne County, Illinois	Agreement.
IL456	West Frankfort City, Illinois	
IL461	Wheaton City, Illinois	
IL463	Wheeling Village, Illinois	
IL464	White County, Illinois	
IL465	Whiteside County, Illinois	
IL466	Will County, Illinois	
IL467	Williamson County, Illinois	
IL470	Winnebago County, Illinois	
IL475	Woodford County, Illinois	
IL476	Woodridge Village, Illinois	
IL485	Cicero Town, Illinois	

State ID	Qualifying Subdivision	Consolidated State Allocation
IN1	Adams County, Indiana	0.3093066943%
IN2	Advance Town, Indiana	0.0005697863%
IN3	Akron Town, Indiana	0.0003285254%
IN4	Alamo Town, Indiana	0.0005749195%
IN5	Albany Town, Indiana	0.0256968486%
IN6	Albion Town, Indiana	0.0216621457%
IN7	Alexandria City, Indiana	0.1062420448%
IN8	Alfordsville Town, Indiana	0.0001539963%
IN9	Allen County, Indiana	1.5529191846%
IN10	Alton Town, Indiana	0.0000307993%
IN11	Altona Town, Indiana	0.0012473700%
IN12	Ambia Town, Indiana	0.0006519177%
IN13	Amboy Town, Indiana	0.0004825217%
IN14	Amo Town, Indiana	0.0005749195%
IN15	Anderson City, Indiana	1.3828918739%
IN16	Andrews Town, Indiana	0.0060520544%
IN17	Angola City, Indiana	0.0947539211%
IN18	Arcadia Town, Indiana	0.0063138481%
IN19	Argos Town, Indiana	0.0167907295%
IN20	Ashley Town, Indiana	0.0062368500%
IN21	Atlanta Town, Indiana	0.0011652386%
IN22	Attica City, Indiana	0.0207587007%
IN23	Auburn City, Indiana	0.1472615249%
IN24	Aurora City, Indiana	0.0094399730%
IN25	Austin City, Indiana	0.0232277747%
IN26	Avilla Town, Indiana	0.0199579200%
IN27	Avon Town, Indiana	0.0164108720%
IN22	Bainbridge Town, Indiana	0.0014783644%
IN29	Bargersville Town, Indiana	0.0121041089%
IN30	Bartholomew County, Indiana	1.1839235258%
IN31	Batesville City, Indiana	0.1547046792%
IN32	Battle Ground Town, Indiana	0.0136286722%
IN32	Bedford City, Indiana	0.3269803359%
IN34	Beech Grove City, Indiana	0.0544736232%
IN35	Benton County, Indiana	0.0744315432%
IN35 IN36	Berne City, Indiana	0.0028078658%
IN30 IN37	Bethany Town, Indiana	0.0002720601%
IN37 IN38	Beverly Shores Town, Indiana	0.0154458285%
IN38 IN39	Bicknell City, Indiana	0.0013295014%
IN39 IN40	Birdseye Town, Indiana	0.001329301478
IN40 IN41	Blackford County, Indiana	0.2715365360%
IN41 IN42	Bloomfield Town, Indiana	0.0042862302%
IN42 IN43	Bloomingdale Town, Indiana	0.0026025374%
IN43 IN44		
IN44 IN45	Bloomington City, Indiana Blountsville Town, Indiana	0.8390231543%
	Blountsville Town, Indiana	0.0002566605%
IN46	Bluffton City, Indiana	0.1002977878%
IN47	Boone County, Indiana	0.6762798684%
IN48	Boonville City, Indiana	0.1007854427%
IN49	Borden Town, Indiana	0.0017504246%



State ID	Qualifying Subdivision	Consolidated State Allocation
IN50	Boston Town, Indiana	0.0005697863%
IN51	Boswell Town, Indiana	0.0021097493%
IN52	Bourbon Town, Indiana	0.0173040505%
IN53	Brazil City, Indiana	0.0626816258%
IN54	Bremen Town, Indiana	0.0529387935%
IN55	Bristol Town, Indiana	0.0158462189%
IN56	Brook Town, Indiana	0.0037369768%
IN57	Brooklyn Town, Indiana	0.0065705086%
IN58	Brooksburg Town, Indiana	0.0009547770%
IN59	Brookston Town, Indiana	0.0116677860%
IN60	Brookville Town, Indiana	0.0538935705%
IN61	Brown County, Indiana	0.1879165471%
IN62	Brownsburg Town, Indiana	0.1125918254%
IN63	Brownstown, Indiana	0.0033622525%
IN64	Bruceville Town, Indiana	0.0002412609%
IN65	Bryant Town, Indiana	0.0003747243%
IN66	Bunker Hill Town, Indiana	0.0010985069%
IN67	Burket Town, Indiana	0.0011139065%
IN68	Burlington Town, Indiana	0.0063805799%
IN69	Burnettsville Town, Indiana	0.0004619889%
IN70	Burns Harbor Town, Indiana	0.0397977762%
IN71	Butler City, Indiana	0.0239156248%
IN72	Cadiz Town, Indiana	0.0002823265%
IN73	Cambridge City Town, Indiana	0.0241517525%
IN74	Camden Town, Indiana	0.0064216456%
IN75	Campbellsburg Town, Indiana	0.0081874698%
IN76	Cannelburg Town, Indiana	0.0002258612%
IN77	Cannelton City, Indiana	0.0018325559%
IN78	Carbon Town, Indiana	0.0026846688%
IN79	Carlisle Town, Indiana	0.0017658242%
IN80	Carmel City, Indiana	0.3676250917%
IN81	Carroll County, Indiana	0.1629794136%
IN82	Carthage Town, Indiana	0.0013141017%
IN83	Cass County, Indiana	0.3389612478%
IN84	Cayuga Town, Indiana	0.0078486779%
IN85	Cedar Grove Town, Indiana	0.0004055236%
IN86	Cedar Lake Town, Indiana	0.0511678360%
IN87	Center Point Town, Indiana	0.0016374940%
IN88	Centerville Town, Indiana	0.0350752231%
IN89	Chalmers Town, Indiana	0.0006827169%
IN90	Chandler Town, Indiana	0.0347518309%
IN91	Charlestown City, Indiana	0.0146039821%
IN92	Chesterfield Town, Indiana	0.0379036217%
IN93	Chesterton Town, Indiana	0.2160003384%
IN94	Chrisney Town, Indiana	0.0032339222%
IN95	Churubusco Town, Indiana	0.0000564653%
IN96	Cicero Town, Indiana	0.0173297165%
IN97	Clark County, Indiana	1.9376070659%
IN98	Clarks Hill Town, Indiana	0.0040603690%



State ID	Qualifying Subdivision	Consolidated State Allocation
IN99	Clarksville Town, Indiana	0.1071762890%
IN100	Clay City Town, Indiana	0.0057697279%
IN101	Clay County, Indiana	0.2954521608%
IN102	Claypool Town, Indiana	0.0024690740%
IN103	Clayton Town, Indiana	0.0006981165%
IN104	Clear Lake Town, Indiana	0.0019762858%
IN105	Clifford Town, Indiana	0.0002309944%
IN106	Clinton City, Indiana	0.0336584572%
IN107	Clinton County, Indiana	0.2744214000%
IN108	Cloverdale Town, Indiana	0.0050202793%
IN109	Coatesville Town, Indiana	0.0007494486%
IN110	Colfax Town, Indiana	0.0046147557%
IN111	Columbia City, Indiana	0.0886402681%
IN112	Columbus City, Indiana	0.0764283618%
IN113	Connersville City, Indiana	0.4636161164%
IN114	Converse Town, Indiana	0.0045736900%
IN115	Corunna Town, Indiana	0.0016374940%
IN116	Corydon Town, Indiana	0.0069811654%
IN117	Country Club Heights Town,	
	Indiana	0.0012217040%
IN118	Covington City, Indiana	0.0257122483%
IN119	Crandall Town, Indiana	0.0000153996%
IN120	Crane Town, Indiana	0.0015656290%
IN121	Crawford County, Indiana	0.1338946464%
IN122	Crawfordsville City, Indiana	0.2738413473%
IN123	Cromwell Town, Indiana	0.0034546502%
IN124	Crothersville Town, Indiana	0.0018222895%
IN125	Crown Point City, Indiana	0.1246189362%
IN126	Culver Town, Indiana	0.0289821030%
IN127	Cynthiana Town, Indiana	0.0032749879%
IN128	Dale Town, Indiana	0.0059750563%
IN129	Daleville Town, Indiana	0.0199784528%
IN130	Dana Town, Indiana	0.0050510785%
IN131	Danville Town, Indiana	0.0039474384%
IN132	Darlington Town, Indiana	0.0074790868%
IN133	Darmstadt Town, Indiana	0.0109491367%
IN134	Daviess County, Indiana	0.3758998260%
IN135	Dayton Town, Indiana	0.0114727241%
IN136	DeKalb County, Indiana	0.2773473296%
IN137	De Motte Town, Indiana	0.0070940960%
IN138	Dearborn County, Indiana	0.9577234994%
IN139	Decatur City, Indiana	0.0090909147%
IN140	Decatur County, Indiana	0.3533239690%
IN141	Decker Town, Indiana	0.0001231970%
IN141 IN142	Delaware County, Indiana	1.2035734533%
IN112 IN143	Delphi City, Indiana	0.0177249737%
IN113 IN144	Denver Town, Indiana	0.0006005856%
IN144 IN145	Dillsboro Town, Indiana	0.0060007223%
IN145	Dublin Town, Indiana	0.0051588759%
	L'actini i contra indiana	0.000100070770



State ID	Qualifying Subdivision	Consolidated State Allocation
IN147	Dubois County, Indiana	0.2728968366%
IN148	Dugger Town, Indiana	0.0023407437%
IN149	Dune Acres Town, Indiana	0.0046917538%
IN150	Dunkirk City, Indiana	0.0079872746%
IN151	Dunreith Town, Indiana	0.0003387919%
IN152	Dupont Town, Indiana	0.0039782377%
IN153	Dyer Town, Indiana	0.0533186510%
IN154	Earl Park Town, Indiana	0.0009188446%
IN155	East Chicago City, Indiana	0.4621018195%
IN156	East Germantown, Indiana	0.0015861619%
IN157	Eaton Town, Indiana	0.0166418664%
IN158	Economy Town, Indiana	0.0007648483%
IN159	Edgewood Town, Indiana	0.0243673473%
IN160	Edinburgh Town, Indiana	0.0198963215%
IN161	Edwardsport Town, Indiana	0.0001488631%
IN162	Elberfeld Town, Indiana	0.0031569241%
IN163	Elizabeth Town, Indiana	0.0000153996%
IN164	Elizabethtown, Indiana	0.0005133210%
IN165	Elkhart City, Indiana	0.5425802839%
IN166	Elkhart County, Indiana	1.1662652839%
IN167	Ellettsville Town, Indiana	0.0677789032%
IN168	Elnora Town, Indiana	0.0013551674%
IN169	Elwood City, Indiana	0.2112777853%
IN170	English Town, Indiana	0.0003747243%
IN171	Etna Green Town, Indiana	0.0033725189%
IN172	Evansville City, Indiana	1.9321196646%
IN173	Fairland Town, Indiana	0.0005133210%
IN174	Fairmount Town, Indiana	0.0104409489%
IN175	Fairview Park Town, Indiana	0.0093373088%
IN176	Farmersburg Town, Indiana	0.0039731044%
IN177	Farmland Town, Indiana	0.0182074954%
IN178	Fayette County, Indiana	0.2945127834%
IN179	Ferdinand Town, Indiana	0.0189415444%
IN179	Fillmore Town, Indiana	0.0010420416%
IN180	Fishers City, Indiana	0.1521842732%
IN101 IN182	Flora Town, Indiana	0.0175966435%
IN102	Floyd County, Indiana	1.5760956272%
IN184	Fort Branch Town, Indiana	0.0073250905%
IN185	Fort Wayne City, Indiana	2.7340040454%
IN185	Fortville Town, Indiana	0.0152712994%
IN180 IN187	Fountain City Town, Indiana	0.0045993560%
IN187	Fountain County, Indiana	0.1640779205%
IN189	Fowler Town, Indiana	0.0093886409%
IN109 IN190	Fowlerton Town, Indiana	0.0022688788%
IN190 IN191	Francesville Town, Indiana	0.0011498390%
IN191 IN192	Francisco Town, Indiana	0.0027668001%
IN 192 IN 193		0.1520302769%
	Frankfort City, Indiana	
IN194 IN195	Franklin City, Indiana Franklin County, Indiana	0.1074072834% 0.2948618417%
111193	Franklin County, Indiana	0.274001041/70



State ID	Qualifying Subdivision	Consolidated State Allocation
IN196	Frankton Town, Indiana	0.0115548554%
IN197	Fremont Town, Indiana	0.0201427156%
IN198	French Lick Town, Indiana	0.0211642243%
IN199	Fulton County, Indiana	0.2359941908%
IN200	Fulton Town, Indiana	0.0002925930%
IN201	Galveston Town, Indiana	0.0012730360%
IN202	Garrett City, Indiana	0.0387249353%
IN203	Gary City, Indiana	0.7295266544%
IN204	Gas City, Indiana	0.0544736232%
IN205	Gaston Town, Indiana	0.0083209332%
IN206	Geneva Town, Indiana	0.0008367132%
IN207	Gentryville Town, Indiana	0.0017966235%
IN208	Georgetown, Indiana	0.0044864254%
IN209	Gibson County, Indiana	0.2588523744%
IN210	Glenwood Town, Indiana	0.0027103348%
IN211	Goodland Town, Indiana	0.0046352885%
IN212	Goshen City, Indiana	0.2386377939%
IN213	Gosport Town, Indiana	0.0097736316%
IN214	Grabill Town, Indiana	0.0057543283%
IN215	Grandview Town, Indiana	0.0048406169%
IN216	Grant County, Indiana	0.7449878825%
IN217	Greencastle City, Indiana	0.0286279115%
IN218	Greendale City, Indiana	0.0136543383%
IN219	Greene County, Indiana	0.4315540875%
IN220	Greenfield City, Indiana	0.0612289274%
IN221	Greens Fork Town, Indiana	0.0017504246%
IN222	Greensboro Town, Indiana	0.0002720601%
IN223	Greensburg City, Indiana	0.0195369968%
IN224	Greentown, Indiana	0.0017452914%
IN225	Greenville Town, Indiana	0.0009291110%
IN226	Greenwood City, Indiana	0.1803758618%
IN227	Griffin Town, Indiana	0.0010112423%
IN228	Griffith Town, Indiana	0.0696165923%
IN229	Hagerstown, Indiana	0.0234433695%
IN230	Hamilton County, Indiana	2.0269762499%
IN231	Hamilton Town, Indiana	0.0034341174%
IN232	Hamlet Town, Indiana	0.0188234806%
IN233	Hammond City, Indiana	1.0770244302%
IN234	Hancock County, Indiana	0.8954422640%
IN235	Hanover Town, Indiana	0.0079667417%
IN236	Hardinsburg Town, Indiana	0.0034649167%
IN237	Harmony Town, Indiana	0.0043529620%
IN238	Harrison County, Indiana	0.5610033742%
IN239	Hartford City, Indiana	0.1033058488%
IN240	Hartsville Town, Indiana	0.0003849907%
IN241	Haubstadt Town, Indiana	0.0066783060%
IN242	Hazleton Town, Indiana	0.0014937641%
IN243	Hebron Town, Indiana	0.0722037301%
IN244	Hendricks County, Indiana	1.5700846384%
	; ,;	



State ID	Qualifying Subdivision	Consolidated State Allocation
IN245	Henry County, Indiana	1.1653207733%
IN246	Highland Town, Indiana	0.0864997196%
IN247	Hillsboro Town, Indiana	0.0040501026%
IN248	Hobart City, Indiana	0.1594631648%
IN249	Holland Town, Indiana	0.0044453598%
IN250	Holton Town, Indiana	0.0060058556%
IN251	Hope Town, Indiana	0.0036805115%
IN252	Howard County, Indiana	1.8693507742%
IN253	Hudson Town, Indiana	0.0029669953%
IN254	Huntertown, Indiana	0.0415225347%
IN255	Huntingburg City, Indiana	0.0455829037%
IN256	Huntington City, Indiana	0.2487142849%
IN257	Huntington County, Indiana	0.2617013059%
IN258	Hymera Town, Indiana	0.0020173515%
IN259	Indian Village Town, Indiana	0.0006005856%
IN260	Indianapolis City, Indiana	15.8348539612%
IN261	Ingalls Town, Indiana	0.0015194301%
IN262	Jackson County, Indiana	0.7183516565%
IN263	Jamestown, Indiana	0.0010471748%
IN264	Jasonville City, Indiana	0.0039628380%
IN265	Jasper City, Indiana	0.0892100544%
IN266	Jasper County, Indiana	0.4269598647%
IN267	Jay County, Indiana	0.3117552354%
IN268	Jefferson County, Indiana	0.3577898616%
IN269	Jeffersonville City, Indiana	0.1772754031%
IN270	Jennings County, Indiana	0.4175198917%
IN271	Johnson County, Indiana	1.7413644524%
IN272	Jonesboro City, Indiana	0.0065499758%
IN272	Jonesville Town, Indiana	0.0001847956%
IN274	Kempton Town, Indiana	0.0027462673%
IN275	Kendallville City, Indiana	0.0955393022%
IN276	Kennard Town, Indiana	0.0009034449%
IN270 IN277	Kentland Town, Indiana	0.0053796040%
IN277	Kewanna Town, Indiana	0.0005389870%
IN279	Kingman Town, Indiana	0.0037934421%
IN280	Kingsbury Town, Indiana	0.0012935689%
IN281	Kingsford Heights Town, Indiana	0.0045942228%
IN282	Kirklin Town, Indiana	0.0053282719%
IN283	Knightstown, Indiana	0.0036856447%
IN284	Knightsville Town, Indiana	0.0053026058%
IN285	Knox City, Indiana	0.0998614649%
IN286	Knox County, Indiana	0.5298755895%
IN287	Kokomo City, Indiana	0.2824600066%
IN288	Kosciusko County, Indiana	0.4936351277%
IN288	Kouts Town, Indiana	0.0383502110%
IN289 IN290	La Crosse Town, Indiana	0.0028283986%
IN290 IN291	La Fontaine Town, Indiana	0.0017555578%
IN291 IN292	La Paz Town, Indiana	0.0034187178%
IN292 IN293	La Porte City, Indiana	0.1637904607%
1111273	La i one Ony, mutalla	0.103/30400/70



State ID	Qualifying Subdivision	Consolidated State Allocation
IN294	La Porte County, Indiana	0.7761413333%
IN295	Laconia Town, Indiana	0.0000051332%
IN296	Ladoga Town, Indiana	0.0108156732%
IN297	Lafayette City, Indiana	1.0122433215%
IN298	Lagrange County, Indiana	0.2088446438%
IN299	Lagrange Town, Indiana	0.0232996396%
IN300	Lagro Town, Indiana	0.0008264468%
IN301	Lake County, Indiana	1.8344141478%
IN302	Lake Station City, Indiana	0.0738514905%
IN303	Lakeville Town, Indiana	0.0035470480%
IN304	Lanesville Town, Indiana	0.0000513321%
IN305	Lapel Town, Indiana	0.0216570125%
IN306	Larwill Town, Indiana	0.0024998732%
IN307	Laurel Town, Indiana	0.0013295014%
IN308	Lawrence City, Indiana	0.1413634668%
IN309	Lawrence County, Indiana	0.4144758982%
IN310	Lawrenceburg City, Indiana	0.0397721101%
IN311	Leavenworth Town, Indiana	0.0001385967%
IN312	Lebanon City, Indiana	0.0221087349%
IN313	Leesburg Town, Indiana	0.0032236558%
IN314	Leo-Cedarville Town, Indiana	0.0196037285%
IN315	Lewisville Town, Indiana	0.0006981165%
IN316	Liberty Town, Indiana	0.0173399830%
IN317	Ligonier City, Indiana	0.0407012211%
IN318	Linden Town, Indiana	0.0066885725%
IN319	Linton City, Indiana	0.0214516841%
IN320	Little York Town, Indiana	0.0026795356%
IN321	Livonia Town, Indiana	0.0017966235%
IN322	Lizton Town, Indiana	0.0006827169%
IN323	Logansport City, Indiana	0.0184076906%
IN324	Long Beach Town, Indiana	0.0039115059%
IN325	Loogootee City, Indiana	0.0178533039%
IN326	Losantville Town, Indiana	0.0065191765%
IN327	Lowell Town, Indiana	0.0413531388%
IN328	Lynn Town, Indiana	0.0149633068%
IN329	Lynnville Town, Indiana	0.0045377575%
IN330	Lyons Town, Indiana	0.0016426272%
IN331	Mackey Town, Indiana	0.0006159852%
IN332	Macy Town, Indiana	0.0002617937%
IN333	Madison City, Indiana	0.1309584504%
IN334	Madison County, Indiana	1.3792626945%
IN335	Marengo Town, Indiana	0.0004825217%
IN336	Marion City, Indiana	0.7936558454%
IN337	Markle Town, Indiana	0.0068887677%
IN338	Markleville Town, Indiana	0.0080540063%
IN339	Marshall County, Indiana	0.2679792216%
IN340	Marshall Town, Indiana	0.0025409389%
IN341	Martin County, Indiana	0.0865151193%
IN342	Martinsville City, Indiana	0.0794004904%



State ID	Qualifying Subdivision	Consolidated State Allocation
IN343	Matthews Town, Indiana	0.0050818778%
IN344	Mauckport Town, Indiana	0.0000051332%
IN345	McCordsville Town, Indiana	0.0170833225%
IN346	Mecca Town, Indiana	0.0025460721%
IN347	Medaryville Town, Indiana	0.0008110472%
IN348	Medora Town, Indiana	0.0008007807%
IN349	Mellott Town, Indiana	0.0014732312%
IN350	Mentone Town, Indiana	0.0056311312%
IN351	Merom Town, Indiana	0.0005903191%
IN352	Merrillville Town, Indiana	0.1076947432%
IN353	Miami County, Indiana	0.2157180118%
IN354	Michiana Shores Town, Indiana	0.0016066947%
IN355	Michigan City, Indiana	0.5192652447%
IN356	Michigantown, Indiana	0.0030593931%
IN357	Middlebury Town, Indiana	0.0186335519%
IN358	Middletown, Indiana	0.0039063727%
IN359	Milan Town, Indiana	0.0291463657%
IN360	Milford Town, Indiana	0.0156562901%
IN361	Millersburg Town, Indiana	0.0043940277%
IN362	Millhousen Town, Indiana	0.0001693959%
IN363	Milltown, Indiana	0.0004773885%
IN364	Milton Town, Indiana	0.0000564653%
IN365	Mishawaka City, Indiana	0.5537912143%
IN366	Mitchell City, Indiana	0.0424721785%
IN367	Modoc Town, Indiana	0.0044453598%
IN368	Monon Town, Indiana	0.0132898804%
IN369	Monroe City Town, Indiana	0.0002669269%
IN370	Monroe County, Indiana	1.1604288242%
IN371	Monroe Town, Indiana	0.0007597151%
IN372	Monroeville Town, Indiana	0.0067501710%
IN373	Monrovia Town, Indiana	0.0058929249%
IN374	Monterey Town, Indiana	0.0002874598%
IN375	Montezuma Town, Indiana	0.0078948768%
IN376	Montgomery County, Indiana	0.3881322652%
IN377	Montgomery Town, Indiana	0.0003028594%
IN378	Monticello City, Indiana	0.0859504662%
IN379	Montpelier City, Indiana	0.0238026942%
IN380	Mooreland Town, Indiana	0.0007083830%
IN381	Moores Hill Town, Indiana	0.0009804431%
IN382	Mooresville Town, Indiana	0.0679534323%
IN383	Morgan County, Indiana	1.1892004656%
IN384	Morgantown, Indiana	0.0033263200%
IN385	Morocco Town, Indiana	0.0043324291%
IN386	Morristown, Indiana	0.0014218991%
IN387	Mount Auburn Town, Indiana	0.0004568557%
IN388	Mount Ayr Town, Indiana	0.0004619889%
IN389	Mount Carmel Town, Indiana	0.0002207280%
IN390	Mount Etna Town, Indiana	0.0009496438%
IN391	Mount Summit Town, Indiana	0.0006724505%



State ID	Qualifying Subdivision	Consolidated State Allocation
IN392	Mount Vernon City, Indiana	0.0528001968%
IN393	Mulberry Town, Indiana	0.0102048212%
IN394	Muncie City, Indiana	1.1426730513%
IN395	Munster Town, Indiana	0.1401776953%
IN396	Napoleon Town, Indiana	0.0029207964%
IN397	Nappanee City, Indiana	0.0750937273%
IN398	Nashville Town, Indiana	0.0122940377%
IN399	New Albany City, Indiana	0.1005493151%
IN400	New Amsterdam Town, Indiana	0.000000000%
IN401	New Carlisle Town, Indiana	0.0260048412%
IN402	New Castle City, Indiana	0.0525435363%
IN403	New Chicago Town, Indiana	0.0302397394%
IN404	New Harmony Town, Indiana	0.0046404217%
IN405	New Haven City, Indiana	0.1210256893%
IN406	New Market Town, Indiana	0.0055849323%
IN407	New Middletown, Indiana	0.0000102664%
IN408	New Palestine Town, Indiana	0.0039269056%
IN409	New Pekin Town, Indiana	0.0237000300%
IN410	New Point Town, Indiana	0.0004311896%
IN411	New Richmond Town, Indiana	0.0029464625%
IN412	New Ross Town, Indiana	0.0030542599%
IN413	New Whiteland Town, Indiana	0.0149735732%
IN414	Newberry Town, Indiana	0.0004311896%
IN415	Newburgh Town, Indiana	0.0335968586%
IN416	Newport Town, Indiana	0.0042554310%
IN417	Newton County, Indiana	0.1317386983%
IN418	Newtown, Indiana	0.0019352201%
IN419	Noble County, Indiana	0.3308610426%
IN420	Noblesville City, Indiana	0.1813255057%
IN421	North Judson Town, Indiana	0.0550690756%
IN422	North Liberty Town, Indiana	0.0258405785%
IN423	North Manchester Town, Indiana	0.0190904075%
IN424	North Salem Town, Indiana	0.0007289158%
IN425	North Vernon City, Indiana	0.1513680928%
IN426	North Webster Town, Indiana	0.0116061875%
IN427	Oakland City, Indiana	0.0117550506%
IN428	Oaktown, Indiana	0.0003028594%
IN429	Odon Town, Indiana	0.0001129306%
IN430	Ogden Dunes Town, Indiana	0.0007545819%
IN431	Ohio County, Indiana	0.0605102780%
IN432	Oldenburg Town, Indiana	0.0017555578%
IN433	Onward Town, Indiana	0.0000205328%
IN434	Oolitic Town, Indiana	0.0059288574%
IN435	Orange County, Indiana	0.1597198253%
IN435 IN436	Orestes Town, Indiana	0.0064113791%
IN437	Orland Town, Indiana	0.0025255393%
IN438	Orleans Town, Indiana	0.0250859967%
IN439	Osceola Town, Indiana	0.0333607310%
IN440	Osgood Town, Indiana	0.0249576664%
		0.02 1997000 470



State ID	Qualifying Subdivision	Consolidated State Allocation
IN441	Ossian Town, Indiana	0.0269134194%
IN442	Otterbein Town, Indiana	0.0047636188%
IN443	Owen County, Indiana	0.2265234186%
IN444	Owensville Town, Indiana	0.0056362644%
IN445	Oxford Town, Indiana	0.0039166391%
IN446	Palmyra Town, Indiana	0.0000821314%
IN447	Paoli Town, Indiana	0.0428417696%
IN448	Paragon Town, Indiana	0.0022226799%
IN449	Parke County, Indiana	0.1418203225%
IN450	Parker City Town, Indiana	0.0194291994%
IN451	Patoka Town, Indiana	0.0042605642%
IN452	Patriot Town, Indiana	0.0022740120%
IN453	Pendleton Town, Indiana	0.0746163388%
IN454	Pennville Town, Indiana	0.0010009759%
IN455	Perry County, Indiana	0.2167651867%
IN456	Perrysville Town, Indiana	0.0037934421%
IN457	Peru City, Indiana	0.1826036749%
IN458	Petersburg City, Indiana	0.0103588175%
IN459	Pierceton Town, Indiana	0.0102869526%
IN460	Pike County, Indiana	0.1238284218%
IN461	Pine Village Town, Indiana	0.0008880453%
IN462	Pittsboro Town, Indiana	0.0022842784%
IN463	Plainfield Town, Indiana	0.1021046776%
IN464	Plainville Town, Indiana	0.0007186494%
IN465	Plymouth City, Indiana	0.1356142717%
IN466	Poneto Town, Indiana	0.0011087733%
IN467	Portage City, Indiana	0.4894412953%
IN468	Porter County, Indiana	1.1076491603%
IN469	Porter Town, Indiana	0.1634722017%
IN470	Portland City, Indiana	0.0123299701%
IN471	Posey County, Indiana	0.1942714610%
IN472	Poseyville Town, Indiana	0.0044658926%
IN473	Pottawattamie Park Town, Indiana	0.0012319704%
IN474	Princes Lakes Town, Indiana	0.0039063727%
IN475	Princeton City, Indiana	0.0453005772%
IN475	Pulaski County, Indiana	0.1885530652%
IN477	Putnam County, Indiana	0.4476056348%
IN477 IN478	Randolph County, Indiana	0.1948463805%
IN479	Redkey Town, Indiana	0.0011601054%
IN479 IN480	Remington Town, Indiana	0.0024228751%
IN480 IN481	Rensselaer City, Indiana	0.0101278231%
IN481 IN482	Reynolds Town, Indiana	0.0007083830%
IN482 IN483	Richland Town, Indiana	0.0026898020%
IN484 IN485	Richmond City, Indiana	0.6900830697%
IN485	Ridgeville Town, Indiana	0.0178943696%
IN486	Riley Town, Indiana	0.0014629648%
IN487	Ripley County, Indiana	0.2963915383%
IN488	Rising Sun City, Indiana	0.0356090769%
IN489	River Forest Town, Indiana	0.0003439251%



State ID	Qualifying Subdivision	Consolidated State Allocation
IN490	Roachdale Town, Indiana	0.0017760906%
IN491	Roann Town, Indiana	0.0009599102%
IN492	Roanoke Town, Indiana	0.0123402365%
IN493	Rochester City, Indiana	0.0090652486%
IN494	Rockport City, Indiana	0.0104768814%
IN495	Rockville Town, Indiana	0.0245162104%
IN496	Rome City Town, Indiana	0.0125096325%
IN497	Rosedale Town, Indiana	0.0056105984%
IN498	Roseland Town, Indiana	0.0028283986%
IN499	Rossville Town, Indiana	0.0134079442%
IN500	Royal Center Town, Indiana	0.0001796623%
IN501	Rush County, Indiana	0.2195011875%
IN502	Rushville City, Indiana	0.0154047628%
IN503	Russellville Town, Indiana	0.0006929833%
IN504	Russiaville Town, Indiana	0.0008059140%
IN505	Salamonia Town, Indiana	0.0002258612%
IN506	Salem City, Indiana	0.0949284502%
IN507	Saltillo Town, Indiana	0.0012833025%
IN508	Sandborn Town, Indiana	0.0002053284%
IN509	Santa Claus Town, Indiana	0.0075252857%
IN510	Saratoga Town, Indiana	0.0045018251%
IN511	Schererville Town, Indiana	0.1304861951%
IN512	Schneider Town, Indiana	0.0009342442%
IN513	Scott County, Indiana	1.2220735416%
IN514	Scottsburg City, Indiana	0.0625019635%
IN515	Seelyville Town, Indiana	0.0082952672%
IN516	Sellersburg Town, Indiana	0.0135722069%
IN517	Selma Town, Indiana	0.0080899388%
IN518	Seymour City, Indiana	0.0450541831%
IN519	Shadeland Town, Indiana	0.0129356889%
IN520	Shamrock Lakes Town, Indiana	0.0030901923%
IN521	Sharpsville Town, Indiana	0.0050818778%
IN522	Shelburn Town, Indiana	0.0044402265%
IN523	Shelby County, Indiana	0.0450541831%
IN524	Shelbyville City, Indiana	0.5457372080%
IN525	Sheridan Town, Indiana	0.0121657074%
IN526	Shipshewana Town, Indiana	0.0047174199%
IN527	Shirley Town, Indiana	0.0011806383%
IN528	Shoals Town, Indiana	0.0066988389%
IN529	Sidney Town, Indiana	0.0004773885%
IN530	Silver Lake Town, Indiana	0.0053128722%
IN531	Somerville Town, Indiana	0.0016939593%
IN532	South Bend City, Indiana	1.3582319336%
IN533	South Whitley Town, Indiana	0.0000564653%
IN534	Southport City, Indiana	0.0003490583%
IN535	Speedway Town, Indiana	0.0716390770%
IN536	Spencer County, Indiana	0.1563113739%
IN537	Spencer Town, Indiana	0.0335301269%
IN538	Spiceland Town, Indiana	0.0016836928%
	* ´´	



State ID	Qualifying Subdivision	Consolidated State Allocation
IN539	Spring Grove Town, Indiana	0.0014167659%
IN540	Spring Lake Town, Indiana	0.0003079926%
IN541	Springport Town, Indiana	0.0002771933%
IN542	Spurgeon Town, Indiana	0.0006827169%
IN543	St. Joseph County, Indiana	1.3360462005%
IN544	St. Joe Town, Indiana	0.0029823949%
IN545	St. John Town, Indiana	0.0653868274%
IN546	St. Leon Town, Indiana	0.0011190398%
IN547	St. Paul Town, Indiana	0.0016220943%
IN548	Starke County, Indiana	0.5754687596%
IN549	State Line City Town, Indiana	0.0005800527%
IN550	Staunton Town, Indiana	0.0035419148%
IN551	Steuben County, Indiana	0.2289052280%
IN552	Stilesville Town, Indiana	0.0004517225%
IN553	Stinesville Town, Indiana	0.0014321656%
IN554	Straughn Town, Indiana	0.0004260564%
IN555	Sullivan City, Indiana	0.0150608378%
IN556	Sullivan County, Indiana	0.4997077150%
IN557	Sulphur Springs Town, Indiana	0.0007494486%
IN558	Summitville Town, Indiana	0.0154098960%
IN559	Sunman Town, Indiana	0.0161336786%
IN560	Swayzee Town, Indiana	0.0084954623%
IN561	Sweetser Town, Indiana	0.0043786280%
IN562	Switz City Town, Indiana	0.0006570509%
IN563	Switzerland County, Indiana	0.1390381227%
IN564	Syracuse Town, Indiana	0.0288332399%
IN565	Tell City, Indiana	0.0071351617%
IN566	Tennyson Town, Indiana	0.0014372988%
IN567	Terre Haute City, Indiana	1.0172687340%
IN568	Thorntown, Indiana	0.0019968186%
IN569	Tippecanoe County, Indiana	0.9836513425%
IN570	Tipton City, Indiana	0.0756840464%
IN571	Tipton County, Indiana	0.1461219523%
IN572	Topeka Town, Indiana	0.0102510201%
IN573	Town of Pines Town, Indiana	0.0177506398%
IN574	Trafalgar Town, Indiana	0.0034751831%
IN575	Trail Creek Town, Indiana	0.0070068315%
IN576	Troy Town, Indiana	0.0003695911%
IN577	Ulen Town, Indiana	0.0001385967%
IN578	Union City, Indiana	0.0467276095%
IN579	Union County, Indiana	0.0788666365%
IN580	Uniondale Town, Indiana	0.0020532840%
IN581	Universal Town, Indiana	0.0029823949%
IN582	Upland Town, Indiana	0.0132693475%
IN583	Utica Town, Indiana	0.0015553626%
IN584	Valparaiso City, Indiana	0.4508549566%
IN585	Van Buren Town, Indiana	0.0074585540%
IN586	Vanderburgh County, Indiana	1.8730004864%
IN587	Veedersburg Town, Indiana	0.0174477804%



State ID	Qualifying Subdivision	Consolidated State Allocation
IN588	Vera Cruz Town, Indiana	0.0005287206%
IN589	Vermillion County, Indiana	0.1479237090%
IN590	Vernon Town, Indiana	0.0044556262%
IN591	Versailles Town, Indiana	0.0325753499%
IN592	Vevay Town, Indiana	0.0222627312%
IN593	Vigo County, Indiana	0.7949340146%
IN594	Vincennes City, Indiana	0.0141984585%
IN595	Wabash City, Indiana	0.0616549838%
IN596	Wabash County, Indiana	0.5254353629%
IN597	Wakarusa Town, Indiana	0.0133566121%
IN598	Walkerton Town, Indiana	0.0293414277%
IN599	Wallace Town, Indiana	0.0007443154%
IN600	Walton Town, Indiana	0.0010215088%
IN601	Wanatah Town, Indiana	0.0034289842%
IN602	Warren County, Indiana	0.0576818794%
IN603	Warren Town, Indiana	0.0076587491%
IN604	Warrick County, Indiana	0.3991430003%
IN605	Warsaw City, Indiana	0.2580772597%
IN606	Washington City, Indiana	0.0149581736%
IN607	Washington County, Indiana	0.3404396122%
IN608	Waterloo Town, Indiana	0.0127970922%
IN609	Waveland Town, Indiana	0.0037215772%
IN610	Wayne County, Indiana	0.7657876490%
IN611	Waynetown, Indiana	0.0084133310%
IN612	Wells County, Indiana	0.2019866754%
IN613	West Baden Springs Town,	0.201300070170
11(012	Indiana	0.0054822681%
IN614	West College Corner Town,	
	Indiana	0.0065345762%
IN615	West Harrison Town, Indiana	0.0004773885%
IN616	West Lafayette City, Indiana	0.2612290506%
IN617	West Lebanon Town, Indiana	0.0029772617%
IN618	West Terre Haute Town, Indiana	0.0180175667%
IN619	Westfield City, Indiana	0.1106874046%
IN620	Westport Town, Indiana	0.0022021470%
IN620	Westville Town, Indiana	0.0405164256%
IN622	Wheatfield Town, Indiana	0.0014064995%
IN622	Wheatland Town, Indiana	0.0002361277%
IN625	White County, Indiana	0.2045738132%
IN625	Whiteland Town, Indiana	0.0126892948%
IN625 IN626	Whitestown, Indiana	0.0075560849%
IN620	Whitewater Town, Indiana	0.0002977262%
IN628	Whiting City, Indiana	0.0746933369%
IN628	Whitley County, Indiana	0.3073920070%
IN629 IN630	Wilkinson Town, Indiana	0.0006365180%
IN631	Williamsport Town, Indiana	0.0094553726%
IN632	Winamac Town, Indiana	0.0021559481%
IN632 IN633	Winchester City, Indiana	0.0715004804%
IN634	Windfall City Town, Indiana	0.0058877917%
111034	windian City Town, mulana	0.00300//91/70



State ID	Qualifying Subdivision	Consolidated State Allocation
IN635	Winfield Town, Indiana	0.0246548070%
IN636	Wingate Town, Indiana	0.0023253441%
IN637	Winona Lake Town, Indiana	0.0964016815%
IN638	Winslow Town, Indiana	0.0028489315%
IN639	Wolcott Town, Indiana	0.0013397678%
IN640	Wolcottville Town, Indiana	0.0086494586%
IN641	Woodburn City, Indiana	0.0082131358%
IN642	Woodlawn Heights Town, Indiana	0.0012217040%
IN643	Worthington Town, Indiana	0.0026128038%
IN644	Yeoman Town, Indiana	0.0014578316%
IN645	Yorktown, Indiana	0.0901956307%
IN646	Zanesville Town, Indiana	0.0025922710%
IN647	Zionsville Town, Indiana	0.0375853627%
IN648	Cumberland Town, Indiana	0.0148247101%



State ID	Qualifying Subdivision	Consolidated State Allocation
IA1	Adair County, Iowa	0.2556895492%
IA2	Adams County, Iowa	0.1116738610%
IA3	Allamakee County, Iowa	0.4458620571%
IA7	Appanoose County, Iowa	0.5319573473%
IA8	Audubon County, Iowa	0.1208090649%
IA9	Benton County, Iowa	0.5190077951%
IA11	Black Hawk County, Iowa	3.3423948145%
IA13	Boone County, Iowa	0.8229376316%
IA14	Bremer County, Iowa	0.7313291658%
IA15	Buchanan County, Iowa	0.3770114677%
IA16	Buena Vista County, Iowa	0.3269761930%
IA18	Butler County, Iowa	0.2707546223%
IA19	Calhoun County, Iowa	0.1889544807%
IA20	Carroll County, Iowa	0.6033080977%
IA20	Cass County, Iowa	0.3356626501%
IA21 IA22	Cedar County, Iowa	0.3655363695%
IA25	Cerro Gordo County, Iowa	1.6302973365%
IA26	Cherokee County, Iowa	0.2378358349%
IA20 IA27	Chickasaw County, Iowa	0.2431246372%
IA27 IA28	Clarke County, Iowa	0.3046029568%
IA28 IA29	Clay County, Iowa	0.2957241797%
IA29 IA30	Clayton County, Iowa	0.4574012621%
IA30 IA32	Clinton County, Iowa	1.4586196098%
IA32 IA36	Crawford County, Iowa	0.3305341145%
IA30 IA37	Dallas County, Iowa	1.4775951912%
IA37 IA39	•	0.1538560657%
IA39 IA40	Davis County, Iowa	0.2531573348%
IA40 IA41	Decatur County, Iowa	
	Delaware County, Iowa	0.3021348491%
IA43	Des Moines County, Iowa	1.5679856298%
IA44	Dickinson County, Iowa	0.3322329419%
IA46	Dubuque County, Iowa	2.7454332795%
IA47	Emmet County, Iowa	0.1753318082%
IA49	Fayette County, Iowa	0.5284635324%
IA50	Floyd County, Iowa	0.3285468070%
IA53	Franklin County, Iowa	0.2107187034%
IA54	Fremont County, Iowa	0.2047888342%
IA55	Greene County, Iowa	0.3578435662%
IA57	Grundy County, Iowa	0.3230977380%
IA58	Guthrie County, Iowa	0.2308482053%
IA59	Hamilton County, Iowa	0.3501828163%
IA60	Hancock County, Iowa	0.1901084012%
IA61	Hardin County, Iowa	0.4491314985%
IA62	Harrison County, Iowa	0.6178282639%
IA63	Henry County, Iowa	0.4451248302%
IA64	Howard County, Iowa	0.1714212999%
IA65	Humboldt County, Iowa	0.1929611491%
IA66	Ida County, Iowa	0.1680556985%
IA69	Iowa County, Iowa	0.2658504602%
IA70	Jackson County, Iowa	0.5490417812%



State ID	Qualifying Subdivision	Consolidated State Allocation
IA71	Jasper County, Iowa	1.6780568235%
IA72	Jefferson County, Iowa	0.5728253647%
IA73	Johnson County, Iowa	3.8223936863%
IA75	Jones County, Iowa	0.3884865660%
IA77	Keokuk County, Iowa	0.1980255779%
IA78	Kossuth County, Iowa	0.3482275621%
IA80	Lee County, Iowa	1.4586837165%
IA81	Linn County, Iowa	7.3285811041%
IA82	Louisa County, Iowa	0.3358870235%
IA83	Lucas County, Iowa	0.3300533143%
IA84	Lyon County, Iowa	0.1619335092%
IA85	Madison County, Iowa	0.4031349456%
IA86	Mahaska County, Iowa	0.7161999860%
IA88	Marion County, Iowa	1.1788259436%
IA89	Marshall County, Iowa	1.0363488161%
IA92	Mills County, Iowa	0.4947113580%
IA93	Mitchell County, Iowa	0.1894673343%
IA94	Monona County, Iowa	0.4457658971%
IA95	Monroe County, Iowa	0.2157510788%
IA96	Montgomery County, Iowa	0.5308995868%
IA98	Muscatine County, Iowa	1.0607414131%
IA102	O Brien County, Iowa	0.2348228203%
IA102 IA103	Osceola County, Iowa	0.1453939821%
IA105	Page County, Iowa	0.5824093155%
IA100	Palo Alto County, Iowa	0.1666132978%
IA107 IA110	Plymouth County, Iowa	0.4452850969%
IA110 IA111	Pocahontas County, Iowa	0.1165780231%
IA111 IA112	Polk County, Iowa	22.8108926250%
IA112 IA113	Pottawattamie County, Iowa	3.6145597841%
IA113 IA114	•	0.4747100695%
IA114 IA115	Poweshiek County, Iowa Ringgold County, Iowa	0.1195910378%
		0.2200782807%
IA116	Sac County, Iowa	
IA117	Scott County, Iowa	8.8614042123%
IA118	Shelby County, Iowa	0.2859158555%
IA120	Sioux County, Iowa	0.4096738283%
IA123	Story County, Iowa	2.1665177789%
IA124	Tama County, Iowa	0.3449901740%
IA125	Taylor County, Iowa	0.1784409829%
IA126	Union County, Iowa	0.4629785445%
IA128	Van Buren County, Iowa	0.1525418785%
IA129	Wapello County, Iowa	1.0026607483%
IA130	Warren County, Iowa	1.3316563022%
IA131	Washington County, Iowa	0.5543626368%
IA135	Wayne County, Iowa	0.2440541843%
IA136	Webster County, Iowa	1.5957758817%
IA138	Winnebago County, Iowa	0.2340535400%
IA139	Winneshiek County, Iowa	0.3674595703%
IA140	Woodbury County, Iowa	2.5662230163%
IA141	Worth County, Iowa	0.2345663935%



		<b>Consolidated State</b>
State ID	Qualifying Subdivision	Allocation
IA142	Wright County, Iowa	0.2810437467%



State ID	Qualifying Subdivision	Consolidated State Allocation
KS1	Allen County, Kansas	0.2469590982%
KS2	Anderson County, Kansas	0.1033070846%
KS3	Andover City, Kansas	0.2965259109%
KS4	Arkansas City, Kansas	0.2517607353%
KS5	Atchison City, Kansas	0.2261465530%
KS6	Atchison County, Kansas	0.2081347289%
KS7	Barber County, Kansas	0.0868011735%
KS8	Barton County, Kansas	0.3334574382%
KS9	Bourbon County, Kansas	0.2875114592%
KS10	Brown County, Kansas	0.1232303153%
KS11	Butler County, Kansas	0.8706438812%
KS12	Chase County, Kansas	0.0336082678%
KS14	Cherokee County, Kansas	0.3919995171%
KS17	Clay County, Kansas	0.1042947986%
KS19	Coffey County, Kansas	0.1060232980%
KS20	Comanche County, Kansas	0.0219636398%
KS21	Cowley County, Kansas	0.6897088195%
KS22	Crawford County, Kansas	0.7714110714%
KS24	Derby City, Kansas	0.5453586914%
KS25	Dickinson County, Kansas	0.3638160245%
KS26	Dodge City, Kansas	0.5788024418%
KS28	Douglas County, Kansas	1.5924288685%
KS29	Edwards County, Kansas	0.0357396506%
KS30	El Dorado City, Kansas	0.2788280508%
KS31	Elk County, Kansas	0.0499335801%
KS32	Elkhart City, Kansas	0.0460427074%
KS33	Ellis County, Kansas	0.3726150991%
KS34	Ellsworth County, Kansas	0.0784192915%
KS35	Emporia City, Kansas	0.5314129512%
KS37	Finney County, Kansas	0.7153826866%
KS38	Ford County, Kansas	0.6591551252%
KS39	Franklin County, Kansas	0.3340422689%
KS40	Garden City, Kansas	0.5639674708%
KS41	Gardner City, Kansas	0.4851729540%
KS42	Geary County, Kansas	0.4187127502%
KS43	Gove County, Kansas	0.0340631361%
KS44	Graham County, Kansas	0.0310480092%
KS45	Grant County, Kansas	0.1409572980%
KS47	Great Bend City, Kansas	0.3231811438%
KS48	Greeley County Unified	0.0155434990%
	Government, Kansas	
KS49	Greenwood County, Kansas	0.1168768440%
KS50	Hamilton County, Kansas	0.0315158737%
KS51	Harper County, Kansas	0.0693479184%
KS52	Harvey County, Kansas	0.6829965673%
KS53	Haskell County, Kansas	0.0509842361%
KS54	Hays City, Kansas	0.4517508922%
KS55	Haysville City, Kansas	0.2470109420%
KS57	Hutchinson City, Kansas	0.8720750695%



State ID	Qualifying Subdivision	Consolidated State Allocation
KS58	Jackson County, Kansas	0.1711734320%
KS59	Jefferson County, Kansas	0.2473443746%
KS61	Johnson County, Kansas	12.0944030669%
KS62	Junction City, Kansas	0.4741551685%
KS63	Kansas City, Kansas	4.4060498188%
KS64	Kearny County, Kansas	0.0486709060%
KS65	Kingman County, Kansas	0.0906357539%
KS66	Kiowa County, Kansas	0.0319187570%
KS67	Labette County, Kansas	0.2545442897%
KS69	Lansing City, Kansas	0.2592649750%
KS70	Lawrence City, Kansas	2.1351947685%
KS71	Leavenworth City, Kansas	0.7793565010%
KS72	Leavenworth County, Kansas	1.6381480759%
KS73	Leawood City, Kansas	0.7519204801%
KS74	Lenexa City, Kansas	1.2179424409%
KS75	Liberal City, Kansas	0.4082002757%
KS78	Logan County, Kansas	0.0355057183%
KS79	Lyon County, Kansas	0.4294606379%
KS80	Manhattan City, Kansas	1.1916559134%
KS81	Manter City, Kansas	0.0039724166%
KS83	Marshall County, Kansas	0.1254396755%
K884	McPherson City, Kansas	0.2822331538%
KS85	McPherson County, Kansas	0.3697169383%
K886	Meade County, Kansas	0.0802482625%
K880	Merriam City, Kansas	0.2413502294%
KS88	Miami County, Kansas	0.4462127868%
K500 KS90	Montgomery County, Kansas	0.6274462063%
K890	Morton County, Kansas	0.0505510276%
K892	Neosho County, Kansas	0.3172684471%
K895	Ness County, Kansas	0.0359735829%
K896	Newton City, Kansas	0.4065302570%
KS98	Olathe City, Kansas	3.0725090086%
K598	Osage County, Kansas	0.2049506509%
KS101	Ottawa City, Kansas	0.2675066256%
KS101 KS103	Overland Park City, Kansas	5.2622788811%
KS103 KS104	Pawnee County, Kansas	0.0827340421%
KS104 KS105	Phillips County, Kansas	0.0673335017%
KS105 KS106	Pittsburg City, Kansas	0.4330770471%
KS100	Pottawatomie County, Kansas	0.3212929608%
KS107 KS108	Prairie Village City, Kansas	0.4839800835%
KS108 KS109	Pratt County, Kansas	0.1817885063%
KS109 KS110	Rawlins County, Kansas	0.0326335501%
KS110 KS111	-	1.2307721233%
	Reno County, Kansas	
KS112 KS113	Republic County, Kansas Rice County, Kansas	0.0589509291% 0.1216707669%
KS113	Rice County, Kansas	
KS114 KS117	Riley County, Kansas	0.9513505103%
KS117	Russell County, Kansas	0.0884263937%
KS118	Salina City, Kansas	1.0036161498%
KS119	Saline County, Kansas	0.7008350540%



State ID	Qualifying Subdivision	Consolidated State Allocation
KS120	Scott County, Kansas	0.0622519732%
KS121	Sedgwick County, Kansas	10.3553321948%
KS122	Seward County, Kansas	0.4190277852%
KS123	Shawnee City, Kansas	1.4379077560%
KS124	Shawnee County, Kansas	3.5054886950%
KS125	Sheridan County, Kansas	0.0327505162%
KS126	Sherman County, Kansas	0.0750792587%
KS127	Smith County, Kansas	0.0460586624%
KS130	Stanton County, Kansas	0.0392178776%
KS131	Stevens County, Kansas	0.0700237227%
KS132	Sumner County, Kansas	0.2934290296%
KS133	Thomas County, Kansas	0.1000970142%
KS134	Topeka City, Kansas	2.7014829146%
KS135	Trego County, Kansas	0.0358436205%
KS136	Ulysses City, Kansas	0.1478592097%
KS137	Wabaunsee County, Kansas	0.1375513777%
KS138	Wallace County, Kansas	0.0199622194%
KS139	Washington County, Kansas	0.0705305759%
KS140	Wichita City, Kansas	10.4437497448%
KS141	Wichita County, Kansas	0.0269541947%
KS142	Wilson County, Kansas	0.1086745303%
KS143	Winfield City, Kansas	0.2560767576%
KS145	Abilene City, Kansas	0.1327990164%
KS146	Anthony City, Kansas	0.0440711418%
KS147	Augusta City, Kansas	0.2017035526%
KS148	Baxter Springs City, Kansas	0.0844335409%
KS149	Bel Aire City, Kansas	0.1836803642%
KS150	Belleville City, Kansas	0.0399286280%
KS151	Beloit City, Kansas	0.0772980066%
KS152	Bentley City, Kansas	0.0111696053%
KS153	Benton City, Kansas	0.0187605992%
KS154	Bonner Springs City, Kansas	0.1727710215%
KS151	Burlingame City, Kansas	0.0191726818%
KS155	Burrton City, Kansas	0.0185220252%
KS150	Caney City, Kansas	0.0422493033%
KS157	Chanute City, Kansas	0.1950017894%
KS150	Cheney City, Kansas	0.0471292279%
KS160	Coffeyville City, Kansas	0.1988623520%
KS160	Colby City, Kansas	0.1152746647%
KS162	Concordia City, Kansas	0.1064040461%
KS102 KS163	Edwardsville City, Kansas	0.0976201818%
KS105 KS164	Ellsworth City, Kansas	0.0636559061%
KS164	Enterprise City, Kansas	0.0167652523%
KS165 KS166	Eudora City, Kansas	0.1386549260%
KS160	Fairway City, Kansas	0.0859517397%
KS167 KS168	Fall River City, Kansas	0.0030797747%
KS168	Fort Scott City, Kansas	0.1658740613%
KS109 KS170	•	0.0612484766%
	Galena City, Kansas Garden Plain City, Kansas	0.012484766%
KS171	Garden Plain City, Kansas	0.019//99015%



State ID	Qualifying Subdivision	Consolidated State Allocation
KS172	Garnett City, Kansas	0.0706613091%
KS173	Goddard City, Kansas	0.1076186052%
KS174	Halstead City, Kansas	0.0439843876%
KS175	Harper City, Kansas	0.0280433004%
KS176	Herington City, Kansas	0.0485823611%
KS177	Hiawatha City, Kansas	0.0670393205%
KS178	Highland City, Kansas	0.0213849143%
KS179	Hillsboro City, Kansas	0.0599037863%
KS180	Hoisington City, Kansas	0.0531803345%
KS181	Hugoton City, Kansas	0.0797705018%
KS182	Humboldt City, Kansas	0.0385622491%
KS183	Independence City, Kansas	0.1827043793%
KS184	Iola City, Kansas	0.1141685485%
KS185	Johnson City City, Kansas	0.0286505799%
KS186	Kechi City, Kansas	0.0457411605%
KS187	Kingman City, Kansas	0.0599688519%
KS188	Leoti City, Kansas	0.0307977467%
KS189	Lincoln Center City, Kansas	0.0257876908%
KS190	Longton City, Kansas	0.0066366975%
KS191	Maize City, Kansas	0.1142336141%
KS192	Marysville City, Kansas	0.0705094892%
KS193	Meade City, Kansas	0.0329449136%
KS194	Medicine Lodge City, Kansas	0.0391261515%
KS195	Mission City, Kansas	0.2141310941%
KS196	Mission Hills City, Kansas	0.0766256614%
KS197	Moundridge City, Kansas	0.0403623991%
KS198	Mount Hope City, Kansas	0.0174809746%
KS199	Neodesha City, Kansas	0.0479533930%
KS200	North Newton City, Kansas	0.0382152322%
KS201	Norton City, Kansas	0.0587542929%
KS202	Oakley City, Kansas	0.0440277647%
KS203	Osawatomie City, Kansas	0.0915907637%
KS204	Park City City, Kansas	0.1722721848%
KS205	Parsons City, Kansas	0.2052387869%
KS206	Phillipsburg City, Kansas	0.0524863008%
KS207	Pleasanton City, Kansas	0.0251153456%
KS208	Pratt City, Kansas	0.1401731248%
KS209	Rantoul City, Kansas	0.0040557596%
KS210	Roeland Park City, Kansas	0.1442722615%
KS210	Russell City, Kansas	0.0950609324%
KS212	Sabetha City, Kansas	0.0553491899%
KS212	Satanta City, Kansas	0.0243128691%
KS213	Scott City, Kansas	0.0810284379%
KS215	Sedgwick City, Kansas	0.0359379341%
KS215 KS216	Spring Hill City, Kansas	0.1707106089%
KS210 KS217	Sterling City, Kansas	0.0471942936%
KS217 KS218	Sublette City, Kansas	0.0287156456%
KS218 KS219	Syracuse City, Kansas	0.0353740316%
KS219 KS220	Tonganoxie City, Kansas	0.1234078725%
<b>N</b> 5220	i onganozie City, Kalisas	0.12570/0/2570



State ID	Qualifying Subdivision	Consolidated State Allocation
KS221	Tribune City, Kansas	0.0157025131%
KS222	Valley Falls City, Kansas	0.0249852143%
KS223	Wakeeney City, Kansas	0.0376947069%
KS224	Wamego City, Kansas	0.1023265980%
KS225	Washington City, Kansas	0.0230983101%
KS226	Weir City, Kansas	0.0137505433%
KS227	Wellington City, Kansas	0.1637485830%
KS228	Westwood City, Kansas	0.0356126057%
KS229	Wilson City, Kansas	0.0154639390%
KS230	Wyandotte County, Kansas	3.2916925050%



State ID	Qualifying Subdivision	Consolidated State Allocation
KY1	Adair County, Kentucky	0.2072149972%
KY2	Allen County, Kentucky	0.3652932746%
KY3	Anderson County, Kentucky	0.3621159370%
KY4	Ashland City, Kentucky	0.9834499202%
KY5	Ballard County, Kentucky	0.1275818571%
KY6	Bardstown City, Kentucky	0.2352870373%
KY7	Barren County, Kentucky	0.3122030586%
KY8	Bath County, Kentucky	0.1600781328%
KY9	Bell County, Kentucky	0.6418579913%
KY12	Berea City, Kentucky	0.1673960319%
KY13	Boone County, Kentucky	2.0430819725%
KY14	Bourbon County, Kentucky	0.2554835051%
KY15	Bowling Green City, Kentucky	0.6707865957%
KY16	Boyd County, Kentucky	0.8927787584%
KY17	Boyle County, Kentucky	0.3790292999%
KY18	Bracken County, Kentucky	0.1275577166%
KY19	Breathitt County, Kentucky	0.5390554414%
KY20	Breckinridge County, Kentucky	0.3244963382%
KY22	Bullitt County, Kentucky	1.0630204077%
KY23	Butler County, Kentucky	0.1624898322%
KY24	Caldwell County, Kentucky	0.1441008473%
KY25	Calloway County, Kentucky	0.0270405279%
KY26	Campbell County, Kentucky	1.0519698931%
KY27	Campbellsville City, Kentucky	0.2769609681%
KY28	Carlisle County, Kentucky	0.0604084438%
KY29	Carroll County, Kentucky	0.2541479356%
KY30	Carter County, Kentucky	0.6015849596%
KY31	Casey County, Kentucky	0.2668572392%
KY32	Christian County, Kentucky	0.4386166388%
KY33	Clark County, Kentucky	0.6110238861%
KY34	Clay County, Kentucky	0.7834161044%
KY35	Clinton County, Kentucky	0.3920484376%
KY36	Columbia City, Kentucky	0.0941274300%
KY37	Covington City, Kentucky	1.7146827203%
KY38	Crittenden County, Kentucky	0.2010231527%
KY39	Cumberland County, Kentucky	0.1857249004%
KY40	Danville City, Kentucky	0.2799464970%
KY41	Daviess County, Kentucky	1.1263935276%
KY42	Edmonson County, Kentucky	0.1884368528%
KY44	Elliott County, Kentucky	0.1458221479%
KY45	Erlanger City, Kentucky	0.3397777298%
K143 KY46	Estill County, Kentucky	0.4049309515%
KY47	Fleming County, Kentucky	0.1823914480%
KY48	Florence City, Kentucky	0.7389020512%
K148 KY49	Floyd County, Kentucky	1.9179322449%
KY50	Fort Thomas City, Kentucky	0.3651296923%
KY51	Frankfort City, Kentucky	0.4254271088%
KY52	Franklin County, Kentucky	0.4438483122%
KY53	Fulton County, Kentucky	0.1040009320%
K I 33	runon County, Kentucky	0.104000932070



State ID	Qualifying Subdivision	Consolidated State Allocation
KY54	Gallatin County, Kentucky	0.2347861459%
KY55	Garrard County, Kentucky	0.3127117464%
KY56	Georgetown City, Kentucky	0.2129888920%
KY57	Glasgow City, Kentucky	0.4100978120%
<b>KY58</b>	Grant County, Kentucky	0.5343736918%
KY59	Graves County, Kentucky	0.2447866907%
KY60	Grayson City, Kentucky	0.1405700912%
KY61	Grayson County, Kentucky	0.4371371187%
KY62	Green County, Kentucky	0.1363993307%
KY64	Greenup County, Kentucky	0.6872346204%
KY65	Hancock County, Kentucky	0.1001482246%
KY66	Hardin County, Kentucky	1.6677965130%
KY68	Harlan County, Kentucky	0.9236857078%
KY69	Harrison County, Kentucky	0.2078604027%
KY70	Hart County, Kentucky	0.2333469695%
KY71	Henderson City, Kentucky	0.5644511762%
KY72	Henderson County, Kentucky	0.3796057595%
KY73	Henry County, Kentucky	0.2263086115%
KY74	Hickman County, Kentucky	0.0533625713%
KY76	Hopkins County, Kentucky	0.5493362318%
KY77	Hopkinsville City, Kentucky	0.5662686160%
KY79	Independence City, Kentucky	0.1255237640%
KY81	Jackson County, Kentucky	0.1930879337%
KY83	Jefferson County, Kentucky	14.4939132925%
KY84	Jeffersontown City, Kentucky	0.1981991396%
KY85	Jenkins City, Kentucky	0.0688654541%
KY86	Jessamine County, Kentucky	0.6407795601%
KY87	Johnson County, Kentucky	0.6400798620%
KY88	Kenton County, Kentucky	2.5731398261%
K188	Knott County, Kentucky	0.4910894879%
KY90	Knox County, Kentucky	0.8060755114%
K190 KY91	Larue County, Kentucky	0.1917133825%
K191 KY92	Laurel County, Kentucky	0.9215642107%
K192 KY93	Lawrence County, Kentucky	0.4474957316%
K195 KY94	Lawrenceburg City, Kentucky	0.0804801232%
K 1 94 KY95	Lee County, Kentucky	0.2235931366%
K195 KY96	Leslie County, Kentucky	0.5525464926%
K 190 KY97		0.6327552468%
	Letcher County, Kentucky	0.2492484050%
KY98	Lewis County, Kentucky	6.2597070666%
KY99	Lexington-Fayette Urban County, Kentucky	
KY100	Lincoln County, Kentucky	0.4109182594%
KY101	Livingston County, Kentucky	0.2056037847%
KY102	Logan County, Kentucky	0.3022584972%
KY103	London City, Kentucky	0.1961505806%
KY106	Lyndon City, Kentucky	0.0748780766%
KY107	Lyon County, Kentucky	0.1367346673%
KY108	Madison County, Kentucky	1.1073052673%
KY109	Madisonville City, Kentucky	0.3927355489%



State ID	Qualifying Subdivision	Consolidated State Allocation
KY110	Magoffin County, Kentucky	0.3084779576%
KY111	Manchester City, Kentucky	0.1800397241%
KY112	Marion County, Kentucky	0.2018769929%
KY113	Marshall County, Kentucky	0.6110803392%
KY114	Martin County, Kentucky	0.4692913886%
KY115	Mason County, Kentucky	0.1741746215%
KY116	McCracken County, Kentucky	0.3377504933%
KY117	McCreary County, Kentucky	0.3011869230%
KY118	McLean County, Kentucky	0.1433881867%
KY119	Meade County, Kentucky	0.3762152436%
KY120	Menifee County, Kentucky	0.1152561711%
KY121	Mercer County, Kentucky	0.2841928256%
KY122	Metcalfe County, Kentucky	0.1167070889%
KY123	Monroe County, Kentucky	0.2890192303%
KY124	Montgomery County, Kentucky	0.5746052526%
KY125	Morehead City, Kentucky	0.1176937487%
KY125	Morgan County, Kentucky	0.0505889526%
KY120 KY127	Morganfield City, Kentucky	0.1082087956%
KY127 KY129	Muhlenberg County, Kentucky	0.5338036196%
KY130	Murray City, Kentucky	0.5765962314%
KY130		0.4816564321%
	Nelson County, Kentucky	
KY132	Newport City, Kentucky	0.7312996326%
KY133	Nicholas County, Kentucky	0.1324383199%
KY134	Nicholasville City, Kentucky	0.3723153354%
KY135	Ohio County, Kentucky	0.4467150643%
KY136	Oldham County, Kentucky	0.7333447161%
KY137	Owen County, Kentucky	0.2198857418%
KY138	Owensboro City, Kentucky	0.5118319344%
KY139	Owsley County, Kentucky	0.1294761331%
KY140	Paducah City, Kentucky	1.1041080161%
KY141	Paintsville City, Kentucky	0.3642660363%
KY142	Pendleton County, Kentucky	0.3094900729%
KY143	Perry County, Kentucky	1.4848386091%
KY144	Pike County, Kentucky	1.9294441527%
KY145	Pineville City, Kentucky	0.0736606264%
KY147	Powell County, Kentucky	0.5788951657%
KY148	Prestonsburg City, Kentucky	0.4197933602%
KY149	Pulaski County, Kentucky	0.8723902940%
KY151	Richmond City, Kentucky	0.5069051167%
KY152	Robertson County, Kentucky	0.0346199801%
KY153	Rockcastle County, Kentucky	0.4380501830%
KY154	Rowan County, Kentucky	0.4245058255%
KY155	Russell City, Kentucky	0.1455248537%
KY156	Russell County, Kentucky	0.5599110288%
KY158	Scott County, Kentucky	0.6332443967%
KY159	Shelby County, Kentucky	0.5093783884%
KY160	Shelbyville City, Kentucky	0.1168374662%
KY161	Shepherdsville City, Kentucky	0.1717991328%
KY162	Shively City, Kentucky	0.1040826057%
	· · · ·	



State ID	Qualifying Subdivision	Consolidated State Allocation
KY163	Simpson County, Kentucky	0.2049906448%
KY164	Somerset City, Kentucky	0.3108498299%
KY166	Spencer County, Kentucky	0.2447695951%
KY167	St. Matthews City, Kentucky	0.1131834246%
KY168	Taylor County, Kentucky	0.1908446071%
KY169	Todd County, Kentucky	0.1788746408%
KY170	Trigg County, Kentucky	0.2047738501%
KY171	Trimble County, Kentucky	0.1174427629%
KY172	Union County, Kentucky	0.2531192882%
KY175	Warren County, Kentucky	0.9893070387%
KY176	Washington County, Kentucky	0.1549834119%
KY177	Wayne County, Kentucky	0.3477965951%
KY178	Webster County, Kentucky	0.2371207742%
KY179	West Liberty City, Kentucky	0.1691975502%
KY181	Whitley County, Kentucky	1.5794132485%
KY182	Winchester City, Kentucky	0.4646999075%
KY183	Wolfe County, Kentucky	0.2600699609%
KY184	Woodford County, Kentucky	0.2675359435%
KY184	Albany City, Kentucky	0.1264298304%
KY180	Alexandria City, Kentucky	0.1080131826%
KY192	Barbourville City, Kentucky	0.0730470168%
KY192 KY193	Beattyville City, Kentucky	0.1448233239%
KY195		0.0965704087%
K 1 195 KY205	Bellevue City, Kentucky	0.0887635005%
	Carrollton City, Kentucky	
KY206	Catlettsburg City, Kentucky	0.1263485793%
KY207	Cave City City, Kentucky	0.0700133478%
KY208	Central City City, Kentucky	0.0844674819%
KY211	Cold Spring City, Kentucky	0.0750717640%
KY212	Corbin City, Kentucky	0.2036058550%
KY215	Crittenden City, Kentucky	0.1485297325%
KY216	Cynthiana City, Kentucky	0.2429917006%
KY218	Dayton City, Kentucky	0.1369669607%
KY220	Dry Ridge City, Kentucky	0.1124383105%
KY222	Edgewood City, Kentucky	0.0997328111%
KY228	Flatwoods City, Kentucky	0.0815134672%
KY230	Flemingsburg City, Kentucky	0.0974474500%
KY231	Fort Mitchell City, Kentucky	0.1045834032%
KY232	Fort Wright City, Kentucky	0.0888485558%
KY233	Franklin City, Kentucky	0.1059281781%
KY238	Harrodsburg City, Kentucky	0.1433328138%
KY240	Hazard City, Kentucky	0.2853655644%
KY242	Highland Heights City, Kentucky	0.1099203272%
KY247	Irvine City, Kentucky	0.0767877105%
KY252	La Grange City, Kentucky	0.0727992716%
KY255	Lebanon City, Kentucky	0.1122041854%
KY256	Leitchfield City, Kentucky	0.1135380642%
KY258	Louisa City, Kentucky	0.0866211036%
KY259	Ludlow City, Kentucky	0.0669617849%
KY261	Martin City, Kentucky	0.2943288201%
	-	



State ID	Qualifying Subdivision	Consolidated State Allocation
KY262	Mayfield City, Kentucky	0.2929381596%
KY263	Maysville City, Kentucky	0.1796298526%
KY264	Middlesborough City, Kentucky	0.9627869870%
KY267	Morgantown City, Kentucky	0.1066840944%
KY268	Mount Sterling City, Kentucky	0.1357736978%
KY269	Mount Vernon City, Kentucky	0.1195254191%
KY275	Owingsville City, Kentucky	0.1120741368%
KY276	Paris City, Kentucky	0.1357848757%
KY278	Pikeville City, Kentucky	0.9232553122%
KY280	Princeton City, Kentucky	0.1044295429%
KY283	Russellville City, Kentucky	0.1019054071%
KY286	Southgate City, Kentucky	0.0952700635%
KY288	Stanford City, Kentucky	0.0735805495%
KY291	Taylor Mill City, Kentucky	0.1020398235%
KY294	Union City, Kentucky	0.1260059161%
KY295	Versailles City, Kentucky	0.1700135829%
KY297	Walton City, Kentucky	0.0725720505%
KY301	Wilder City, Kentucky	0.1271712342%
KY302	Williamsburg City, Kentucky	0.2511273232%
KY303	Williamstown City, Kentucky	0.1029710636%



State ID	Qualifying Subdivision	Consolidated State Allocation
ME1	Androscoggin County, Maine	1.6799535986%
ME2	Aroostook County, Maine	4.0537116218%
ME2 ME3	Auburn City, Maine	2.6283332826%
ME4	Augusta City, Maine	3.6779545807%
ME5	Bangor City, Maine	5.2042873123%
ME6	Biddeford City, Maine	2.7393997300%
ME7	Brunswick Town, Maine	1.6113929261%
ME8	Calais City, Maine	0.8369049504%
ME9	Cumberland County, Maine	3.5025701951%
ME10	Falmouth Town, Maine	1.2353278939%
ME11	Franklin County, Maine	1.9717572454%
ME12	Gorham Town, Maine	1.4582940317%
ME13	Hancock County, Maine	3.8494340111%
ME14	Kennebec County, Maine	4.9959268385%
ME15	Kennebunk Town, Maine	0.2185679049%
ME16	Knox County, Maine	2.1010369789%
ME17	Lewiston City, Maine	4.3451006968%
ME18	Lincoln County, Maine	2.1621727981%
ME19	Orono Town, Maine	0.2094180830%
ME20	Oxford County, Maine	3.8454418782%
ME21	Penobscot County, Maine	6.7801027597%
ME22	Piscataquis County, Maine	1.2760851978%
ME23	Portland City, Maine	7.2016026249%
ME24	Rockland City, Maine	0.6184398003%
ME25	Saco City, Maine	0.4366518238%
ME26	Sagadahoc County, Maine	1.9708146889%
ME27	Sanford City, Maine	2.6908215844%
ME28	Scarborough Town, Maine	1.8363769930%
ME29	Somerset County, Maine	3.6977198467%
ME30	South Portland City, Maine	2.2275994495%
ME31	Standish Town, Maine	0.0664145731%
ME32	Waldo County, Maine	2.4723925078%
ME33	Washington County, Maine	2.6998574469%
ME34	Waterville City, Maine	2.8132809688%
ME35	Wells Town, Maine	0.2541311729%
ME36	Westbrook City, Maine	1.5416150467%
ME37	Windham Town, Maine	0.1935482073%
ME38	York County, Maine	6.7950503019%
ME39	York Town, Maine	2.1005084476%

State ID	Qualifying Subdivision	Consolidated State Allocation
MD1	Aberdeen City, Maryland	0.0372796529%
MD2	Allegany County, Maryland	1.6120411494%
MD3	Annapolis City, Maryland	0.2413230958%
MD4	Anne Arundel County, Maryland	9.5850095156%
MD5	Baltimore City, Maryland	20.9970334354%
MD6	Baltimore County, Maryland	17.7565394434%
MD7	Bel Air Town, Maryland	0.0322364280%
MD8	Berlin Town, Maryland	0.0109236186%
MD9	Bowie City, Maryland	0.0263270946%
MD10	Calvert County, Maryland	1.6948343688%
MD11	Cambridge City, Maryland	0.0196746185%
MD12	Caroline County, Maryland	0.5865017850%
MD13	Carroll County, Maryland	2.9605563001%
MD14	Cecil County, Maryland	3.7958577634%
MD15	Charles County, Maryland	1.9663409179%
MD16	Charlestown, Maryland	0.0013846587%
MD17	College Park City, Maryland	0.0050334845%
MD18	Cottage City Town, Maryland	0.0015972023%
MD19	Cumberland City, Maryland	0.1627132426%
MD20	Dorchester County, Maryland	0.3951913125%
MD21	Easton Town, Maryland	0.0630108370%
MD22	Elkton Town, Maryland	0.0884110160%
MD23	Forest Heights Town, Maryland	0.0014812182%
MD24	Frederick City, Maryland	0.1530889274%
MD25	Frederick County, Maryland	3.4957333212%
MD26	Frostburg City, Maryland	0.0194678741%
MD27	Gaithersburg City, Maryland	0.0243966914%
MD28	Garrett County, Maryland	0.3513434690%
MD29	Grantsville Town, Maryland	0.0002207076%
MD30	Greenbelt City, Maryland	0.0369938028%
MD31	Hagerstown City, Maryland	0.1829328174%
MD32	Harford County, Maryland	5.1958110720%
MD33	Havre De Grace City, Maryland	0.0458009931%
MD34	Howard County, Maryland	3.2487213744%
MD35	Hyattsville City, Maryland	0.0127377562%
MD36	Kent County, Maryland	0.4683852152%
MD37	Laurel City, Maryland	0.0300516480%
MD38	Montgomery County, Maryland	8.5574378958%
MD39	Mountain Lake Park Town, Maryland	0.0001004445%
MD40	New Carrollton City, Maryland	0.0062727689%
MD41	North Brentwood Town, Maryland	0.0000662686%
MD42	North East Town, Maryland	0.0183814522%
MD43	Oakland Town, Maryland	0.0011777453%
MD44	Perryville Town, Maryland	0.0184160785%
MD45	Prince Georges County, Maryland	7.1382650655%
MD46	Queen Annes County, Maryland	0.7381792535%
MD47	Rockville City, Maryland	0.0611045878%
MD48	Salisbury City, Maryland	0.1347806691%



State ID	Qualifying Subdivision	Consolidated State Allocation
MD49	Seat Pleasant City, Maryland	0.0040128808%
MD50	Somerset County, Maryland	0.3875128839%
MD51	St Marys County, Maryland	1.3684562511%
MD52	Takoma Park City, Maryland	0.0195596479%
MD53	Talbot County, Maryland	0.4896824850%
MD54	Upper Marlboro Town, Maryland	0.0009443695%
MD55	Vienna Town, Maryland	0.0001582676%
MD56	Washington County, Maryland	3.0474490505%
MD57	Westminster City, Maryland	0.0440087573%
MD58	Wicomico County, Maryland	1.6694422411%
MD59	Worcester County, Maryland	0.9876031064%



Stat	e ID	Qualifying Subdivision	Consolidated State Allocation
M	A1	Abington Town, Massachusetts	0.2400899791%
M	A2	Acton Town, Massachusetts	0.1586479343%
M	A3	Acushnet Town, Massachusetts	0.1547305792%
M	A4	Adams Town, Massachusetts	0.0189731986%
M	A5	Agawam Town City,	0.4341901730%
		Massachusetts	
M	A6	Alford Town, Massachusetts	0.0007449491%
M		Amesbury Town City,	0.2580959424%
		Massachusetts	
M	A8	Amherst Town, Massachusetts	0.3675897982%
M		Andover Town, Massachusetts	0.7102727131%
MA		Aquinnah Town, Massachusetts	0.0049293930%
MA		Arlington Town, Massachusetts	0.3350233330%
MA		Ashburnham Town, Massachusetts	0.0140160133%
MA		Ashby Town, Massachusetts	0.0069876989%
MA		Ashfield Town, Massachusetts	0.0027296132%
MA		Ashland Town, Massachusetts	0.1613930923%
MA		Athol Town, Massachusetts	0.0359559233%
MA		Attleboro City, Massachusetts	0.9357205930%
MA		Auburn Town, Massachusetts	0.3036683195%
MA		Avon Town, Massachusetts	0.0739889948%
MA		Ayer Town, Massachusetts	0.0179210686%
MA		Barnstable County, Massachusetts	0.0639482242%
MA		Barnstable Town City,	0.8578313582%
1117	122	Massachusetts	0.037031350270
MA	23	Barre Town, Massachusetts	0.0096522017%
MA		Becket Town, Massachusetts	0.0067279376%
MA		Bedford Town, Massachusetts	0.1982937972%
MA		Belchertown, Massachusetts	0.3492785905%
MA		Bellingham Town, Massachusetts	0.1961076781%
MA		Belmont Town, Massachusetts	0.2420315678%
MA		Berkley Town, Massachusetts	0.1212759115%
		÷	0.0397753511%
MA MA		Berlin Town, Massachusetts Bernardston Town, Massachusetts	0.0040751589%
MA		Beverly City, Massachusetts	0.4801566147%
MA		Billerica Town, Massachusetts	0.3870913124%
MA		Blackstone Town, Massachusetts	0.0221473318%
MA		Blandford Town, Massachusetts	0.0009007116%
MA		Bolton Town, Massachusetts	0.0110088433%
MA		Boston City, Massachusetts	10.5767780349%
MA		Bourne Town, Massachusetts	0.3783946742%
MA		Boxborough Town, Massachusetts	0.0399298051%
MA		Boxford Town, Massachusetts	0.0912309051%
MA		Boylston Town, Massachusetts	0.0562367737%
MA		Braintree Town City, Massachusetts	0.4457226214%
MA		Brewster Town, Massachusetts	0.1284470083%
MA		Bridgewater Town, Massachusetts	0.0570448443%
MA		Brimfield Town, Massachusetts	0.0355644757%



State ID	Qualifying Subdivision	Consolidated State Allocation
MA46	Bristol County, Massachusetts	0.1015083030%
MA47	Brockton City, Massachusetts	2.1170344615%
MA48	Brookfield Town, Massachusetts	0.0372953453%
MA49	Brookline Town, Massachusetts	0.8244968622%
MA50	Buckland Town, Massachusetts	0.0031396937%
MA51	Burlington Town, Massachusetts	0.3034752912%
MA52	Cambridge City, Massachusetts	4.3053779748%
MA53	Canton Town, Massachusetts	0.2909840866%
MA54	Carlisle Town, Massachusetts	0.0526144568%
MA55	Carver Town, Massachusetts	0.2179547901%
MA56	Charlemont Town, Massachusetts	0.0066765925%
MA57	Charlton Town, Massachusetts	0.0305379405%
MA58	Chatham Town, Massachusetts	0.1685335181%
MA59	Chelmsford Town, Massachusetts	0.3162632088%
MA60	Chelsea City, Massachusetts	0.5236031155%
MA61	Cheshire Town, Massachusetts	0.0015830626%
MA61 MA62	Chester Town, Massachusetts	0.0096828727%
MA63	Chesterfield Town, Massachusetts	0.0168042468%
MA64		0.8816952708%
MA65	Chicopee City, Massachusetts	0.0062328576%
	Chilmark Town, Massachusetts	
MA66	Clarksburg Town, Massachusetts	0.0303920178%
MA67	Clinton Town, Massachusetts	0.2371744557%
MA68	Cohasset Town, Massachusetts	0.1430861241%
MA69	Colrain Town, Massachusetts	0.0016018525%
MA70	Concord Town, Massachusetts	0.1749597704%
MA71	Conway Town, Massachusetts	0.0354590115%
MA72	Cummington Town, Massachusetts	0.0009757143%
MA73	Dalton Town, Massachusetts	0.0123034626%
MA74	Danvers Town, Massachusetts	0.4037368656%
MA75	Dartmouth Town, Massachusetts	0.5505881937%
MA76	Dedham Town, Massachusetts	0.3188835370%
MA77	Deerfield Town, Massachusetts	0.0872700035%
MA78	Dennis Town, Massachusetts	0.0970183530%
MA79	Dighton Town, Massachusetts	0.0228752705%
MA80	Douglas Town, Massachusetts	0.1659192613%
MA81	Dover Town, Massachusetts	0.0683428114%
MA82	Dracut Town, Massachusetts	0.2045887296%
MA83	Dudley Town, Massachusetts	0.0179390734%
MA84	Dukes County, Massachusetts	0.0054256244%
MA85	Dunstable Town, Massachusetts	0.0041607864%
MA86	Duxbury Town, Massachusetts	0.3742011756%
MA87	East Bridgewater Town,	0.2308047825%
WIA67	Massachusetts	0.25000+702570
MA88	East Brookfield Town,	0.0052365739%
MA89	Massachusetts East Longmeadow Town,	0.2715713403%
MA90	Massachusetts Eastham Town, Massachusetts	0.0786916528%



State ID	Qualifying Subdivision	Consolidated State Allocation
MA91	Easthampton Town City,	0.2670463228%
	Massachusetts	
MA92	Easton Town, Massachusetts	0.5676857515%
MA93	Edgartown, Massachusetts	0.0809809332%
MA94	Egremont Town, Massachusetts	0.0050750540%
MA95	Erving Town, Massachusetts	0.0513752128%
MA96	Essex Town, Massachusetts	0.0113333487%
MA97	Everett City, Massachusetts	0.4368228534%
MA98	Fairhaven Town, Massachusetts	0.3265362625%
MA99	Fall River City, Massachusetts	2.1055901006%
MA100	Falmouth Town, Massachusetts	0.6632841320%
MA101	Fitchburg City, Massachusetts	0.6913634212%
MA102	Florida Town, Massachusetts	0.0170875086%
MA103	Foxborough Town, Massachusetts	0.2588100112%
MA104	Framingham Town, Massachusetts	0.6902310022%
MA105	Franklin Town City,	0.4506715894%
	Massachusetts	
MA106	Freetown, Massachusetts	0.0347111837%
MA107	Gardner City, Massachusetts	0.3080580392%
MA108	Georgetown, Massachusetts	0.1361143365%
MA109	Gill Town, Massachusetts	0.0032293514%
MA110	Gloucester City, Massachusetts	0.4219402015%
MA111	Goshen Town, Massachusetts	0.0020598761%
MA112	Gosnold Town, Massachusetts	0.0011645031%
MA113	Grafton Town, Massachusetts	0.2787903277%
MA114	Granby Town, Massachusetts	0.1421420753%
MA115	Granville Town, Massachusetts	0.0205788719%
MA116	Great Barrington Town,	0.0238735954%
	Massachusetts	
MA117	Greenfield Town City,	0.4522917084%
	Massachusetts	
MA118	Groton Town, Massachusetts	0.0112861907%
MA119	Groveland Town, Massachusetts	0.0109548289%
MA120	Hadley Town, Massachusetts	0.1036658447%
MA121	Halifax Town, Massachusetts	0.0744074497%
MA122	Hamilton Town, Massachusetts	0.0148754814%
MA123	Hampden Town, Massachusetts	0.0086441416%
MA124	Hancock Town, Massachusetts	0.0080083205%
MA125	Hanover Town, Massachusetts	0.2979987927%
MA126	Hanson Town, Massachusetts	0.0306151413%
MA127	Hardwick Town, Massachusetts	0.0046489576%
MA128	Harvard Town, Massachusetts	0.1646144358%
MA129	Harwich Town, Massachusetts	0.2864309104%
MA130	Hatfield Town, Massachusetts	0.0627393895%
MA131	Haverhill City, Massachusetts	0.8142937865%
MA132	Hawley Town, Massachusetts	0.0002691301%
MA133	Heath Town, Massachusetts	0.0011790011%
MA134	Hingham Town, Massachusetts	0.4828724626%
MA135	Hinsdale Town, Massachusetts	0.0037015067%
	··, -·	



State ID	Qualifying Subdivision	Consolidated State Allocation
MA136	Holbrook Town, Massachusetts	0.1222501079%
MA137	Holden Town, Massachusetts	0.0343745879%
MA138	Holland Town, Massachusetts	0.0238040885%
MA139	Holliston Town, Massachusetts	0.1672190621%
MA140	Holyoke City, Massachusetts	0.9664659552%
MA141	Hopedale Town, Massachusetts	0.1372305825%
MA142	Hopkinton Town, Massachusetts	0.2027514537%
MA143	Hubbardston Town, Massachusetts	0.0076647112%
MA144	Hudson Town, Massachusetts	0.1994512345%
MA145	Hull Town, Massachusetts	0.1954841045%
MA146	Huntington Town, Massachusetts	0.0026561285%
MA147	Ipswich Town, Massachusetts	0.2079635850%
MA148	Kingston Town, Massachusetts	0.1369378473%
MA149	Lakeville Town, Massachusetts	0.0202228058%
MA150	Lancaster Town, Massachusetts	0.0116656002%
MA150 MA151	Lanesborough Town,	0.0575248505%
1111111	Massachusetts	0.037324030370
MA152	Lawrence City, Massachusetts	1.4758837913%
MA153	Lee Town, Massachusetts	0.1519018348%
MA154	Leicester Town, Massachusetts	0.1926291380%
MA155	Lenox Town, Massachusetts	0.1609461124%
MA156	Leominster City, Massachusetts	0.7902530708%
MA157	Leverett Town, Massachusetts	0.0395342227%
MA158	Lexington Town, Massachusetts	0.5090924410%
MA159	Leyden Town, Massachusetts	0.0007689206%
MA160	Lincoln Town, Massachusetts	0.1099619285%
MA161	Littleton Town, Massachusetts	0.1043597104%
MA162	Longmeadow Town,	0.2992108201%
	Massachusetts	
MA163	Lowell City, Massachusetts	1.0242474790%
MA164	Ludlow Town, Massachusetts	0.3042665608%
MA165	Lunenburg Town, Massachusetts	0.1916440550%
MA166	Lynn City, Massachusetts	1.5917595154%
MA167	Lynnfield Town, Massachusetts	0.2333154069%
MA168	Malden City, Massachusetts	0.4659742140%
MA169	Manchester-By-The-Sea Town,	0.0201100664%
170	Massachusetts	0 (01((040020)
MA170	Mansfield Town, Massachusetts	0.6816694002%
MA171	Marblehead Town, Massachusetts	0.3485912672%
MA172	Marion Town, Massachusetts	0.0698025620%
MA173	Marlborough City, Massachusetts	0.3668295136%
MA174	Marshfield Town, Massachusetts	0.4930551259%
MA175	Mashpee Town, Massachusetts	0.3459150927%
MA176	Mattapoisett Town, Massachusetts	0.0843720139%
MA177	Maynard Town, Massachusetts	0.1014940666%
MA178	Medfield Town, Massachusetts	0.2083772770%
MA179	Medford City, Massachusetts	0.3972200658%
MA180	Medway Town, Massachusetts	0.1940731867%
MA181	Melrose City, Massachusetts	0.2296395466%



State ID	Qualifying Subdivision	Consolidated State Allocation
MA182	Mendon Town, Massachusetts	0.0164096065%
MA183	Merrimac Town, Massachusetts	0.0100336001%
MA184	Methuen Town City,	0.7149217230%
	Massachusetts	
MA185	Middleborough Town,	0.3933419654%
	Massachusetts	
MA186	Middlefield Town, Massachusetts	0.0003252381%
MA187	Middleton Town, Massachusetts	0.0917093411%
MA188	Milford Town, Massachusetts	0.5323916620%
MA189	Millbury Town, Massachusetts	0.2332340712%
MA190	Millis Town, Massachusetts	0.0999797258%
MA191	Millville Town, Massachusetts	0.0062130209%
MA192	Milton Town, Massachusetts	0.3520463069%
MA193	Monroe Town, Massachusetts	0.0001025332%
MA194	Monson Town, Massachusetts	0.1266258006%
MA195	Montague Town, Massachusetts	0.0291412591%
MA196	Monterey Town, Massachusetts	0.0042137017%
MA197	Montgomery Town, Massachusetts	0.0002324400%
MA198	Mt Washington Town,	0.0001746048%
	Massachusetts	
MA199	Nahant Town, Massachusetts	0.0355497159%
MA200	Nantucket Town, Massachusetts	0.1102324194%
MA201	Natick Town, Massachusetts	0.3421702489%
MA202	Needham Town, Massachusetts	0.4914063771%
MA203	New Ashford Town,	0.0002677169%
	Massachusetts	
MA204	New Bedford City, Massachusetts	2.3617391681%
MA205	New Braintree Town,	0.0013480056%
	Massachusetts	
MA206	New Marlborough Town,	0.0032940955%
	Massachusetts	
MA207	New Salem Town, Massachusetts	0.0024476600%
MA208	Newbury Town, Massachusetts	0.0135400372%
MA209	Newburyport City, Massachusetts	0.2905748435%
MA210	Newton City, Massachusetts	1.0088865481%
MA211	Norfolk County, Massachusetts	0.0563017795%
MA212	Norfolk Town, Massachusetts	0.0892988423%
MA213	North Adams City, Massachusetts	0.3428675166%
MA214	North Andover Town,	0.4494773051%
	Massachusetts	0.117177505170
MA215	North Attleborough Town,	0.6369959028%
10174215	Massachusetts	0.050775702870
MA216	North Brookfield Town,	0.0698725924%
IVIA210	Massachusetts	0:009872392470
MA217	North Reading Town,	0.1664230820%
1 <b>v1/3</b> 21/	Massachusetts	0.100723002070
N/ A 719		0 5/056/05600/
MA218 MA219	Northampton City, Massachusetts	0.5405649568% 0.2422641125%
IVIA219	Northborough Town, Massachusetts	0.2422041123%
	wassachuseus	



State ID	Qualifying Subdivision	Consolidated State Allocation
MA220	Northbridge Town, Massachusetts	0.2823159735%
MA221	Northfield Town, Massachusetts	0.0153010544%
MA222	Norton Town, Massachusetts	0.4563834066%
MA223	Norwell Town, Massachusetts	0.2753854817%
MA224	Norwood Town, Massachusetts	0.3412282413%
MA225	Oak Bluffs Town, Massachusetts	0.0769116887%
MA226	Oakham Town, Massachusetts	0.0026269230%
MA227	Orange Town, Massachusetts	0.1376712816%
MA228	Orleans Town, Massachusetts	0.0935051641%
MA229	Otis Town, Massachusetts	0.0035269019%
MA230	Oxford Town, Massachusetts	0.2336229019%
MA231	Palmer Town City, Massachusetts	0.1621757259%
MA232	Paxton Town, Massachusetts	0.0115100470%
MA233	Peabody City, Massachusetts	0.7162928627%
MA234	Pelham Town, Massachusetts	0.0235476246%
MA235	Pembroke Town, Massachusetts	0.3388218249%
MA236	Pepperell Town, Massachusetts	0.0102363113%
MA237	Peru Town, Massachusetts	0.0011523603%
MA238	Petersham Town, Massachusetts	0.0159775433%
MA239	Phillipston Town, Massachusetts	0.0039835646%
MA240	Pittsfield City, Massachusetts	1.1541979937%
MA241	Plainfield Town, Massachusetts	0.0004986914%
MA242	Plainville Town, Massachusetts	0.0738004154%
MA243	Plymouth County, Massachusetts	0.0008974666%
MA244	Plymouth Town, Massachusetts	1.0727134492%
MA245	Plympton Town, Massachusetts	0.0311939123%
MA246	Princeton Town, Massachusetts	0.0094015998%
MA247	Provincetown, Massachusetts	0.0895015011%
MA248	Quincy City, Massachusetts	1.0277365393%
MA249	Randolph Town, Massachusetts	0.3517891103%
MA250	Raynham Town, Massachusetts	0.0739771661%
MA251	Reading Town, Massachusetts	0.2463903024%
MA252	Rehoboth Town, Massachusetts	0.0342848256%
MA253	Revere City, Massachusetts	0.5754964378%
MA254	Richmond Town, Massachusetts	0.0346755405%
MA255	Rochester Town, Massachusetts	0.0656757963%
MA256	Rockland Town, Massachusetts	0.3048431858%
MA257	Rockport Town, Massachusetts	0.1188536886%
MA258	Rowe Town, Massachusetts	0.0242459391%
MA259	Rowley Town, Massachusetts	0.0134543050%
MA260	Royalston Town, Massachusetts	0.0020739031%
MA261	Russell Town, Massachusetts	0.0012348998%
MA262	Rutland Town, Massachusetts	0.0122272562%
MA262	Salem City, Massachusetts	0.6254547137%
MA264	Salisbury Town, Massachusetts	0.0319290215%
MA265	Sandisfield Town, Massachusetts	0.0020719142%
MA205 MA266	Sandwich Town, Massachusetts	0.4944903815%
MA200 MA267		0.3330802265%
MA267 MA268	Saugus Town, Massachusetts Savoy Town, Massachusetts	0.0103246605%
MAZUO	Savoy 10wii, Massachuseus	0.010324000378



State ID	Qualifying Subdivision	Consolidated State Allocation
MA269	Scituate Town, Massachusetts	0.3938536371%
MA270	Seekonk Town, Massachusetts	0.3325159013%
MA271	Sharon Town, Massachusetts	0.3157804286%
MA272	Sheffield Town, Massachusetts	0.0066580643%
MA273	Shelburne Town, Massachusetts	0.0145706034%
MA274	Sherborn Town, Massachusetts	0.0361347676%
MA275	Shirley Town, Massachusetts	0.0049654026%
MA276	Shrewsbury Town, Massachusetts	0.6471205738%
MA277	Shutesbury Town, Massachusetts	0.0358178516%
MA278	Somerset Town, Massachusetts	0.2943717652%
MA279	Somerville City, Massachusetts	0.5538327759%
MA280	South Hadley Town, Massachusetts	0.3289508962%
MA281		0.0773861993%
MAZðI	Southampton Town, Massachusetts	0.0773801993%
MA282	Southborough Town,	0.2173688486%
	Massachusetts	
MA283	Southbridge Town City,	0.2906114812%
	Massachusetts	
MA284	Southwick Town, Massachusetts	0.0165255910%
MA285	Spencer Town, Massachusetts	0.0203153945%
MA286	Springfield City, Massachusetts	3.4410224370%
MA287	Sterling Town, Massachusetts	0.0196759620%
MA288	Stockbridge Town, Massachusetts	0.0092305018%
MA289	Stoneham Town, Massachusetts	0.1669780908%
MA290	Stoughton Town, Massachusetts	0.3118943726%
MA291	Stow Town, Massachusetts	0.0087733680%
MA292	Sturbridge Town, Massachusetts	0.1235688557%
MA293	Sudbury Town, Massachusetts	0.1950193814%
MA294	Sunderland Town, Massachusetts	0.0394445127%
MA295	Sutton Town, Massachusetts	0.1720631416%
MA296	Swampscott Town, Massachusetts	0.2802270489%
MA297	Swansea Town, Massachusetts	0.3127370397%
MA298	Taunton City, Massachusetts	1.3156698571%
MA299	Templeton Town, Massachusetts	0.0167725290%
MA300	Tewksbury Town, Massachusetts	0.2526508477%
MA300 MA301	Tisbury Town, Massachusetts	0.0665566713%
MA301 MA302	Tolland Town, Massachusetts	0.0005593530%
MA302 MA303	Topsfield Town, Massachusetts	0.0713350646%
MA303 MA304	-	0.0093843801%
	Townsend Town, Massachusetts	
MA305	Truro Town, Massachusetts	0.0604250384%
MA306	Tyngsborough Town, Massachusetts	0.1162396935%
MA307	Tyringham Town, Massachusetts	0.0012803829%
MA308	Upton Town, Massachusetts	0.0211017442%
MA309	Uxbridge Town, Massachusetts	0.2255606716%
MA310	Wakefield Town, Massachusetts	0.2116065761%
MA311	Wales Town, Massachusetts	0.0147604390%
MA312	Walpole Town, Massachusetts	0.3194149930%



State ID	Qualifying Subdivision	Consolidated State Allocation
MA313	Waltham City, Massachusetts	0.5322671985%
MA314	Ware Town, Massachusetts	0.2035588439%
MA315	Wareham Town, Massachusetts	0.3595394490%
MA316	Warren Town, Massachusetts	0.0179304373%
MA317	Warwick Town, Massachusetts	0.0065997057%
MA318	Washington Town, Massachusetts	0.0004074112%
MA319	Watertown Town City, Massachusetts	0.2540965713%
MA320	Wayland Town, Massachusetts	0.2147389946%
MA321	Webster Town, Massachusetts	0.2405963644%
MA322	Wellesley Town, Massachusetts	0.4811483972%
MA323	Wellfleet Town, Massachusetts	0.0667808417%
MA324	Wendell Town, Massachusetts	0.0010508215%
MA325	Wenham Town, Massachusetts	0.0112119209%
MA326	West Boylston Town, Massachusetts	0.1222726663%
MA327	West Bridgewater Town, Massachusetts	0.1467598909%
MA328	West Brookfield Town, Massachusetts	0.0059191866%
MA329	West Newbury Town, Massachusetts	0.0086981560%
MA330	West Springfield Town City, Massachusetts	0.4627594653%
MA331	West Stockbridge Town, Massachusetts	0.0028401544%
MA332	West Tisbury Town, Massachusetts	0.0099183484%
MA333	Westborough Town, Massachusetts	0.5070384269%
MA334	Westfield City, Massachusetts	0.6538385669%
MA335	Westford Town, Massachusetts	0.2939962811%
MA336	Westhampton Town, Massachusetts	0.0199373981%
MA337	Westminster Town, Massachusetts	0.0226744436%
MA338	Weston Town, Massachusetts	0.2254658323%
MA339	Westport Town, Massachusetts	0.2811335179%
MA340	Westwood Town, Massachusetts	0.2903783084%
MA341	Weymouth Town City, Massachusetts	0.5656639786%
MA342	Whatsachusetts Whately Town, Massachusetts	0.0314223222%
MA342 MA343	Whitman Town, Massachusetts	0.0448742719%
MA343 MA344	Wilbraham Town, Massachusetts	0.0313150261%
MA345	Williamsburg Town, Massachusetts	0.0343998679%
MA346	Williamstown, Massachusetts	0.0783021941%
MA340 MA347	Wilmington Town, Massachusetts	0.2467559990%
MA347 MA348	Winchendon Town, Massachusetts	0.1830720373%
MA348 MA349	Winchester Town, Massachusetts	0.1830/203/3%



State ID	Qualifying Subdivision	Consolidated State Allocation
MA350	Windsor Town, Massachusetts	0.0005238144%
MA351	Winthrop Town City,	0.1505890537%
	Massachusetts	
MA352	Woburn City, Massachusetts	0.3503541163%
MA353	Worcester City, Massachusetts	3.7929503518%
MA354	Worthington Town, Massachusetts	0.0015069609%
MA355	Wrentham Town, Massachusetts	0.0961794021%
MA356	Yarmouth Town, Massachusetts	0.1308391883%



State ID	Qualifying Subdivision	Consolidated State Allocation
MI1	Ada Township, Michigan	0.0042278554%
MI2	Adrian City, Michigan	0.0328126789%
MI3	Alcona County, Michigan	0.0934629817%
MI4	Alger County, Michigan	0.0879525875%
MI5	Algoma Township, Michigan	0.0016941585%
MI6	Allegan County, Michigan	0.4460242903%
MI7	Allen Park City, Michigan	0.0620457416%
MI8	Allendale Charter Township, Michigan	0.0044901249%
MI9	Alpena County, Michigan	0.3552566921%
MI10	Alpine Charter Township, Michigan	0.0014679355%
MI11	Ann Arbor City, Michigan	0.2674253148%
MI12	Antrim County, Michigan	0.2666725680%
MI13	Antwerp Township, Michigan	0.0007581775%
MI14	Arenac County, Michigan	0.1805504304%
MI15	Auburn Hills City, Michigan	0.0679438259%
MI16	Bangor Charter Township, Michigan	0.0063071908%
MI17	Baraga County, Michigan	0.0830045795%
MI18	Barry County, Michigan	0.2499588316%
MI19	Bath Charter Township, Michigan	0.0310575579%
MI20	Battle Creek City, Michigan	0.1976545014%
MI21	Bay City, Michigan	0.0662640083%
MI21 MI22	Bay County, Michigan	1.1889740912%
MI22 MI23	Bedford Township, Michigan	0.0238194433%
MI24	Benton Charter Township, Michigan	0.0523760917%
MI25	Benzie County, Michigan	0.1559708495%
MI25 MI26	Berkley City, Michigan	0.0207220905%
MI20 MI27	Berrien County, Michigan	1.4353008205%
MI27 MI28	Beverly Hills Village, Michigan	0.0265585450%
MI28 MI29	Big Rapids City, Michigan	0.0141485793%
MI29 MI30	Birmingham City, Michigan	0.0595211261%
MI278	Blackman Charter Township, Michigan	0.000000000%
MI31	Bloomfield Charter Township, Michigan	0.1382971973%
MI32	Branch County, Michigan	0.3823019725%
MI33	Brandon Charter Township, Michigan	0.0172309269%
MI34	Brighton Township, Michigan	0.0005844508%
MI35	Brownstown Charter Township, Michigan	0.0597655290%
MI36	Burton City, Michigan	0.0191573337%
MI37	Byron Township, Michigan	0.0082898139%
MI38	Cadillac City, Michigan	0.0572782844%
MI39	Caledonia Charter Township, Kent County, Michigan	0.0026644035%



State ID	Qualifying Subdivision	Consolidated State Allocation
MI40	Calhoun County, Michigan	1.7844560932%
MI41	Cannon Township, Michigan	0.0031972842%
MI42	Canton Charter Township, Michigan	0.2635380816%
MI43	Cascade Charter Township, Michigan	0.0117082940%
MI44	Cass County, Michigan	0.4127454052%
MI45	Charlevoix County, Michigan	0.2142857345%
MI46	Cheboygan County, Michigan	0.3054122146%
MI47	Chesterfield Charter Township, Michigan	0.1219762582%
MI48	Chippewa County, Michigan	0.2775926422%
MI49	Clare County, Michigan	0.2705014687%
MI50	Clawson City, Michigan	0.0134773906%
MI51	Clinton Charter Township, Michigan	0.6524315825%
MI52	Clinton County, Michigan	0.5402667258%
MI53	Coldwater City, Michigan	0.0074666730%
MI54	Commerce Charter Township, Michigan	0.0192121087%
MI55	Comstock Charter Township, Michigan	0.0081656838%
MI56	Cooper Charter Township, Michigan	0.0009266020%
MI57	Crawford County, Michigan	0.2886252314%
MI58	Davison Township, Michigan	0.0085451532%
MI59	Dearborn City, Michigan	0.2895118016%
MI60	Dearborn Heights City, Michigan	0.1017944247%
MI61	Delhi Charter Township, Michigan	0.0190090980%
MI62	Delta Charter Township, Michigan	0.0391807240%
MI63	Delta County, Michigan	0.2697501609%
MI64	Detroit City, Michigan	7.3863527308%
MI65	Dewitt Charter Township, Michigan	0.0355251274%
MI66	Dickinson County, Michigan	0.2772928270%
MI67	East Bay Township, Michigan	0.0014150822%
MI68	East Grand Rapids City, Michigan	0.0200332982%
MI69	East Lansing City, Michigan	0.1928772515%
MI70	Eastpointe City, Michigan	0.1620457585%
MI71	Eaton County, Michigan	1.0040379149%
MI72	Egelston Township, Michigan	0.0057198661%
MI73	Emmet County, Michigan	0.1751859110%
MI74	Emmett Charter Township, Michigan	0.0078634499%
MI75	Escanaba City, Michigan	0.0187485817%
MI76	Farmington City, Michigan	0.0212789632%
MI77	Farmington Hills City, Michigan	0.1595279696%
MI78	Fenton Charter Township, Michigan	0.0017899625%



State ID	Qualifying Subdivision	Consolidated State Allocation
MI79	Fenton City, Michigan	0.0463367531%
MI80	Ferndale City, Michigan	0.0860957347%
MI81	Flat Rock City, Michigan	0.0165965372%
MI82	Flint Charter Township, Michigan	0.0247094958%
MI83	Flint City, Michigan	2.8492826162%
MI84	Flushing Charter Township,	0.0036163716%
MI85	Michigan Fort Gratiot Charter Township, Michigan	0.0091219411%
MI86	Fraser City, Michigan	0.0773787868%
MI87	Frenchtown Charter Township, Michigan	0.0472286300%
MI88	Fruitport Charter Township, Michigan	0.0124893804%
MI89	Gaines Township, Kent County, Michigan	0.0086869609%
MI90	Garden City, Michigan	0.0348032319%
MI91	Garfield Charter Township, Michigan	0.0003928875%
MI92	Genesee Charter Township, Michigan	0.0125078610%
MI93	Genesee County, Michigan	2.1444091585%
MI94	Genoa Township, Michigan	0.0000730563%
MI95	Georgetown Charter Township, Michigan	0.0069588066%
MI96	Gladwin County, Michigan	0.2077497604%
MI97	Gogebic County, Michigan	0.0721438406%
MI98	Grand Blanc Charter Township, Michigan	0.0202728576%
MI99	Grand Haven Charter Township, Michigan	0.0108943696%
MI100	Grand Haven City, Michigan	0.0335954698%
MI101	Grand Rapids Charter Township, Michigan	0.0036296214%
MI102	Grand Rapids City, Michigan	1.3440305744%
MI103	Grand Traverse County, Michigan	0.9563577517%
MI104	Grandville City, Michigan	0.0268602038%
MI105	Gratiot County, Michigan	0.3525171058%
MI106	Green Oak Township, Michigan	0.0310802595%
MI107	Grosse Ile Township, Michigan	0.0206969233%
MI108	Grosse Pointe Park City, Michigan	0.0273525288%
MI109	Grosse Pointe Woods City, Michigan	0.0194917954%
MI110	Hamburg Township, Michigan	0.0327814289%
MI111	Hamtramck City, Michigan	0.1045696825%
MI112	Harper Woods City, Michigan	0.0291877050%
MI113	Harrison Charter Township, Michigan	0.1197690060%
MI114	Hartland Township, Michigan	0.0002817888%



State ID	Qualifying Subdivision	Consolidated State Allocation
MI115	Hazel Park City, Michigan	0.0425097355%
MI116	Highland Charter Township, Michigan	0.0169953269%
MI117	Highland Park City, Michigan	0.0226020911%
MI118	Hillsdale County, Michigan	0.4179676993%
MI119	Holland Charter Township, Michigan	0.0168424444%
MI120	Holland City, Michigan	0.0955964916%
MI121	Holly Township, Michigan	0.0023667091%
MI122	Houghton County, Michigan	0.2492719347%
MI122 MI123	Huron Charter Township, Michigan	0.0404726791%
MI124	Huron County, Michigan	0.1691383539%
MI125	Independence Charter Township, Michigan	0.0476500991%
MI126	Ingham County, Michigan	2.3910799665%
MI127	Inkster City, Michigan	0.0963789326%
MI128	Ionia City, Michigan	0.0259372614%
MI129	Ionia County, Michigan	0.5298085345%
MI130	Iosco County, Michigan	0.3597971837%
MI131	Iron County, Michigan	0.1234778574%
MI132	Iron Mountain City, Michigan	0.0102890396%
MI133	Isabella County, Michigan	0.6406627159%
MI134	Jackson City, Michigan	0.1975960490%
MI135	Jackson County, Michigan	0.6266962818%
MI136	Kalamazoo Charter Township, Michigan	0.0300335110%
MI137	Kalamazoo City, Michigan	0.2186435127%
MI138	Kalamazoo County, Michigan	2.1433241424%
MI139	Kalkaska County, Michigan	0.0950485976%
MI140	Kent County, Michigan	3.0032910409%
MI141	Kentwood City, Michigan	0.0821691991%
MI142	Keweenaw County, Michigan	0.0039070602%
MI143	Lake County, Michigan	0.0815750583%
MI144	Lansing City, Michigan	0.6157258774%
MI145	Lapeer County, Michigan	0.4570551035%
MI146	Leelanau County, Michigan	0.1385869050%
MI147	Lenawee County, Michigan	0.8823790089%
MI148	Lenox Township, Michigan	0.0064611477%
MI149	Leoni Township, Michigan	0.0052492697%
MI150	Lincoln Charter Township, Michigan	0.0103038346%
MI151	Lincoln Park City, Michigan	0.0917234908%
MI152	Livingston County, Michigan	1.4441655813%
MI153	Livonia City, Michigan	0.4479739512%
MI154	Luce County, Michigan	0.0715137120%
MI155	Lyon Charter Township, Michigan	0.0034804545%
MI156	Mackinac County, Michigan	0.0525087280%
MI157	Macomb County, Michigan	8.9600697690%



State ID	Qualifying Subdivision	Consolidated State Allocation
MI158	Macomb Township, Michigan	0.0624612667%
MI159	Madison Heights City, Michigan	0.0833167256%
MI160	Manistee County, Michigan	0.3495467119%
MI161	Marion Township, Livingston	0.0001148028%
	County, Michigan	
MI162	Marquette City, Michigan	0.0180973752%
MI163	Marquette County, Michigan	0.6035272233%
MI164	Mason County, Michigan	0.2785769407%
MI165	Mecosta County, Michigan	0.1917457546%
MI166	Melvindale City, Michigan	0.0300027854%
MI167	Menominee County, Michigan	0.0912256468%
MI168	Meridian Charter Township, Michigan	0.0408752583%
MI169	Midland City, Michigan	0.1745254871%
MI170	Midland County, Michigan	0.3108652798%
MI171	Milford Charter Township, Michigan	0.0037106999%
MI172	Missaukee County, Michigan	0.0578937210%
MI173	Monitor Charter Township, Michigan	0.0025502597%
MI174	Monroe Charter Township, Michigan	0.0069121111%
MI175	Monroe City, Michigan	0.1213473624%
MI176	Monroe County, Michigan	1.7767045087%
MI177	Montcalm County, Michigan	0.6957831869%
MI178	Montmorency County, Michigan	0.0985847841%
MI179	Mount Clemens City, Michigan	0.0290390165%
MI180	Mount Morris Charter Township, Michigan	0.0143743799%
MI181	Mount Pleasant City, Michigan	0.0206549613%
MI182	Mundy Charter Township, Michigan	0.0087055516%
MI183	Muskegon Charter Township, Michigan	0.0208333463%
MI184	Muskegon City, Michigan	0.1009248080%
MI185	Muskegon County, Michigan	1.9100367830%
MI186	Muskegon Heights City, Michigan	0.0288916451%
MI187	New Baltimore City, Michigan	0.0277364435%
MI188	Newaygo County, Michigan	0.5231811022%
MI189	Niles City, Michigan	0.0336753397%
MI190	Niles Township, Michigan	0.0124323128%
MI191	Northville Charter Township, Michigan	0.0937410207%
MI192	Norton Shores City, Michigan	0.0405173975%
MI193	Novi City, Michigan	0.0846232347%
MI194	Oak Park City, Michigan	0.0599120079%
MI195	Oakland Charter Township, Michigan	0.0158387451%
MI196	Oakland County, Michigan	6.0626269110%



State ID	Qualifying Subdivision	Consolidated State Allocation
MI197	Oceana County, Michigan	0.2437641356%
MI198	Oceola Township, Michigan	0.0002087325%
MI199	Ogemaw County, Michigan	0.6231250992%
MI200	Ontonagon County, Michigan	0.0564870701%
MI201	Orion Charter Township,	0.0279774995%
	Michigan	
MI202	Osceola County, Michigan	0.2155121164%
MI203	Oscoda County, Michigan	0.0566748663%
MI204	Oshtemo Charter Township, Michigan	0.0071811704%
MI205	Otsego County, Michigan	0.3179204956%
MI206	Ottawa County, Michigan	0.8561297014%
MI207	Owosso City, Michigan	0.0346613348%
MI208	Oxford Charter Township, Michigan	0.0127384634%
MI209	Park Township, Ottawa County, Michigan	0.0040071188%
MI210	Pittsfield Charter Township, Michigan	0.0274648128%
MI211	Plainfield Charter Township, Michigan	0.0085009554%
MI212	Plymouth Charter Township, Michigan	0.0357383127%
MI213	Pontiac City, Michigan	0.3248498872%
MI213 MI214	Port Huron Charter Township,	0.0083327500%
	Michigan	0.0000002700070
MI215	Port Huron City, Michigan	0.1504374166%
MI216	Portage City, Michigan	0.0567022991%
MI217	Presque Isle County, Michigan	0.1629846266%
MI218	Redford Charter Township, Michigan	0.1223763279%
MI219	Riverview City, Michigan	0.0278625766%
MI220	Rochester City, Michigan	0.0230459632%
MI220 MI221	Rochester Hills City, Michigan	0.0390185719%
MI222	Romulus City, Michigan	0.1043054243%
MI222 MI223	Roscommon County, Michigan	0.4301835283%
MI223 MI224	Roseville City, Michigan	0.2467127304%
MI224 MI225	Royal Oak City, Michigan	0.1498737243%
MI225 MI226	Saginaw Charter Township, Michigan	0.0399524841%
MI227	Saginaw City, Michigan	0.2486892685%
MI228	Saginaw County, Michigan	1.8697499899%
MI220 MI229	Sanilac County, Michigan	0.3884583961%
MI229	Sault Ste. Marie City, Michigan	0.1102861372%
MI230	Schoolcraft County, Michigan	0.0455825815%
MI231 MI232	Scio Charter Township, Michigan	0.0029747576%
MI232 MI233	Shelby Charter Township,	0.2924370238%
MI234	Michigan Shiawassee County, Michigan	0.8126038392%



State ID	Qualifying Subdivision	Consolidated State Allocation
MI235	South Lyon City, Michigan	0.0149498906%
MI236	Southfield City, Michigan	0.2271237501%
MI237	Southfield Township, Michigan	0.0000642545%
MI238	Southgate City, Michigan	0.0512897499%
MI239	Spring Lake Township, Michigan	0.0060017466%
MI240	Springfield Charter Township, Michigan	0.0025808909%
MI241	St Clair County, Michigan	2.2355263751%
MI242	St Joseph County, Michigan	0.2462634133%
MI243	St. Clair Shores City, Michigan	0.1962330188%
MI244	Sterling Heights City, Michigan	1.0160154348%
MI245	Sturgis City, Michigan	0.0345993898%
MI246	Summit Township, Jackson County, Michigan	0.0084993840%
MI247	Superior Charter Township, Michigan	0.0069991428%
MI248	Taylor City, Michigan	0.2173451175%
MI249	Texas Charter Township, Michigan	0.0030056684%
MI250	Thomas Township, Michigan	0.0073384407%
MI251	Traverse City, Michigan	0.0694748526%
MI252	Trenton City, Michigan	0.0278175688%
MI253	Troy City, Michigan	0.1362571155%
MI254	Tuscola County, Michigan	0.4964108264%
MI255	Tyrone Township, Livingston County, Michigan	0.0055627194%
MI256	Union Charter Township, Michigan	0.0000295731%
MI257	Van Buren Charter Township, Michigan	0.0769291242%
MI258	Van Buren County, Michigan	0.4404295489%
MI259	Vienna Charter Township, Genesee County, Michigan	0.0049907472%
MI260	Walker City, Michigan	0.0333201255%
MI261	Warren City, Michigan	1.2684334598%
MI262	Washington Township, Macomb County, Michigan	0.0466960473%
MI263	Washtenaw County, Michigan	2.6615283392%
MI264	Waterford Charter Township, Michigan	0.1262119884%
MI265	Wayne City, Michigan	0.0938477408%
MI265	Wayne County, Michigan	11.4087490300%
MI267	West Bloomfield Charter Township, Michigan	0.1514104788%
MI268	Westland City, Michigan	0.3653115305%
MI269	Wexford County, Michigan	0.3345380363%
MI209 MI270	White Lake Charter Township, Michigan	0.0337978902%
MI271	Wixom City, Michigan	0.0213271541%



State ID	Qualifying Subdivision	Consolidated State Allocation
MI272	Woodhaven City, Michigan	0.0330180645%
MI273	Wyandotte City, Michigan	0.0563902282%
MI274	Wyoming City, Michigan	0.1474722212%
MI275	Ypsilanti Charter Township, Michigan	0.0334144094%
MI276	Ypsilanti City, Michigan	0.0518771364%
MI277	Zeeland Charter Township, Michigan	0.0035509487%



State ID	Qualifying Subdivision	Consolidated State Allocation
MN1	Aitkin County, Minnesota	0.5760578506%
MN4	Andover City, Minnesota	0.1364919451%
MN6	Anoka County, Minnesota	5.0386504681%
MN7	Apple Valley City, Minnesota	0.2990817345%
MN10	Becker County, Minnesota	0.6619330684%
MN11	Beltrami County, Minnesota	0.7640787093%
MN13	Benton County, Minnesota	0.6440948102%
MN15	Big Stone County, Minnesota	0.1194868775%
MN16	Blaine City, Minnesota	0.4249516913%
MN17	Bloomington City, Minnesota	0.4900195550%
MN18	Blue Earth County, Minnesota	0.6635420705%
MN20	Brooklyn Center City, Minnesota	0.1413853902%
MN21	Brooklyn Park City, Minnesota	0.2804136235%
MN22	Brown County, Minnesota	0.3325325416%
MN24	Burnsville City, Minnesota	0.5135361297%
MN25	Carlton County, Minnesota	0.9839591749%
MN26	Carver County, Minnesota	1.1452829660%
MN27	Cass County, Minnesota	0.8895681513%
MN31	Chippewa County, Minnesota	0.2092611794%
MN32	Chisago County, Minnesota	0.9950193750%
MN33	Clay County, Minnesota	0.9428475282%
MN34	Clearwater County, Minnesota	0.1858592043%
MN37	Cook County, Minnesota	0.1074594960%
MN38	Coon Rapids City, Minnesota	0.5772642445%
MN39	Cottage Grove City, Minnesota	0.2810994719%
MN40	Cottonwood County, Minnesota	0.1739065270%
MN41	Crow Wing County, Minnesota	1.1394859175%
MN43	Dakota County, Minnesota	4.4207140603%
MN44	Dodge County, Minnesota	0.2213963258%
MN45	Douglas County, Minnesota	0.6021779472%
MN46	Duluth City, Minnesota	1.1502115380%
MN47	Eagan City, Minnesota	0.3657951576%
MN49	Eden Prairie City, Minnesota	0.2552171573%
MN50	Edina City, Minnesota	0.1973054822%
MN54	Faribault County, Minnesota	0.2169409335%
MN57	Fillmore County, Minnesota	0.2329591105%
MN59	Freeborn County, Minnesota	0.3507169824%
MN62	Goodhue County, Minnesota	0.5616542387%
MN64	Grant County, Minnesota	0.0764556498%
MN67	Hennepin County, Minnesota	19.0624622262%
MN70	Houston County, Minnesota	0.3099019273%
MN71	Hubbard County, Minnesota	0.4582368775%
MN74	Inver Grove Heights City,	0.2193400520%
	Minnesota	0.2195 10052070
MN75	Isanti County, Minnesota	0.7712992708%
MN76	Itasca County, Minnesota	1.1406408131%
MN70 MN77	Jackson County, Minnesota	0.1408950444%
MN78	Kanabec County, Minnesota	0.3078966750%
MN78 MN79	Kandiyohi County, Minnesota	0.1581167542%
	reality on County, winnesota	0.120110727270



State ID	Qualifying Subdivision	Consolidated State Allocation
MN80	Kittson County, Minnesota	0.0812834506%
MN81	Koochiching County, Minnesota	0.2612581866%
MN82	Lac Qui Parle County, Minnesota	0.0985665133%
MN83	Lake County, Minnesota	0.1827750321%
MN84	Lake of the Woods County,	0.1123105028%
	Minnesota	
MN85	Lakeville City, Minnesota	0.2822249627%
MN86	Le Sueur County, Minnesota	0.3225703347%
MN87	Lincoln County, Minnesota	0.1091919984%
MN90	Lyon County, Minnesota	0.2935118186%
MN91	Mahnomen County, Minnesota	0.1416417688%
MN92	Mankato City, Minnesota	0.3698584321%
MN93	Maple Grove City, Minnesota	0.1814019047%
MN94	Maplewood City, Minnesota	0.1875101678%
MN96	Marshall County, Minnesota	0.1296352091%
MN97	Martin County, Minnesota	0.2543064014%
MN98	McLeod County, Minnesota	0.1247104518%
MN99	Meeker County, Minnesota	0.3744031515%
MN101	Mille Lacs County, Minnesota	0.9301506696%
MN102	Minneapolis City, Minnesota	4.8777618689%
MN103	Minnetonka City, Minnesota	0.1967231071%
MN105	Moorhead City, Minnesota	0.4337377038%
MN106	Morrison County, Minnesota	0.7178981419%
MN108	Mower County, Minnesota	0.5801769149%
MN109	Murray County, Minnesota	0.1348775389%
MN113	Nicollet County, Minnesota	0.1572381053%
MN114	Nobles County, Minnesota	0.1562005112%
MN115	Norman County, Minnesota	0.1087596675%
MN118	North St. Paul City, Minnesota	0.0575844069%
MN121	Olmsted County, Minnesota	1.9236715095%
MN123	Otter Tail County, Minnesota	0.8336175419%
MN125	Pennington County, Minnesota	0.3082576395%
MN126	Pine County, Minnesota	0.5671222707%
MN127	Pipestone County, Minnesota	0.1535154503%
MN128	Plymouth City, Minnesota	0.1762541473%
MN129	Polk County, Minnesota	0.8654291474%
MN130	Pope County, Minnesota	0.1870129873%
MN132	Proctor City, Minnesota	0.0214374128%
MN134	Ramsey County, Minnesota	7.1081424150%
MN135	Red Lake County, Minnesota	0.0532649128%
MN137	Redwood County, Minnesota	0.2809842367%
MN138	Renville County, Minnesota	0.2706888807%
MN139	Rice County, Minnesota	0.2674764398%
MN140	Richfield City, Minnesota	0.2534018444%
MN142	Rochester City, Minnesota	0.7363082849%
MN143	Rock County, Minnesota	0.2043437336%
MN145	Roseau County, Minnesota	0.2517872793%
MN147	Roseville City, Minnesota	0.1721905549%
MN150	Savage City, Minnesota	0.1883576635%
	2	3.100007000070



State ID	Qualifying Subdivision	Consolidated State Allocation
MN151	Scott County, Minnesota	1.3274301646%
MN152	Shakopee City, Minnesota	0.2879873611%
MN153	Sherburne County, Minnesota	1.2543449472%
MN155	Sibley County, Minnesota	0.2393480708%
MN157	St Louis County, Minnesota	4.7407767170%
MN158	St. Cloud City, Minnesota	0.7330089009%
MN159	St. Louis Park City, Minnesota	0.1476314588%
MN161	St. Paul City, Minnesota	3.7475206798%
MN163	Stearns County, Minnesota	2.4158085321%
MN164	Steele County, Minnesota	0.3969975263%
MN165	Stevens County, Minnesota	0.1439474275%
MN167	Swift County, Minnesota	0.1344167568%
MN168	Todd County, Minnesota	0.4180909817%
MN169	Traverse County, Minnesota	0.0903964134%
MN172	Wabasha County, Minnesota	0.3103038997%
MN174	Wadena County, Minnesota	0.2644094337%
MN175	Waseca County, Minnesota	0.2857912156%
MN176	Washington County, Minnesota	3.0852862513%
MN177	Watonwan County, Minnesota	0.1475626356%
MN181	Wilkin County, Minnesota	0.0937962507%
MN184	Winona County, Minnesota	0.7755267356%
MN185	Woodbury City, Minnesota	0.4677270172%
MN187	Wright County, Minnesota	1.6985269385%
MN188	Yellow Medicine County, Minnesota	0.1742264836%

State ID	Qualifying Subdivision	Consolidated State Allocation
MS1	Adams County, Mississippi	0.8956021658%
MS2	Alcorn County, Mississippi	0.0576303986%
MS3	Amite County, Mississippi	0.2745886356%
MS4	Amory City, Mississippi	0.2116578721%
MS5	Arcola Town, Mississippi	0.0010555296%
MS6	Attala County, Mississippi	0.4297320534%
MS7	Bay St. Louis City, Mississippi	0.0311256106%
MS8	Benton County, Mississippi	0.1960786050%
MS9	Biloxi City, Mississippi	0.6644756012%
MS10	Bolivar County, Mississippi	0.5038105720%
MS11	Brandon City, Mississippi	0.5570155492%
MS12	Brookhaven City, Mississippi	0.4683109010%
MS13	Byram City, Mississippi	0.0545969857%
MS14	Caledonia Town, Mississippi	0.0029947276%
MS15	Calhoun County, Mississippi	0.4153220669%
MS16	Canton City, Mississippi	0.3608017931%
MS17	Carroll County, Mississippi	0.2031667197%
MS17 MS18	Charleston City, Mississippi	0.0470291747%
MS19	Chickasaw County, Mississippi	0.5108771217%
MS17 MS21	Claiborne County, Mississippi	0.1646672179%
MS21 MS22	Clarke County, Mississippi	0.5113660366%
MS22 MS23	Clarksdale City, Mississippi	0.2773552028%
MS25 MS24	Clay County, Mississippi	0.1859817703%
MS24 MS25	Cleveland City, Mississippi	0.1374553964%
MS25 MS26	Clinton City, Mississippi	0.3236049121%
MS20 MS27	Coahoma County, Mississippi	0.4236109040%
MS28	Columbia City, Mississippi	0.1694898620%
MS28	Columbus City, Mississippi	0.7039619868%
MS29 MS30	Copiah County, Mississippi	0.7217351157%
MS30 MS31		1.5764666245%
MS31 MS32	Corinth City, Mississippi Covington County, Mississippi	0.6154346319%
	Covington County, Mississippi	2.2448793903%
MS33	Desoto County, Mississippi Diamondhood City, Mississippi	
MS34	Diamondhead City, Mississippi	0.0001700502%
MS35	D'Iberville City, Mississippi	0.0448007432%
MS36	Forrest County, Mississippi	3.0515951697%
MS37	Franklin County, Mississippi	0.2573154510%
MS38	Gautier City, Mississippi	0.1317584671%
MS39	George County, Mississippi	1.0369751373%
MS40	Greene County, Mississippi	0.2945187519%
MS41	Greenville City, Mississippi	0.0840497499%
MS42	Greenwood City, Mississippi	0.5923599857%
MS43	Grenada City, Mississippi	0.0559274271%
MS44	Grenada County, Mississippi	0.5256607907%
MS45	Gulfport City, Mississippi	8.3388565634%
MS46	Hancock County, Mississippi	2.4051379780%
MS47	Harrison County, Mississippi	1.2832402872%
MS48	Hattiesburg City, Mississippi	0.3234276187%
MS49	Hernando City, Mississippi	0.4421794662%
MS50	Hinds County, Mississippi	2.0884106343%



State ID	Qualifying Subdivision	Consolidated State Allocation
MS51	Holly Springs City, Mississippi	0.1628192181%
MS52	Holmes County, Mississippi	0.3324136124%
MS53	Horn Lake City, Mississippi	0.6519689260%
MS54	Humphreys County, Mississippi	0.1373681489%
MS55	Indianola City, Mississippi	0.0232023896%
MS56	Issaquena County, Mississippi	0.0175685090%
MS57	Itawamba County, Mississippi	1.0516508171%
MS58	Iuka City, Mississippi	0.2854290491%
MS59	Jackson City, Mississippi	2.6935044677%
MS60	Jackson County, Mississippi	7.6551484963%
MS61	Jasper County, Mississippi	0.3922097231%
MS62	Jefferson County, Mississippi	0.0985148834%
MS63	Jefferson Davis County, Mississippi	0.3514052425%
MS64	Jones County, Mississippi	2.2232472901%
MS65	Jonestown, Mississippi	0.0093331726%
MS66	Kemper County, Mississippi	0.2223267538%
MS67	Kosciusko City, Mississippi	0.0408553475%
MS68	Lafayette County, Mississippi	0.7048655741%
MS69	Lamar County, Mississippi	1.3104023941%
MS70	Lauderdale County, Mississippi	1.4705760391%
MS71	Laurel City, Mississippi	0.1485572230%
MS72	Lawrence County, Mississippi	0.3428210810%
MS73	Leake County, Mississippi	0.5797418641%
MS74	Leakesville Town, Mississippi	0.0098347632%
MS75	Lee County, Mississippi	1.4757534345%
MS76	Leflore County, Mississippi	0.1018212326%
MS77	Lincoln County, Mississippi	0.5740134928%
MS78	Long Beach City, Mississippi	0.1390459339%
MS79	Lowndes County, Mississippi	0.9389249700%
MS80	Lumberton City, Mississippi	0.0397795700%
MS81	Madison City, Mississippi	0.5725467480%
MS82	Madison County, Mississippi	1.0787464185%
MS83	Marion County, Mississippi	1.6272546828%
MS84	Marshall County, Mississippi	0.6280361270%
MS85	McComb City, Mississippi	1.1130669319%
MS86	McLain Town, Mississippi	0.0044580156%
MS87	Meridian City, Mississippi	1.1163039769%
MS88	Monroe County, Mississippi	0.8129934804%
MS90	Morton City, Mississippi	0.0606710545%
MS91	Moss Point City, Mississippi	0.0032837966%
MS92	Mound Bayou City, Mississippi	0.0140942496%
MS93	Natchez City, Mississippi	0.1092408876%
MS94	Neshoba County, Mississippi	1.0185173628%
MS95	Nettleton City, Mississippi	0.0307813947%
MS96	New Albany City, Mississippi	0.2729042659%
MS97	Newton County, Mississippi	0.5457293507%
MS98	Noxubee County, Mississippi	0.1848128191%
MS99	Ocean Springs City, Mississippi	0.1196569163%



State ID	Qualifying Subdivision	Consolidated State Allocation
MS100	Oktibbeha County, Mississippi	0.7875343449%
MS101	Olive Branch City, Mississippi	1.0909549707%
MS102	Oxford City, Mississippi	0.6004111146%
MS103	Panola County, Mississippi	1.1255480914%
MS104	Pascagoula City, Mississippi	0.2495505924%
MS105	Pearl City, Mississippi	1.1955733896%
MS106	Pearl River County, Mississippi	3.0538998193%
MS107	Perry County, Mississippi	0.3690679129%
MS108	Petal City, Mississippi	0.0271853181%
MS109	Philadelphia City, Mississippi	0.1153977591%
MS110	Picayune City, Mississippi	0.5890519903%
MS111	Pike County, Mississippi	0.1094726695%
MS112	Pontotoc County, Mississippi	1.1484080759%
MS113	Prentiss County, Mississippi	0.7976901129%
MS114	Quitman City, Mississippi	0.0879446078%
MS115	Quitman County, Mississippi	0.2137490124%
MS116	Rankin County, Mississippi	3.4667662820%
MS117	Ridgeland City, Mississippi	0.7136640679%
MS118	Scott County, Mississippi	0.6318066984%
MS119	Shannon Town, Mississippi	0.0293651874%
MS121	Shubuta Town, Mississippi	0.0061489699%
MS122	Simpson County, Mississippi	0.9196253399%
MS123	Smith County, Mississippi	0.3871515110%
MS124	Southaven City, Mississippi	1.5562258742%
MS125	Starkville City, Mississippi	0.1006588660%
MS126	Stone County, Mississippi	0.5647051775%
MS120 MS127	Summit Town, Mississippi	0.0051133591%
MS128	Sunflower County, Mississippi	0.4655324812%
MS129	Tallahatchie County, Mississippi	0.2607829611%
MS130	Tate County, Mississippi	1.1558030382%
MS131	Tippah County, Mississippi	0.6672446377%
MS132	Tishomingo County, Mississippi	1.3184671864%
MS132	Tunica County, Mississippi	0.1788702799%
MS133	Tupelo City, Mississippi	1.4774876833%
MS135	Union County, Mississippi	0.4956048669%
MS136	Verona City, Mississippi	0.0613919160%
MS137	Vicksburg City, Mississippi	0.7337408588%
MS138	Walthall County, Mississippi	0.4949152827%
MS139	Warren County, Mississippi	0.5604664329%
MS140	Washington County, Mississippi	0.9201293998%
MS141	Wayne County, Mississippi	0.9415916143%
MS141 MS142	Waynesboro City, Mississippi	0.0134621171%
MS142 MS143	Webb Town, Mississippi	0.0120388314%
MS145 MS145	West Point City, Mississippi	0.2116244547%
MS145	Wiggins City, Mississippi	0.1726424580%
MS140 MS148	Winston County, Mississippi	0.5339311906%
MS148 MS149	Yalobusha County, Mississippi	0.2986267900%
MS149 MS150	Yazoo City, Mississippi	0.2539988955%
MS150 MS151	Yazoo County, Mississippi	0.4223639239%
	Centreville Town, Mississippi	0.0101440801%
MS152	Centrevine 10wii, Mississippi	0.010144080178



State ID	Qualifying Subdivision	Consolidated State Allocation
MO1	Adair County, Missouri	
MO2	Andrew County, Missouri	
MO3	Arnold City, Missouri	
MO4	Atchison County, Missouri	
MO5	Audrain County, Missouri	
MO6	Ballwin City, Missouri	
MO7	Barry County, Missouri	
MO8	Barton County, Missouri	
MO9	Bates County, Missouri	
MO10	Bellefontaine Neighbors City, Missouri	
MO11	Belton City, Missouri	
MO12	Benton County, Missouri	
MO13	Blue Springs City, Missouri	
MO14	Bolivar City, Missouri	
MO15	Bollinger County, Missouri	
MO16	Boone County, Missouri	
MO17	Branson City, Missouri	Allocations in Missouri
MO18	Bridgeton City, Missouri	will be made in
MO19	Buchanan County, Missouri	accordance with the
MO20	Butler County, Missouri	Memorandum of
MO21	Caldwell County, Missouri	Understanding Between
MO22	Callaway County, Missouri	the State of Missouri and
MO23	Camden County, Missouri	its Political Subdivisions
MO24	Cape Girardeau City, Missouri	on Proceeds Relating to
MO25	Cape Girardeau County, Missouri	the Settlement of Opioid
MO26	Carroll County, Missouri	Litigation and with the
MO27	Carter County, Missouri	ancillary Memorandum
MO28	Carthage City, Missouri	of Understanding
MO29	Cass County, Missouri	Between the Litigating
MO30	Cedar County, Missouri	Subdivisions of the State
MO31	Chariton County, Missouri	of Missouri.
MO32	Chesterfield City, Missouri	
MO33	Christian County, Missouri	
MO34	Clark County, Missouri	
MO35	Clay County, Missouri	
MO36	Clayton City, Missouri	
MO37	Clinton County, Missouri	
MO38	Cole County, Missouri	
MO39	Columbia City, Missouri	
MO40	Cooper County, Missouri	
MO41	Crawford County, Missouri	
MO42	Crestwood City, Missouri	
MO43	Creve Coeur City, Missouri	
MO44	Dade County, Missouri	
MO45	Dallas County, Missouri	
MO46	Dardenne Prairie City, Missouri	
MO47	Daviess County, Missouri	
MO48	De Kalb County, Missouri	

MO49Dent County, MissouriMO50Douglas County, MissouriMO51Dunklin County, MissouriMO52Eureka City, MissouriMO53Excelsior Springs City, MissouriMO54Farmington City, MissouriMO55Ferguson City, MissouriMO56Festus City, MissouriMO57Florissant City, MissouriMO58Franklin County, MissouriMO59Fulton City, MissouriMO60Gasconade County, MissouriMO61Gentry County, MissouriMO62Gladstone City, MissouriMO63Grandview City, MissouriMO64Grandview City, MissouriMO65Greene County, MissouriMO66Grundy County, MissouriMO67Hamibal City, MissouriMO68Harrison County, MissouriMO70Hazelwood City, MissouriMO71Henry County, MissouriMO72Hickory County, MissouriMO73Holt County, MissouriMO74Howard County, MissouriMO75Jackson City, MissouriMO76Independence City, MissouriMO77Iron County, MissouriMO78Jackson City, MissouriMO81Jefferson City, MissouriMO82Jefferson City, MissouriMO84Johnson County, MissouriMO79Jackson City, MissouriMO81Jefferson City, MissouriMO82Jefferson City, MissouriMO84Johnson County, MissouriMO85Joplin City, MissouriMO84J	State ID	Qualifying Subdivision	Consolidated State Allocation
MO51Dunklin County, MissouriMO52Eureka City, MissouriMO53Excelsior Springs City, MissouriMO54Farmington City, MissouriMO55Ferguson City, MissouriMO56Pestus City, MissouriMO57Florissant City, MissouriMO58Franklin County, MissouriMO59Fulton City, MissouriMO60Gasconade County, MissouriMO61Gentry County, MissouriMO62Gladstone City, MissouriMO63Grandview City, MissouriMO64Grandview City, MissouriMO65Greene County, MissouriMO66Grundy County, MissouriMO67Hannibal City, MissouriMO68Harrison County, MissouriMO70Hazelwood City, MissouriMO71Herry County, MissouriMO72Hickory County, MissouriMO73Holt County, MissouriMO74Howard County, MissouriMO75Howell County, MissouriMO76Independence City, MissouriMO77Iron County, MissouriMO78Jackson City, MissouriMO79Jackson County, MissouriMO78Jackson County, MissouriMO79Jackson County, MissouriMO79Jackson County, MissouriMO79Jackson County, MissouriMO79Jackson County, MissouriMO79Jackson County, MissouriMO79Jackson City, MissouriMO79Jackson County, MissouriMO79Jackson City, MissouriMO81 <td>MO49</td> <td>Dent County, Missouri</td> <td></td>	MO49	Dent County, Missouri	
MO52Eureka City, MissouriMO53Excelsior Springs City, MissouriMO54Farmington City, MissouriMO55Ferguson City, MissouriMO56Festus City, MissouriMO57Florissant City, MissouriMO58Franklin County, MissouriMO60Gasconade County, MissouriMO61Gentry County, MissouriMO62Gladstone City, MissouriMO63Grain Valley City, MissouriMO64Grandview City, MissouriMO65Greene County, MissouriMO66Grundy County, MissouriMO67Hanrison County, MissouriMO68Harrison County, MissouriMO69Harrison County, MissouriMO70Hazelwood City, MissouriMO71Henry County, MissouriMO72Hickory County, MissouriMO73Holt County, MissouriMO74Howard County, MissouriMO75Howell County, MissouriMO77Iron County, MissouriMO78Jackson City, MissouriMO78Jackson County, MissouriMO78Jackson County, MissouriMO81Jefferson City, MissouriMO82Jefferson City, MissouriMO83Jennings City, MissouriMO84Johnson County, MissouriMO85Joplin City, MissouriMO86Kansas City, MissouriMO87Kearney City, MissouriMO88Kennett City, MissouriMO84Johnson County, MissouriMO85Joplin City, MissouriMO86 <td< td=""><td>MO50</td><td>Douglas County, Missouri</td><td></td></td<>	MO50	Douglas County, Missouri	
MO33Excelsior Springs City, MissouriMO34Farmington City, MissouriMO35Ferguson City, MissouriMO36Festus City, MissouriMO37Florissant City, MissouriMO38Franklin County, MissouriMO59Fulton City, MissouriMO60Gasconade County, MissouriMO61Gentry County, MissouriMO62Gladstone City, MissouriMO63Grandview City, MissouriMO64Grandview City, MissouriMO65Greene County, MissouriMO66Grundy County, MissouriMO67Hannibal City, MissouriMO68Harrison County, MissouriMO69Harrison County, MissouriMO70Hazelwood City, MissouriMO71Henry County, MissouriMO72Hickory County, MissouriMO73Holt County, MissouriMO74Howard County, MissouriMO75Independence City, MissouriMO76Independence City, MissouriMO77Iro County, MissouriMO78Jackson City, MissouriMO79Jackson County, MissouriMO79Jackson City, MissouriMO81Jefferson County, MissouriMO82Jefferson County, MissouriMO84Johnson County, MissouriMO85Joplin City, MissouriMO84Johnson County, MissouriMO85Joplin City, MissouriMO84Johnson County, MissouriMO85Joplin City, MissouriMO86Kansas City, MissouriMO87 <td>MO51</td> <td>Dunklin County, Missouri</td> <td></td>	MO51	Dunklin County, Missouri	
MO54Farmington City, MissouriMO55Ferguson City, MissouriMO56Festus City, MissouriMO57Florissant City, MissouriMO58Franklin County, MissouriMO59Fulton City, MissouriMO60Gasconade County, MissouriMO61Gentry County, MissouriMO62Gladstone City, MissouriMO63Grandview City, MissouriMO64Grandview City, MissouriMO65Greene County, MissouriMO66Grudy County, MissouriMO66Grudy County, MissouriMO66Grudy County, MissouriMO67Hannibal City, MissouriMO68Harrison County, MissouriMO69Harrison County, MissouriMO70Hazelwood City, MissouriMO71Henry County, MissouriMO72Hickory County, MissouriMO73Holt County, MissouriMO74Howell County, MissouriMO75Hodeneec City, MissouriMO77Independenee City, MissouriMO78Jackson County, MissouriMO78Jackson County, MissouriMO83Jennings City, MissouriMO84Johnson County, MissouriMO85Joplin City, MissouriMO85Joplin City, MissouriMO86Kanasa City, MissouriMO87Kearney City, MissouriMO78Jackson City, MissouriMO88Kennett City, MissouriMO84Johnson County, MissouriMO85Joplin City, MissouriMO86Kanasa City, M	MO52	Eureka City, Missouri	
MO55Ferguson City, MissouriMO56Festus City, MissouriMO57Florissant City, MissouriMO58Franklin County, MissouriMO59Fulton City, MissouriMO60Gasconade County, MissouriMO61Gentry County, MissouriMO62Gladstone City, MissouriMO63Grant Valley City, MissouriMO64Grandview City, MissouriMO65Greene County, MissouriMO66Grundy County, MissouriMO67Hannibal City, MissouriMO68Harrison County, MissouriMO69Harrison Ville City, MissouriMO70Hazelwood City, MissouriMO71Henry County, MissouriMO72Hickory County, MissouriMO73Holt County, MissouriMO74Howard County, MissouriMO75Howell County, MissouriMO76Independence City, MissouriMO77Iron County, MissouriMO78Jackson City, MissouriMO79Jackson City, MissouriMO71Jefferson City, MissouriMO72Jefferson County, MissouriMO73Jennings City, MissouriMO74JohnsouriMO75Joplin City, MissouriMO81Jefferson City, MissouriMO82Jefferson City, MissouriMO84Johnson County, MissouriMO85Joplin City, MissouriMO84Johnson County, MissouriMO85Joplin City, MissouriMO86Kanasa City, MissouriMO87Keamey City, Miss	MO53	Excelsior Springs City, Missouri	
MO56Festus City, MissouriMO57Florissant City, MissouriMO58Franklin County, MissouriMO59Fulton City, MissouriMO60Gasconade County, MissouriMO61Gentry County, MissouriMO62Gladstone City, MissouriMO63Grain Valley City, MissouriMO64Grandview City, MissouriMO65Greene County, MissouriMO66Grundy County, MissouriMO67Hanribal City, MissouriMO68Harrison County, MissouriMO69Harrison County, MissouriMO70Hazelwood City, MissouriMO71Henry County, MissouriMO72Hickory County, MissouriMO73Holt County, MissouriMO74Howard County, MissouriMO75Howell County, MissouriMO76Independence City, MissouriMO77Iron County, MissouriMO78Jackson City, MissouriMO79Jackson City, MissouriMO71Independence City, MissouriMO72Independence City, MissouriMO73Johnson County, MissouriMO74Jackson City, MissouriMO75Jopin City, MissouriMO76Independence City, MissouriMO77Jopin City, MissouriMO78Jackson City, MissouriMO81Jefferson County, MissouriMO82Jefferson County, MissouriMO84Johnson County, MissouriMO85Jopin City, MissouriMO86Kansas City, MissouriMO87	MO54	Farmington City, Missouri	
MO56Festus City, MissouriMO57Florissant City, MissouriMO58Franklin County, MissouriMO59Fulton City, MissouriMO60Gasconade County, MissouriMO61Gentry County, MissouriMO62Gladstone City, MissouriMO63Grain Valley City, MissouriMO64Grandview City, MissouriMO65Greene County, MissouriMO66Grundy County, MissouriMO67Hanribal City, MissouriMO68Harrison County, MissouriMO69Harrison County, MissouriMO70Hazelwood City, MissouriMO71Henry County, MissouriMO72Hickory County, MissouriMO73Holt County, MissouriMO74Howard County, MissouriMO75Howell County, MissouriMO76Independence City, MissouriMO77Iron County, MissouriMO78Jackson City, MissouriMO79Jackson City, MissouriMO71Independence City, MissouriMO72Independence City, MissouriMO73Johnson County, MissouriMO74Jackson City, MissouriMO75Jopin City, MissouriMO76Independence City, MissouriMO77Jopin City, MissouriMO78Jackson City, MissouriMO81Jefferson County, MissouriMO82Jefferson County, MissouriMO84Johnson County, MissouriMO85Jopin City, MissouriMO86Kansas City, MissouriMO87	MO55	Ferguson City, Missouri	
MO58Franklin County, MissouriMO59Fulton City, MissouriMO60Gasconade County, MissouriMO61Gentry County, MissouriMO62Gladstone City, MissouriMO63Grain Valley City, MissouriMO64Grandview City, MissouriMO65Greene County, MissouriMO66Grundy County, MissouriMO67Hannibal City, MissouriMO68Harrison County, MissouriMO69Harrison County, MissouriMO70Hazelwood City, MissouriMO71Henry County, MissouriMO72Hickory County, MissouriMO73Holt County, MissouriMO74Howard County, MissouriMO75Howard County, MissouriMO76Independence City, MissouriMO77Iron County, MissouriMO78Jackson City, MissouriMO79Jackson City, MissouriMO71Iron County, MissouriMO73Jackson City, MissouriMO74Johnson County, MissouriMO75Jefferson City, MissouriMO78Jackson County, MissouriMO80Jasper County, MissouriMO81Jefferson City, MissouriMO82Jefferson City, MissouriMO84Johnson County, MissouriMO85Jopin City, MissouriMO86Kansas City, MissouriMO87Kearney City, MissouriMO88Kennett City, MissouriMO89Kirkwood City, MissouriMO88Kennett City, MissouriMO89Kirkwood Cit	MO56		
MO58Franklin County, MissouriMO59Fulton City, MissouriMO60Gasconade County, MissouriMO61Gentry County, MissouriMO62Gladstone City, MissouriMO63Grain Valley City, MissouriMO64Grandview City, MissouriMO65Greene County, MissouriMO66Grundy County, MissouriMO67Hannibal City, MissouriMO68Harrison County, MissouriMO69Harrison County, MissouriMO70Hazelwood City, MissouriMO71Henry County, MissouriMO72Hickory County, MissouriMO73Holt County, MissouriMO74Howard County, MissouriMO75Howard County, MissouriMO76Independence City, MissouriMO77Iron County, MissouriMO78Jackson City, MissouriMO79Jackson City, MissouriMO71Iron County, MissouriMO73Jackson City, MissouriMO74Johnson County, MissouriMO75Jefferson City, MissouriMO78Jackson County, MissouriMO80Jasper County, MissouriMO81Jefferson City, MissouriMO82Jefferson City, MissouriMO84Johnson County, MissouriMO85Jopin City, MissouriMO86Kansas City, MissouriMO87Kearney City, MissouriMO88Kennett City, MissouriMO89Kirkwood City, MissouriMO88Kennett City, MissouriMO89Kirkwood Cit	MO57	Florissant City, Missouri	
MO60Gasconade County, MissouriMO61Gentry County, MissouriMO62Gladstone City, MissouriMO63Grain Valley City, MissouriMO64Grandview City, MissouriMO65Greene County, MissouriMO66Grundy County, MissouriMO67Hannibal City, MissouriMO68Harrison County, MissouriMO69Harrison County, MissouriMO70Hazelwood City, MissouriMO71Henry County, MissouriMO72Hickory County, MissouriMO73Holt County, MissouriMO74Howard County, MissouriMO75Howell County, MissouriMO76Independence City, MissouriMO77Iron County, MissouriMO78Jackson City, MissouriMO79Jackson City, MissouriMO78Jackson City, MissouriMO80Jasper County, MissouriMO81Jefferson City, MissouriMO82Jefferson County, MissouriMO83Jennings City, MissouriMO84Johnson County, MissouriMO85Joplin City, MissouriMO84Kansas City, MissouriMO85Joplin City, MissouriMO88Kennett City, MissouriMO89Kirkwood City, MissouriMO80Karkwood City, MissouriMO81Laferte County, MissouriMO82Jefferson City, MissouriMO84Johnson County, MissouriMO85Joplin City, MissouriMO84Karkwood City, MissouriMO85Joplin Ci	MO58		
M061Gentry County, MissouriM062Gladstone City, MissouriM063Gran Valley City, MissouriM064Grandview City, MissouriM065Greene County, MissouriM066Grundy County, MissouriM067Hannibal City, MissouriM068Harrison County, MissouriM069Harrison County, MissouriM070Hazelwood City, MissouriM071Henry County, MissouriM072Hickory County, MissouriM073Holt County, MissouriM074Howard County, MissouriM075Howell County, MissouriM076Independence City, MissouriM077Iron County, MissouriM078Jackson City, MissouriM079Jackson City, MissouriM079Jackson County, MissouriM079Jackson County, MissouriM081Jefferson City, MissouriM083Jennings City, MissouriM084Johnson County, MissouriM085Joplin City, MissouriM086Kansas City, MissouriM087Kearney City, MissouriM088Kennet City, MissouriM089Kirksville City, MissouriM089Kirksville City, MissouriM090Kirksvood City, MissouriM091Knox County, MissouriM093Lafayette County, MissouriM094Lake St. Louis City, MissouriM095Lawrence County, MissouriM096Lebanon City, Missouri	MO59		
MO61Gentry County, MissouriMO62Gladstone City, MissouriMO63Grain Valley City, MissouriMO64Grandview City, MissouriMO65Greene County, MissouriMO66Grundy County, MissouriMO67Hannibal City, MissouriMO68Harrison County, MissouriMO69Harrison County, MissouriMO61Harrison County, MissouriMO62Harrison County, MissouriMO63Harrison County, MissouriMO64Grandy County, MissouriMO70Hazelwood City, MissouriMO71Henry County, MissouriMO72Hickory County, MissouriMO73Holt County, MissouriMO74Howard County, MissouriMO75Howell County, MissouriMO76Independence City, MissouriMO77Iron County, MissouriMO78Jackson City, MissouriMO79Jackson County, MissouriMO80Jasper County, MissouriMO81Jefferson City, MissouriMO83Jennings City, MissouriMO84Johnson County, MissouriMO85Joplin City, MissouriMO86Kansas City, MissouriMO87Kearney City, MissouriMO88Kennet City, MissouriMO89Kirksville City, MissouriMO89Kirksville City, MissouriMO80Lafayette County, MissouriMO91Knox County, MissouriMO93Lafayette County, MissouriMO94Lake St. Louis City, MissouriMO95 </td <td>MO60</td> <td>Gasconade County, Missouri</td> <td></td>	MO60	Gasconade County, Missouri	
M062Gladstone City, MissouriM063Grain Valley City, MissouriM064Grandview City, MissouriM065Greene County, MissouriM066Grundy County, MissouriM067Hannibal City, MissouriM068Harrison County, MissouriM069Harrison City, MissouriM070Hazelwood City, MissouriM071Henry County, MissouriM072Hickory County, MissouriM073Holt County, MissouriM074Howard County, MissouriM075Howard County, MissouriM076Independence City, MissouriM077Iron County, MissouriM078Jackson City, MissouriM079Jackson City, MissouriM078Jackson City, MissouriM078Jackson City, MissouriM081Jefferson County, MissouriM082Jefferson City, MissouriM083Johnson County, MissouriM084Johnson County, MissouriM085Joplin City, MissouriM086Kansas City, MissouriM087Kearney City, MissouriM088Kennett City, MissouriM089Kirksville City, MissouriM089Kirksville City, MissouriM080Lafayette County, MissouriM081Lafayette County, MissouriM082Johnson County, MissouriM084Johnson County, MissouriM085Joplin City, MissouriM080Kirksville City, MissouriM081Lafayette County, MissouriM092 <td< td=""><td>MO61</td><td></td><td></td></td<>	MO61		
M063Grain Valley City, MissouriM064Grandview City, MissouriM065Greene County, MissouriM066Grundy County, MissouriM067Hannibal City, MissouriM068Harrison County, MissouriM069Harrisonville City, MissouriM070Hazelwood City, MissouriM071Henry County, MissouriM072Hickory County, MissouriM073Holt County, MissouriM074Howard County, MissouriM075Howell County, MissouriM076Independence City, MissouriM077Iron County, MissouriM078Jackson City, MissouriM079Jackson City, MissouriM079Jackson City, MissouriM071Iron County, MissouriM075Jefferson City, MissouriM076Independence City, MissouriM077Iron County, MissouriM078Jackson City, MissouriM080Jasper County, MissouriM081Jefferson City, MissouriM082Jefferson County, MissouriM084Johnson County, MissouriM085Joplin City, MissouriM086Kansas City, MissouriM087Kearney City, MissouriM088Kennett City, MissouriM089Kirksville City, MissouriM081Lafferson County, MissouriM082Joplin City, MissouriM083Lanentet City, MissouriM084Kennett City, MissouriM085Joplin City, MissouriM088Kennett Ci	MO62	• •	
M064Grandview City, MissouriM065Greene County, MissouriM066Grundy County, MissouriM067Hannibal City, MissouriM068Harrison County, MissouriM069Harrison County, MissouriM070Hazelwood City, MissouriM071Henry County, MissouriM072Hickory County, MissouriM073Holt County, MissouriM074Howard County, MissouriM075Howard County, MissouriM076Independence City, MissouriM077Iron County, MissouriM078Jackson City, MissouriM079Jackson City, MissouriM081Jefferson City, MissouriM082Jefferson City, MissouriM084Johnson County, MissouriM085Joplin City, MissouriM084Johnson County, MissouriM085Joplin City, MissouriM086Kansas City, MissouriM087Kennett City, MissouriM088Kennett City, MissouriM089Kirksville City, MissouriM081Jafferson City, MissouriM082Jefferson City, MissouriM083Jonings City, MissouriM084Johnson County, MissouriM085Joplin City, MissouriM081Kirksville City, MissouriM082Lafede County, MissouriM084Johnson County, MissouriM085Joplin City, MissouriM081Karksville City, MissouriM082Laclede County, MissouriM093Lafayette Cou	MO63	•	
M065Greene County, MissouriAllocations in MissouriM066Grundy County, MissouriAllocations in MissouriM067Hannibal City, Missouriwill be made inM068Harrison County, Missouriaccordance with theM069Harrison Ville City, MissouriUnderstanding BetweenM070Hazelwood City, MissouriUnderstanding BetweenM071Henry County, Missourithe State of Missouri andM072Hickory County, Missourion Proceeds Relating toM073Holt County, Missourion Proceeds Relating toM074Howard County, MissouriLitigation and with theM075Howell County, Missouriancillary MemorandumM076Independence City, Missouriancillary MemorandumM077Iron County, Missouriof UnderstandingM078Jackson City, MissouriBetween the LitigatingM079Jackson County, Missouriof Missouri.M081Jefferson County, Missouriof Missouri.M083Jennings City, Missouriof Missouri.M084Johnson County, MissouriM086M085Joplin City, MissouriM088M088Kennett City, MissouriM088M089Kirksville City, MissouriM090M091Knox County, MissouriM091M092Laclede County, MissouriM093Lafayette County, MissouriM094Lake St. Louis City, MissouriM095Lavence County, Missouri			
M066Grundy County, MissouriAllocations in MissouriM067Hannibal City, Missouriwill be made inM068Harrison County, Missouriaccordance with theM069Harrisonville City, MissouriMemorandum ofM070Hazelwood City, MissouriUnderstanding BetweenM071Henry County, Missourithe State of Missouri andM072Hickory County, Missourion Proceeds Relating toM073Holt County, Missourion Proceeds Relating toM074Howard County, Missourithe Settlement of OpioidM075Howell County, MissouriLitigation and with theM076Independence City, Missouriaccillary MemorandumM077Iron County, Missouriof UnderstandingM078Jackson City, MissouriSubdivisions of the StateM080Jasper County, Missouriof Missouri.M081Jefferson County, Missouriof Missouri.M082Joplin City, Missouriof Missouri.M084Johnson County, MissouriMo85M085Joplin City, MissouriMo86M088Kennett City, MissouriM088M089Kirksville City, MissouriM089M089Kirksville City, MissouriM090M091Knox County, MissouriM091M092Laclede County, MissouriM093Lafayette County, MissouriM094Lake St. Louis City, MissouriM095Lawrence County, MissouriM096Lebanon City, Missouri	MO65		
M067Hannibal City, Missouriwill be made inM068Harrison County, Missouriaccordance with theM069Harrisonville City, MissouriMemorandum ofM070Hazelwood City, MissouriUnderstanding BetweenM071Henry County, Missourithe State of Missouri andM072Hickory County, Missourithe State of Missouri andM073Holt County, Missourion Proceeds Relating toM074Howard County, MissouriLitigation and with theM075Howell County, MissouriLitigation and with theM076Independence City, Missouriof UnderstandingM077Iron County, MissouriBetween the LitigatingM078Jackson City, MissouriSubdivisions of the StateM080Jasper County, Missouriof Missouri.M081Jefferson City, Missouriof Missouri.M083Jennings City, Missouriof Missouri.M084Johnson County, MissouriM085M085Joplin City, MissouriM088M088Kenney City, MissouriM088M089Kirksville City, MissouriM080Kirksville City, MissouriM081Lafayette County, MissouriM082Jefferson City, MissouriM084Johnson County, MissouriM085Joplin City, MissouriM086Kansas City, MissouriM087Kearney City, MissouriM088Kennett City, MissouriM090Kirksville City, MissouriM091Knox County, Missouri	MO66		Allocations in Missouri
MO68Harrison County, Missouriaccordance with theMO69Harrisonville City, MissouriMemorandum ofMO70Hazelwood City, MissouriUnderstanding BetweenMO71Henry County, Missourithe State of Missouri atte of Missouri atte of MissouriMO72Hickory County, Missourithe State of Missouri atte of Missouri and Mo73MO73Holt County, Missourion Proceeds Relating toMO74Howard County, Missourithe Settlement of OpioidMO75Howell County, MissouriLitigation and with theMO76Independence City, Missouriaccillary MemorandumMO77Iron County, Missouriof UnderstandingMO78Jackson City, MissouriBetween the LitigatingMO79Jackson County, Missouriof Missouri.MO80Jasper County, Missouriof Missouri.MO81Jefferson City, Missouriof Missouri.MO82Jefferson County, Missouriof Missouri.MO83Jennings City, MissouriMo84MO86Kansas City, MissouriMo87MO87Kearney City, MissouriMO88MO88Kennett City, MissouriMO89Kirksville City, MissouriMO90Kirkwood City, MissouriMO91Knox County, MissouriMO92Laclede County, MissouriMO93Lafayette County, MissouriMO94Lake St. Louis City, MissouriMO95Lawrence County, MissouriMO96Lebanon City, Missouri			will be made in
M069Harrisonville City, MissouriMemorandum ofM070Hazelwood City, MissouriUnderstanding BetweenM071Henry County, Missourithe State of Missouri andM072Hickory County, Missouriits Political SubdivisionsM073Holt County, Missourion Proceeds Relating toM074Howard County, Missourithe Settlement of OpioidM075Howell County, Missouriancillary MemorandumM076Independence City, Missouriancillary MemorandumM077Iron County, MissouriBetween the LitigatingM078Jackson City, MissouriBetween the LitigatingM079Jackson City, MissouriSubdivisions of the StateM080Jasper County, Missouriof Missouri.M081Jefferson City, Missouriof Missouri.M083Jennings City, Missouriof Missouri.M084Johnson County, MissouriMo86M085Joplin City, MissouriM088M086Kansas City, MissouriM089M087Kearney City, MissouriM089M088Kennett City, MissouriM089M090Kirksville City, MissouriM090M091Knox County, MissouriM091M092Laclede County, MissouriM093Lafayette County, MissouriM094Lake St. Louis City, MissouriM095Lawrence County, MissouriM096Lebanon City, Missouri		•	
MO70Hazelwood City, MissouriUnderstanding BetweenMO71Henry County, Missourithe State of Missouri andMO72Hickory County, Missouriits Political SubdivisionsMO73Holt County, Missourion Proceeds Relating toMO74Howard County, Missourithe Settlement of OpioidMO75Howell County, MissouriLitigation and with theMO76Independence City, Missouriancillary MemorandumMO77Iron County, Missouriof UnderstandingMO78Jackson City, MissouriSubdivisions of the StateMO80Jasper County, MissouriSubdivisions of the StateMO81Jefferson City, Missouriof Missouri.MO82Jefferson County, Missouriof Missouri.MO83Jennings City, Missouriof Missouri.MO84Johnson County, MissouriMO85MO85Joplin City, MissouriMO86MO86Kansas City, MissouriMO88MO89Kirksville City, MissouriMO80Kirksville City, MissouriMO81Kanca County, MissouriMO82Laclede County, MissouriMO84Johnson County, MissouriMO85Joplin City, MissouriMO80Karseville City, MissouriMO81Karneyt City, MissouriMO82Laclede County, MissouriMO83Laclede County, MissouriMO84Laclede County, MissouriMO91Knox County, MissouriMO92Laclede County, MissouriMO93Lafayette County, Missou		-	
MO71Henry County, Missourithe State of Missouri andMO72Hickory County, Missouriits Political SubdivisionsMO73Holt County, Missourion Proceeds Relating toMO74Howard County, Missourithe Settlement of OpioidMO75Howell County, MissouriLitigation and with theMO76Independence City, Missouriancillary MemorandumMO77Iron County, Missouriof UnderstandingMO78Jackson City, MissouriBetween the LitigatingMO79Jackson County, MissouriSubdivisions of the StateMO80Jasper County, Missouriof Missouri.MO81Jefferson County, Missouriof Missouri.MO82Jefferson County, MissouriMo83MO84Johnson County, MissouriMO86MO85Joplin City, MissouriMO87MO88Kenneyt City, MissouriMO89Kirksville City, MissouriMO89Kirksville City, MissouriMO90Kanxa County, MissouriMO91Knox County, MissouriMO92Laclede County, MissouriMO93Lafayette County, MissouriMO94Lake St. Louis City, MissouriMO95Lawrence County, MissouriMO96Lebanon City, Missouri		•	
MO72Hickory County, Missouriits Political SubdivisionsMO73Holt County, Missourion Proceeds Relating toMO74Howard County, Missourithe Settlement of OpioidMO75Howell County, MissouriLitigation and with theMO76Independence City, Missouriancillary MemorandumMO77Iron County, Missouriof UnderstandingMO78Jackson City, MissouriBetween the LitigatingMO79Jackson County, MissouriSubdivisions of the StateM080Jasper County, MissouriSubdivisions of Missouri.M081Jefferson City, Missouriof Missouri.M082Jefferson County, Missouriof Missouri.M083Jennings City, Missouriof Missouri.M084Johnson County, MissouriMo86M085Joplin City, MissouriMo87M086Kansas City, MissouriM087M089Kirksville City, MissouriM090Kirkwood City, MissouriM091Knox County, MissouriM092Laclede County, MissouriM093Lafayette County, MissouriM094Lake St. Louis City, MissouriM095Lawrence County, MissouriM096Lebanon City, Missouri		•	
MO73Holt County, Missourion Proceeds Relating toMO74Howard County, Missourithe Settlement of OpioidMO75Howell County, MissouriLitigation and with theMO76Independence City, Missouriancillary MemorandumMO77Iron County, Missouriof UnderstandingMO78Jackson City, MissouriBetween the LitigatingMO79Jackson County, MissouriSubdivisions of the StateMO80Jasper County, Missouriof Missouri.M081Jefferson City, Missouriof Missouri.M082Jefferson County, Missouriof Missouri.M083Jennings City, MissouriMo86M086Kansas City, MissouriMo87M087Kearney City, MissouriMo88M089Kirksville City, MissouriM089Kirkwood City, MissouriM090Karkwood City, MissouriM091Knox County, MissouriM092Laclede County, MissouriM093Lafayette County, MissouriM094Lake St. Louis City, MissouriM095Lawrence County, MissouriM096Lebanon City, Missouri		· ·	
MO74Howard County, Missourithe Settlement of OpioidMO75Howell County, MissouriLitigation and with theMO76Independence City, Missouriancillary MemorandumMO77Iron County, Missouriof UnderstandingMO78Jackson City, MissouriBetween the LitigatingMO79Jackson County, MissouriSubdivisions of the StateMO80Jasper County, Missouriof Missouri.MO81Jefferson City, Missouriof Missouri.MO82Jefferson County, Missouriof Missouri.MO83Jennings City, Missouriof Missouri.MO84Johnson County, MissouriMo85MO85Joplin City, MissouriMo86MO88Kennett City, MissouriMO88MO89Kirksville City, MissouriMO90Kirkwood City, MissouriMO91Knox County, MissouriMO92Laclede County, MissouriMO93Lafayette County, MissouriMO94Lake St. Louis City, MissouriMO95Lawrence County, Missouri		• •	
MO75Howell County, MissouriLitigation and with theMO76Independence City, Missouriancillary MemorandumMO77Iron County, Missouriof UnderstandingMO78Jackson City, MissouriBetween the LitigatingMO79Jackson County, MissouriSubdivisions of the StateMO80Jasper County, Missouriof Missouri.MO81Jefferson City, Missouriof Missouri.MO82Jefferson County, Missouriof Missouri.MO83Jennings City, MissouriMo84Johnson County, MissouriMo85Joplin City, MissouriMO86Kansas City, MissouriMo86MO87Kearney City, MissouriMo88MO88Kennett City, MissouriMO89MO90Kirksville City, MissouriMO90MO91Knox County, MissouriMO92Laclede County, MissouriMO93Lafayette County, MissouriMO94Lake St. Louis City, MissouriMO95Lawrence County, Missouri		•	
M076Independence City, Missouriancillary MemorandumM077Iron County, Missouriancillary MemorandumM078Jackson City, MissouriBetween the LitigatingM079Jackson County, MissouriSubdivisions of the StateM080Jasper County, Missouriof Missouri.M081Jefferson City, Missouriof Missouri.M082Jefferson County, Missouriof Missouri.M083Jennings City, MissouriMo83M084Johnson County, MissouriMo85M085Joplin City, MissouriMo86M087Kearney City, MissouriM088Kennett City, MissouriM089Kirksville City, MissouriM090Kirkwood City, MissouriM091Knox County, MissouriM093Lafayette County, MissouriM094Lake St. Louis City, MissouriM095Lawrence County, MissouriM096Lebanon City, Missouri			
MO77Iron County, Missouriof UnderstandingMO78Jackson City, MissouriBetween the LitigatingMO79Jackson County, MissouriSubdivisions of the StateMO80Jasper County, Missouriof Missouri.MO81Jefferson City, Missouriof Missouri.MO82Jefferson County, MissouriMo83MO83Jennings City, MissouriMO84MO84Johnson County, MissouriMO85MO85Joplin City, MissouriMO86MO86Kansas City, MissouriMO87Kearney City, MissouriMO88Kennett City, MissouriMO90Kirksville City, MissouriMO91Knox County, MissouriMO92Laclede County, MissouriMO93Lafayette County, MissouriMO94Lake St. Louis City, MissouriMO95Lawrence County, MissouriMO96Lebanon City, Missouri		÷	-
MO78Jackson City, MissouriBetween the LitigatingMO79Jackson County, MissouriSubdivisions of the StateMO80Jasper County, Missouriof Missouri.MO81Jefferson City, Missouriof Missouri.MO82Jefferson County, MissouriMo83MO83Jennings City, MissouriMo84MO84Johnson County, MissouriMo85MO85Joplin City, MissouriMo86MO87Kearney City, MissouriMO88Kennett City, MissouriMO89Kirksville City, MissouriMO90Kirkwood City, MissouriMO91Knox County, MissouriMO92Laclede County, MissouriMO93Lafayette County, MissouriMO94Lake St. Louis City, MissouriMO95Lawrence County, MissouriMO96Lebanon City, Missouri			÷
MO79Jackson County, MissouriSubdivisions of the StateM080Jasper County, Missouriof Missouri.M081Jefferson City, Missouriof Missouri.M082Jefferson County, MissouriM083M083Jennings City, MissouriM084M084Johnson County, MissouriM085M085Joplin City, MissouriM086M086Kansas City, MissouriM087Kearney City, MissouriM088Kennett City, MissouriM089Kirksville City, MissouriM090Kirkwood City, MissouriM091Knox County, MissouriM093Lafayette County, MissouriM094Lake St. Louis City, MissouriM095Lawrence County, MissouriM096Lebanon City, Missouri			
MO80Jasper County, Missouriof Missouri.MO81Jefferson City, MissouriMO82Jefferson County, MissouriMO83Jennings City, MissouriMO84Johnson County, MissouriMO85Joplin City, MissouriMO86Kansas City, MissouriMO87Kearney City, MissouriMO88Kennett City, MissouriMO89Kirksville City, MissouriMO90Kirksville City, MissouriMO91Knox County, MissouriMO92Laclede County, MissouriMO93Lafayette County, MissouriMO94Lake St. Louis City, MissouriMO95Lawrence County, MissouriMO96Lebanon City, Missouri			
MO81Jefferson City, MissouriMO82Jefferson County, MissouriMO83Jennings City, MissouriMO84Johnson County, MissouriMO85Joplin City, MissouriMO86Kansas City, MissouriMO87Kearney City, MissouriMO88Kennett City, MissouriMO89Kirksville City, MissouriMO90Kirkwood City, MissouriMO91Knox County, MissouriMO92Laclede County, MissouriMO93Lafayette County, MissouriMO94Lake St. Louis City, MissouriMO95Lawrence County, MissouriMO96Lebanon City, Missouri			
MO82Jefferson County, MissouriMO83Jennings City, MissouriMO84Johnson County, MissouriMO85Joplin City, MissouriMO86Kansas City, MissouriMO87Kearney City, MissouriMO88Kennett City, MissouriMO89Kirksville City, MissouriMO90Kirkwood City, MissouriMO91Knox County, MissouriMO92Laclede County, MissouriMO93Lafayette County, MissouriMO94Lake St. Louis City, MissouriMO95Lawrence County, MissouriMO96Lebanon City, Missouri		- ·	011000000
MO83Jennings City, MissouriMO84Johnson County, MissouriMO85Joplin City, MissouriMO86Kansas City, MissouriMO87Kearney City, MissouriMO88Kennett City, MissouriMO89Kirksville City, MissouriMO90Kirkwood City, MissouriMO91Knox County, MissouriMO92Laclede County, MissouriMO93Lafayette County, MissouriMO94Lake St. Louis City, MissouriMO95Lawrence County, MissouriMO96Lebanon City, Missouri			
MO84Johnson County, MissouriMO85Joplin City, MissouriMO86Kansas City, MissouriMO87Kearney City, MissouriMO88Kennett City, MissouriMO89Kirksville City, MissouriMO90Kirksvolle City, MissouriMO91Knox County, MissouriMO92Laclede County, MissouriMO93Lafayette County, MissouriMO94Lake St. Louis City, MissouriMO95Lawrence County, MissouriMO96Lebanon City, Missouri			
MO85Joplin City, MissouriMO86Kansas City, MissouriMO87Kearney City, MissouriMO88Kennett City, MissouriMO89Kirksville City, MissouriMO90Kirkwood City, MissouriMO91Knox County, MissouriMO92Laclede County, MissouriMO93Lafayette County, MissouriMO94Lake St. Louis City, MissouriMO95Lawrence County, MissouriMO96Lebanon City, Missouri		<b>e</b>	
MO86Kansas City, MissouriMO87Kearney City, MissouriMO88Kennett City, MissouriMO89Kirksville City, MissouriMO90Kirkwood City, MissouriMO91Knox County, MissouriMO92Laclede County, MissouriMO93Lafayette County, MissouriMO94Lake St. Louis City, MissouriMO95Lawrence County, MissouriMO96Lebanon City, Missouri		•	
MO87Kearney City, MissouriMO88Kennett City, MissouriMO89Kirksville City, MissouriMO90Kirkwood City, MissouriMO91Knox County, MissouriMO92Laclede County, MissouriMO93Lafayette County, MissouriMO94Lake St. Louis City, MissouriMO95Lawrence County, MissouriMO96Lebanon City, Missouri			
MO88Kennett City, MissouriMO89Kirksville City, MissouriMO90Kirkwood City, MissouriMO91Knox County, MissouriMO92Laclede County, MissouriMO93Lafayette County, MissouriMO94Lake St. Louis City, MissouriMO95Lawrence County, MissouriMO96Lebanon City, Missouri		•	
MO89Kirksville Čity, MissouriMO90Kirkwood City, MissouriMO91Knox County, MissouriMO92Laclede County, MissouriMO93Lafayette County, MissouriMO94Lake St. Louis City, MissouriMO95Lawrence County, MissouriMO96Lebanon City, Missouri		• •	
MO90Kirkwood City, MissouriMO91Knox County, MissouriMO92Laclede County, MissouriMO93Lafayette County, MissouriMO94Lake St. Louis City, MissouriMO95Lawrence County, MissouriMO96Lebanon City, Missouri			
MO91Knox County, MissouriMO92Laclede County, MissouriMO93Lafayette County, MissouriMO94Lake St. Louis City, MissouriMO95Lawrence County, MissouriMO96Lebanon City, Missouri		•	
MO92Laclede County, MissouriMO93Lafayette County, MissouriMO94Lake St. Louis City, MissouriMO95Lawrence County, MissouriMO96Lebanon City, Missouri		•	
MO93Lafayette County, MissouriMO94Lake St. Louis City, MissouriMO95Lawrence County, MissouriMO96Lebanon City, Missouri		•	
MO94Lake St. Louis City, MissouriMO95Lawrence County, MissouriMO96Lebanon City, Missouri			
MO95Lawrence County, MissouriMO96Lebanon City, Missouri			
MO96 Lebanon City, Missouri		÷	
		•	
MO9/ Lee's Summit City, Missouri		•	
	MO97	Lee's Summit City, Missouri	

State ID	Qualifying Subdivision	Consolidated State Allocation
MO98	Lewis County, Missouri	
MO99	Liberty City, Missouri	
MO100	Lincoln County, Missouri	
MO101	Linn County, Missouri	
MO102	Livingston County, Missouri	
MO103	Macon County, Missouri	
MO104	Madison County, Missouri	
MO105	Manchester City, Missouri	
MO106	Maries County, Missouri	
MO107	Marion County, Missouri	
MO108	Marshall City, Missouri	
MO109	Maryland Heights City, Missouri	
MO110	Maryville City, Missouri	
MO111	McDonald County, Missouri	
MO112	Mercer County, Missouri	
MO113	Mexico City, Missouri	
MO114	Miller County, Missouri	
MO115	Mississippi County, Missouri	Allocations in Missouri
MO116	Moberly City, Missouri	will be made in
MO117	Moniteau County, Missouri	accordance with the
MO118	Monroe County, Missouri	Memorandum of
MO119	Montgomery County, Missouri	Understanding Between
MO120	Morgan County, Missouri	the State of Missouri and
MO121	Neosho City, Missouri	its Political Subdivisions
MO122	New Madrid County, Missouri	on Proceeds Relating to
MO123	Newton County, Missouri	the Settlement of Opioid
MO124	Nixa City, Missouri	Litigation and with the
MO125	Nodaway County, Missouri	ancillary Memorandum
MO126	O'Fallon City, Missouri	of Understanding
MO127	Oregon County, Missouri	Between the Litigating
MO128	Osage County, Missouri	Subdivisions of the State
MO129	Overland City, Missouri	of Missouri.
MO130	Ozark City, Missouri	
MO131	Ozark County, Missouri	
MO132	Pemiscot County, Missouri	
MO133	Perry County, Missouri	
MO134	Pettis County, Missouri	
MO135	Phelps County, Missouri	
MO136	Pike County, Missouri	
MO137	Platte County, Missouri	
MO138	Polk County, Missouri	
MO139	Poplar Bluff City, Missouri	
MO140	Pulaski County, Missouri	
M0141	Putnam County, Missouri	
MO142	Ralls County, Missouri	
M0143	Randolph County, Missouri	
M0143 M0144	Ray County, Missouri	
M0144 M0145	Raymore City, Missouri	
M0145 M0146	Raytown City, Missouri	
	Ruytown City, 101050011	

State ID	Qualifying Subdivision	Consolidated State Allocation
MO147	Republic City, Missouri	
MO148	Reynolds County, Missouri	
MO149	Ripley County, Missouri	
MO150	Rolla City, Missouri	
MO151	Saline County, Missouri	
MO152	Schuyler County, Missouri	
MO153	Scotland County, Missouri	
MO154	Scott County, Missouri	
MO155	Sedalia City, Missouri	
MO156	Shannon County, Missouri	
MO157	Shelby County, Missouri	
MO158	Sikeston City, Missouri	
MO159	Smithville City, Missouri	
MO160	Springfield City, Missouri	
MO161	St Charles County, Missouri	
MO162	St Clair County, Missouri	
MO163	St Francois County, Missouri	
MO164	St Louis County, Missouri	Allocations in Missouri
MO165	St. Ann City, Missouri	will be made in
MO166	St. Charles City, Missouri	accordance with the
MO167	St. Joseph City, Missouri	Memorandum of
MO168	St. Louis City, Missouri	Understanding Between
MO169	St. Peters City, Missouri	the State of Missouri and
MO170	Ste Genevieve County, Missouri	its Political Subdivisions
MO171	Stoddard County, Missouri	on Proceeds Relating to
MO172	Stone County, Missouri	the Settlement of Opioid
MO173	Sullivan County, Missouri	Litigation and with the
MO174	Taney County, Missouri	ancillary Memorandum
MO175	Texas County, Missouri	of Understanding
MO176	Town and Country City, Missouri	Between the Litigating
MO177	Troy City, Missouri	Subdivisions of the State
MO178	Union City, Missouri	of Missouri.
MO179	University City, Missouri	
MO180	Vernon County, Missouri	
MO181	Warren County, Missouri	
MO182	Warrensburg City, Missouri	
MO183	Washington City, Missouri	
MO184	Washington County, Missouri	
MO185	Wayne County, Missouri	
MO186	Webb City, Missouri	
MO187	Webster County, Missouri	
MO188	Webster Groves City, Missouri	
MO189	Wentzville City, Missouri	
MO190	West Plains City, Missouri	
MO191	Wildwood City, Missouri	
MO192	Worth County, Missouri	
MO193	Wright County, Missouri	
MO194	Northeast Ambulance and Fire	
	Protection District, Missouri	

State ID	Qualifying Subdivision	Consolidated State Allocation
MO195	Kinloch Fire Protection District,	Allocations in Missouri
	Missouri	will be made in
MO196	Citizens Memorial Hospital	accordance with the
	District D/B/A Citizens Memorial	Memorandum of
	Hospital, Missouri	Understanding Between
		the State of Missouri and
		its Political Subdivisions
		on Proceeds Relating to
		the Settlement of Opioid
		Litigation and with the
		ancillary Memorandum
		of Understanding
		Between the Litigating
		Subdivisions of the State
		of Missouri.

State ID	Qualifying Subdivision	Consolidated State Allocation
MT1	Anaconda-Deer Lodge County,	1.4480190514%
	Montana	
MT2	Beaverhead County, Montana	0.6841480225%
MT3	Big Horn County, Montana	0.8504903609%
MT4	Billings City, Montana	9.1331142413%
MT5	Blaine County, Montana	0.3691094337%
MT6	Bozeman City, Montana	2.0161886507%
MT7	Broadwater County, Montana	0.4143251264%
MT8	Butte-Silver Bow, Montana	5.6101260434%
MT9	Carbon County, Montana	0.7105360522%
MT10	Carter County, Montana	0.0374679104%
MT11	Cascade County, Montana	3.8993050480%
MT12	Chouteau County, Montana	0.4053063424%
MT13	Custer County, Montana	1.5139056450%
MT13	Daniels County, Montana	0.1787602908%
MT15	Dawson County, Montana	0.7800682133%
MT15 MT16	Fallon County, Montana	0.1543582011%
MT10 MT17	Fergus County, Montana	0.8667027669%
MT17 MT18	Flathead County, Montana	8.0141785369%
MT18 MT19	Gallatin County, Montana	4.0205572717%
MT20	÷	
	Garfield County, Montana	0.0398838599%
MT21	Glacier County, Montana	1.5230709367%
MT22	Golden Valley County, Montana	0.0264303648%
MT23	Granite County, Montana	0.1831398237%
MT24	Great Falls City, Montana	4.3577779784%
MT25	Helena City, Montana	1.7360655042%
MT26	Hill County, Montana	1.8438532922%
MT27	Jefferson County, Montana	0.7770843087%
MT28	Judith Basin County, Montana	0.0614804228%
MT29	Kalispell City, Montana	2.4735432710%
MT30	Lake County, Montana	3.6175099064%
MT31	Lewis and Clark County, Montana	4.9326712334%
MT32	Liberty County, Montana	0.1210395973%
MT33	Lincoln County, Montana	2.1915597624%
MT34	Madison County, Montana	0.5498047673%
MT35	McCone County, Montana	0.0823035394%
MT36	Meagher County, Montana	0.0912086373%
MT37	Mineral County, Montana	0.7546909914%
MT38	Missoula City, Montana	4.4312558575%
MT39	Missoula County, Montana	8.0272833629%
MT40	Musselshell County, Montana	0.3895510594%
MT41	Park County, Montana	2.0831835653%
MT42	Petroleum County, Montana	0.0144742922%
MT43	Phillips County, Montana	0.2085622347%
MT44	Pondera County, Montana	0.4003873948%
MT45	Powder River County, Montana	0.1504386452%
MT46	Powell County, Montana	0.8872723490%
MT47	Prairie County, Montana	0.0572069653%
MT48	Ravalli County, Montana	3.6906819270%
		5.090001927070



State ID	Qualifying Subdivision	Consolidated State Allocation
MT49	Richland County, Montana	0.7541525281%
MT50	Roosevelt County, Montana	0.8182976782%
MT51	Rosebud County, Montana	0.5641981949%
MT52	Sanders County, Montana	1.0679134558%
MT53	Sheridan County, Montana	0.2700355225%
MT54	Stillwater County, Montana	0.5055604014%
MT55	Sweet Grass County, Montana	0.2836540766%
MT56	Teton County, Montana	0.5735903832%
MT57	Toole County, Montana	0.3258040487%
MT58	Treasure County, Montana	0.0226554138%
MT59	Valley County, Montana	0.5598291268%
MT60	Wheatland County, Montana	0.0720998508%
MT61	Wibaux County, Montana	0.0630373047%
MT62	Yellowstone County, Montana	7.3090889550%



State ID	Qualifying Subdivision	Consolidated State Allocation
NE1	Adams County, Nebraska	0.7130410264%
NE2	Antelope County, Nebraska	0.2406339800%
NE3	Arthur County, Nebraska	0.0110831278%
NE4	Banner County, Nebraska	0.0183674606%
NE5	Beatrice City, Nebraska	0.9248205382%
NE6	Bellevue City, Nebraska	2.4787880023%
NE7	Blaine County, Nebraska	0.0123640997%
NE8	Boone County, Nebraska	0.2533407507%
NE9	Box Butte County, Nebraska	0.7492533620%
NE10	Boyd County, Nebraska	0.0902847433%
NE11	Brown County, Nebraska	0.1375135354%
NE12	Buffalo County, Nebraska	0.9630320332%
NE13	Burt County, Nebraska	0.3365661770%
NE14	Butler County, Nebraska	0.2899805672%
NE15	Cass County, Nebraska	1.2356339344%
NE16	Cedar County, Nebraska	0.3502588009%
NE17	Chase County, Nebraska	0.1707898814%
NE18	Cherry County, Nebraska	0.3082161558%
NE19	Cheyenne County, Nebraska	0.7408263023%
NE20	Clay County, Nebraska	0.1772971991%
NE21	Colfax County, Nebraska	0.2670475913%
NE22	Columbus City, Nebraska	0.7291294061%
NE23	Cuming County, Nebraska	0.4019883978%
NE24	Custer County, Nebraska	0.4848137961%
NE25	Dakota County, Nebraska	0.3940917673%
NE26	Dawes County, Nebraska	0.6577293164%
NE27	Dawson County, Nebraska	0.7540316373%
NE28	Deuel County, Nebraska	0.1500055852%
NE29	Dixon County, Nebraska	0.2144571499%
NE30	Dodge County, Nebraska	1.8317996330%
NE31	Douglas County, Nebraska	14.9119111455%
NE32	Dundy County, Nebraska	0.1513630330%
NE33	Fillmore County, Nebraska	0.3541443667%
NE34	Franklin County, Nebraska	0.1630162987%
NE35	Fremont City, Nebraska	0.1476946393%
NE36	Frontier County, Nebraska	0.0732649260%
NE37	Furnas County, Nebraska	0.2315426581%
NE38	Gage County, Nebraska	0.5390651380%
NE39	Garden County, Nebraska	0.1132118364%
NE40	Garfield County, Nebraska	0.1104479177%
NE41	Gosper County, Nebraska	0.0528581072%
NE42	Grand Island City, Nebraska	1.5052861196%
NE43	Grant County, Nebraska	0.0167075406%
NE44	Greeley County, Nebraska	0.1006996872%
NE45	Hall County, Nebraska	1.3023214397%
NE46	Hamilton County, Nebraska	0.3285553228%
NE47	Harlan County, Nebraska	0.1831157431%
NE48	Hastings City, Nebraska	0.7738158635%
NE49	Hayes County, Nebraska	0.0464208924%
	They es county, reorabilit	0.010120092170



State ID	Qualifying Subdivision	Consolidated State Allocation
NE50	Hitchcock County, Nebraska	0.1428727336%
NE51	Holt County, Nebraska	0.4319086269%
NE52	Hooker County, Nebraska	0.0195391111%
NE53	Howard County, Nebraska	0.3117590505%
NE54	Jefferson County, Nebraska	0.4621587809%
NE55	Johnson County, Nebraska	0.3674281385%
NE56	Kearney City, Nebraska	1.3128662946%
NE57	Kearney County, Nebraska	0.3284087439%
NE58	Keith County, Nebraska	0.5586120928%
NE59	Keya Paha County, Nebraska	0.0207700795%
NE60	Kimball County, Nebraska	0.2074517582%
NE61	Knox County, Nebraska	0.4262180329%
NE62	La Vista City, Nebraska	0.6948539706%
NE63	Lancaster County, Nebraska	7.9530599340%
NE64	Lexington City, Nebraska	0.2672235840%
NE65	Lincoln City, Nebraska	8.9584993437%
NE66	Lincoln County, Nebraska	0.7588461895%
NE67	Logan County, Nebraska	0.0192253637%
NE68	Loup County, Nebraska	0.0163070224%
NE69	Madison County, Nebraska	1.0198085515%
NE70	McPherson County, Nebraska	0.0133651501%
NE71	Merrick County, Nebraska	0.5571149293%
NE72	Morrill County, Nebraska	0.2640807173%
NE73	Nance County, Nebraska	0.1820220392%
NE74	Nemaha County, Nebraska	0.5862140225%
NE75	Norfolk City, Nebraska	0.6855964607%
NE76	North Platte City, Nebraska	1.2668714124%
NE77	Nuckolls County, Nebraska	0.2606241030%
NE78	Omaha City, Nebraska	16.7836032733%
NE79	Otoe County, Nebraska	0.8114537890%
NE80	Papillion City, Nebraska	1.1943452635%
NE81	Pawnee County, Nebraska	0.2449303588%
NE82	Perkins County, Nebraska	0.0938742100%
NE83	Phelps County, Nebraska	0.4453164270%
NE84	Pierce County, Nebraska	0.2791606931%
NE85	Platte County, Nebraska	0.5054632790%
NE86	Polk County, Nebraska	0.2126035890%
NE87	Red Willow County, Nebraska	0.6782282985%
NE88	Richardson County, Nebraska	0.6780640713%
NE89	Rock County, Nebraska	0.0420632348%
NE90	Saline County, Nebraska	0.6431415318%
NE91	Sarpy County, Nebraska	4.1205096407%
NE92	Saunders County, Nebraska	0.9147340487%
NE93	Scotts Bluff County, Nebraska	1.8428925654%
NE94	Scottsbluff City, Nebraska	0.5159537183%
NE95	Seward County, Nebraska	0.7637450614%
NE96	Sheridan County, Nebraska	0.1814092513%
NE97	Sherman County, Nebraska	0.1198260243%
NE98	Sioux County, Nebraska	0.0355730752%
112/0	Stour County, monaska	0.035575075270



State ID	Qualifying Subdivision	Consolidated State Allocation
NE99	South Sioux City, Nebraska	0.4431368628%
NE100	Stanton County, Nebraska	0.2162062918%
NE101	Thayer County, Nebraska	0.2059575361%
NE102	Thomas County, Nebraska	0.0173570958%
NE103	Thurston County, Nebraska	0.2564159657%
NE104	Valley County, Nebraska	0.3103957199%
NE105	Washington County, Nebraska	0.7878555706%
NE106	Wayne County, Nebraska	0.3510034608%
NE107	Webster County, Nebraska	0.1652355715%
NE108	Wheeler County, Nebraska	0.0210156849%
NE109	York County, Nebraska	0.8321939645%
NE110	Region 1 Behavioral Health	0.000000000%
	Authority, Nebraska	
NE111	Region II Human Services,	0.000000000%
	Nebraska	
NE112	<b>Region 3 Behavioral Health</b>	0.000000000%
	Services, Nebraska	
NE113	<b>Region 4 Behavioral Health</b>	0.000000000%
	System, Nebraska	
NE114	Region V Systems, Nebraska	0.000000000%
NE115	Region 6 Behavioral Healthcare, Nebraska	0.000000000%



State ID	Qualifying Subdivision	Consolidated State Allocation
NH3	Belknap County, New Hampshire	2.868905%
NH4	Belmont Town, New Hampshire	0.530951%
NH5	Berlin City, New Hampshire	0.684196%
NH6	Carroll County, New Hampshire	3.637455%
NH7	Cheshire County, New Hampshire	3.877305%
NH8	Claremont City, New Hampshire	0.940017%
NH9	Concord City, New Hampshire	3.191730%
NH11	Coos County, New Hampshire	1.585665%
NH12	Derry Town, New Hampshire	2.491200%
NH13	Dover City, New Hampshire	2.376792%
NH16	Franklin City, New Hampshire	0.634542%
NH18	Grafton County, New Hampshire	6.614598%
NH21	Hillsborough County, New Hampshire	15.676694%
NH24	Keene City, New Hampshire	1.673068%
NH25	Laconia City, New Hampshire	1.224729%
NH27	Londonderry Town, New Hampshire	1.874806%
NH28	Manchester City, New Hampshire	8.396484%
NH29	Merrimack County, New Hampshire	7.339228%
NH32	Nashua City, New Hampshire	6.629407%
NH36	Rochester City, New Hampshire	2.358716%
NH37	Rockingham County, New Hampshire	18.441209%
NH40 NH41	Strafford County, New Hampshire Sullivan County, New Hampshire	4.766215% 2.186088%



State ID	Qualifying Subdivision	Consolidated State Allocation
NJ1	Aberdeen Township, New Jersey	0.0797396894%
NJ2	Asbury Park City, New Jersey	0.3916349671%
NJ3	Atlantic City, New Jersey	1.2847690915%
NJ4	Atlantic County, New Jersey	2.8915764045%
NJ5	Barnegat Township, New Jersey	0.1626638814%
NJ6	Bayonne City, New Jersey	0.8502340058%
NJ7	Beachwood Borough, New Jersey	0.0492329228%
NJ8	Belleville Township, New Jersey	0.0872090223%
NJ9	Bellmawr Borough, New Jersey	0.0640989992%
NJ10	Bergen County, New Jersey	4.9446361090%
NJ11	Bergenfield Borough, New Jersey	0.0618076073%
NJ12	Berkeley Heights Township, New Jersey	0.0272673062%
NJ13	Berkeley Township, New Jersey	0.2619731788%
NJ14	Bernards Township, New Jersey	0.0910577073%
NJ15	Bloomfield Township, New Jersey	0.1173874959%
NJ16	Bordentown Township, New Jersey	0.0545891482%
NJ17	Bound Brook Borough, New Jersey	0.0527105023%
NJ18	Branchburg Township, New Jersey	0.0561024563%
NJ19	Brick Township, New Jersey	0.5908193174%
NJ20	Bridgeton City, New Jersey	0.2079614154%
NJ21	Bridgewater Township, New Jersey	0.1828057629%
NJ22	Burlington County, New Jersey	4.4940916659%
NJ23	Burlington Township, New Jersey	0.1157900630%
NJ24	Camden City, New Jersey	1.6603828843%
NJ25	Camden County, New Jersey	6.8741218172%
NJ26	Cape May County, New Jersey	1.2842777540%
NJ27	Carteret Borough, New Jersey	0.1794847100%
NJ28	Cedar Grove Township, New Jersey	0.0187911021%
NJ29	Chatham Township, New Jersey	0.0498541051%
NJ30	Cherry Hill Township, New Jersey	0.3440044947%
NJ31	Cinnaminson Township, New Jersey	0.0701648926%
NJ32	Clark Township, New Jersey	0.0429898704%
NJ33	Cliffside Park Borough, New Jersey	0.1142449150%
NJ34	Clifton City, New Jersey	0.3535258812%
NJ35	Clinton Town, New Jersey	0.0294193343%
NJ36	Clinton Township, New Jersey	0.0799778554%
NJ37	Collingswood Borough, New Jersey	0.1128930571%
NJ38	Cranford Township, New Jersey	0.0684441330%
NJ39	Cumberland County, New Jersey	0.9862828059%
NJ40	Delran Township, New Jersey	0.0837486054%



State ID	Qualifying Subdivision	Consolidated State Allocation
NJ41	Denville Township, New Jersey	0.0795654377%
NJ42	Deptford Township, New Jersey	0.2200095463%
NJ43	Dover Town, New Jersey	0.1186530251%
NJ44	Dumont Borough, New Jersey	0.0403826120%
NJ45	East Brunswick Township, New Jersey	0.0972927881%
NJ46	East Greenwich Township, New Jersey	0.0212104162%
NJ47	East Hanover Township, New Jersey	0.0890156417%
NJ48	East Orange City, New Jersey	1.2844844553%
NJ49	East Windsor Township, New Jersey	0.0422463462%
NJ50	Eatontown Borough, New Jersey	0.0974794194%
NJ51	Edgewater Borough, New Jersey	0.0546948904%
NJ52	Edison Township, New Jersey	2.4018132631%
NJ53	Egg Harbor Township, New Jersey	0.1572891336%
NJ54	Elizabeth City, New Jersey	0.7646308101%
NJ55	Elmwood Park Borough, New Jersey	0.0462435391%
NJ56	Englewood City, New Jersey	0.6429812736%
NJ57	Essex County, New Jersey	1.4898498664%
NJ58	Evesham Township, New Jersey	0.1745115947%
NJ59	Ewing Township, New Jersey	0.0839796907%
NJ60	Fair Lawn Borough, New Jersey	0.0699332916%
NJ61	Fairview Borough, New Jersey	0.0347025484%
NJ62	Florence Township, New Jersey	0.0676007282%
NJ63	Florham Park Borough, New Jersey	0.0674975182%
NJ64	Fort Lee Borough, New Jersey	0.1848366682%
NJ65	Franklin Lakes Borough, New Jersey	0.0273076336%
NJ66	Franklin Township, Gloucester County, New Jersey	0.0870963870%
NJ67	Franklin Township, Somerset County, New Jersey	0.3236022203%
NJ68	Freehold Borough, New Jersey	0.0816675723%
NJ69	Freehold Township, New Jersey	0.1512818556%
NJ70	Galloway Township, New Jersey	0.0846515634%
NJ71	Garfield City, New Jersey	0.0989196224%
NJ72	Glassboro Borough, New Jersey	0.1948186777%
NJ73	Glen Rock Borough, New Jersey	0.0253178060%
NJ74	Gloucester City, New Jersey	0.1325275640%
NJ75	Gloucester County, New Jersey	4.7022029491%
NJ76	Gloucester Township, New Jersey	0.3259502581%
NJ77	Guttenberg Town, New Jersey	0.0382186733%
NJ78	Hackensack City, New Jersey	0.2554139785%
NJ79	Haddon Township, New Jersey	0.0831057121%
NJ80	Haddonfield Borough, New Jersey	0.0710479214%



State ID	Qualifying Subdivision	Consolidated State Allocation
NJ81	Hamilton Township, Atlantic	0.0939608561%
	County, New Jersey	
NJ82	Hamilton Township, Mercer	0.1394262176%
	County, New Jersey	
NJ83	Hammonton Town, New Jersey	0.0463451547%
NJ84	Hanover Township, New Jersey	0.0711651990%
NJ85	Harrison Town, New Jersey	0.2059190684%
NJ86	Harrison Township, New Jersey	0.0478487561%
NJ87	Hasbrouck Heights Borough, New	0.0360845581%
	Jersey	
NJ88	Hawthorne Borough, New Jersey	0.0380122534%
NJ89	Hazlet Township, New Jersey	0.0810519234%
NJ90	Highland Park Borough, New	0.0606246554%
	Jersey	
NJ91	Hillsborough Township, New	0.1405113053%
	Jersey	
NJ92	Hillsdale Borough, New Jersey	0.0247027667%
NJ93	Hillside Township, New Jersey	0.1085603967%
NJ94	Hoboken City, New Jersey	0.1803633309%
NJ95	Holmdel Township, New Jersey	0.1058875828%
NJ96	Hopatcong Borough, New Jersey	0.0677558479%
NJ97	Hopewell Township, Mercer	0.0275878151%
	County, New Jersey	0.02,00,0101,0
NJ98	Howell Township, New Jersey	0.2067529072%
NJ99	Hudson County, New Jersey	0.9363280231%
NJ100	Hunterdon County, New Jersey	0.8037645396%
NJ101	Irvington Township, New Jersey	0.9244040630%
NJ102	Jackson Township, New Jersey	0.2670097394%
NJ103	Jefferson Township, New Jersey	0.0866198206%
NJ104	Jersey City, New Jersey	0.9916102863%
NJ105	Kearny Town, New Jersey	0.1071857960%
NJ106	Lacey Township, New Jersey	0.1502291236%
NJ107	Lakewood Township, New Jersey	0.7730028665%
NJ108	Lawrence Township, Mercer	0.0644503163%
10100	County, New Jersey	0.001120210270
NJ109	Lincoln Park Borough, New Jersey	0.0595261565%
NJ110	Linden City, New Jersey	0.2495261821%
NJ110 NJ111	Lindenwold Borough, New Jersey	0.1004455914%
NJ112	Little Egg Harbor Township, New	0.1465902816%
113112	Jersey	0.140390281070
NJ113	Little Falls Township, New Jersey	0.0348320180%
NJ113 NJ114	Little Ferry Borough, New Jersey	0.0258966914%
NJ114 NJ115	Livingston Township, New Jersey	0.0484285793%
NJ116 NJ117	Lodi Borough, New Jersey	0.1078340351%
NJ117 NJ119	Long Branch City, New Jersey	0.5243184480%
NJ118	Lower Township, New Jersey	0.0710329159%
NJ119	Lumberton Township, New Jersey	0.0461973502%
NJ120	Lyndhurst Township, New Jersey	0.0645354727%
NJ121	Madison Borough, New Jersey	0.1424930674%



State ID	Qualifying Subdivision	Consolidated State Allocation
NJ122	Mahwah Township, New Jersey	0.0610985020%
NJ123	Manalapan Township, New Jersey	0.1318410608%
NJ124	Manchester Township, New Jersey	0.2136801182%
NJ125	Mantua Township, New Jersey	0.0853984170%
NJ126	Manville Borough, New Jersey	0.0574532358%
NJ127	Maple Shade Township, New Jersey	0.1058088976%
NJ128	Maplewood Township, New Jersey	0.0589307182%
NJ129	Marlboro Township, New Jersey	0.1588151495%
NJ130	Medford Township, New Jersey	0.1130775783%
NJ131	Mercer County, New Jersey	1.1117204895%
NJ131	Metuchen Borough, New Jersey	0.0339468322%
NJ132	Middle Township, New Jersey	0.0695160908%
NJ135	Middlesex Borough, New Jersey	0.0317606196%
NJ134 NJ135	Middlesex County, New Jersey	2.2387299770%
NJ136	Middletown Township, New Jersey	0.3292948041%
NJ137	Millburn Township, New Jersey	0.0627532842%
NJ138	Millstone Township, New Jersey	0.0066098909%
NJ130	Millville City, New Jersey	0.2397981412%
NJ140	Monmouth County, New Jersey	4.4617935668%
NJ140 NJ141	Monroe Township, Gloucester	0.2271632002%
1\1141	County, New Jersey	0.22/1052002/0
NJ142	Monroe Township, Middlesex County, New Jersey	0.1024216796%
NJ143	Montclair Township, New Jersey	0.5843666564%
NJ144	Montgomery Township, New	0.0805666350%
	Jersey	0.000200022070
NJ145	Montville Township, New Jersey	0.0902727303%
NJ146	Moorestown Township, New Jersey	0.1000871936%
NJ147	Morris County, New Jersey	2.3575766204%
NJ148	Morris Township, New Jersey	0.1125747053%
NJ149	Morristown, New Jersey	0.2369807115%
NJ150	Mount Laurel Township, New Jersey	0.1725831491%
NJ151	Mount Olive Township, New Jersey	0.1068809023%
NJ152	Neptune Township, New Jersey	0.2450351195%
NJ152	New Brunswick City, New Jersey	1.8327331194%
NJ154	New Milford Borough, New Jersey	0.0368443070%
NJ155	New Providence Borough, New Jersey	0.0258412178%
NJ156	Newark City, New Jersey	1.7760400546%
NJ157	North Arlington Borough, New Jersey	0.0408890956%



State ID	Qualifying Subdivision	Consolidated State Allocation
NJ158	North Bergen Township, New	0.1110635074%
	Jersey	
NJ159	North Brunswick Township, New	0.1217197343%
	Jersey	
NJ160	North Plainfield Borough, New	0.1454941742%
	Jersey	
NJ161	Nutley Township, New Jersey	0.0574061090%
NJ162	Oakland Borough, New Jersey	0.0335231134%
NJ163	Ocean City, New Jersey	0.1910428164%
NJ164	Ocean County, New Jersey	4.9497293624%
NJ165	Ocean Township, Monmouth	0.1387263032%
	County, New Jersey	
NJ166	Old Bridge Township, New Jersey	0.1263966779%
NJ167	Orange City Township, New	0.5609302630%
	Jersey	
NJ168	Palisades Park Borough, New	0.0366345109%
	Jersey	
NJ169	Paramus Borough, New Jersey	0.1129786355%
NJ170	Parsippany-Troy Hills Township,	0.2342890939%
	New Jersey	
NJ171	Passaic City, New Jersey	0.4984612868%
NJ172	Passaic County, New Jersey	2.1805505203%
NJ173	Paterson City, New Jersey	0.9805526614%
NJ174	Pemberton Township, New Jersey	0.1182059071%
NJ175	Pennsauken Township, New	0.3221185950%
	Jersey	
NJ176	Pennsville Township, New Jersey	0.0340920576%
NJ177	Pequannock Township, New	0.0769477223%
21170	Jersey	0.24267402560
NJ178	Perth Amboy City, New Jersey	0.3436749356%
NJ179	Phillipsburg Town, New Jersey	0.1544595119%
NJ180	Pine Hill Borough, New Jersey	0.0482528270%
NJ181	Piscataway Township, New Jersey	0.1067019613%
NJ182	Plainfield City, New Jersey	0.3012229667%
NJ183	Plainsboro Township, New Jersey	0.0503298743%
NJ184	Pleasantville City, New Jersey	0.1421175070%
NJ185	Point Pleasant Borough, New	0.1109970141%
NJ186	Jersey Dometon Lakas Darough Now	0.0290573727%
11,1180	Pompton Lakes Borough, New Jersey	0.029037372778
NJ187	Princeton, New Jersey	0.0503970240%
NJ187 NJ188	Rahway City, New Jersey	0.1444485698%
NJ189	Ramsey Borough, New Jersey	0.0402523452%
NJ189	Randolph Township, New Jersey	0.0853331898%
NJ190	Raritan Township, New Jersey	0.1071670391%
NJ191	Readington Township, New Jersey	0.0850076166%
NJ192 NJ193	Red Bank Borough, New Jersey	0.1420636747%
NJ193	Ridgefield Borough, New Jersey	0.0201153405%
	Magenera Borough, New Jersey	0.020113370370



State ID	Qualifying Subdivision	Consolidated State Allocation
NJ195	Ridgefield Park Village, New	0.0392827532%
	Jersey	
NJ196	Ridgewood Village, New Jersey	0.0849185213%
NJ197	Ringwood Borough, New Jersey	0.0309822545%
NJ198	River Edge Borough, New Jersey	0.0266057498%
NJ199	Robbinsville Township, New	0.0338593312%
	Jersey	
NJ200	Rockaway Township, New Jersey	0.1290497970%
NJ201	Roselle Borough, New Jersey	0.0912325687%
NJ202	Roselle Park Borough, New Jersey	0.0316673040%
NJ202	Roxbury Township, New Jersey	0.1057717120%
NJ203	Rutherford Borough, New Jersey	0.0459830524%
NJ204 NJ205	Saddle Brook Township, New	0.0390656888%
NJ203	A	0.0390030888%
NIOOC	Jersey	0.02440567250/
NJ206	Salem County, New Jersey	0.9344056735%
NJ207	Sayreville Borough, New Jersey	0.1477057086%
NJ208	Scotch Plains Township, New	0.0484433504%
	Jersey	
NJ209	Secaucus Town, New Jersey	0.0516659295%
NJ210	Somers Point City, New Jersey	0.0439926621%
NJ211	Somerset County, New Jersey	1.4647125488%
NJ212	Somerville Borough, New Jersey	0.0756287358%
NJ213	South Brunswick Township, New	0.1037777110%
	Jersey	
NJ214	South Orange Village Township,	0.0488891085%
	New Jersey	
NJ215	South Plainfield Borough, New	0.0899775902%
	Jersey	
NJ216	South River Borough, New Jersey	0.0421568288%
NJ217	Southampton Township, New	0.0127996268%
	Jersey	
NJ218	Sparta Township, New Jersey	0.1069549921%
NJ219	Springfield Township, Union	0.0573437423%
	County, New Jersey	01007010712070
NJ220	Stafford Township, New Jersey	0.2155115906%
NJ221	Summit City, New Jersey	0.5428090174%
NJ2221	Sussex County, New Jersey	1.2735318221%
NJ223	Teaneck Township, New Jersey	0.1723477966%
NJ224	Tenafly Borough, New Jersey	0.0450713724%
NJ224 NJ225	Tinton Falls Borough, New Jersey	0.0881640307%
NJ225 NJ226	Toms River Township, New	
NJ220	1	0.5620940829%
N11007	Jersey Totowa Porough New Jersey	0 02125150620/
NJ227	Totowa Borough, New Jersey	0.0342545863%
NJ228	Trenton City, New Jersey	1.9352906929%
NJ229	Union City, New Jersey	0.9841875644%
NJ230	Union County, New Jersey	1.7400474523%
NJ231	Union Township, Union County,	0.2247240506%
212222	New Jersey	0.01=0000==000
NJ232	Upper Township, New Jersey	0.0173930552%



State ID	Qualifying Subdivision	Consolidated State Allocation
NJ233	Vernon Township, New Jersey	0.0783616187%
NJ234	Verona Township, New Jersey	0.0234318917%
NJ235	Vineland City, New Jersey	0.5000169856%
NJ236	Voorhees Township, New Jersey	0.1406021825%
NJ237	Waldwick Borough, New Jersey	0.0421770394%
NJ238	Wall Township, New Jersey	0.1650847899%
NJ239	Wallington Borough, New Jersey	0.0235956865%
NJ240	Wanaque Borough, New Jersey	0.0311245257%
NJ241	Wantage Township, New Jersey	0.0091403397%
NJ242	Warren County, New Jersey	1.0382472049%
NJ243	Warren Township, New Jersey	0.0736326246%
NJ244	Washington Township, Gloucester County, New Jersey	0.2470375143%
NJ245	Washington Township, Morris County, New Jersey	0.0524274135%
NJ246	Waterford Township, New Jersey	0.0648566849%
NJ247	Wayne Township, New Jersey	0.1724444886%
NJ248	Weehawken Township, New Jersey	0.0282451513%
NJ249	West Caldwell Township, New Jersey	0.0246748189%
NJ250	West Deptford Township, New Jersey	0.1402059895%
NJ251	West Milford Township, New Jersey	0.0644752630%
NJ252	West New York Town, New Jersey	0.6157331463%
NJ253	West Orange Township, New Jersey	0.1051193933%
NJ254	West Windsor Township, New Jersey	0.0458605228%
NJ255	Westfield Town, New Jersey	0.0887745684%
NJ256	Westwood Borough, New Jersey	0.0348328152%
NJ257	Willingboro Township, New Jersey	0.2091808026%
NJ258	Winslow Township, New Jersey	0.1817978600%
NJ259	Woodbridge Township, New Jersey	0.3688029685%
NJ260	Woodland Park Borough, New Jersey	0.0292498655%
NJ261	Woolwich Township, New Jersey	0.0599291958%
NJ262	Wyckoff Township, New Jersey	0.0296665036%

State ID	Qualifying Subdivision	Consolidated State Allocation
NM1	Alamogordo City, New Mexico	0.9683526415%
NM2	Albuquerque City, New Mexico	22.7540246633%
NM3	Artesia City, New Mexico	0.000000000%
NM4	Bernalillo County, New Mexico	18.6169292699%
NM5	Bernalillo Town, New Mexico	0.2863480762%
NM6	Carlsbad City, New Mexico	0.000000000%
NM7	Catron County, New Mexico	0.1129940051%
NM8	Chaves County, New Mexico	2.5358877708%
NM9	Cibola County, New Mexico	0.7723148257%
NM10	Clovis City, New Mexico	0.000000000%
NM11	Colfax County, New Mexico	0.7448541610%
NM12	Curry County, New Mexico	1.4056466248%
NM13	De Baca County, New Mexico	0.0650725663%
NM14	Deming City, New Mexico	0.2484870948%
NM11 NM15	Dona Ana County, New	0.24040/0940/0
111111	Mexico	4.1009817203%
NM16	Eddy County, New Mexico	2.5979985848%
NM10 NM17	Española City, New Mexico	1.0869232439%
NM17 NM18		
NM18 NM19	Farmington City, New Mexico	1.4120396740%
NM19 NM20	Gallup City, New Mexico	0.7722895935%
	Grant County, New Mexico	1.8057321396%
NM21	Guadalupe County, New	
	Mexico	0.1869187026%
NM22	Harding County, New Mexico	0.0102668257%
NM23	Hidalgo County, New Mexico	0.1965507765%
NM24	Hobbs City, New Mexico	0.5477699843%
NM25	Las Cruces City, New Mexico	2.7789710876%
NM26	Las Vegas City, New Mexico	0.9509305850%
NM27	Lea County, New Mexico	1.3193643533%
NM28	Lincoln County, New Mexico	1.2208675842%
NM29	Los Alamos County, New	
	Mexico	0.5915454490%
NM30	Los Lunas Village, New	
	Mexico	1.0566950725%
NM31	Lovington City, New Mexico	0.1729179347%
NM32	Luna County, New Mexico	0.5889582326%
NM33	McKinley County, New	
	Mexico	1.0214669791%
NM34	Mora County, New Mexico	0.1903934157%
NM35	Otero County, New Mexico	1.6062640137%
NM36	Portales City, New Mexico	0.2248670805%
NM37	Quay County, New Mexico	0.4733520608%
NM38	Rio Arriba County, New	0.175552000070
111120	Mexico	3.5113726662%
NM39	Rio Rancho City, New Mexico	2.3456255907%
111137	The Ranche City, New MEXICO	2.343023390770



State ID	Qualifying Subdivision	Consolidated State Allocation
NM40	Roosevelt County, New Mexico	0.3148139409%
NM41	Roswell City, New Mexico	0.000000000%
NM42	San Juan County, New Mexico	2.4064498445%
NM43	San Miguel County, New	
	Mexico	0.7151901194%
NM44	Sandoval County, New Mexico	1.9253935060%
NM45	Santa Fe City, New Mexico	4.5408953413%
NM46	Santa Fe County, New Mexico	3.5143193357%
NM47	Sierra County, New Mexico	1.0308488455%
NM48	Socorro County, New Mexico	0.7363065077%
NM49	Sunland Park City, New	
	Mexico	0.2012417097%
NM50	Taos County, New Mexico	1.7429125688%
NM51	Torrance County, New Mexico	0.7071523256%
NM52	Union County, New Mexico	0.1108929666%
NM53	Valencia County, New Mexico	2.7716079380%



NY1	Albany City, New York	
NY2	Albany County, New York	
NY3	Allegany County, New York	
NY4	Broome County, New York	
NY5	Buffalo City, New York	
NY6	Cattaraugus County, New York	
NY7	Cayuga County, New York	
NY8	Chautauqua County, New York	
NY9	Chemung County, New York	
NY10	Chenango County, New York	
NY11	Clinton County, New York	
NY12	Columbia County, New York	
NY13	Cortland County, New York	
NY14	Delaware County, New York	
NY15	Dutchess County, New York	
NY16	Erie County, New York	
NY17	Essex County, New York	
NY18	Franklin County, New York	
NY19	Fulton County, New York	
NY20	Genesee County, New York	
NY21	Greene County, New York	
NY22	Hamilton County, New York	Allocations in New York
NY23	Herkimer County, New York	will be made in
NY24	Jefferson County, New York	accordance with the New
NY25	Lewis County, New York	York Agreement.
NY26	Livingston County, New York	i ork regreement.
NY27	Madison County, New York	
NY28	Monroe County, New York	
NY29	Montgomery County, New York	
NY30	Nassau County, New York	
NY31	New York City, New York	
NY32	Niagara County, New York	
NY33	Oneida County, New York	
NY34	Onondaga County, New York	
NY35	Ontario County, New York	
NY36	Orange County, New York	
NY37	Orleans County, New York	
NY38	Oswego County, New York	
NY39	Otsego County, New York	
NY40	Putnam County, New York	
NY41	Rensselaer County, New York	
NY42	Rochester City, New York	
NY43	Rockland County, New York	
NY44	Saratoga County, New York	
NY45	Schenectady County, New York	
NY46	Schoharie County, New York	
NY47	Schuyler County, New York	

NY48	Seneca County, New York	
NY49	St Lawrence County, New York	
NY50	Steuben County, New York	
NY51	Suffolk County, New York	
NY52	Sullivan County, New York	
NY53	Syracuse City, New York	
NY54	Tioga County, New York	
NY55	Tompkins County, New York	
NY56	Ulster County, New York	
NY57	Warren County, New York	
NY58	Washington County, New York	
NY59	Wayne County, New York	
NY60	Westchester County, New York	
NY61	Wyoming County, New York	
NY62	Yates County, New York	
NY63	Yonkers City, New York	
NY64	Geneva City, New York	Allocations in New York
NY65	Herkimer Village, New York	will be made in
NY66	Lackawanna City, New York	accordance with the New
NY67	Rome City, New York	York Agreement.
NY68	Utica City, New York	
NY69	Plattsburgh City, New York	
NY70	Saratoga Springs City, New York	
NY71	Schenectady City, New York	
NY72	Troy City, New York	
NY73	Amherst Town, New York	
NY74	Amsterdam City, New York	
NY75	Auburn City, New York	
NY76	Cheektowaga Town, New York	
NY77	Ithaca City, New York	
NY78	Lancaster Town, New York	
NY79	Mount Vernon City, New York	
NY80	Ogdensburg City, New York	
NY81	Poughkeepsie City, New York	
NY82	Tonawanda Town, New York	
	,	

NC1	Alamance County, North Carolina	1.3780289676%
NC2	Alexander County, North Carolina	0.5100078796%
NC3	Alleghany County, North Carolina	0.1490905989%
NC4	Anson County, North Carolina	0.1821929604%
NC5	Ashe County, North Carolina	0.3386391883%
NC6	Asheville City, North Carolina	0.2358147243%
NC7	Avery County, North Carolina	0.2659967669%
NC8	Beaufort County, North Carolina	0.4778884349%
NC9	Bertie County, North Carolina	0.1394685751%
NC10	Bladen County, North Carolina	0.4292178095%
NC11	Brunswick County, North Carolina	2.1132385076%
NC12	Buncombe County, North Carolina	2.5115878573%
NC13	Burke County, North Carolina	2.0901968270%
NC14	Cabarrus County, North Carolina	1.6695734466%
NC15	Caldwell County, North Carolina	1.2763011462%
NC16	Canden County, North Carolina	0.0730364004%
NC17	Canton Town, North Carolina	0.0114538232%
	,	
NC18	Carteret County, North Carolina	1.1284655939%
NC19	Cary Town, North Carolina	0.1441516454%
NC20	Caswell County, North Carolina	0.1729202375%
NC21	Catawba County, North Carolina	2.0726952227%
NC22	Charlotte City, North Carolina	1.2474838144%
NC23	Chatham County, North Carolina	0.4498143831%
NC24	Cherokee County, North Carolina	0.7827591529%
NC25	Chowan County, North Carolina	0.1137055961%
NC26	Clay County, North Carolina	0.2244299489%
NC27	Cleveland County, North Carolina	1.1199280277%
NC28	Columbus County, North Carolina	1.2209369390%
NC29	Concord City, North Carolina	0.2274558703%
NC30	Craven County, North Carolina	1.3368601902%
NC31	Cumberland County, North	2.6372996596%
	Carolina	
NC32	Currituck County, North Carolina	0.1867785513%
NC33	Dare County, North Carolina	0.5331267313%
NC34	Davidson County, North Carolina	1.9402695304%
NC35	Davie County, North Carolina	0.5131475269%
NC36	Duplin County, North Carolina	0.3827851474%
NC37	Durham City, North Carolina	0.3804050267%
NC38	Durham County, North Carolina	1.7979943624%
NC39	Edgecombe County, North	0.4171019390%
	Carolina	
NC40	Fayetteville City, North Carolina	0.3097690552%
NC41	Forsyth County, North Carolina	3.0684508095%
NC42	Franklin County, North Carolina	0.5005036433%
NC42 NC43	Gaston County, North Carolina	3.0981738869%
NC43 NC44	Gastonia City, North Carolina Gastonia City, North Carolina	0.2577638238%
NC44 NC45	Gates County, North Carolina	0.0795675166%
NC45 NC46	•	0.1834845617%
	Graham County, North Carolina Granville County, North Carolina	
NC47	Granville County, North Carolina	0.5901034093%
NC48	Greene County, North Carolina	0.1232748186%
NC49	Greensboro City, North Carolina	0.5273916964%



NC50	Greenville City, North Carolina	0.1626564747%
NC51	Guilford County, North Carolina	3.3750152311%
NC52	Halifax County, North Carolina	0.4531611740%
NC53	Harnett County, North Carolina	0.9889807722%
NC54	Haywood County, North Carolina	0.8033151101%
NC55	Henderson City, North Carolina	0.0322534788%
NC56	Henderson County, North Carolina	1.3815950870%
NC57	Hertford County, North Carolina	0.2068430501%
NC58	Hickory City, North Carolina	0.0948758357%
NC59	High Point City, North Carolina	0.2064287629%
NC60	Hoke County, North Carolina	0.3324858046%
NC61	Hyde County, North Carolina	0.0272373541%
NC62	Iredell County, North Carolina	2.1159313745%
NC63	Jackson County, North Carolina	0.5077577313%
NC64	Jacksonville City, North Carolina	0.0950098698%
NC65	Johnston County, North Carolina	1.2508874682%
NC66	Jones County, North Carolina	0.0879669870%
NC67	Lee County, North Carolina	0.6531156836%
NC68	Lenoir County, North Carolina	0.6042825926%
NC69	Lincoln County, North Carolina	0.9268336271%
NC70	Macon County, North Carolina	0.2377764961%
NC71	Madison County, North Carolina	0.2328822206%
NC72	Martin County, North Carolina	0.5875445765%
NC72 NC73	McDowell County, North Carolina	0.4667676661%
NC74	Mechenburg County, North	5.0383012599%
NC/4	Carolina	5.058501259976
NC75		0.3093141516%
NC75 NC76	Mitchell County, North Carolina	0.2260505430%
INC/0	Montgomery County, North Carolina	0.220030343076
NC77		0.9717391128%
NC77 NC78	Moore County, North Carolina	0.8456536396%
NC78 NC79	Nash County, North Carolina	
NC/9	New Hanover County, North	2.8972648920%
NC80	Carolina Northermotor Country North	0.1209962389%
NC80	Northampton County, North	0.1209962389%
NC01	Carolina	1 (140012(170/
NC81	Onslow County, North Carolina	1.6440013647%
NC82	Orange County, North Carolina	1.0558394190%
NC83	Pamlico County, North Carolina	0.1199361510%
NC84	Pasquotank County, North	0.3748162108%
	Carolina	0.50554000100/
NC85	Pender County, North Carolina	0.5857493319%
NC86	Perquimans County, North	0.1118331803%
	Carolina	
NC87	Person County, North Carolina	0.4030242967%
NC88	Pitt County, North Carolina	1.3690080664%
NC89	Polk County, North Carolina	0.2661429860%
NC90	Raleigh City, North Carolina	0.5667246127%
NC91	Randolph County, North Carolina	1.5254339862%
NC92	Richmond County, North Carolina	0.7491328400%
NC93	Robeson County, North Carolina	1.3597353436%



NC94	Rockingham County, North	1.3653688375%
	Carolina	
NC95	Rowan County, North Carolina	2.3352192879%
NC96	Rutherford County, North	0.9289416180%
	Carolina	
NC97	Sampson County, North Carolina	0.6195137405%
NC98	Scotland County, North Carolina	0.4491482742%
NC99	Stanly County, North Carolina	0.7249742086%
NC100	Stokes County, North Carolina	0.6239531124%
NC101	Surry County, North Carolina	1.4108267061%
NC102	Swain County, North Carolina	0.2811629286%
NC103	Transylvania County, North	0.4975955095%
	Carolina	
NC104	Tyrrell County, North Carolina	0.0414409072%
NC105	Union County, North Carolina	1.4667026799%
NC106	Vance County, North Carolina	0.5362582553%
NC107	Wake County, North Carolina	4.9024556672%
NC108	Warren County, North Carolina	0.1063905835%
NC109	Washington County, North	0.0747707205%
	Carolina	
NC110	Watauga County, North Carolina	0.4696757999%
NC111	Wayne County, North Carolina	0.9706993331%
NC112	Wilkes County, North Carolina	1.9971771606%
NC113	Wilmington City, North Carolina	0.1194974940%
NC114	Wilson County, North Carolina	0.6464708415%
NC115	Winston-Salem City, North	0.4944599238%
	Carolina	
NC116	Yadkin County, North Carolina	0.5621471451%
NC117	Yancey County, North Carolina	0.3821149769%

ND1	Adams County, North Dakota	0.3266859369%
ND2	Barnes County, North Dakota	1.1596409120%
ND3	Benson County, North Dakota	0.8243618844%
ND4	Billings County, North Dakota	0.0531198558%
ND5	Bismarck City, North Dakota	7.8720018475%
ND6	Bottineau County, North Dakota	0.6564106964%
ND7	Bowman County, North Dakota	0.3537618912%
ND8	Burke County, North Dakota	0.1340272238%
ND9	Burleigh County, North Dakota	5.9258321732%
ND10	Cass County, North Dakota	9.2593207065%
ND11	Cavalier County, North Dakota	0.4775832577%
ND12	Devils Lake City, North Dakota	0.3622623619%
ND13	Dickey County, North Dakota	0.6064663883%
ND14	Dickinson City, North Dakota	1.0573324109%
ND15	Divide County, North Dakota	0.1925705034%
ND16	Dunn County, North Dakota	0.5017615248%
ND17	Eddy County, North Dakota	0.2227970127%
ND18	Emmons County, North Dakota	0.7218887252%
ND19	Fargo City, North Dakota	12.8639966005%
ND20	Foster County, North Dakota	0.3938546507%
ND20 ND21	Golden Valley County, North	0.2278631874%
IND21	Dakota	0.22/80318/4/6
ND22	Grand Forks City, North Dakota	7.1999971538%
	•	
ND23	Grand Forks County, North	5.4639296523%
	Dakota Creat County, North Dalacta	0 2002(2(8180/
ND24	Grant County, North Dakota	0.2093626818% 0.2073426807%
ND25	Griggs County, North Dakota	
ND26	Hettinger County, North Dakota	0.2096684753%
ND27	Jamestown City, North Dakota	0.7024664288%
ND28	Kidder County, North Dakota	0.3074782839%
ND29	La Moure County, North Dakota	0.3036088203%
ND30	Lisbon City, North Dakota	0.1372424658%
ND31	Logan County, North Dakota	0.1641331799%
ND32	Mandan City, North Dakota	1.1262932510%
ND33	McHenry County, North Dakota	0.3973374621%
ND34	McIntosh County, North Dakota	0.2870077627%
ND35	McKenzie County, North Dakota	1.2312553926%
ND36	McLean County, North Dakota	1.1384661837%
ND37	Mercer County, North Dakota	1.1241071216%
ND38	Minot City, North Dakota	2.8909627339%
ND39	Morton County, North Dakota	2.6703636118%
ND40	Mountrail County, North Dakota	1.1142893867%
ND41	Nelson County, North Dakota	0.4740975060%
ND42	Oliver County, North Dakota	0.2228234756%
ND43	Pembina County, North Dakota	1.2530005434%
ND44	Pierce County, North Dakota	0.7284574044%
ND45	Ramsey County, North Dakota	1.2734343106%
ND46	Ransom County, North Dakota	0.6183673413%
ND47	Renville County, North Dakota	0.2860845016%
ND48	Richland County, North Dakota	2.4309493698%
ND49	Rolette County, North Dakota	1.8198034592%
		1.01/000 10/2/0



ND50	Sargent County, North Dakota	0.5773674924%
ND51	Sheridan County, North Dakota	0.0895886685%
ND52	Sioux County, North Dakota	0.6666209643%
ND53	Slope County, North Dakota	0.0470907257%
ND54	Stark County, North Dakota	3.3526741338%
ND55	Steele County, North Dakota	0.2434939387%
ND56	Stutsman County, North Dakota	1.9758860377%
ND57	Towner County, North Dakota	0.1807489391%
ND58	Traill County, North Dakota	1.0587643476%
ND59	Walsh County, North Dakota	2.0521094729%
ND60	Ward County, North Dakota	3.4849842097%
ND61	Wells County, North Dakota	0.4346604383%
ND62	West Fargo City, North Dakota	1.8417059171%
ND63	Williams County, North Dakota	2.3067369406%
ND64	Williston City, North Dakota	1.5016973817%



OH1	Aberdeen Village, Ohio	0.0087437716%
OH2	Ada Village, Ohio	0.0077636351%
OH3	Adams County, Ohio	0.3473544585%
OH4	Adams Township, Champaign	0.0001374611%
0111	County, Ohio	0.000127 101170
OH5	Adams Township, Clinton County,	0.0003122525%
0115	Ohio	0.000312232378
0116		0.00167210270/
OH6	Adams Township, Darke County,	0.0016731027%
0115	Ohio	0.00000115000/
OH7	Adams Township, Monroe	0.0000311703%
	County, Ohio	
OH8	Adams Township, Muskingum	0.0001003092%
	County, Ohio	
OH9	Adams Township, Seneca County,	0.0003810303%
	Ohio	
OH10	Adams Township, Washington	0.0001169753%
	County, Ohio	
OH11	Adamsville Village, Ohio	0.0000910884%
OH12	Addyston Village, Ohio	0.0025217854%
OH13	Adelphi Village, Ohio	0.0020068066%
OH14	Adena Village, Ohio	0.0003568983%
OH15	Aid Township, Ohio	0.0003303244%
OH16	Akron City, Ohio	0.8812077621%
OH17	Albany Village, Ohio	0.0019488925%
OH18	Alexander Township, Ohio	0.0001250626%
OH19	Alexandria Village, Ohio	0.0005560173%
OH19 OH20	•	0.0005166462%
	Alger Village, Ohio	
OH21	Allen County, Ohio	0.4092999560%
OH22	Allen Township, Darke County,	0.0006643202%
01100	Ohio	0.0005002200/
OH23	Allen Township, Hancock County,	0.0005903230%
	Ohio	
OH24	Allen Township, Ottawa County,	0.0005976710%
	Ohio	
OH25	Allen Township, Union County,	0.0028518922%
	Ohio	
OH26	Alliance City, Ohio	0.0889490116%
OH27	Amanda Township, Fairfield	0.0018577114%
	County, Ohio	
OH28	Amanda Township, Hancock	0.0001616361%
	County, Ohio	
OH29	Amanda Village, Ohio	0.0005782400%
OH30	Amberley Village, Ohio	0.0192140009%
OH31	Amboy Township, Ohio	0.0017244001%
OH32	Amelia Village, Ohio	0.0138770427%
OH32 OH33	American Township, Ohio	0.0193901533%
OH34	Ames Township, Ohio	0.0004272973%
OH34 OH35	Amesville Village, Ohio	0.0000427297378
		0.0344767089%
OH36	Amherst City, Ohio	
OH37	Amherst Township, Ohio	0.0134400730%
OH38	Amsterdam Village, Ohio	0.0003984552%



OH39	Anderson Township, Ohio	0.0760877775%
OH40	Andover Township, Ohio	0.0010566751%
OH41	Andover Village, Ohio	0.0040505880%
OH42	Anna Village, Ohio	0.0028751504%
OH43	Ansonia Village, Ohio	0.0014885693%
OH44	Antioch Village, Ohio	0.0000311703%
OH45	Antwerp Village, Ohio	0.0009282725%
OH46	Apple Creek Village, Ohio	0.0004832518%
OH47	Aquilla Village, Ohio	0.0000095709%
OH48	Arcadia Village, Ohio	0.0000210830%
OH49	Arcanum Village, Ohio	0.0034200188%
OH50	Archbold Village, Ohio	0.0168893369%
OH51	Arlington Heights Village, Ohio	0.0024048815%
OH52	Arlington Village, Ohio	0.0017280808%
OH52 OH53	Ashland City, Ohio	0.0677959091%
OH54	Ashland County, Ohio	0.2064379332%
OH55	Ashley Village, Ohio	0.0012125812%
OH56	Ashtabula City, Ohio	0.0931048204%
OH57	Ashtabula County, Ohio	0.7429130666%
OH58	Ashtabula Township, Ohio	0.0174821031%
OH59	Ashville Village, Ohio	0.0024582550%
OH60	Athalia Village, Ohio	0.0000173855%
OH61	Athens City, Ohio	0.0700871751%
OH62	Athens County, Ohio	0.4584170235%
OH63	Athens Township, Athens County,	0.0025846274%
011(4	Ohio	0.00021400020/
OH64	Athens Township, Harrison	0.0003148983%
011/7	County, Ohio	0.000 = 0.01.11.00/
OH65	Attica Village, Ohio	0.0007921419%
OH66	Atwater Township, Ohio	0.0004753019%
OH67	Auburn Township, Crawford	0.0007613308%
	County, Ohio	
OH68	Auburn Township, Geauga	0.0067953249%
	County, Ohio	
OH69	Auburn Township, Tuscarawas	0.0000098536%
	County, Ohio	
OH70	Auglaize County, Ohio	0.1648586210%
OH71	Auglaize Township, Allen County,	0.0010226874%
	Ohio	
OH72	Auglaize Township, Paulding	0.0000730923%
	County, Ohio	
OH73	Augusta Township, Ohio	0.0004684152%
OH74	Aurelius Township, Ohio	0.0000083554%
OH75	Aurora City, Ohio	0.0294524674%
OH76	Austinburg Township, Ohio	0.0004813742%
OH77	Austintown Township, Ohio	0.0890063352%
OH78	Avon City, Ohio	0.0729757005%
OH79	Avon Lake City, Ohio	0.0663140992%
OH80	Bailey Lakes Village, Ohio	0.0000813388%
OH81	Bainbridge Township, Ohio	0.0406379571%
OH82	Bainbridge Village, Ohio	0.0022724133%



OH83	Bairdstown Village, Ohio	0.0000612234%
OH84	Ballville Township, Ohio	0.0021521086%
OH85	Baltic Village, Ohio	0.0009410120%
OH86	Baltimore Village, Ohio	0.0031532207%
OH87	Barberton City, Ohio	0.1164193916%
OH88	Barlow Township, Ohio	0.0003258598%
OH89	Barnesville Village, Ohio	0.0106861443%
OH90	Barnhill Village, Ohio	0.0006601909%
OH91	Bartlow Township, Ohio	0.0001082864%
OH92	Batavia Township, Ohio	0.0000517157%
OH93	Batavia Village, Ohio	0.0047750818%
OH94	Batesville Village, Ohio	0.0000517432%
ОН95	Bath Township, Allen County,	0.0088564730%
	Ohio	
ОН96	Bath Township, Greene County,	0.0001754181%
01190	Ohio	
ОН97	Bath Township, Summit County,	0.0489522386%
011) (	Ohio	01010/022000/0
OH98	Baughman Township, Ohio	0.0001353105%
OH99	Bay Township, Ohio	0.0000549583%
OH100	Bay View Village, Ohio	0.0012986334%
OH101	Bay Village City, Ohio	0.0295102794%
OH102	Bazetta Township, Ohio	0.0331455317%
OH102 OH103	Beach City Village, Ohio	0.0006531299%
OH103 OH104	Beachwood City, Ohio	0.0573216138%
OH104 OH105	Beallsville Village, Ohio	0.0001580913%
OH105 OH106	Bearfield Township, Ohio	0.0005486478%
OH100 OH107	Beaver Township, Mahoning	0.0148139167%
011107	County, Ohio	0.014013910770
OH108	Beaver Township, Pike County,	0.0003380168%
011108	Ohio	0.000558010870
OH109	Beaver Village, Ohio	0.0001859093%
OH109 OH110	Beaver vinage, Onio Beavercreek City, Ohio	0.0843658046%
OH110 OH111	Beavercreek City, Onio Beavercreek Township, Ohio	0.1348759090%
	A 1	
OH112	Beaverdam Village, Ohio	0.0000749971%
OH113	Bedford City, Ohio	0.0429793572%
OH114	Bedford Heights City, Ohio	0.0386687782%
OH115	Bedford Township, Ohio	0.0000306151%
OH116	Bellaire Village, Ohio	0.0010264323%
OH117	Bellbrook City, Ohio	0.0237949542%
OH118	Belle Center Village, Ohio	0.0005231767%
OH119	Belle Valley Village, Ohio	0.0001073626%
OH120	Bellefontaine City, Ohio	0.0729400123%
OH121	Bellevue City, Ohio	0.0299834456%
OH122	Bellville Village, Ohio	0.0011239941%
OH123	Belmont County, Ohio	0.4904799617%
OH124	Belmont Village, Ohio	0.0011248573%
OH125	Belmore Village, Ohio	0.0002483511%
OH126	Beloit Village, Ohio	0.0037587550%
OH127	Belpre City, Ohio	0.0099429019%
OH128	Belpre Township, Ohio	0.0009358025%



OH129	Bennington Township, Licking	0.0005560173%
	County, Ohio	
OH130	Bennington Township, Morrow	0.0001476031%
011101	County, Ohio	0.001000000.00/
OH131	Bentleyville Village, Ohio	0.0019992236%
OH132	Benton Ridge Village, Ohio	0.0000914068%
OH133	Benton Township, Hocking	0.0001089904%
	County, Ohio	
OH134	Benton Township, Ottawa County,	0.0007968947%
011125	Ohio Dia Tanàna dia Mandrida	0.00024051200/
OH135	Benton Township, Paulding	0.0002485139%
01110 (	County, Ohio	0.000000000000
OH136	Benton Township, Pike County,	0.0003718185%
	Ohio	
OH137	Berea City, Ohio	0.0293403849%
OH138	Bergholz Village, Ohio	0.0002390731%
OH139	Berkey Village, Ohio	0.0003639406%
OH140	Berkshire Township, Ohio	0.0000742397%
OH141	Berlin Heights Village, Ohio	0.0009142379%
OH142	Berlin Township, Delaware	0.0000164977%
	County, Ohio	
OH143	Berlin Township, Erie County,	0.0001350579%
	Ohio	
OH144	Berlin Township, Holmes County,	0.0000814306%
	Ohio	
OH145	Berlin Township, Mahoning	0.0014985886%
	County, Ohio	
OH146	Bern Township, Ohio	0.0001354845%
OH147	Berne Township, Ohio	0.0001629571%
OH148	Bethel Township, Clark County,	0.0138134025%
	Ohio	
OH149	Bethel Township, Monroe County,	0.0000498724%
	Ohio	
OH150	Bethel Village, Ohio	0.0057576798%
OH151	Bethesda Village, Ohio	0.0006889751%
OH152	Bethlehem Township, Coshocton	0.0000765378%
	County, Ohio	
OH153	Bethlehem Township, Stark	0.0015140738%
	County, Ohio	
OH154	Bettsville Village, Ohio	0.0009525757%
OH155	Beverly Village, Ohio	0.0019551589%
OH156	Bexley City, Ohio	0.0458668476%
OH157	Big Island Township, Ohio	0.0005578783%
OH158	Black Creek Township, Ohio	0.0001534027%
OH159	Blakeslee Village, Ohio	0.0000628635%
OH160	Blanchard Township, Hancock	0.0001475808%
	County, Ohio	
OH161	Blanchard Township, Putnam	0.0006457128%
	County, Ohio	
OH162	Blanchester Village, Ohio	0.0114641267%
OH163	Blendon Township, Ohio	0.0282639366%
	-	



OH164	Bloom Township, Fairfield	0.0118551321%
	County, Ohio	
OH165	Bloom Township, Morgan County,	0.0001713719%
	Ohio	• • • • • • • • • • • • • • • • • • •
OH166	Bloom Township, Scioto County,	0.0000852977%
011177	Ohio Dia Tanàna Gao	0.0000000000000000000000000000000000000
OH167	Bloom Township, Seneca County,	0.0009926842%
0111(0	Ohio	0.0005(0077700)
OH168	Bloomdale Village, Ohio	0.0005693772%
OH169	Bloomfield Township, Jackson	0.0013260530%
011170	County, Ohio	0.0000007540/
OH170	Bloomfield Township, Logan	0.0000099754%
011171	County, Ohio	0.0000000000000
OH171	Bloomingburg Village, Ohio	0.0002078369%
OH172	Bloomingdale Village, Ohio	0.0002231349%
OH173	Bloominggrove Township, Ohio	0.0001784118%
OH174	Bloomville Village, Ohio	0.0004411930%
OH175	Blue Ash City, Ohio	0.0851895858%
OH176	Blue Creek Township, Ohio	0.0000767469%
OH177	Blue Rock Township, Ohio	0.0001103402%
OH178	Bluffton Village, Ohio	0.0052836661%
OH179	Boardman Township, Ohio	0.1408673271%
OH180	Bokescreek Township, Ohio	0.0013367015%
OH181	Bolivar Village, Ohio	0.0004434118%
OH182	Boston Heights Village, Ohio	0.0077201699%
OH183	Boston Township, Ohio	0.0003662503%
OH184	Botkins Village, Ohio	0.0019522626%
OH185	Bowerston Village, Ohio	0.0000572542%
OH186	Bowersville Village, Ohio	0.0000916319%
OH187	Bowling Green City, Ohio	0.0752741164%
OH188	Bowling Green Township, Ohio	0.0000370678%
OH189	Braceville Township, Ohio	0.0037680877%
OH190	Bradford Village, Ohio	0.0028661348%
OH191	Bradner Village, Ohio	0.0009183503%
OH192	Brady Lake Village, Ohio	0.0002559318%
OH193	Brady Township, Ohio	0.0005029083%
OH194	Bratenahl Village, Ohio	0.0051323943%
OH195	Bratton Township, Ohio	0.0000790580%
OH196	Brecksville City, Ohio	0.0241013127%
OH197	Bremen Village, Ohio	0.0006844200%
OH198	Brewster Village, Ohio	0.0058880648%
OH199	Brice Village, Ohio	0.0005574892%
OH200	Bridgeport Village, Ohio	0.0050477971%
OH201	Bridgewater Township, Ohio	0.0004164709%
OH202	Brighton Township, Ohio	0.0000194784%
OH203	Brimfield Township, Ohio	0.0111960000%
OH204	Bristol Township, Morgan County,	0.0001285289%
	Ohio	
OH205	Bristol Township, Trumbull	0.0252513027%
	County, Ohio	
OH206	Broadview Heights City, Ohio	0.0226789401%



OH207	Bronson Township, Ohio	0.0009334281%
OH208	Brook Park City, Ohio	0.0389572037%
OH209	Brookfield Township, Noble	0.0000517432%
	County, Ohio	
OH210	Brookfield Township, Trumbull	0.0346459468%
	County, Ohio	
OH211	Brooklyn City, Ohio	0.0212407634%
OH212	Brooklyn Heights Village, Ohio	0.0100909430%
OH213	Brookside Village, Ohio	0.0001124857%
OH214	Brookville City, Ohio	0.0216648650%
OH215	Broughton Village, Ohio	0.0000073092%
OH216	Brown County, Ohio	0.4653422837%
OH217	Brown Township, Carroll County,	0.0009477238%
	Ohio	
OH218	Brown Township, Darke County,	0.0007873425%
011210	Ohio	01000707512070
OH219	Brown Township, Delaware	0.0000082489%
01121)	County, Ohio	0.000000210970
OH220	Brown Township, Franklin	0.0003894787%
011220	County, Ohio	0.000505170770
OH221	Brown Township, Knox County,	0.0039027192%
011221	Ohio	0.003702717270
OH222	Brown Township, Miami County,	0.0006132702%
011222	Ohio	0.000013270270
011222		0.00012156620/
OH223	Brown Township, Paulding	0.0001315662%
011224	County, Ohio	0.00002001250/
OH224	Brown Township, Vinton County,	0.0000390135%
011005	Ohio	0 110741200(0/
OH225	Brunswick City, Ohio	0.1197413086%
OH226	Brunswick Hills Township, Ohio	0.0200631640%
OH227	Brush Creek Township, Jefferson	0.0001275057%
011000	County, Ohio	0.00110005000/
OH228	Brush Creek Township, Scioto	0.0011088700%
	County, Ohio	
OH229	Brushcreek Township, Ohio	0.0059850824%
OH230	Bryan City, Ohio	0.0285400457%
OH231	Buchtel Village, Ohio	0.0001849243%
OH232	Buckeye Lake Village, Ohio	0.0040562680%
OH233	Buckland Village, Ohio	0.0001068314%
OH234	Bucks Township, Ohio	0.0002857543%
OH235	Bucyrus City, Ohio	0.0467130847%
OH236	Bucyrus Township, Ohio	0.0002175231%
OH237	Buffalo Township, Ohio	0.0000689910%
OH238	Burbank Village, Ohio	0.0001559017%
OH239	Burgoon Village, Ohio	0.0001532454%
OH240	Burkettsville Village, Ohio	0.0000203512%
OH241	Burlington Township, Ohio	0.0012973736%
OH242	Burton Township, Ohio	0.0022682986%
OH243	Burton Village, Ohio	0.0036177927%
OH244	Butler County, Ohio	2.6887406714%



OH245	Butler Township, Columbiana	0.0017704304%
	County, Ohio	
OH246	Butler Township, Darke County,	0.0006643202%
	Ohio	
OH247	Butler Township, Mercer County,	0.0021025197%
	Ohio	
OH248	Butler Township, Montgomery	0.0308007959%
	County, Ohio	
OH249	Butler Township, Richland	0.0003925059%
	County, Ohio	
OH250	Butler Village, Ohio	0.0004817118%
OH251	Butlerville Village, Ohio	0.0001866800%
OH252	Byesville Village, Ohio	0.0018493145%
OH253	Byrd Township, Ohio	0.0018293707%
OH254	Cadiz Township, Ohio	0.0013359320%
OH255	Cadiz Village, Ohio	0.0042081859%
OH256	Caesarscreek Township, Ohio	0.0004643421%
OH257	Cairo Village, Ohio	0.0000409075%
OH258	Caldwell Village, Ohio	0.0017937650%
OH259	Caledonia Village, Ohio	0.0007098142%
OH260	Cambridge City, Ohio	0.0668200845%
OH261	Cambridge Township, Ohio	0.0000951853%
OH262	Camden Township, Ohio	0.0003116539%
OH263	Camden Village, Ohio	0.0031099397%
OH264	Camp Creek Township, Ohio	0.0001943597%
OH265	Campbell City, Ohio	0.0206854359%
OH266	Canaan Township, Morrow	0.0000885618%
	County, Ohio	
OH267	Canaan Township, Wayne County,	0.0002435589%
	Ohio	
OH268	Canal Fulton City, Ohio	0.0143391696%
OH269	Canal Winchester City, Ohio	0.0017001990%
OH270	Canfield City, Ohio	0.0340253310%
OH271	Canfield Township, Ohio	0.0024198521%
OH272	Canton City, Ohio	0.4906093929%
OH273	Canton Township, Ohio	0.0238293446%
OH274	Cardington Village, Ohio	0.0026450469%
OH275	Carey Village, Ohio	0.0048237347%
OH276	Carlisle Township, Ohio	0.0046455904%
OH277	Carlisle Village, Ohio	0.0081658806%
OH278	Carroll County, Ohio	0.1274960868%
OH279	Carroll Township, Ohio	0.0031394902%
OH280	Carroll Village, Ohio	0.0008718207%
OH281	Carrollton Village, Ohio	0.0061329714%
OH282	Carryall Township, Ohio	0.0000511646%
OH283	Carthage Township, Ohio	0.0002397033%
OH284	Cass Township, Muskingum	0.0002006185%
-	County, Ohio	
OH285	Cass Township, Richland County,	0.0007850118%
	Ohio	
OH286	Casstown Village, Ohio	0.0005337723%
		2.0000000772070



OH287	Castalia Village, Ohio	0.0011427974%
OH288	Castine Village, Ohio	0.0005289957%
OH289	Catawba Island Township, Ohio	0.0060247984%
OH290	Catawba Village, Ohio	0.0002313575%
OH291	Cecil Village, Ohio	0.0000109638%
OH292	Cedarville Township, Ohio	0.0036837809%
OH293	Cedarville Village, Ohio	0.0036321873%
OH294	Celina City, Ohio	0.0165674940%
OH295	Center Township, Carroll County,	0.0001634007%
	Ohio	
OH296	Center Township, Columbiana	0.0003327877%
	County, Ohio	
OH297	Center Township, Guernsey	0.0001903706%
	County, Ohio	
OH298	Center Township, Mercer County,	0.0004241134%
	Ohio	
OH299	Center Township, Monroe County,	0.0005361288%
	Ohio	
OH300	Center Township, Morgan County,	0.0000535537%
	Ohio	
OH301	Center Township, Noble County,	0.0001724774%
	Ohio	
OH302	Center Township, Williams	0.0005107662%
	County, Ohio	
OH303	Center Township, Wood County,	0.0002510158%
	Ohio	
OH304	Centerburg Village, Ohio	0.0041342364%
OH305	Centerville City, Ohio	0.0591550598%
OH306	Centerville Village, Ohio	0.0005060807%
OH307	Cessna Township, Ohio	0.0001110677%
OH308	Chagrin Falls Township, Ohio	0.0000039510%
OH309	Chagrin Falls Village, Ohio	0.0125168784%
OH310	Champaign County, Ohio	0.2269483026%
OH311	Champion Township, Ohio	0.0283714840%
OH312	Chardon City, Ohio	0.0479405386%
OH313	Chardon Township, Ohio	0.0039336317%
OH314	Charlestown Township, Ohio	0.0000121872%
OH315	Chatfield Township, Ohio	0.0008265878%
OH316	Chatfield Village, Ohio	0.0000870092%
OH317	Chatham Township, Ohio	0.0003778818%
OH318	Chauncey Village, Ohio	0.0000833751%
OH319	Cherry Fork Village, Ohio	0.0004264208%
OH320	Cherry Valley Township, Ohio	0.0004696334%
OH321	Chesapeake Village, Ohio	0.0021905725%
OH322	Cheshire Township, Ohio	0.0010496489%
OH323	Cheshire Village, Ohio	0.0001686936%
OH324	Chester Township, Clinton	0.0019181224%
	County, Ohio	
OH325	Chester Township, Geauga	0.0252766944%
	County, Ohio	



OH326	Chester Township, Morrow	0.0005136587%
	County, Ohio	
OH327	Chester Township, Wayne County, Ohio	0.0004213956%
OH328	Chesterhill Village, Ohio	0.0000958805%
OH329	Chesterville Village, Ohio	0.0000531371%
OH330	Cheviot City, Ohio	0.0177109500%
OH331	Chickasaw Village, Ohio	0.0003251707%
OH332	Chillicothe City, Ohio	0.3116747707%
OH333	Chilo Village, Ohio	0.0001537865%
OH334	Chippewa Lake Village, Ohio	0.0005077787%
OH335	Chippewa Township, Ohio	0.0025863636%
OH336	Christiansburg Village, Ohio	0.0002537744%
OH337	Cincinnati City, Ohio	1.9225774768%
OH338	Circleville City, Ohio	0.3452050773%
OH339	Circleville Township, Ohio	0.0006412839%
OH340	Claibourne Township, Ohio	0.0000211028%
OH341	Claridon Township, Ohio	0.0025745668%
OH342	Clarington Village, Ohio	0.0000498724%
OH342 OH343	Clark County, Ohio	1.2151983585%
OH344	Clark Township, Brown County,	0.0053640868%
011344	Ohio	0.003304080870
OH345		0.0010928837%
011343	Clark Township, Clinton County, Ohio	0.001092883776
011246		0.00002051100/
OH346 OH347	Clarksburg Village, Ohio	0.0000295119% 0.0007412517%
	Clarksfield Township, Ohio	
OH348	Clarksville Village, Ohio	0.0004237712%
OH349	Clay Center Village, Ohio	0.0000618280%
ОН350	Clay Township, Auglaize County, Ohio	0.0004451307%
OH351	Clay Township, Highland County, Ohio	0.0003613635%
OH352	Clay Township, Montgomery County, Ohio	0.0058148642%
ОН353	Clay Township, Muskingum	0.0004012369%
011555	County, Ohio	0.000401230770
OH354	Clay Township, Ottawa County,	0.0026311263%
011334	Ohio	0.002031120370
OH355	Clay Township, Scioto County, Ohio	0.0064826249%
OH356	Clay Township, Tuscarawas	0.0000492680%
	County, Ohio	
OH357	Clayton City, Ohio	0.0375148659%
OH358	Clayton Township, Ohio	0.0004303120%
OH359	Clear Creek Township, Ohio	0.0874295648%
OH360	Clearcreek Township, Ohio	0.0010918129%
OH361	Clermont County, Ohio	1.9148422650%
OH362	Cleveland City, Ohio	1.8006406770%
OH363	Cleveland Heights City, Ohio	0.0861404621%
OH364	Cleves Village, Ohio	0.0031981583%
OH365	Clifton Village, Ohio	0.0002996729%



OH366	Clinton County, Ohio	0.4003299792%
OH367	Clinton Township, Franklin	0.0107832149%
	County, Ohio	
OH368	Clinton Township, Fulton County,	0.0006481787%
	Ohio	0.00000.0170770
ОН369	Clinton Township, Seneca County,	0.0007420064%
01309		0.000/42000470
	Ohio	0.00055010310/
OH370	Clinton Township, Shelby County,	0.0005501831%
	Ohio	
OH371	Clinton Township, Vinton County,	0.0002860993%
	Ohio	
OH372	Clinton Township, Wayne County,	0.0001933007%
0110,2	Ohio	00000190000770
ОН373		0.0011373034%
	Clinton Village, Ohio	
OH374	Cloverdale Village, Ohio	0.0001986809%
OH375	Clyde City, Ohio	0.0219912947%
OH376	Coal Grove Village, Ohio	0.0050070228%
OH377	Coal Township, Jackson County,	0.0004972699%
	Ohio	
OH378	Coal Township, Perry County,	0.0003550074%
	Ohio	
OH379	Coalton Village, Ohio	0.0024310971%
OH380	Coitsville Township, Ohio	0.0048028536%
OH381	Coldwater Village, Ohio	0.0054593322%
OH382	Colerain Township, Belmont	0.0006046108%
	County, Ohio	
OH383	Colerain Township, Hamilton	0.1398087860%
	County, Ohio	
OH384	College Corner Village, Ohio	0.0022611881%
OH385	College Township, Ohio	0.0028608916%
OH386	Columbia Township, Hamilton	0.0091268592%
011000	County, Ohio	0.0007120007270
OH387	Columbia Township, Lorain	0.0044508068%
011387	County, Ohio	0.004450800870
011200	•	0.000000000000000
OH388	Columbia Township, Meigs	0.0000676625%
	County, Ohio	
OH389	Columbiana City, Ohio	0.0212455929%
OH390	Columbiana County, Ohio	0.6832396894%
OH391	Columbus City, Ohio	4.0358741733%
OH392	Columbus Grove Village, Ohio	0.0013907661%
OH393	Commercial Point Village, Ohio	0.0008841945%
OH394	Concord Township, Delaware	0.0132064120%
	County, Ohio	0.015200.112070
ОН395	Concord Township, Fayette	0.0003201811%
011393		0.000320181170
011007	County, Ohio	
OH396	Concord Township, Highland	0.0000677557%
	County, Ohio	
OH397	Concord Township, Lake County,	0.0329119594%
	Ohio	
OH398	Concord Township, Miami	0.0048266640%
	County, Ohio	
	<b>J</b> /	



OH399	Concord Township, Ross County,	0.0034233759%
	Ohio	
OH400	Conesville Village, Ohio	0.0001949904%
OH401	Congress Township, Morrow	0.0000354247%
	County, Ohio	
OH402	Congress Township, Wayne	0.0000386601%
011102	County, Ohio	0.0000000000000000000000000000000000000
OH403	Congress Village, Ohio	0.0001394121%
OH404	Conneaut City, Ohio	0.0500864015%
OH405	Continental Village, Ohio	0.0013742094%
OH405 OH406	Convoy Village, Ohio	0.0015735393%
OH407	Coolville Village, Ohio	0.0002918128%
OH407 OH408	Copley Township, Ohio	0.0644889601%
		0.0010865378%
OH409	Corning Village, Ohio	
OH410	Cortland City, Ohio	0.0349699000%
OH411	Corwin Village, Ohio	0.0004993129%
OH412	Coshocton City, Ohio	0.0177337984%
OH413	Coshocton County, Ohio	0.1889793769%
OH414	Coventry Township, Ohio	0.0112670146%
OH415	Covington Village, Ohio	0.0077226624%
OH416	Craig Beach Village, Ohio	0.0004176394%
OH417	Cranberry Township, Ohio	0.0001631423%
OH418	Crane Township, Paulding	0.0001169477%
	County, Ohio	
OH419	Crane Township, Wyandot	0.0005667045%
	County, Ohio	
OH420	Crawford County, Ohio	0.2595376809%
OH421	Crawford Township, Coshocton	0.0002372670%
	County, Ohio	
OH422	Crawford Township, Wyandot	0.0001079437%
	County, Ohio	
OH423	Crestline Village, Ohio	0.0166501207%
OH424	Creston Village, Ohio	0.0007596505%
OH425	Cridersville Village, Ohio	0.0045581388%
OH426	Crooksville Village, Ohio	0.0043353934%
OH427	Crosby Township, Ohio	0.0044757516%
OH428	Cross Creek Township, Ohio	0.0061202713%
OH429	Crown City Village, Ôhio	0.0005435682%
OH430	Cumberland Village, Ohio	0.0007050617%
OH431	Custar Village, Ohio	0.0000244893%
OH432	Cuyahoga Falls City, Ohio	0.1811685822%
OH433	Cuyahoga Heights Village, Ohio	0.0193798260%
OH434	Cygnet Village, Ohio	0.0002510158%
OH435	Cynthian Township, Ohio	0.0000266218%
OH436	Dallas Township, Ohio	0.0001522662%
OH437	Dalton Village, Ohio	0.0011945985%
OH438	Damascus Township, Ohio	0.0007850761%
OH439	Danbury Township, Ohio	0.0038539475%
OH440	Danville Village, Ohio	0.0021828768%
OH441	Darby Township, Madison	0.0011346056%
	County, Ohio	0.001134003070
	County, Onio	



OH442	Darby Townshin Union County	0.0004220559%
00442	Darby Township, Union County, Ohio	0.000422033976
OH443	Darbyville Village, Ohio	0.0000242911%
OH444	Darke County, Ohio	0.2651621760%
OH445	Dayton City, Ohio	1.3353086202%
OH446	De Graff Village, Ohio	0.0013067754%
OH447	Decatur Township, Lawrence	0.0001043130%
	County, Ohio	
OH448	Decatur Township, Washington	0.0001169753%
	County, Ohio	
OH449	Deer Park City, Ohio	0.0107468140%
OH450	Deercreek Township, Ohio	0.0004275226%
OH451	Deerfield Township, Portage	0.0008693556%
	County, Ohio	
OH452	Deerfield Township, Ross County,	0.0015346168%
	Ohio	
OH453	Deerfield Township, Warren	0.1151454582%
	County, Ohio	
OH454	Deersville Village, Ohio	0.0000209231%
OH455	Defiance City, Ohio	0.0658767007%
OH456	Defiance County, Ohio	0.1709704524%
OH457	Defiance Township, Ohio	0.0007172505%
OH458	Delaware City, Ohio	0.1151374756%
OH459	Delaware County, Ohio	0.4816174702%
OH460	Delaware Township, Defiance	0.0015007088%
0.771///	County, Ohio	
OH461	Delaware Township, Delaware	0.0075064553%
0.11.1.0	County, Ohio	0.00010050540/
OH462	Delaware Township, Hancock	0.0001335254%
0114(2	County, Ohio	0.0(2044(25(0)
OH463	Delhi Township, Ohio	0.0630446356%
OH464	Dellroy Village, Ohio	0.0002505477%
OH465	Delphos City, Ohio	0.0171051813%
OH466	Delta Village, Ohio	0.0085241620%
OH467	Dennison Village, Ohio	0.0062570335%
OH468	Deshler Village, Ohio	0.0009475056%
OH469 OH470	Dexter City Village, Ohio	0.0000689910%
OH470 OH471	Dillonvale Village, Ohio	0.0012431801%
OH471 OH472	Dinsmore Township, Ohio	0.0004170743%
OH472 OH473	Dodson Township, Ohio Donnelsville Village, Ohio	0.0105924667% 0.0002721853%
OH473 OH474	Dorset Township, Ohio	0.0002721833%
OH474 OH475	Dover City, Ohio	0.0416708574%
OH475 OH476	Dover Township, Athens County,	0.0005002505%
011470	Ohio	0.000300230370
OH477	Dover Township, Tuscarawas	0.0000886824%
011477	County, Ohio	0.000000002470
OH478	Dover Township, Union County,	0.0005124965%
~	Ohio	5.000012190070
OH479	Doylestown Village, Ohio	0.0020721837%
OH480	Dresden Village, Ohio	0.0028086586%



OH481	Dublin City, Ohio	0.0949912950%
OH482	Dublin Township, Ohio	0.0004331371%
OH483	Duchouquet Township, Ohio	0.0010861190%
OH484	Dunham Township, Ohio	0.0004344797%
OH485	Dunkirk Village, Ohio	0.0005233559%
OH486	Dupont Village, Ohio	0.0006622696%
OH487	Eagle Township, Brown County,	0.0090538344%
	Ohio	
OH488	Eagle Township, Vinton County,	0.0002210767%
	Ohio	
OH489	East Canton Village, Ohio	0.0024838727%
OH490	East Cleveland City, Ohio	0.0558083674%
OH491	East Liverpool City, Ohio	0.0368861843%
OH492	East Palestine Village, Ohio	0.0165861370%
OH493	East Sparta Village, Ohio	0.0004354199%
OH494	East Union Township, Ohio	0.0003556733%
OH495	Eastlake City, Ohio	0.0700788770%
OH496	Eaton City, Ohio	0.0615604375%
OH497	Eaton Township, Ohio	0.0004480024%
OH498	Eden Township, Licking County,	0.0004448138%
	Ohio	
OH499	Eden Township, Seneca County,	0.0001102982%
	Ohio	
OH500	Eden Township, Wyandot County,	0.0000944507%
	Ohio	
OH501	Edgerton Village, Ohio	0.0042354308%
OH502	Edinburg Township, Ohio	0.0011740363%
OH503	Edison Village, Ohio	0.0001948360%
OH504	Edon Village, Ohio	0.0013908558%
OH505	Eldorado Village, Ohio	0.0003273621%
OH506	Elgin Village, Ohio	0.0000619504%
OH507	Elida Village, Ohio	0.0011181382%
OH508	Elizabeth Township, Lawrence	0.0009562023%
	County, Ohio	
OH509	Elizabeth Township, Miami	0.0000454274%
	County, Ohio	
OH510	Elk Township, Noble County,	0.0000344955%
011010	Ohio	
OH511	Elk Township, Vinton County,	0.0002600903%
011011	Ohio	0.0002000000000
OH512	Elkrun Township, Ohio	0.0004259682%
OH513	Ellsworth Township, Ohio	0.0001965362%
OH514	Elmore Village, Ohio	0.0016556174%
OH515	Elmwood Place Village, Ohio	0.0045008025%
OH516	Elyria City, Ohio	0.2638149975%
OH510 OH517	Elyria Township, Ohio	0.0007693955%
OH518	Empire Village, Ohio	0.0010041070%
OH519	Englewood City, Ohio	0.0628005329%
OH519 OH520	Enon Village, Ohio	0.0038378123%
OH520 OH521	Erie County, Ohio	0.4532438208%
OH521 OH522	Erie Township, Ohio	0.0006045408%
011322	Life rownship, Onto	0.000007270070



OH523	Euclid City, Ohio	0.0936790366%
OH524	Evendale Village, Ohio	0.0340357530%
OH525	Fairborn City, Ohio	0.1544298717%
OH526	Fairfax Village, Ohio	0.0079411190%
OH527	Fairfield City, Ohio	0.2893759753%
OH528	Fairfield County, Ohio	0.6244843622%
OH529	Fairfield Township, Butler	0.0801075425%
01102)	County, Ohio	0.000107012070
OH530	Fairfield Township, Columbiana	0.0024759402%
011550	County, Ohio	0.002473740270
OH531	Fairfield Township, Huron	0.0006726173%
011551	County, Ohio	0.000072017570
ОН532	Fairfield Township, Tuscarawas	0.0004138510%
011552	County, Ohio	0.000413651070
ОН533	Fairfield Township, Washington	0.0000501323%
00333	County, Ohio	0.000030132376
011524		0.06752462020/
OH534	Fairlawn City, Ohio	0.0675346202%
OH535	Fairport Harbor Village, Ohio	0.0091069372%
OH536	Fairview Park City, Ohio	0.0218966352%
OH537	Fairview Village, Ohio	0.0000924858%
OH538	Falls Township, Hocking County,	0.0002873384%
	Ohio	
OH539	Falls Township, Muskingum	0.0022068032%
	County, Ohio	
OH540	Farmer Township, Ohio	0.0002869002%
OH541	Farmersville Village, Ohio	0.0013667928%
OH542	Farmington Township, Ohio	0.0015345154%
OH543	Fayette County, Ohio	0.2554820842%
OH544	Fayette Township, Ohio	0.0013386832%
OH545	Fayette Village, Ohio	0.0012352086%
OH546	Fayetteville Village, Ohio	0.0029455968%
OH547	Fearing Township, Ohio	0.0004177690%
OH548	Felicity Village, Ohio	0.0030684641%
OH549	Findlay City, Ohio	0.1162163280%
OH550	Fitchville Township, Ohio	0.0003431721%
OH551	Flatrock Township, Ohio	0.0001691974%
OH552	Fletcher Village, Ohio	0.0012151836%
OH553	Florence Township, Erie County,	0.001219109070
011555	Ohio	0.001317411370
ОН554	Florence Township, Williams	0.0002671700%
011334	County, Ohio	0.000207170070
ОН555	Florida Village, Ohio	0.0015566164%
OH556	Flushing Township, Ohio	0.0005905501%
OH557	Flushing Village, Ohio	0.0004640036%
OH558	Forest Park City, Ohio	0.0861415180%
	•	
OH559	Forest Village, Ohio	0.0023324226%
OH560	Fort Jennings Village, Ohio	0.0004221969%
OH561	Fort Loramie Village, Ohio	0.0012778446%
OH562	Fort Recovery Village, Ohio	0.0009926059%
OH563	Fostoria City, Ohio	0.0512205361%
OH564	Fowler Township, Ohio	0.0047569976%



OH565	Frankfort Village, Ohio	0.0079678326%
OH566	Franklin City, Ohio	0.0535002847%
OH567	Franklin County, Ohio	5.7883029997%
OH568	Franklin Township, Adams	0.0010014012%
	County, Ohio	
OH569	Franklin Township, Brown	0.0023874837%
	County, Ohio	
OH570	Franklin Township, Clermont	0.0034132353%
011370	County, Ohio	0.005 115255570
OH571	Franklin Township, Columbiana	0.0006123293%
011371	County, Ohio	0.000012329370
011572	•	0.00024402080/
OH572	Franklin Township, Coshocton	0.0002449208%
011572	County, Ohio	0.00047070(00/
OH573	Franklin Township, Darke County,	0.0004797868%
	Ohio	
OH574	Franklin Township, Franklin	0.0440874644%
	County, Ohio	
OH575	Franklin Township, Fulton	0.0000733787%
	County, Ohio	
OH576	Franklin Township, Jackson	0.0003038871%
	County, Ohio	
OH577	Franklin Township, Mercer	0.0012091744%
	County, Ohio	
OH578	Franklin Township, Portage	0.0001990581%
	County, Ohio	
OH579	Franklin Township, Richland	0.0008563765%
	County, Ohio	0.0000000000000000000000000000000000000
OH580	Franklin Township, Shelby	0.0011802315%
011200	County, Ohio	0.001100251570
OH581	Franklin Township, Tuscarawas	0.0031235899%
011381	County, Ohio	0.003123307770
011592		0.0035372089%
OH582	Franklin Township, Warren	0.0055572089%
011502	County, Ohio	0.000220000000
OH583	Frazeysburg Village, Ohio	0.0003209896%
OH584	Fredericksburg Village, Ohio	0.0001198464%
OH585	Fredericktown Village, Ohio	0.0055729507%
OH586	Freedom Township, Portage	0.0004265530%
	County, Ohio	
OH587	Freedom Township, Wood	0.0012305895%
	County, Ohio	
OH588	Freeport Township, Ohio	0.0002576440%
OH589	Freeport Village, Ohio	0.0001049661%
OH590	Fremont City, Ohio	0.0724844646%
OH591	Fulton County, Ohio	0.1830065436%
OH592	Fulton Village, Ohio	0.0001234266%
ОН593	Fultonham Village, Ohio	0.0000100309%
OH594	Gahanna City, Ohio	0.0724048588%
OH595	Galena Village, Ohio	0.0001402305%
OH596	Galion City, Ohio	0.0440049221%
OH590 OH597	Gallia County, Ohio	0.3272280412%
OH598	Gallipolis Village, Ohio	0.0421733929%
011070	Sumpons vinuge, Sino	0.0121/00/20/0



OH599	Gambier Village, Ohio	0.0019348227%
OH600	Gann Village, Ohio	0.0000330739%
OH601	Garfield Heights City, Ohio	0.0512449222%
OH602	Garrettsville Village, Ohio	0.0040959299%
OH603	Gasper Township, Ohio	0.0060234621%
OH604	Gates Mills Village, Ohio	0.0065784730%
OH605	Geauga County, Ohio	0.4034987358%
OH606	Geneva City, Ohio	0.0306905423%
OH607	Geneva Township, Ohio	0.0015497902%
OH608	Geneva-On-The-Lake Village,	0.0052011898%
	Ohio	
OH609	Genoa Township, Ohio	0.0490971668%
OH610	Genoa Village, Ohio	0.0023769444%
OH611	Georgetown Village, Ohio	0.0263243336%
OH612	German Township, Auglaize	0.0003115915%
	County, Ohio	
OH613	German Township, Clark County,	0.0120986353%
	Ohio	
OH614	German Township, Fulton County,	0.0012718979%
	Ohio	
OH615	German Township, Harrison	0.0002671864%
	County, Ohio	
OH616	German Township, Montgomery	0.0069298793%
	County, Ohio	
OH617	Germantown City, Ohio	0.0166173231%
OH618	Gettysburg Village, Ohio	0.0016993673%
OH619	Gibson Township, Ohio	0.0000992606%
OH620	Gibsonburg Village, Ohio	0.0033999699%
OH621	Gilboa Village, Ohio	0.0001572890%
OH622	Gilead Township, Ohio	0.0002952061%
ОН623	Girard City, Ohio	0.0699056997%
OH624	Glandorf Village, Ohio	0.0007698884%
OH625	Glendale Village, Ohio	0.0089682038%
OH626	Glenford Village, Ohio	0.0004004647%
OH627	Glenmont Village, Ohio	0.0000756142%
OH628	Glenwillow Village, Ohio	0.0043105790%
OH629	Gloria Glens Park Village, Ohio	0.0002361762%
OH630	Glouster Village, Ohio	0.0025846274%
OH631	Gnadenhutten Village, Ohio	0.0020889623%
OH632	Golf Manor Village, Ohio	0.0149804075%
OH633	Good Hope Township, Ohio	0.0000544952%
OH634	Gordon Village, Ohio	0.0000369067%
OH635	Gorham Township, Ohio	0.0003913532%
OH636	Goshen Township, Auglaize	0.0000178052%
011050	County, Ohio	0.000017005270
ОН637	Goshen Township, Belmont	0.0007592787%
011007	County, Ohio	0.00010/2/01/0
OH638	Goshen Township, Champaign	0.0009305060%
	County, Ohio	
ОН639	Goshen Township, Clermont	0.0551461609%
	County, Ohio	5.000110100970



OH640	Goshen Township, Hardin County, Ohio	0.0002665626%
OH641	Goshen Township, Mahoning	0.0098390939%
OH642	County, Ohio Goshen Township, Tuscarawas County, Ohio	0.0000492680%
OH643	Grafton Township, Ohio	0.0022594905%
OH644	Grafton Village, Ohio	0.0066908189%
OH645	Grand Prairie Township, Ohio	0.0006880499%
OH646	Grand Rapids Township, Ohio	0.0003306061%
OH647	Grand Rapids Village, Ohio	0.0005020315%
OH648	Grand River Village, Ohio	0.0044444886%
OH649	Grand Township, Ohio	0.0000371919%
OH650	Grandview Heights City, Ohio	0.0363742583%
OH651	Grandview Township, Ohio	0.0005932320%
OH652	Granger Township, Ohio	0.0028459226%
ОН653	Granville Township, Licking	0.0126030583%
	County, Ohio	
OH654	Granville Township, Mercer	0.0015971931%
	County, Ohio	
OH655	Granville Village, Ohio	0.0103882561%
OH656	Gratiot Village, Ohio	0.0002067581%
OH657	Gratis Village, Ohio	0.0064162966%
OH658	Graysville Village, Ohio	0.0000309746%
OH659	Green Camp Township, Ohio	0.0011901403%
OH660	Green Camp Village, Ohio	0.0002045554%
OH661	Green City, Ohio	0.0847580205%
OH662	Green Creek Township, Ohio	0.0006872280%
OH663	Green Springs Village, Ohio	0.0016423298%
OH664	Green Township, Adams County, Ohio	0.0000263527%
OH665	Green Township, Brown County, Ohio	0.0034727036%
OH666	Green Township, Clark County, Ohio	0.0007485095%
OH667	Green Township, Clinton County, Ohio	0.0001561262%
OH668	Green Township, Fayette County, Ohio	0.0001235787%
ОН669	Green Township, Gallia County, Ohio	0.0009184428%
OH670	Green Township, Hamilton County, Ohio	0.0953852812%
OH671	Green Township, Harrison County, Ohio	0.0005725423%
ОН672	Green Township, Hocking County, Ohio	0.0033142996%
ОН673	Green Township, Mahoning County, Ohio	0.0033902496%
OH674	Green Township, Monroe County, Ohio	0.0000062341%



OH675	Green Township, Ross County,	0.0105357346%
	Ohio	
OH676	Green Township, Scioto County,	0.0218077775%
	Ohio	
OH677	Green Township, Shelby County,	0.0000621174%
	Ohio	
OH678	Greene County, Ohio	0.9063855073%
OH679	Greene Township, Ohio	0.0000341003%
OH680	Greenfield Township, Fairfield	0.0084982150%
	County, Ohio	
OH681	Greenfield Township, Huron	0.0011256045%
	County, Ohio	
OH682	Greenfield Village, Ohio	0.0148836578%
OH683	Greenhills Village, Ohio	0.0082250286%
OH684	Greensburg Township, Ohio	0.0001324539%
OH685	Greenville City, Ohio	0.0550893674%
OH686	Greenville Township, Ohio	0.0140737464%
OH687	Greenwich Village, Ohio	0.0017844949%
OH688	Groton Township, Ohio	0.0005921768%
OH689	Grove City, Ohio	0.0733060057%
OH690	Groveport City, Ohio	0.0125549613%
OH691	Grover Hill Village, Ohio	0.0001863854%
OH692	Guernsey County, Ohio	0.2910222727%
OH693	Guilford Township, Ohio	0.0060579183%
OH694	Gustavus Township, Ohio	0.0000511505%
OH695	Guyan Township, Ohio	0.0003561309%
OH695 OH696	Hambden Township, Ohio	0.0039432026%
OH697	Hamden Village, Ohio	0.0009493296%
OH698	Hamer Township, Ohio	0.0000451704%
OH699	Hamersville Village, Ohio	0.0007131445%
OH700	Hamilton City, Ohio	0.6764224012%
OH700 OH701	Hamilton County, Ohio	5.8561869769%
OH701 OH702	Hamilton Township, Franklin	0.0255910434%
01/02	County, Ohio	0.023391043470
OH703	Hamilton Township, Jackson	0.0005248960%
01/05		0.000324890070
011704	County, Ohio	0.0000007220/
OH704	Hamilton Township, Lawrence	0.0009909733%
011705	County, Ohio	0.04507614240/
OH705	Hamilton Township, Warren	0.0450761424%
011707	County, Ohio	0.00040607290/
OH706	Hamler Village, Ohio	0.0004060738%
OH707	Hancock County, Ohio	0.2855617267%
OH708	Hanging Rock Village, Ohio	0.0019993320%
OH709	Hanover Township, Butler	0.0098235954%
011710	County, Ohio	0.00121702010/
OH710	Hanover Township, Columbiana	0.0013178391%
011711	County, Ohio	0.00401040000
OH711	Hanover Township, Licking	0.0043184009%
011710	County, Ohio	0.0000000000000000000000000000000000000
OH712	Hanover Village, Ohio	0.0008062251%
OH713	Hanoverton Village, Ohio	0.0010440744%



OH714	Harbor View Village, Ohio	0.0001526700%
OH715	Hardin County, Ohio	0.2235793641%
OH716	Harding Township, Ohio	0.0000272955%
OH717	Hardy Township, Ohio	0.0013901375%
OH718	Harlan Township, Ohio	0.0030485156%
OH719	Harlem Township, Ohio	0.0049245646%
OH720	Harmony Township, Clark	0.0018916876%
	County, Ohio	
OH721	Harmony Township, Morrow	0.0001180824%
011/21	County, Ohio	0.000110002.00
OH722	Harpersfield Township, Ohio	0.0005048559%
OH723	Harpster Village, Ohio	0.0000822938%
OH724	Harris Township, Ohio	0.0004190567%
OH725	Harrisburg Village, Ohio	0.0002978367%
OH726	Harrison City, Ohio	0.0560804997%
OH727	Harrison County, Ohio	0.0770641930%
OH728	Harrison Township, Champaign	0.0001374611%
011/20	County, Ohio	0.000137401170
ОН729	Harrison Township, Gallia	0.0002811560%
OII/2)	County, Ohio	0.000201150070
OH730	Harrison Township, Hamilton	0.0022712769%
011/30	County, Ohio	0.0022/12/09/0
OH731	Harrison Township, Henry	0.0000203037%
011/51	County, Ohio	0.000020303770
OH732	Harrison Township, Knox County,	0.0000165369%
011/32	Ohio	0.000010550970
ОН733	Harrison Township, Licking	0.0003058095%
011/33	County, Ohio	0.00030303370
OH734	Harrison Township, Vinton	0.0000199508%
011/54	County, Ohio	0.000019950870
OH735	Harrison Township, Montgomery	0.0328749640%
011/33	County, Ohio	0.052074704070
ОН736	Harrison Township, Muskingum	0.0004112679%
011/30	County, Ohio	0.000411207970
ОН737	Harrison Township, Paulding	0.0000657831%
011/37	County, Ohio	0.000005785170
OH738	Harrison Township, Perry County,	0.0020762554%
011/38	Ohio	0.0020/02554/0
ОН739	Harrison Township, Pickaway	0.0068306454%
011/39	County, Ohio	0.000030043470
OH740	Harrison Township, Preble	0.0015877060%
UH/40	County, Ohio	0.001387700070
011741		0.0071650064%
OH741	Harrison Township, Scioto	0.00/103000470
OH742	County, Ohio Useriaan Townshin, Van Wart	0.0001858511%
01/42	Harrison Township, Van Wert	0.000183831170
011742	County, Ohio University Vinter	0.00052019060/
OH743	Harrison Township, Vinton	0.0005201806%
04744	County, Ohio Horrisville Township, Ohio	0.0067192115%
OH744 OH745	Harrisville Township, Ohio	0.0000/192113%
OH745 OH746	Harrisville Village, Ohio	0.0000673593%
01/40	Harrod Village, Ohio	0.00000/3393%



0.11 <b>0</b> / <b>0</b>		0.000=410=6404
OH747	Harrison Township, Vinton	0.0007413564%
0115 (0	County, Ohio	0.001.000.000/
OH748	Hartford Township, Trumbull	0.0014833648%
011740	County, Ohio	0.00005000500/
OH749	Hartford Village, Ohio	0.0002502078%
OH750	Hartland Township, Ohio	0.0000960882%
OH751	Hartsgrove Township, Ohio	0.0005870417%
OH752	Hartville Village, Ohio	0.0099058031%
OH753	Harveysburg Village, Ohio	0.0012100978%
OH754	Haskins Village, Ohio	0.0008938610%
OH755	Haviland Village, Ohio	0.0000511646%
OH756	Hayesville Village, Ohio	0.0000894727%
OH757	Heath City, Ohio	0.0429986695%
OH758	Hebron Village, Ohio	0.0150402674%
OH759	Helena Village, Ohio	0.0000542548%
OH760	Hemlock Village, Ohio	0.0003549573%
OH761	Henrietta Township, Ohio	0.0004674808%
OH762	Henry County, Ohio	0.1089766836%
OH763	Hicksville Township, Ohio	0.0002096578%
OH764	Hicksville Village, Ohio	0.0077242363%
OH765	Higginsport Village, Ohio	0.0015866304%
OH766	Highland County, Ohio	0.3882850462%
OH767	Highland Heights City, Ohio	0.0224853394%
OH768	Highland Hills Village, Ohio	0.0015764629%
OH769	Highland Township, Defiance	0.0027365866%
	County, Ohio	
OH770	Highland Township, Muskingum	0.0001705257%
	County, Ohio	
OH771	Highland Village, Ohio	0.0000677557%
OH772	Hilliard City, Ohio	0.0500136505%
OH773	Hills and Dales Village, Ohio	0.0006069453%
OH774	Hillsboro City, Ohio	0.0707143136%
OH775	Hinckley Township, Ohio	0.0165323306%
OH776	Hiram Township, Ohio	0.0008287315%
OH777	Hiram Village, Ohio	0.0032539898%
OH778	Hocking County, Ohio	0.2559590488%
OH779	Holgate Village, Ohio	0.0002774838%
OH780	Holiday City Village, Ohio	0.0000613051%
OH781	Holland Village, Ohio	0.0097536077%
OH782	Hollansburg Village, Ohio	0.0003567645%
OH783	Holloway Village, Ohio	0.0002671536%
OH784	Holmes County, Ohio	0.1337033098%
OH785	Holmes Township, Ohio	0.0003480370%
OH786	Holmesville Village, Ohio	0.0000436236%
OH787	Homer Township, Medina County,	0.0010864103%
	Ohio	
OH788	Homer Township, Morgan	0.0001820827%
	County, Ohio	
OH789	Hopedale Village, Ohio	0.0002767288%
OH790	Hopewell Township, Licking	0.0002502078%
	County, Ohio	



OH791	Hopewell Township, Muskingum	0.0007422883%
ОН792	County, Ohio Hopewell Township, Perry	0.0012909360%
011702	County, Ohio	0.0001303525%
OH793	Hopewell Township, Seneca County, Ohio	0.0001303525%
OH794	Howard Township, Ohio	0.0000496108%
OH795	Howland Township, Ohio	0.0502639031%
OH796	Hoytville Village, Ohio	0.0002378935%
OH797	Hubbard City, Ohio	0.0289341396%
OH798	Hubbard Township, Ohio	0.0153110532%
OH799	Huber Heights City, Ohio	0.1252489167%
OH800	Hudson City, Ohio	0.0660214283%
OH801	Hunting Valley Village, Ohio	0.0076690112%
OH802	Huntington Township, Brown County, Ohio	0.0072244638%
OH803	Huntington Township, Ross	0.0066106570%
011005	County, Ohio	0.000010007070
OH804	Huntsburg Township, Ohio	0.0006508198%
OH805	Huntsville Village, Ohio	0.0008479077%
OH806	Huron City, Ohio	0.0302737409%
OH807	Huron County, Ohio	0.3638859630%
OH808	Huron Township, Ohio	0.0007791800%
OH809	Independence City, Ohio	0.0311578609%
OH810	Independence Township, Ohio	0.0000751984%
OH811	Irondale Village, Ohio	0.0001593821%
OH812	Ironton City, Ohio	0.0888572696%
OH813	Island Creek Township, Ohio	0.0026616805%
OH814	Israel Township, Ohio	0.0004746750%
OH815	Ithaca Village, Ohio	0.0003813690%
OH816	Jackson Center Village, Ohio	0.0015263144%
OH817	Jackson City, Ohio	0.0556665988%
OH818	Jackson County, Ohio	0.4838159524%
OH819	Jackson Township, Allen County, Ohio	0.0004227108%
OH820	Jackson Township, Ashland	0.0000162678%
	County, Ohio	
OH821	Jackson Township, Auglaize	0.0003115915%
	County, Ohio	
OH822	Jackson Township, Brown County, Ohio	0.0004961005%
OH823	Jackson Township, Clermont	0.0014652778%
011025	County, Ohio	0.001403277070
OH824	Jackson Township, Coshocton	0.0005510719%
011005	County, Ohio	0.0001007(20)
OH825	Jackson Township, Crawford	0.0000108762%
011026	County, Ohio	0.06612501500/
OH826	Jackson Township, Franklin	0.0661350150%
04827	County, Ohio Jackson Township, Guernson	0.0010334405%
OH827	Jackson Township, Guernsey County, Ohio	0.0010334403%
	County, Onio	



OH828	Jackson Township, Hardin	0.0015327348%
0.110.00	County, Ohio	0 0000 4 5 1 50 40/
OH829	Jackson Township, Highland	0.0000451704%
OH830	County, Ohio Jackson Township, Jackson	0.0001105044%
011050	County, Ohio	0.000110304470
OH831	Jackson Township, Mahoning	0.0058960862%
	County, Ohio	
OH832	Jackson Township, Monroe	0.0000561065%
0.110.0.0	County, Ohio	
OH833	Jackson Township, Montgomery	0.0086323757%
011024	County, Ohio	0.00114252520/
OH834	Jackson Township, Muskingum	0.0011435253%
OH835	County, Ohio Jackson Township, Noble County,	0.0001207342%
011055	Ohio	0.000120734270
OH836	Jackson Township, Monroe	0.0001534939%
	County, Ohio	
OH837	Jackson Township, Pickaway	0.0001894702%
	County, Ohio	
OH838	Jackson Township, Pike County,	0.0004309715%
011000	Ohio	
OH839	Jackson Township, Richland	0.0004638706%
011940	County, Ohio	0 00042402970/
OH840	Jackson Township, Sandusky County, Ohio	0.0004340387%
OH841	Jackson Township, Seneca	0.0004311659%
011011	County, Ohio	0.000151105970
OH842	Jackson Township, Shelby	0.0013665838%
	County, Ohio	
OH843	Jackson Township, Stark County,	0.1371869620%
	Ohio	
OH844	Jackson Township, Union County,	0.0001416902%
011045	Ohio	0.00001021(0/
OH845	Jackson Township, Vinton	0.0000910316%
OH846	County, Ohio Jackson Township, Wood County,	0.0001346914%
011040	Ohio	0.000134091470
OH847	Jackson Township, Wyandot	0.0001214367%
	County, Ohio	
OH848	Jacksonburg Village, Ohio	0.0002870780%
OH849	Jacksonville Village, Ohio	0.0008441727%
OH850	Jamestown Village, Ohio	0.0034877253%
OH851	Jefferson County, Ohio	0.6622324840%
OH852	Jefferson Township, Adams	0.0007642272%
011052	County, Ohio	0.000/0010000/
OH853	Jefferson Township, Brown	0.0006821382%
OH854	County, Ohio Jefferson Township, Clinton	0.0014720474%
011034	County, Ohio	0.0014/204/470
	county, onto	



OH855	Jefferson Township, Coshocton	0.0000612302%
OH856	County, Ohio Jefferson Township, Crawford	0.0004567985%
011050	County, Ohio	0.000+30798370
OH857	Jefferson Township, Fayette	0.0005898074%
011050	County, Ohio	0.00(15(1(000)
OH858	Jefferson Township, Franklin County, Ohio	0.0261561693%
ОН859	Jefferson Township, Greene	0.0000619123%
011009	County, Ohio	0.000001712070
OH860	Jefferson Township, Guernsey	0.0000679895%
0.110 (1	County, Ohio	0.0000000000000000000000000000000000000
OH861	Jefferson Township, Jackson	0.0000828783%
OH862	County, Ohio Jefferson Township, Knox County,	0.0006284039%
011002	Ohio	0.000020403770
OH863	Jefferson Township, Logan	0.0002493846%
	County, Ohio	
OH864	Jefferson Township, Madison	0.0262668976%
OH865	County, Ohio Jefferson Township, Montgomery	0.0133322246%
011005	County, Ohio	0.015552224070
OH866	Jefferson Township, Muskingum	0.0005015462%
	County, Ohio	
OH867	Jefferson Township, Noble	0.0000172477%
OH868	County, Ohio	0.0008020371%
Опооо	Jefferson Township, Preble County, Ohio	0.0008020371%
OH869	Jefferson Township, Richland	0.0017662765%
	County, Ohio	
OH870	Jefferson Township, Ross County,	0.0009148677%
011071	Ohio L S T L G I I	0.002(1002500/
OH871	Jefferson Township, Scioto County, Ohio	0.0036109358%
OH872	Jefferson Township, Tuscarawas	0.0008079949%
0110/2	County, Ohio	
OH873	Jefferson Township, Williams	0.0002200224%
	County, Ohio	
OH874	Jefferson Village, Ohio	0.0039566613%
OH875 OH876	Jeffersonville Village, Ohio	0.0000112344% 0.0001194701%
	Jenera Village, Ohio	
OH877	Jennings Township, Ohio	0.0002731862%
OH878	Jerome Township, Ohio	0.0044044550%
OH879	Jeromesville Village, Ohio	0.0003085668%
OH880	Jerry City Village, Ohio	0.0003417298%
OH881	Jersey Township, Ohio	0.0017699883%
OH882	Jerusalem Township, Ohio	0.0021563480%
OH883	Jerusalem Village, Ohio	0.0000311703%
OH884	Jewett Village, Ohio	0.0001813051%
OH885	Johnson Township, Ohio	0.0002326265%
OH886	Johnston Township, Ohio	0.0002216522%



OH887	Johnstown Village, Ohio	0.0092206199%
OH888	Junction City Village, Ohio	0.0017212480%
OH889	Kalida Village, Ohio	0.0022682733%
OH890	Kelleys Island Village, Ohio	0.0028777715%
OH891	Kent City, Ohio	0.0513285414%
OH892	Kenton City, Ohio	0.0306658035%
OH893	Kettering City, Ohio	0.3384195127%
OH894	Kettlersville Village, Ohio	0.0000266218%
OH895	Killbuck Township, Ohio	0.0002093931%
OH896	Killbuck Village, Ohio	0.0010702314%
OH897	Kingston Township, Ohio	0.0000164977%
OH898	Kingston Village, Ohio	0.0076824625%
OH899	Kingsville Township, Ohio	0.0011036385%
OH900	Kinsman Township, Ohio	0.0020801208%
OH900 OH901	Kipton Village, Ohio	0.0000973918%
OH902	Kirby Village, Ohio	0.0000472254%
OH902 OH903	Kirkersville Village, Ohio	0.0005560173%
OH903 OH904	Kirkwood Township, Ohio	0.0000140607%
OH904 OH905	Kirtland City, Ohio	0.0223930205%
OH905 OH906		0.0096850050%
	Kirtland Hills Village, Ohio	
OH907	Knox County, Ohio	0.3115395206%
OH908	Knox Township, Columbiana	0.0005191487%
011000	County, Ohio	0.0002020(050/
OH909	Knox Township, Guernsey	0.0002039685%
011010	County, Ohio	0.00100410700/
OH910	Knox Township, Jefferson County,	0.0010041070%
	Ohio	
OH911	Knox Township, Vinton County,	0.0001170406%
	Ohio	
OH912	La Grange Township, Ohio	0.0042170664%
OH913	La Rue Village, Ohio	0.0006694539%
OH914	Lafayette Township, Ohio	0.0073805047%
OH915	Lafayette Village, Ohio	0.0000886329%
OH916	Lagrange Village, Ohio	0.0054247251%
OH917	Lake County, Ohio	1.2794251773%
OH918	Lake Township, Stark County,	0.0367336076%
	Ohio	
OH919	Lake Township, Wood County,	0.0141058613%
	Ohio	
OH920	Lakeline Village, Ohio	0.0000947652%
OH921	Lakemore Village, Ohio	0.0083562888%
ОН922	Lakeview Village, Ohio	0.0008279569%
ОН923	Lakewood City, Ohio	0.1008106545%
OH924	Lancaster City, Ohio	0.1565040398%
ОН925	Latty Township, Ohio	0.0000877108%
OH926	Latty Village, Ohio	0.0000219277%
OH927	Laura Village, Ohio	0.0001135686%
OH928	Laurel Township, Ohio	0.0001089904%
OH929	Laurelville Village, Ohio	0.0007183460%
OH929 OH930	Lawrence County, Ohio	0.5322395718%
	Lantenee county, onto	0.0022070/10/0



OH931	Lawrence Township, Lawrence	0.0093186258%
011/01	County, Ohio	0.007510025070
ОН932	Lawrence Township, Stark	0.0140521883%
011/02	County, Ohio	0.011002100070
ОН933	Lawrence Township, Tuscarawas	0.0052322595%
	County, Ohio	
OH934	Lawrence Township, Washington	0.0000334215%
	County, Ohio	
OH935	Lebanon City, Ohio	0.0873597515%
OH936	Lebanon Township, Ohio	0.0004736376%
OH937	Lee Township, Athens County,	0.0005836255%
	Ohio	
OH938	Lee Township, Carroll County,	0.0000980404%
	Ohio	
OH939	Lee Township, Monroe County,	0.0000872768%
	Ohio	
OH940	Leesburg Township, Ohio	0.0001989692%
OH941	Leesburg Village, Ohio	0.0054882077%
OH942	Leesville Village, Ohio	0.0000217868%
OH943	Leetonia Village, Ohio	0.0074544436%
ОН944	Leipsic Village, Ohio	0.0030629968%
OH945	Lemon Township, Ohio	0.0041524079%
OH946	Lenox Township, Ohio	0.0002582984%
OH947	Leroy Township, Ohio	0.0053731877%
OH948	Letart Township, Ohio	0.0005413001%
OH949	Lewis Township, Ohio	0.0039998104%
OH950	Lewisburg Village, Ohio	0.0132254277%
OH951	Lewisville Village, Ohio	0.0001745536%
OH952	Lexington Township, Ohio	0.0014349065%
OH953	Lexington Village, Ohio	0.0093220146%
OH954	Liberty Center Village, Ohio	0.0002842517%
OH955	Liberty Township, Adams County,	0.0005534059%
011056	Ohio Liberta Terrentia Detter Country	0 11404252970/
OH956	Liberty Township, Butler County, Ohio	0.1149425287%
011057		0.0016058699%
OH957	Liberty Township, Clinton County, Ohio	0.0010038099%
ОН958	Liberty Township, Crawford	0.0001413900%
011936	County, Ohio	0.000141390070
ОН959	Liberty Township, Darke County,	0.0010825959%
011/3/	Ohio	0.001082373770
ОН960	Liberty Township, Delaware	0.0646792482%
011/00	County, Ohio	0.00+0772+0270
OH961	Liberty Township, Guernsey	0.0001631748%
011/01	County, Ohio	0.000105171070
ОН962	Liberty Township, Hancock	0.0013703927%
511702	County, Ohio	0.0010100002170
ОН963	Liberty Township, Hardin County,	0.0010773571%
	Ohio	
ОН964	Liberty Township, Henry County,	0.0006632539%
	Ohio	



OH965	Liberty Township, Highland	0.0016487208%
OH966	County, Ohio Liberty Township, Jackson	0.0018785750%
01900	County, Ohio	0.001878373076
OH967	Liberty Township, Knox County,	0.0003803498%
0110(0	Ohio	0.000000000000
OH968	Liberty Township, Licking County, Ohio	0.0000926695%
ОН969	Liberty Township, Logan County,	0.0003591138%
011/0/	Ohio	0.0000000000000000000000000000000000000
OH970	Liberty Township, Mercer County,	0.0002526633%
	Ohio	
OH971	Liberty Township, Putnam	0.0002235160%
ОН972	County, Ohio Liberty Township, Seneca County,	0.0003409218%
011972	Ohio	0.000340921870
ОН973	Liberty Township, Trumbull	0.0688997396%
	County, Ohio	
OH974	Liberty Township, Union County,	0.0017726349%
011075	Ohio	0.00001.4001.70/
ОН975	Liberty Township, Wood County, Ohio	0.0002142817%
ОН976	Lick Township, Ohio	0.0000552522%
OH977	Licking County, Ohio	0.7119059883%
OH978	Licking Township, Licking County, Ohio	0.0031507646%
ОН979	Licking Township, Muskingum	0.0012839582%
012,77	County, Ohio	0.001202920290
OH980	Lima City, Ohio	0.1727455397%
OH981	Limaville Village, Ohio	0.0003869608%
OH982	Lincoln Heights Village, Ohio	0.0083419326%
OH983	Lincoln Township, Ohio	0.0001771237%
OH984	Lindsey Village, Ohio	0.0006510581%
OH985	Linndale Village, Ohio	0.0028091858%
OH985 OH986		0.0009584285%
	Lisbon Village, Ohio	
OH987	Litchfield Township, Ohio	0.0019838797%
OH988	Lithopolis Village, Ohio	0.0014069809%
OH989	Liverpool Township, Columbiana County, Ohio	0.0053112911%
ОН990	Liverpool Township, Medina	0.0054202427%
011990	County, Ohio	0.003420242770
OH991	Lockbourne Village, Ohio	0.0000076368%
OH992	Lockington Village, Ohio	0.0000443696%
OH992 OH993	Lockland Village, Ohio	0.0146296956%
OH993 OH994	Lockland Village, Onio Lodi Township, Ohio	0.0003856097%
OH994 OH995	Lodi Village, Ohio	0.0068845348%
OH996	Logan City, Ohio	0.0081742815%
OH997	Logan County, Ohio	0.2671308245%
OH998	Logan Township, Ohio	0.0001602471%
OH999	London City, Ohio	0.0432082694%
OH1000	Londonderry Township, Ohio	0.0001223811%



OH1001	Lorain City, Ohio	0.2833225817%
OH1002	Lorain County, Ohio	1.3357776870%
OH1003	Lordstown Village, Ohio	0.0208012082%
OH1004	Lore City Village, Ohio	0.0001903706%
OH1005	Lostcreek Township, Ohio	0.0008063368%
OH1006	Loudon Township, Carroll	0.0003703748%
	County, Ohio	
OH1007	Loudon Township, Seneca	0.0000802169%
	County, Ohio	
OH1008	Loudonville Village, Ohio	0.0063961356%
OH1009	Louisville City, Ohio	0.0170110645%
OH1010	Loveland City, Ohio	0.0476149868%
OH1011	Lowell Village, Ohio	0.0000835538%
OH1012	Lowellville Village, Ohio	0.0039921417%
OH1013	Lower Salem Village, Ohio	0.0000220891%
OH1014	Lucas County, Ohio	3.1972089435%
OH1015	Lucas Village, Ohio	0.0007671706%
OH1016	Luckey Village, Ohio	0.0005693772%
OH1017	Ludlow Falls Village, Ohio	0.0002558525%
OH1018	Ludlow Township, Ohio	0.0000501323%
OH1019	Lykens Township, Ohio	0.0000217523%
OH1020	Lynchburg Village, Ohio	0.0028908592%
OH1021	Lyndhurst City, Ohio	0.0338761729%
OH1022	Lynn Township, Ohio	0.0000111068%
OH1023	Lyons Village, Ohio	0.0001442518%
OH1024	Macedonia City, Ohio	0.0527014847%
OH1025	Macksburg Village, Ohio	0.0000477742%
OH1026	Mad River Township, Champaign	0.0003806616%
	County, Ohio	
OH1027	Mad River Township, Clark	0.0132962505%
	County, Ohio	
OH1028	Madeira City, Ohio	0.0133187012%
OH1029	Madison County, Ohio	0.2562654482%
OH1030	Madison Township, Butler	0.0065436778%
	County, Ohio	
OH1031	Madison Township, Clark County,	0.0028035083%
	Ohio	
OH1032	Madison Township, Columbiana	0.0001863611%
	County, Ohio	
OH1033	Madison Township, Fayette	0.0003651188%
	County, Ohio	
OH1034	Madison Township, Franklin	0.0648596631%
	County, Ohio	
OH1035	Madison Township, Guernsey	0.0001087832%
	County, Ohio	
OH1036	Madison Township, Hancock	0.0001546084%
	County, Ohio	
OH1037	Madison Township, Highland	0.0000451704%
	County, Ohio	
OH1038	Madison Township, Lake County,	0.0185550292%
	Ohio	



OH1039	Madison Township, Licking	0.0016124501%
011040	County, Ohio	0.00002006199/
OH1040	Madison Township, Muskingum County, Ohio	0.0000200618%
OH1041	Madison Township, Pickaway	0.0005781272%
	County, Ohio	
OH1042	Madison Township, Richland	0.0162443911%
	County, Ohio	
OH1043	Madison Township, Sandusky	0.0010398844%
0111044	County, Ohio	0 0000 41 55 570/
OH1044	Madison Township, Scioto	0.0090415557%
OH1045	County, Ohio Madison Township, Williams	0.0001650168%
0111045	County, Ohio	0.000103010870
OH1046	Madison Village, Ohio	0.0069557668%
OH1047	Magnetic Springs Village, Ohio	0.0003286007%
OH1048	Magnolia Village, Ohio	0.0039121470%
OH1049	Mahoning County, Ohio	1.6000258367%
OH1050	Maineville Village, Ohio	0.0020362222%
OH1051	Malaga Township, Ohio	0.0000561065%
OH1052	Malinta Village, Ohio	0.0000609111%
OH1053	Malta Village, Ohio	0.0001392397%
OH1054	Malvern Village, Ohio	0.0005882424%
OH1055	Manchester Township, Ohio	0.0013966912%
OH1056	Manchester Village, Ohio	0.0025562084%
OH1057	Mansfield City, Ohio	0.2140405926%
OH1058	Mantua Township, Ohio	0.0000649985%
OH1059	Mantua Village, Ohio	0.0015884020%
OH1060	Maple Heights City, Ohio	0.0395380059%
OH1061	Marble Cliff Village, Ohio	0.0004658471%
OH1062	Marblehead Village, Ohio	0.0019235388%
OH1063	Marengo Village, Ohio	0.0002597814%
OH1064	Margaretta Township, Ohio	0.0078229674%
OH1065	Mariemont Village, Ohio	0.0153812210%
OH1066	Marietta City, Ohio	0.0852917164%
OH1067	Marietta Township, Ohio	0.0002088845%
OH1068	Marion City, Ohio	0.2496505326%
OH1069	Marion County, Ohio	0.3374233828%
OH1070	Marion Township, Allen County, Ohio	0.0001840837%
OH1071	Marion Township, Clinton	0.0020965523%
0111071	County, Ohio	0.002090332370
OH1072	Marion Township, Fayette County,	0.0007695582%
0111072	Ohio	0.000707556270
OH1073	Marion Township, Hardin County,	0.0006108726%
	Ohio	
OH1074	Marion Township, Henry County,	0.0000947506%
	Ohio	
OH1075	Marion Township, Hocking	0.0001634856%
	County, Ohio	



OH1076	Marion Township, Marion County,	0.0526451142%
	Ohio	
OH1077	Marion Township, Mercer County,	0.0015069562%
	Ohio	
OH1078	Marion Township, Pike County,	0.0001943597%
	Ohio	
OH1079	Mark Township, Ohio	0.0001324155%
OH1080	Marlboro Township, Delaware	0.0001979724%
	County, Ohio	
OH1081	Marlboro Township, Stark County,	0.0048193068%
	Ohio	
OH1082	Marseilles Township, Ohio	0.0000067465%
OH1083	Marseilles Village, Ohio	0.0000067465%
OH1084	Marshall Township, Ohio	0.0006323861%
OH1085	Marshallville Village, Ohio	0.0004600557%
OH1086	Martins Ferry City, Ohio	0.0347299689%
OH1087	Martinsburg Village, Ohio	0.0000165369%
OH1088	Martinsville Village, Ohio	0.0006022012%
OH1089	Mary Ann Township, Ohio	0.0009452294%
OH1090	Marysville City, Ohio	0.0386422342%
OH1091	Mason City, Ohio	0.1510527828%
OH1092	Mason Township, Ohio	0.0000347710%
OH1093	Massie Township, Ohio	0.0001279911%
OH1094	Massillon City, Ohio	0.1194930798%
OH1095	Matamoras Village, Ohio	0.0003175044%
OH1096	Maumee City, Ohio	0.0830057490%
OH1097	Mayfield Heights City, Ohio	0.0460098010%
OH1098	Mayfield Village, Ohio	0.0222206201%
OH1099	McArthur Village, Ohio	0.0034201873%
OH1100	McClure Village, Ohio	0.0000744469%
OH1101	McComb Village, Ohio	0.0019536880%
OH1102	McConnelsville Village, Ohio	0.0038344466%
OH1103	McDonald Township, Ohio	0.0004331642%
OH1104	McDonald Village, Ohio	0.0085762358%
OH1105	McGuffey Village, Ohio	0.0000111068%
OH1106	McKean Township, Ohio	0.0016773188%
OH1107	McLean Township, Ohio	0.0000088739%
OH1108	Mead Township, Ohio	0.0016310431%
OH1109	Mecca Township, Ohio	0.0015686157%
OH1110	Mechanicsburg Village, Ohio	0.0059742716%
OH1111	Medina City, Ohio	0.0850942672%
OH1112	Medina County, Ohio	0.7825696764%
OH1113	Medina Township, Ohio	0.0180792844%
OH1114	Meigs County, Ohio	0.1986571471%
OH1115	Meigs Township, Ohio	0.0019764498%
OH1116	Meigsville Township, Ohio	0.0000749752%
OH1117	Melrose Village, Ohio	0.0001123652%
OH1118	Mendon Village, Ohio	0.0000902369%
OH1119	Mentor City, Ohio	0.2495262895%
OH1120	Mentor-On-The-Lake City, Ohio	0.0195974466%
OH1121	Mercer County, Ohio	0.1655486085%



OH1122	Mesopotamia Township, Ohio	0.0029496795%
OH1123	Metamora Village, Ohio	0.0001589872%
OH1124	Meyers Lake Village, Ohio	0.0015027860%
OH1125	Miami County, Ohio	0.5778482109%
OH1126	Miami Township, Clermont	0.2187745945%
0111120	County, Ohio	0.210771091070
OH1127	Miami Township, Greene County,	0.0056649739%
0111127	Ohio	0.005004775770
OH1128	Miami Township, Hamilton	0.0222368033%
011128		0.022230803376
0111120	County, Ohio Mianai Tananakin, Lagan County	0.000000400000/
OH1129	Miami Township, Logan County,	0.0002394092%
0111120	Ohio	0.1054(005000)
OH1130	Miami Township, Montgomery	0.1354683508%
	County, Ohio	
OH1131	Miamisburg City, Ohio	0.1660413479%
OH1132	Middle Point Village, Ohio	0.0010159860%
OH1133	Middleburg Heights City, Ohio	0.0377244809%
OH1134	Middlebury Township, Ohio	0.0002811281%
OH1135	Middlefield Village, Ohio	0.0110639374%
OH1136	Middleport Village, Ohio	0.0066985891%
OH1137	Middleton Township, Columbiana	0.0013311506%
	County, Ohio	
OH1138	Middleton Township, Wood	0.0032264709%
	County, Ohio	
OH1139	Middletown City, Ohio	0.5826547123%
OH1140	Midland Village, Ohio	0.0000223037%
OH1141	Midvale Village, Ohio	0.0004926798%
OH1142	Midway Village, Ohio	0.0006778443%
OH1143	Mifflin Township, Ashland	0.0003416231%
011115	County, Ohio	0.0003 11023170
OH1144	Mifflin Township, Franklin	0.0915733216%
0111144	County, Ohio	0.071373321070
OH1145	Mifflin Township, Pike County,	0.0001267563%
011143	Ohio	0.000120730370
OH1146		0.0080552911%
ОП1140	Mifflin Township, Richland	0.0080332911%
0111147	County, Ohio	0 00010142(70/
OH1147	Mifflin Township, Wyandot	0.0001214367%
0111140	County, Ohio	0.00015454200/
OH1148	Mifflin Village, Ohio	0.0001545438%
OH1149	Milan Township, Ohio	0.0020258680%
OH1150	Milan Village, Ohio	0.0040820332%
OH1151	Milford Center Village, Ohio	0.0000633084%
OH1152	Milford City, Ohio	0.0751522099%
OH1153	Milford Township, Butler County,	0.0015672512%
	Ohio	
OH1154	Milford Township, Defiance	0.0002979348%
	County, Ohio	
OH1155	Mill Creek Township, Coshocton	0.0000229613%
	County, Ohio	
OH1156	Mill Creek Township, Williams	0.0000628635%
	County, Ohio	
	•	



OH1157	Mill Township, Ohio	0.0121593375%
OH1158	Millbury Village, Ohio	0.0009905091%
OH1159	Millcreek Township, Ohio	0.0000180881%
OH1160	Milledgeville Village, Ohio	0.0000257235%
OH1161	Miller City Village, Ohio	0.0000248351%
OH1162	Miller Township, Ohio	0.0008599212%
OH1163	Millersburg Village, Ohio	0.0018263731%
OH1164	Millersport Village, Ohio	0.0058664571%
OH1165	Millville Village, Ohio	0.0076100550%
OH1166	Millwood Township, Ohio	0.0000543916%
OH1167	Milton Center Village, Ohio	0.0000061223%
OH1168	Milton Township, Ashland	0.0000162678%
	County, Ohio	
OH1169	Milton Township, Mahoning	0.0048642711%
0.111.02	County, Ohio	010010012,1170
OH1170	Miltonsburg Village, Ohio	0.0000172975%
OH1171	Mineral City Village, Ohio	0.0026506173%
OH1172	Minerva Park Village, Ohio	0.0030776456%
OH1172 OH1173	Minerva Village, Ohio	0.0118214870%
OH1174	Mingo Junction Village, Ohio	0.0074909571%
OH1175	Minster Village, Ohio	0.0056442578%
OH1175 OH1176	Mississinawa Township, Ohio	0.0003444623%
OH1170 OH1177	Mogadore Village, Ohio	0.0107618198%
OH1178	Monclova Township, Ohio	0.0108181339%
OH1178 OH1179	Monday Creek Township, Ohio	0.0000430312%
OH1180	Monroe City, Ohio	0.1198391105%
OH1180 OH1181	Monroe County, Ohio	0.0768222745%
OH1181 OH1182	Monroe Township, Adams	0.0016865705%
011182	County, Ohio	0.001080370370
OH1183	Monroe Township, Allen County,	0.0002727166%
011185	Ohio	0.0002/2/100/0
OH1184		0.0010130841%
ОП1184	Monroe Township, Carroll	0.0010130841%
OH1185	County, Ohio Manua Taumahin, Clamant	0.00240210060/
011185	Monroe Township, Clermont	0.0034821896%
0111107	County, Ohio	0.000(1511120/
OH1186	Monroe Township, Darke County,	0.0006151113%
0111107	Ohio	0.000100270(0/
OH1187	Monroe Township, Guernsey	0.0001903706%
0111100	County, Ohio	0.0002520(770/
OH1188	Monroe Township, Harrison	0.0003530677%
0111100	County, Ohio	0.00010007(00/
OH1189	Monroe Township, Knox County,	0.0021828768%
0111100	Ohio	0.01.00502.0540/
OH1190	Monroe Township, Licking	0.0160503654%
0.111.0.1	County, Ohio	0.00010050000
OH1191	Monroe Township, Logan County,	0.0001895323%
0.111.1.00	Ohio	0.0001000001115
OH1192	Monroe Township, Muskingum	0.0001203711%
0.111.1.00	County, Ohio	
OH1193	Monroe Township, Perry County,	0.0000753046%
	Ohio	



OH1194	Monroe Township, Pickaway	0.0003740823%
OH1195	County, Ohio Monroe Township, Preble County,	0.0020296448%
011175	Ohio	0.002029011070
OH1196	Monroe Township, Putnam	0.0007698884%
	County, Ohio	
OH1197	Monroe Township, Richland	0.0011596765%
	County, Ohio	
OH1198	Monroeville Village, Ohio	0.0057515643%
OH1199	Monterey Township, Ohio	0.0001158972%
OH1200	Montezuma Village, Ohio	0.0003248528%
OH1201	Montgomery City, Ohio	0.0491831661%
OH1202	Montgomery County, Ohio	5.1644746001%
OH1203	Montgomery Township, Marion	0.0007252418%
	County, Ohio	
OH1204	Montgomery Township, Wood	0.0011448768%
	County, Ohio	
OH1205	Montpelier Village, Ohio	0.0054141221%
OH1206	Montville Township, Geauga	0.0005742528%
	County, Ohio	
OH1207	Montville Township, Medina	0.0202875314%
	County, Ohio	
OH1208	Moorefield Township, Ohio	0.0090773788%
OH1209	Moraine City, Ohio	0.0890573422%
OH1210	Moreland Hills Village, Ohio	0.0034611065%
OH1211	Morgan County, Ohio	0.0873568346%
OH1212	Morgan Township, Ashtabula	0.0013032327%
	County, Ohio	
OH1213	Morgan Township, Butler County,	0.0060266465%
	Ohio	
OH1214	Morgan Township, Gallia County,	0.0004498495%
	Ohio	
OH1215	Morgan Township, Knox County,	0.0013394926%
	Ohio	
OH1216	Morgan Township, Scioto County,	0.0014216283%
	Ohio	
OH1217	Morral Village, Ohio	0.0008926053%
OH1218	Morris Township, Ohio	0.0000330739%
OH1219	Morristown Village, Ohio	0.0004780643%
OH1220	Morrow County, Ohio	0.2192732037%
OH1221	Morrow Village, Ohio	0.0015475289%
OH1222	Moscow Village, Ohio	0.0010343137%
OH1223	Moulton Township, Ohio	0.0002403706%
OH1224	Mount Blanchard Village, Ohio	0.0000632489%
OH1225	Mount Cory Village, Ohio	0.0001194701%
OH1226	Mount Eaton Village, Ohio	0.0003286112%
OH1227	Mount Gilead Village, Ohio	0.0047705309%
OH1228	Mount Healthy City, Ohio	0.0150472097%
OH1229	Mount Orab Village, Ohio	0.0858253892%
OH1230	Mount Pleasant Township, Ohio	0.0009562924%
OH1231	Mount Pleasant Village, Ohio	0.0001593821%



OH1232	Mount Sterling Village, Ohio	0.0092167280%
OH1233	Mount Vernon City, Ohio	0.0916146794%
OH1234	Mount Victory Village, Ohio	0.0003726928%
OH1235	Mowrystown Village, Ohio	0.0099826658%
OH1236	Munroe Falls City, Ohio	0.0144765234%
OH1237	Munson Township, Ohio	0.0126431327%
OH1238	Murray City Village, Ohio	0.0003666041%
OH1239	Muskingum County, Ohio	0.5186890264%
OH1240	Muskingum Township, Ohio	0.0034591272%
OH1241	Mutual Village, Ohio	0.0000512624%
OH1242	Napoleon City, Ohio	0.0200262083%
OH1243	Napoleon Township, Ohio	0.0008595230%
OH1244	Nashville Village, Ohio	0.0001163295%
OH1245	Navarre Village, Ohio	0.0045125337%
OH1246	Nellie Village, Ohio	0.0000766034%
OH1247	Nelsonville City, Ohio	0.0153618582%
OH1248	Nevada Village, Ohio	0.0000539719%
OH1249	Neville Village, Ohio	0.0000172386%
OH1250	New Albany City, Ohio	0.0355984449%
OH1251	New Alexandria Village, Ohio	0.0001593821%
OH1252	New Athens Village, Ohio	0.0001049661%
OH1252 OH1253	New Bavaria Village, Ohio	0.0001925555%
OH1255 OH1254	New Bloomington Village, Ohio	0.0006286558%
OH1255	New Boston Village, Ohio	0.0217793450%
OH1256	New Bremen Village, Ohio	0.0076829566%
OH1250 OH1257	New Carlisle City, Ohio	0.0121258538%
OH1258	New Concord Village, Ohio	0.0073426360%
OH1259	New Franklin City, Ohio	0.0293867642%
OH1260	New Haven Township, Ohio	0.0016334992%
OH1261	New Holland Village, Ohio	0.0001903085%
OH1261 OH1262	New Jasper Township, Ohio	0.0016406755%
OH1262 OH1263	New Knoxville Village, Ohio	0.0011840478%
OH1263 OH1264	New Lebanon Village, Ohio	0.0058388430%
OH1265	New Levington Village, Ohio	0.0129954223%
OH1265 OH1266	New Lexington Vinage, Ohio New London Township, Ohio	0.002882646%
OH1200 OH1267	New London Village, Ohio	0.0030473682%
OH1267 OH1268	<b>e</b> 1	0.0016608005%
OH1268 OH1269	New Madison Village, Ohio New Market Township, Ohio	0.0002484374%
		0.00248437478
OH1270	New Miami Village, Ohio	0.0007615778%
OH1271 OH1272	New Middletown Village, Ohio	
OH1272	New Paris Village, Ohio	0.0016204423%
OH1273	New Philadelphia City, Ohio	0.0774788253%
OH1274	New Richmond Village, Ohio	0.0330808011%
OH1275	New Riegel Village, Ohio	0.0002406507%
OH1276	New Russia Township, Ohio	0.0008375698%
OH1277	New Straitsville Village, Ohio	0.0021300444%
OH1278	New Vienna Village, Ohio	0.0009144537%
OH1279	New Washington Village, Ohio	0.0012290055%
OH1280	New Waterford Village, Ohio	0.0048586998%
OH1281	New Weston Village, Ohio	0.0000861156%
OH1282	Newark City, Ohio	0.1777772576%



OH1283	Newark Township, Ohio	0.0018255901%
OH1284	Newberry Township, Ohio	0.0019874499%
OH1285	Newburgh Heights Village, Ohio	0.0042789708%
OH1286	Newbury Township, Ohio	0.0027755552%
OH1287	Newcomerstown Village, Ohio	0.0076759513%
OH1288	Newton Falls Village, Ohio	0.0365044154%
OH1289	Newton Township, Licking	0.0011027676%
0111202	County, Ohio	0.0001102707070
OH1290	Newton Township, Muskingum	0.0020262466%
0111290	County, Ohio	0.002020210070
OH1291	Newton Township, Pike County,	0.0002281614%
0111291	Ohio	0.000220101470
OH1292		0.0026939270%
011292	Newton Township, Trumbull	0.002093927076
0111202	County, Ohio	0 00055162400/
OH1293	Newtonsville Village, Ohio	0.0005516340%
OH1294	Newtown Village, Ohio	0.0057282940%
OH1295	Ney Village, Ohio	0.0000662077%
OH1296	Nile Township, Ohio	0.0052315920%
OH1297	Niles City, Ohio	0.1643806952%
OH1298	Nimishillen Township, Ohio	0.0122610291%
OH1299	Noble County, Ohio	0.0987433126%
OH1300	Noble Township, Auglaize	0.0000089026%
	County, Ohio	
OH1301	Noble Township, Defiance	0.0003420733%
	County, Ohio	
OH1302	Noble Township, Noble County,	0.0008278915%
	Ohio	
OH1303	North Baltimore Village, Ohio	0.0034529973%
OH1304	North Bend Village, Ohio	0.0025608089%
OH1305	North Bloomfield Township, Ohio	0.0004132886%
OH1306	North Canton City, Ohio	0.0524878920%
OH1307	North College Hill City, Ohio	0.0194144077%
OH1308	North Fairfield Village, Ohio	0.0000686344%
OH1309	North Hampton Village, Ohio	0.0018236413%
OH1310	North Kingsville Village, Ohio	0.0058586766%
OH1310 OH1311	North Lewisburg Village, Ohio	0.0040569220%
OH1312	North Olmsted City, Ohio	0.0399884238%
		0.0021416939%
OH1313	North Perry Village, Ohio	
OH1314	North Randall Village, Ohio	0.0010272691%
OH1315	North Ridgeville City, Ohio	0.1099748579%
OH1316	North Robinson Village, Ohio	0.0000652569%
OH1317	North Royalton City, Ohio	0.0490362937%
OH1318	North Star Village, Ohio	0.0006041028%
OH1319	North Township, Ohio	0.0006202542%
OH1320	Northfield Center Township, Ohio	0.0055419447%
OH1321	Northfield Village, Ohio	0.0204907382%
OH1322	Northwest Township, Ohio	0.0003378915%
OH1323	Northwood City, Ohio	0.0154037964%
OH1324	Norton City, Ohio	0.0374368018%
OH1325	Norwalk City, Ohio	0.0671930963%
OH1326	Norwalk Township, Ohio	0.0009746088%
	-	



OH1327	Norwich Township, Franklin	0.0881825657%
OH1328	County, Ohio Norwich Township, Huron	0.0005490754%
0111220	County, Ohio	0.0007764010/
OH1329	Norwich Village, Ohio	0.0000776491%
OH1330	Norwood City, Ohio	0.1133550899%
OH1331	Nottingham Township, Ohio	0.0002290169%
OH1332	Oak Harbor Village, Ohio	0.0043210926%
OH1333	Oak Hill Village, Ohio	0.0009945397%
OH1334	Oakwood City, Ohio	0.0665292396%
OH1335	Oakwood Village, Cuyahoga	0.0160412015%
	County, Ohio	
OH1336	Oakwood Village, Paulding	0.0006103209%
	County, Ohio	
OH1337	Oberlin City, Ohio	0.0523286319%
OH1338	Obetz Village, Ohio	0.0012677151%
OH1339	Octa Village, Ohio	0.0000132032%
OH1340	Ohio City Village, Ohio	0.0013381279%
OH1341	Ohio Township, Clermont County,	0.0024995915%
	Ohio	
OH1342	Ohio Township, Monroe County,	0.0002805325%
	Ohio	
OH1343	Old Washington Village, Ohio	0.0016589439%
OH1344	Olive Township, Meigs County,	0.0005413001%
	Ohio	
OH1345	Olive Township, Noble County,	0.0002069729%
	Ohio	
OH1346	Olmsted Falls City, Ohio	0.0116318466%
OH1347	Olmsted Township, Ohio	0.0148163807%
OH1348	Ontario City, Ohio	0.0192773910%
OH1349	Orange Township, Ashland	0.0004880329%
	County, Ohio	
OH1350	Orange Township, Carroll County,	0.0003703748%
	Ohio	
OH1351	Orange Township, Delaware	0.0531556020%
	County, Ohio	0100010002070
OH1352	Orange Township, Meigs County,	0.0003383126%
0111002	Ohio	010000000012070
OH1353	Orange Township, Shelby County,	0.0011891054%
0111555	Ohio	0.001107105170
OH1354	Orange Village, Ohio	0.0100237754%
OH1355	Orangeville Village, Ohio	0.0005285553%
OH1356	Oregon City, Ohio	0.0936692081%
OH1357	Orrville City, Ohio	0.0089614214%
OH1358	Orwell Township, Ohio	0.0004813742%
OH1359	Orwell Village, Ohio	0.0054712290%
OH1359 OH1360	Osgood Village, Ohio	0.000984178%
OH1360 OH1361		0.0000984178%
	Osnaburg Township, Ohio	
OH1362	Ostrander Village, Ohio	0.0001237328%
OH1363	Ottawa County, Ohio	0.2393019717%
OH1364	Ottawa Hills Village, Ohio	0.0134021121%



OH1365	Ottawa Village, Ohio	0.0047352274%
OH1366	Ottoville Village, Ohio	0.0010927448%
OH1367	Otway Village, Ohio	0.0001137303%
OH1368	Owensville Village, Ohio	0.0008791667%
OH1369	Oxford City, Ohio	0.0794612533%
OH1370	Oxford Township, Butler County,	0.1101599888%
	Ohio	
OH1371	Oxford Township, Coshocton	0.0002143057%
	County, Ohio	
OH1372	Oxford Township, Guernsey	0.0001223811%
	County, Ohio	
OH1373	Oxford Township, Tuscarawas	0.0000788288%
	County, Ohio	
OH1374	Painesville City, Ohio	0.0828627046%
OH1375	Painesville Township, Ohio	0.0334236916%
OH1376	Paint Township, Fayette County,	0.0000280861%
01110 / 0	Ohio	0.0000200001/0
OH1377	Paint Township, Highland County,	0.0002710226%
01110//	Ohio	0.0002/10220/0
OH1378	Paint Township, Holmes County,	0.0004187862%
0111070	Ohio	0.000110700270
OH1379	Paint Township, Madison County,	0.0000155425%
0111375	Ohio	0.000013312370
OH1380	Paint Township, Ross County,	0.0003836542%
0111500	Ohio	0.000303031270
OH1381	Paint Township, Wayne County,	0.0001894347%
0111501	Ohio	0.000109101770
OH1382	Palestine Village, Ohio	0.0005121741%
OH1383	Palmer Township, Ohio	0.0000584877%
OH1384	Palmyra Township, Ohio	0.0008124819%
OH1385	Pandora Village, Ohio	0.0009188990%
OH1386	Paris Township, Portage County,	0.0001503091%
0111200	Ohio	0.000120209170
OH1387	Paris Township, Stark County,	0.0010390703%
0111507	Ohio	0.001057070570
OH1388	Parkman Township, Ohio	0.0008613792%
OH1389	Parma City, Ohio	0.1543116176%
OH1300 OH1390	Parma Heights City, Ohio	0.0326118418%
OH1391	Parral Village, Ohio	0.0000098536%
OH1392	Pataskala City, Ohio	0.0174033408%
OH1392 OH1393	Patterson Village, Ohio	0.0000841761%
OH1394	Paulding County, Ohio	0.0839721160%
OH1395	Paulding Township, Ohio	0.0001534939%
OH1396	Paulding Village, Ohio	0.0016847781%
OH1390 OH1397	Paxton Township, Ohio	0.0010329152%
OH1397 OH1398	Payne Village, Ohio	0.0005664655%
OH1398 OH1399	Pease Township, Ohio	0.0005202465%
OH1399 OH1400	Pebble Township, Ohio	0.0003464673%
OH1400 OH1401	Pee Pee Township, Ohio	0.0015041749%
OH1401 OH1402	Peebles Village, Ohio	0.0013041749%
OH1402 OH1403	Pemberville Village, Ohio	0.0012856905%
0111703	i ember vine vinage, Onio	0.0012030303/0



OH1404	Peninsula Village, Ohio	0.0050407601%
OH1405	Penn Township, Ohio	0.0001392397%
OH1406	Pepper Pike City, Ohio	0.0193758750%
OH1407	Perkins Township, Ohio	0.0512077107%
OH1408	Perry County, Ohio	0.2380485965%
OH1409	Perry Township, Allen County,	0.0045543679%
	Ohio	
OH1410	Perry Township, Brown County,	0.0143559087%
	Ohio	01011222700770
OH1411	Perry Township, Columbiana	0.0048853229%
	County, Ohio	0.001005522570
OH1412	Perry Township, Fayette County,	0.0003538844%
0111412	Ohio	0.00033300+7/0
OH1413	Perry Township, Franklin County,	0.0091642053%
0111413	Ohio	0.009104203370
OH1414	Perry Township, Lake County,	0.0025586608%
011414	Ohio	0.002338000876
0111415		0.00000142120/
OH1415	Perry Township, Lawrence	0.0009214313%
0111417	County, Ohio	0.0016309840%
OH1416	Perry Township, Licking County,	0.0010309840%
0111417	Ohio D. T. L. C. (	0.000(00005000/
OH1417	Perry Township, Logan County,	0.0026933538%
0111410	Ohio Dan Tanaka Gara	0.00007777(00/
OH1418	Perry Township, Monroe County,	0.0000872768%
0111410	Ohio	0.000700/0770/
OH1419	Perry Township, Muskingum	0.0027986277%
0111420	County, Ohio	0.00000014000/
OH1420	Perry Township, Pickaway	0.0000291493%
0111401	County, Ohio	0.00010(75(00)
OH1421	Perry Township, Pike County,	0.0001267563%
	Ohio	0.00000 <b>05</b> 0.40/
OH1422	Perry Township, Putnam County,	0.0000082784%
o	Ohio	0.00041004510/
OH1423	Perry Township, Richland County,	0.0004103471%
	Ohio	
OH1424	Perry Township, Stark County,	0.0537347763%
	Ohio	
OH1425	Perry Township, Wood County,	0.0001040797%
	Ohio	
OH1426	Perry Village, Ohio	0.0054300469%
OH1427	Perrysburg City, Ohio	0.0576846462%
OH1428	Perrysburg Township, Ohio	0.0342177338%
OH1429	Perrysville Village, Ohio	0.0008459238%
OH1430	Peru Township, Huron County,	0.0000274538%
	Ohio	
OH1431	Peru Township, Morrow County,	0.0000708495%
	Ohio	
OH1432	Phillipsburg Village, Ohio	0.0041962937%
OH1433	Philo Village, Ohio	0.0010532470%
OH1434	Pickaway County, Ohio	0.0934088328%
OH1435	Pickaway Township, Ohio	0.0005441197%
	-	



OH1436	Pickerington City, Ohio	0.0350194279%
OH1437	Pierce Township, Ohio	0.0721778605%
OH1438	Pierpont Township, Ohio	0.0011858243%
OH1439	Pike County, Ohio	0.3072066041%
OH1440	Pike Township, Brown County,	0.0024184900%
	Ohio	
OH1441	Pike Township, Clark County,	0.0026810249%
	Ohio	
OH1442	Pike Township, Perry County,	0.0022268646%
	Ohio	
OH1443	Pike Township, Stark County,	0.0021276201%
	Ohio	
OH1444	Piketon Village, Ohio	0.0023999196%
OH1445	Pioneer Village, Ohio	0.0028760068%
OH1446	Piqua City, Ohio	0.0869480927%
OH1447	Pitsburg Village, Ohio	0.0005659024%
OH1448	Pitt Township, Ohio	0.0002833522%
OH1449	Plain City Village, Ohio	0.0102501421%
OH1450	Plain Township, Franklin County,	0.0388485937%
	Ohio	
OH1451	Plain Township, Stark County,	0.0464019090%
	Ohio	
OH1452	Plain Township, Wayne County,	0.0002976831%
	Ohio	
OH1453	Plain Township, Wood County,	0.0002693828%
	Ohio	
OH1454	Plainfield Village, Ohio	0.0000153076%
OH1455	Pleasant City Village, Ohio	0.0008654831%
OH1456	Pleasant Hill Village, Ohio	0.0002839214%
OH1457	Pleasant Plain Village, Ohio	0.0000116356%
OH1458	Pleasant Township, Brown	0.0012092450%
	County, Ohio	
OH1459	Pleasant Township, Clark County,	0.0032390047%
	Ohio	
OH1460	Pleasant Township, Fairfield	0.0068849393%
	County, Ohio	
OH1461	Pleasant Township, Franklin	0.0137844922%
0.111.1.0	County, Ohio	0.00000110.000/
OH1462	Pleasant Township, Hancock	0.0002811062%
01114(2	County, Ohio	0.000000000000000
OH1463	Pleasant Township, Henry County,	0.0002233406%
0111464	Ohio	0.004564105004
OH1464	Pleasant Township, Knox County,	0.0045641970%
0111465	Ohio National Annual Annua	0.000/22/00.40/
OH1465	Pleasant Township, Marion	0.0096326984%
0111466	County, Ohio	0.000100000000
OH1466	Pleasant Township, Perry County,	0.0001828826%
0111467	Ohio Diana Tanan Line Canada	0.000220007700
OH1467	Pleasant Township, Seneca	0.0003208676%
	County, Ohio	



OH1468	Pleasant Township, Van Wert	0.0002849717%
	County, Ohio	
OH1469	Pleasantville Village, Ohio	0.0000570350%
OH1470	Plymouth Township, Ohio	0.0017493844%
OH1471	Plymouth Village, Ohio	0.0065060016%
OH1472	Poland Township, Ohio	0.0148262002%
OH1473	Poland Village, Ohio	0.0061663235%
OH1474	Polk Township, Ohio	0.0010767393%
OH1475	Polk Village, Ohio	0.0000406694%
OH1476	Pomeroy Village, Ohio	0.0093881741%
OH1477	Port Clinton City, Ohio	0.0145364578%
OH1478	Port Jefferson Village, Ohio	0.0003105872%
OH1479	Port Washington Village, Ohio	0.0003251687%
OH1480	Port William Village, Ohio	0.0010928837%
OH1481	Portage County, Ohio	0.9187057360%
OH1482	Portage Township, Hancock	0.0001686637%
	County, Ohio	
OH1483	Portage Township, Ottawa	0.0000480885%
	County, Ohio	
OH1484	Portage Township, Wood County,	0.0001408137%
	Ohio	
OH1485	Portage Village, Ohio	0.0016040519%
OH1486	Porter Township, Delaware	0.0036954857%
	County, Ohio	
OH1487	Porter Township, Scioto County,	0.0395496982%
	Ohio	
OH1488	Portsmouth City, Ohio	0.2233662325%
OH1489	Potsdam Village, Ohio	0.0000227137%
OH1490	Powell City, Ohio	0.0184361841%
OH1491	Powhatan Point Village, Ohio	0.0016591645%
OH1492	Prairie Township, Franklin	0.0344574120%
	County, Ohio	
OH1493	Prairie Township, Holmes County,	0.0003867956%
	Ohio	
OH1494	Preble County, Ohio	0.3067055248%
OH1495	Proctorville Village, Ohio	0.0018254771%
OH1496	Prospect Village, Ohio	0.0011157566%
OH1497	Providence Township, Ohio	0.0026476678%
OH1498	Pulaski Township, Ohio	0.0002907439%
OH1499	Pultney Township, Ohio	0.0018560145%
OH1500	Pusheta Township, Ohio	0.0002670784%
OH1501	Put In Bay Township, Ohio	0.0034623699%
OH1502	Put-In-Bay Village, Ohio	0.0040050827%
OH1502 OH1503	Putnam County, Ohio	0.1372967601%
OH1504	Quaker City Village, Ohio	0.0004351328%
OH1505	Quincy Village, Ohio	0.0003391631%
OH1505 OH1506	Raccoon Township, Ohio	0.0003561309%
OH1507	Racine Village, Ohio	0.0010826003%
OH1508	Radnor Township, Ohio	0.0001814747%
OH1508 OH1509	Randolph Township, Ohio	0.0013730943%
OH1509 OH1510	Range Township, Ohio	0.0007149570%
0111010	Kunge rownship, Olio	0.000/17/0/0/0



OH1511	Rarden Township, Ohio	0.0020471447%
OH1512	Rarden Village, Ohio	0.0005117862%
OH1513	Ravenna City, Ohio	0.0218557620%
OH1515 OH1514	Ravenna Township, Ohio	0.0059636168%
	A 1	
OH1515	Rawson Village, Ohio	0.0001405531%
OH1516	Rayland Village, Ohio	0.0003984552%
OH1517	Reading City, Ohio	0.0457344992%
OH1518	Reading Township, Ohio	0.0019364040%
OH1519	Recovery Township, Ohio	0.0000812132%
OH1520	Reily Township, Ohio	0.0012764211%
OH1521	Reminderville Village, Ohio	0.0151415568%
OH1522	Rendville Village, Ohio	0.0001828826%
OH1523	Republic Village, Ohio	0.0011130095%
OH1524	Reynoldsburg City, Ohio	0.0697130845%
OH1525	Rice Township, Ohio	0.0003978688%
OH1526	Richfield Township, Henry	0.0023349246%
	County, Ohio	
OH1527	Richfield Township, Lucas	0.0047039321%
	County, Ohio	
OH1528	Richfield Township, Summit	0.0095996121%
	County, Ohio	
OH1529	Richfield Village, Ohio	0.0399887454%
OH1530	Richland County, Ohio	0.7455113947%
OH1531	Richland Township, Allen County,	0.0002999883%
0111991	Ohio	0.000277700370
OH1532		0.0026715361%
011332	Richland Township, Belmont	0.0020/1550176
0111522	County, Ohio	0.00057000750/
OH1533	Richland Township, Clinton	0.0005798975%
	County, Ohio	
OH1534	Richland Township, Darke	0.0002952534%
	County, Ohio	
OH1535	Richland Township, Fairfield	0.0003503579%
	County, Ohio	
OH1536	Richland Township, Holmes	0.0001483201%
	County, Ohio	
OH1537	Richland Township, Wyandot	0.0001079437%
011100 /	County, Ohio	01000107910770
OH1538	Richmond Heights City, Ohio	0.0218650269%
OH1539	Richmond Township, Ashtabula	0.0003170025%
011339	A 1	0.00031/002376
0111540	County, Ohio	0.00150005700/
OH1540	Richmond Township, Huron	0.0015099572%
	County, Ohio	
OH1541	Richmond Village, Ohio	0.0007609773%
OH1542	Richwood Village, Ohio	0.0014048433%
OH1543	Ridgefield Township, Ohio	0.0003431721%
OH1544	Ridgeville Township, Ohio	0.0002165727%
OH1545	Ridgeway Village, Ohio	0.0003864298%
OH1546	Riley Township, Ohio	0.0007202182%
OH1547	Rio Grande Village, Ohio	0.0014432672%
OH1548	Ripley Township, Holmes County,	0.0000348988%
01110 10	Ohio	0.0000001020070



0.111.5.40		0.0001050(00/
OH1549	Ripley Township, Huron County,	0.0000137269%
0.111.550	Ohio	0.01110000(=00/
OH1550	Ripley Village, Ohio	0.0111932679%
OH1551	Risingsun Village, Ohio	0.0004530528%
OH1552	Rittman City, Ohio	0.0059649971%
OH1553	Riverlea Village, Ohio	0.0001680104%
OH1554	Riverside City, Ohio	0.0817797700%
OH1555	Roaming Shores Village, Ohio	0.0034987688%
OH1556	Rochester Township, Ohio	0.0013537465%
OH1557	Rochester Village, Ohio	0.0000194784%
OH1558	Rock Creek Village, Ohio	0.0002113350%
OH1559	Rockford Village, Ohio	0.0018408327%
OH1560	Rocky Ridge Village, Ohio	0.0002129632%
OH1561	Rocky River City, Ohio	0.0503638414%
OH1562	Rogers Village, Ohio	0.0005457718%
OH1563	Rome Township, Ashtabula	0.0014206410%
	County, Ohio	
OH1564	Rome Township, Athens County,	0.0002813909%
	Ohio	
OH1565	Rome Township, Lawrence	0.0010605153%
	County, Ohio	
OH1566	Rome Village, Ohio	0.0002586036%
OH1567	Rootstown Township, Ohio	0.0026527533%
OH1568	Rose Township, Ohio	0.0004793086%
OH1569	Roseville Village, Ohio	0.0016522526%
OH1570	Ross County, Ohio	1.0109583321%
OH1571	Ross Township, Butler County,	0.0261747113%
	Ohio	
OH1572	Ross Township, Greene County,	0.0002579678%
	Ohio	
OH1573	Ross Township, Jefferson County,	0.0004940844%
	Ohio	
OH1574	Rossburg Village, Ohio	0.0000984178%
OH1575	Rossford City, Ohio	0.0126977241%
OH1576	Roswell Village, Ohio	0.0002759007%
OH1577	Roundhead Township, Ohio	0.0002332423%
OH1578	Royalton Township, Ohio	0.0009661532%
OH1579	Rumley Township, Ohio	0.0006297965%
OH1580	Rush Creek Township, Ohio	0.0026562014%
OH1581	Rush Township, Scioto County,	0.0047482384%
0111001	Ohio	01001,102001,0
OH1582	Rush Township, Tuscarawas	0.0000689752%
0111202	County, Ohio	0.0000000000000000000000000000000000000
OH1583	Rushcreek Township, Ohio	0.0004189662%
OH1584	Rushsylvania Village, Ohio	0.0000099754%
OH1585	Rushville Village, Ohio	0.0000244436%
OH1586	Russell Township, Ohio	0.0185770784%
OH1587	Russells Point Village, Ohio	0.0022943385%
OH1588	Russellville Village, Ohio	0.0057671685%
OH1588 OH1589	Russia Village, Ohio	0.0003460829%
OH1589 OH1590	Rutland Village, Ohio	0.0004567220%
0111070	Radana vinago, Onio	0.000 + 30 / 220 / 0



OH1591	Sabina Village, Ohio	0.0072933257%
OH1592	Sagamore Hills Township, Ohio	0.0226207726%
OH1593	Salem City, Ohio	0.0383095249%
OH1594	Salem Township, Auglaize	0.0001157340%
	County, Ohio	
OH1595	Salem Township, Champaign	0.0003806616%
0111070	County, Ohio	01000200001070
OH1596	Salem Township, Columbiana	0.0009051824%
0111290	County, Ohio	0.0000000000000000000000000000000000000
OH1597	Salem Township, Muskingum	0.0003912060%
0111377	County, Ohio	0.000371200070
OH1598	Salem Township, Ottawa County,	0.0007213271%
0111378	Ohio	0.000/2132/1/0
OH1599	Salem Township, Shelby County,	0.0010648705%
0111333	Ohio	0.0010048/03/0
OH1600	Salem Township, Tuscarawas	0.0026407637%
0111000	County, Ohio	0.002040703770
OH1601	Salem Township, Warren County,	0.0074583911%
0111001	Ohio	0.00/4303911/0
OH1602	Salem Township, Washington	0.0005013228%
0111002	County, Ohio	0.000301322870
OH1603	Salesville Village, Ohio	0.0000679895%
OH1603 OH1604	Salineville Village, Ohio	0.0000079893%
OH1605	Salisbury Township, Ohio	0.0003552282%
OH1605 OH1606	Salt Creek Township, Hocking	0.0003332282%
011000	County, Ohio	0.000185502176
OH1607	Salt Creek Township, Holmes	0.0000465318%
0111007	County, Ohio	0.000040331870
OH1608	Salt Creek Township, Wayne	0.0001391765%
0111008	County, Ohio	0.0001391/03/0
OH1609	Salt Lick Township, Ohio	0.0000430312%
OH1609 OH1610	Salt Rock Township, Ohio	0.0007066458%
OH1611	Salt Rock Township, Ohio Saltcreek Township, Ohio	0.0003935151%
OH1612	Sandusky City, Ohio	0.1261336610%
OH1612 OH1613	Sandusky County, Ohio	0.3072903644%
OH1613 OH1614	• •	0.0000108762%
011014	Sandusky Township, Crawford County, Ohio	0.0000108/0276
OH1615	Sandusky Township, Sandusky	0.0015100930%
011015	County, Ohio	0.001310093076
OH1616	Sandy Township, Stark County,	0.0049479536%
011010	Ohio	0.00494/933070
OH1617		0.0006897517%
011017	Sandy Township, Tuscarawas County, Ohio	0.000089731770
OH1618	Sarahsville Village, Ohio	0.0000689910%
OH1619 OH1620	Sardinia Village, Ohio	0.0044028921% 0.0002294615%
	Savannah Village, Ohio	0.0002294613%
OH1621 OH1622	Saybrook Township, Ohio	
OH1622	Scio Village, Ohio	0.0001526779%
OH1623	Scioto County, Ohio	0.9401796346% 0.0019714756%
OH1624	Scioto Township, Delaware	0.0019/14/30%
	County, Ohio	



OH1625	Scioto Township, Pickaway	0.0062913839%
	County, Ohio	
OH1626	Scioto Township, Pike County,	0.0002619631%
	Ohio	
OH1627	Scioto Township, Ross County,	0.0146969071%
	Ohio	
OH1628	Scipio Township, Meigs County,	0.0004736376%
	Ohio	
OH1629	Scipio Township, Seneca County,	0.0005615183%
	Ohio	
OH1630	Scott Township, Marion County,	0.0001301716%
	Ohio	
OH1631	Scott Township, Sandusky	0.0009313747%
	County, Ohio	
OH1632	Scott Village, Ohio	0.0006416289%
OH1633	Seal Township, Ohio	0.0013351665%
OH1634	Seaman Village, Ohio	0.0025035030%
OH1635	Sebring Village, Ohio	0.0078737318%
OH1636	Seneca County, Ohio	0.2801274556%
OH1637	Seneca Township, Monroe	0.0000124681%
	County, Ohio	
OH1638	Seneca Township, Noble County,	0.0000172477%
	Ohio	
OH1639	Senecaville Village, Ohio	0.0007886782%
OH1640	Seven Hills City, Ohio	0.0208535620%
OH1641	Seven Mile Village, Ohio	0.0013087356%
OH1642	Seville Village, Ohio	0.0055383307%
OH1643	Shadyside Village, Ohio	0.0078177582%
OH1644	Shaker Heights City, Ohio	0.1048407101%
OH1645	Shalersville Township, Ohio	0.0000934354%
OH1646	Sharon Township, Franklin	0.0053763338%
	County, Ohio	
OH1647	Sharon Township, Medina County,	0.0058099333%
	Ohio	
OH1648	Sharon Township, Richland	0.0000802853%
	County, Ohio	
OH1649	Sharonville City, Ohio	0.1284229161%
OH1650	Shawnee Hills Village, Ohio	0.0030520752%
OH1651	Shawnee Township, Ohio	0.0289829613%
OH1652	Shawnee Village, Ohio	0.0005916790%
OH1653	Sheffield Lake City, Ohio	0.0113266702%
OH1654	Sheffield Township, Ashtabula	0.0012562693%
	County, Ohio	
OH1655	Sheffield Township, Lorain	0.0039054125%
	County, Ohio	
OH1656	Sheffield Village, Ohio	0.0383431647%
OH1657	Shelby City, Ohio	0.0301426674%
OH1658	Shelby County, Ohio	0.2601922372%
OH1659	Sherrodsville Village, Ohio	0.0010675510%
OH1660	Sherwood Village, Ohio	0.0012358778%
OH1661	Shiloh Village, Ohio	0.0001516500%



OH1662	Shreve Village, Ohio	0.0012061965%
OH1663	Sidney City, Ohio	0.0768126600%
OH1664	Silver Lake Village, Ohio	0.0087129009%
OH1665	Silverton Village, Ohio	0.0117488480%
OH1666	Sinking Spring Village, Ohio	0.0018697801%
OH1667	Smith Township, Belmont County,	0.0011670394%
	Ohio	
OH1668	Smith Township, Mahoning	0.0056258490%
	County, Ohio	
OH1669	Smithfield Township, Ohio	0.0003028259%
OH1670	Smithfield Village, Ohio	0.0021516579%
OH1671	Smithville Village, Ohio	0.0012448566%
OH1672	Solon City, Ohio	0.0575665779%
OH1673	Somerford Township, Ohio	0.0018806477%
OH1674	Somers Township, Ohio	0.0009493500%
OH1675	Somerset Village, Ohio	0.0013447250%
OH1676	Somerville Village, Ohio	0.0001615723%
OH1677	South Amherst Village, Ohio	0.0020257501%
OH1678	South Bloomfield Township, Ohio	0.0004782339%
OH1679	South Bloomfield Village, Ohio	0.0012874261%
OH1680	South Charleston Village, Ohio	0.0026810249%
OH1681	South Euclid City, Ohio	0.0416202012%
OH1682	South Lebanon Village, Ohio	0.0058643200%
OH1683	South Point Village, Ohio	0.0061370801%
OH1684	South Russell Village, Ohio	0.0067283287%
OH1685	South Salem Village, Ohio	0.0005572426%
OH1686	South Solon Village, Ohio	0.0007460421%
OH1687	South Vienna Village, Ohio	0.0009118207%
OH1688	South Webster Village, Ohio	0.0024736332%
OH1689	South Zanesville Village, Ohio	0.0015547932%
OH1690	Southington Township, Ohio	0.0014492645%
OH1691	Sparta Village, Ohio	0.0000770825%
OH1692	Spencer Township, Allen County,	0.0001636300%
	Ohio	
OH1693	Spencer Township, Guernsey	0.0001631748%
	County, Ohio	
OH1694	Spencer Township, Lucas County,	0.0024565990%
	Ohio	
OH1695	Spencer Township, Medina	0.0000708528%
	County, Ohio	
OH1696	Spencer Village, Ohio	0.0016178066%
OH1697	Spencerville Village, Ohio	0.0025294469%
OH1698	Sprigg Township, Ohio	0.0001054107%
OH1699	Spring Valley Township, Ohio	0.0070786377%
OH1700	Spring Valley Village, Ohio	0.0001444620%
OH1701	Springboro City, Ohio	0.0299889938%
OH1702	Springdale City, Ohio	0.0692154947%
OH1703	Springfield City, Ohio	0.4735887613%
OH1704	Springfield Township, Clark	0.0105063514%
	County, Ohio	



OH1705	Springfield Township, Gallia	0.0009746740%
0111507	County, Ohio	0.105005050000
OH1706	Springfield Township, Hamilton County, Ohio	0.1053972703%
OH1707	Springfield Township, Jefferson	0.0002231349%
0111707	County, Ohio	0.000225151970
OH1708	Springfield Township, Lucas	0.0432543386%
	County, Ohio	
OH1709	Springfield Township, Mahoning	0.0039675747%
	County, Ohio	
OH1710	Springfield Township, Richland	0.0177162881%
	County, Ohio	
OH1711	Springfield Township, Ross	0.0053121351%
0111710	County, Ohio	0.04606677677
OH1712	Springfield Township, Summit County, Ohio	0.0469667767%
OH1713	Springfield Township, Williams	0.0004950504%
0111/15	County, Ohio	0.000493030470
OH1714	St Albans Township, Ohio	0.0043369348%
OH1715	St Clair Township, Butler County,	0.0005493458%
0111715	Ohio	0.000377575070
OH1716	St Clair Township, Columbiana	0.0167991211%
0111/10	County, Ohio	0.010799121170
OH1717	St Marys Township, Ohio	0.0002136628%
OH1718	St. Bernard Village, Ohio	0.0379854367%
OH1719	St. Clairsville City, Ohio	0.0187569954%
OH1720	St. Henry Village, Ohio	0.0014076956%
OH1721	St. Louisville Village, Ohio	0.0003799451%
OH1722	St. Marys City, Ohio	0.0281144576%
OH1723	St. Paris Village, Ohio	0.0038066155%
OH1724	Stafford Village, Ohio	0.0000249362%
OH1725	Stark County, Ohio	1.5315796664%
OH1726	Starr Township, Ohio	0.0001436692%
OH1727	Staunton Township, Ohio	0.0003747763%
OH1728	Sterling Township, Ohio	0.0043408795%
OH1729	Steubenville City, Ohio	0.1367338744%
OH1730	Steubenville Township, Ohio	0.0000318764%
OH1731	Stock Township, Harrison County,	0.0003339830%
	Ohio	
OH1732	Stock Township, Noble County,	0.0000344955%
	Ohio	
OH1733	Stockport Village, Ohio	0.0002249256%
OH1734	Stokes Township, Logan County,	0.0047782092%
	Ohio	
OH1735	Stokes Township, Madison	0.0007615846%
	County, Ohio	
OH1736	Stone Creek Village, Ohio	0.0001379503%
OH1737	Stonelick Township, Ohio	0.0184280231%
OH1738	Stoutsville Village, Ohio	0.0000733307%
OH1739	Stow City, Ohio	0.1475892163%
OH1740	Strasburg Village, Ohio	0.0032911011%



OH1741	Stratton Village, Ohio	0.0014981914%
OH1742	Streetsboro City, Ohio	0.0206045399%
OH1743	Strongsville City, Ohio	0.0739396664%
OH1744	Struthers City, Ohio	0.0252671862%
OH1745	Stryker Village, Ohio	0.0016737417%
OH1746	Suffield Township, Ohio	0.0026771277%
OH1747	Sugar Bush Knolls Village, Ohio	0.0000982645%
OH1748	Sugar Creek Township, Allen	0.0002727166%
	County, Ohio	
OH1749	Sugar Creek Township, Putnam	0.0001655674%
	County, Ohio	
OH1750	Sugar Creek Township, Wayne	0.0003634054%
0111700	County, Ohio	
OH1751	Sugar Grove Village, Ohio	0.0001955486%
OH1752	Sugarcreek Township, Ohio	0.0470017417%
OH1753	Sugarcreek Village, Ohio	0.0027688605%
OH1755 OH1754	Sullivan Township, Ohio	0.0017162492%
OH1755	Summerfield Village, Ohio	0.0001212800%
OH1756	Summit Township, Ohio	0.0000062341%
OH1750 OH1757	Summitville Village, Ohio	0.0004792142%
OH1757 OH1758	Sunbury Village, Ohio	0.0082323543%
OH1759	Sunfish Township, Ohio	0.0000676034%
OH1759 OH1760	Swan Creek Township, Ohio	0.000007003478
OH1761	Swanton Township, Ohio	0.004842993978
		0.0013012349%
OH1762 OH1763	Swanton Village, Ohio	
	Switzerland Township, Ohio	0.0001807876%
OH1764	Sycamore Township, Hamilton	0.0584269292%
0111765	County, Ohio	0 00007660500/
OH1765	Sycamore Township, Wyandot	0.0002766058%
OH1766	County, Ohio Swaamara Villaga, Ohio	0 00120007200/
	Sycamore Village, Ohio	0.0012008738%
OH1767	Sylvania City, Ohio	0.0526622027%
OH1768	Sylvania Township, Ohio	0.1247952267%
OH1769	Symmes Township, Hamilton	0.0305202839%
0111770	County, Ohio	0 00005215(50/
OH1770	Symmes Township, Lawrence	0.0000521565%
0111771	County, Ohio	0.00054120010/
OH1771	Syracuse Village, Ohio	0.0005413001%
OH1772	Tallmadge City, Ohio	0.0580737905%
OH1773	Tarlton Village, Ohio	0.0002242634%
OH1774	Tate Township, Ohio	0.0267197716%
OH1775	Taylor Creek Township, Ohio	0.0001110677%
OH1776	Terrace Park Village, Ohio	0.0056698421%
OH1777	Texas Township, Ohio	0.0002936562%
OH1778	The Village of Indian Hill City,	0.0264202950%
	Ohio	
OH1779	Thompson Township, Delaware	0.0002474656%
	County, Ohio	
OH1780	Thompson Township, Geauga	0.0022491568%
	County, Ohio	
OH1781	Thorn Township, Ohio	0.0007422882%



OH1782	Thornville Village, Ohio	0.0006131946%
OH1783	Thurston Village, Ohio	0.0013688400%
OH1784	Tiffin City, Ohio	0.0703803061%
OH1785	Tiffin Township, Ohio	0.0005075927%
OH1786	Tiltonsville Village, Ohio	0.0016575735%
OH1787	Timberlake Village, Ohio	0.0023312243%
OH1788	Tipp City, Ohio	0.0376479790%
OH1789	Tiro Village, Ohio	0.0000326285%
OH1790	Toledo City, Ohio	1.0197706186%
OH1790 OH1791	Tontogany Village, Ohio	0.0001897924%
OH1791 OH1792	Toronto City, Ohio	0.0279077997%
OH1792 OH1793	Townsend Township, Huron	0.0006177098%
0111/93	County, Ohio	0.00001//098/0
OH1794	Townsend Township, Sandusky	0.0000271274%
011/94	1 · · · ·	0.00002/12/470
OH1795	County, Ohio Tramont City Villaga, Ohio	0.0006396354%
	Tremont City Village, Ohio	
OH1796	Trenton City, Ohio	0.0416371797%
OH1797	Trenton Township, Ohio	0.0000577420%
OH1798	Trimble Township, Ohio	0.0023032365%
OH1799	Trimble Village, Ohio	0.0004320101%
OH1800	Trotwood City, Ohio	0.0811683100%
OH1801	Troy City, Ohio	0.0899917302%
OH1802	Troy Township, Ashland County,	0.0002358826%
	Ohio	
OH1803	Troy Township, Athens County,	0.0008754383%
	Ohio	
OH1804	Troy Township, Geauga County,	0.0026032794%
	Ohio	
OH1805	Troy Township, Richland County,	0.0034790294%
	Ohio	
OH1806	Troy Township, Wood County,	0.0027734180%
	Ohio	
OH1807	Trumbull County, Ohio	2.0203599712%
OH1808	Trumbull Township, Ohio	0.0006457459%
OH1809	Truro Township, Ohio	0.0493339720%
OH1810	Tully Township, Ohio	0.0007929647%
OH1811	Turtle Creek Township, Ohio	0.0003372090%
OH1812	Turtlecreek Township, Ohio	0.0071325956%
OH1813	Tuscarawas County, Ohio	0.3721703206%
OH1814	Tuscarawas Township, Ohio	0.0020979323%
OH1815	Tuscarawas Village, Ohio	0.0003842902%
OH1816	Twin Township, Darke County,	0.0003813690%
omoro	Ohio	0.0000001009070
OH1817	Twin Township, Ross County,	0.0052531114%
0111017	Ohio	0.000200111170
OH1818	Twinsburg City, Ohio	0.0833508485%
OH1819	Tymochtee Township, Ohio	0.0003170847%
OH1819 OH1820	Uhrichsville City, Ohio	0.0101787647%
OH1820 OH1821	Union City Village, Ohio	0.0076150778%
OH1821 OH1822	Union City, Ohio	0.0198982889%
OH1822 OH1823	Union County, Ohio	0.3002174205%
0111025	Onion County, Onio	0.30021/4203/0



OH1824	Union Township, Auglaize	0.0001691497%
OH1825	County, Ohio Union Township, Carroll County,	0.0000762536%
	Ohio	
OH1826	Union Township, Champaign County, Ohio	0.0000211479%
OH1827	Union Township, Clermont	0.3185341547%
011102)	County, Ohio	0.010001101770
OH1828	Union Township, Clinton County,	0.0085869431%
	Ohio	
OH1829	Union Township, Fayette County,	0.0014043033%
	Ohio	
OH1830	Union Township, Highland	0.0112248527%
	County, Ohio	
OH1831	Union Township, Lawrence	0.0011822137%
	County, Ohio	
OH1832	Union Township, Licking County,	0.0076823054%
0111022	Ohio Uli Tuli Luci Culi	0.000110704(0/
OH1833	Union Township, Logan County,	0.0001197046%
0111024	Ohio Union Taranahin Managa Carata	0.00046022100/
OH1834	Union Township, Mercer County, Ohio	0.0004692319%
OH1835	Union Township, Miami County,	0.0038499743%
0111055	Ohio	0.003049974370
OH1836	Union Township, Muskingum	0.0003209896%
0111050	County, Ohio	0.000320909070
OH1837	Union Township, Pike County,	0.0001098555%
	Ohio	
OH1838	Union Township, Ross County,	0.0119227921%
	Ohio	
OH1839	Union Township, Tuscarawas	0.0002167791%
	County, Ohio	
OH1840	Union Township, Union County,	0.0002502189%
0.111.0.11	Ohio	
OH1841	Union Township, Van Wert	0.0002973617%
0111040	County, Ohio	0.007002(2(70/
OH1842	Union Township, Warren County, Ohio	0.0079936267%
OH1843	Unionville Center Village, Ohio	0.0001475046%
OH1845 OH1844	Uniopolis Village, Ohio	0.0002492732%
OH1845	Unity Township, Ohio	0.0000798690%
OH1846	University Heights City, Ohio	0.0306916388%
OH1847	Upper Arlington City, Ohio	0.1198448950%
OH1848	Upper Sandusky City, Ohio	0.0108550896%
OH1849	Upper Township, Ohio	0.0007475763%
OH1850	Urbana City, Ohio	0.0575116162%
OH1851	Urbancrest Village, Ohio	0.0003436577%
OH1852	Utica Village, Ohio	0.0044986588%
OH1853	Valley Hi Village, Ohio	0.0001316045%
OH1854	Valley Township, Guernsey	0.0005439160%
	County, Ohio	



OH1855	Valley Township, Scioto County,	0.0018196842%
0111957	Ohio Vallas Vias Villas Ohia	0.0150021(010/
OH1856	Valley View Village, Ohio	0.0158831601%
OH1857	Valleyview Village, Ohio	0.0016037359%
OH1858	Van Buren Township, Darke County, Ohio	0.0003444623%
OH1859	Van Buren Township, Putnam	0.0002317943%
0111039	County, Ohio	0.000231/943/0
OH1860	Van Buren Township, Shelby	0.0003904525%
0111000	County, Ohio	0.000370432370
OH1861	Van Buren Village, Ohio	0.0001188906%
OH1862	Van Wert City, Ohio	0.0528808311%
OH1863	Van Wert County, Ohio	0.1122540604%
OH1864	Vandalia City, Ohio	0.0967305650%
OH1865	Vanlue Village, Ohio	0.0001114793%
OH1866	Venedocia Village, Ohio	0.0000371702%
OH1867	Venice Township, Ohio	0.0000100271%
OH1868	Vermilion City, Ohio	0.0432196320%
OH1869	Vermilion Township, Ohio	0.0012778552%
OH1870	Vermillion Township, Ohio	0.0004880329%
OH1871	Vernon Township, Crawford	0.0000108762%
01110/1	County, Ohio	0.000010070270
OH1872	Vernon Township, Scioto County,	0.0038952614%
0111072	Ohio	0.003075201170
OH1873	Vernon Township, Trumbull	0.0006308563%
0111075	County, Ohio	0.000050050570
OH1874	Verona Village, Ohio	0.0012373333%
OH1875	Versailles Village, Ohio	0.0100017096%
OH1876	Vienna Township, Ohio	0.0042113922%
OH1870 OH1877	Vinton County, Ohio	0.1090168446%
OH1878	Vinton Township, Ohio	0.0001170406%
OH1879	Vinton Village, Ohio	0.0005060807%
OH1880	Violet Township, Ohio	0.0621844457%
OH1881	Virginia Township, Ohio	0.0000841915%
OH1882	Wabash Township, Ohio	0.0000492089%
OH1883	Wadsworth City, Ohio	0.0760959559%
OH1885 OH1884	Waite Hill Village, Ohio	0.0053068521%
OH1885	Wakeman Village, Ohio	0.0018119487%
OH1885 OH1886	Walbridge Village, Ohio	0.0029019871%
OH1887	Waldo Township, Ohio	0.0000743838%
OH1888	Waldo Village, Ohio	0.0004160980%
OH1889	Walnut Township, Fairfield	0.0087100593%
0111009	County, Ohio	0.008/100393/0
011800	Walnut Township, Gallia County,	0.0001499498%
OH1890	Ohio	0.000149949870
OH1891	Walton Hills Village, Ohio	0.0099526568%
OH1891 OH1892	Wapakoneta City, Ohio	0.0275268850%
OH1892 OH1893	Ward Township, Ohio	0.0001486233%
OH1893 OH1894	Warren City, Ohio	0.3520178232%
OH1894 OH1895	Warren County, Ohio	1.0504230532%
0111075	wanen County, Olio	1.0007200002/0



OH1896	Warren Township, Belmont	0.0000984250%
	County, Ohio	
OH1897	Warren Township, Jefferson	0.0004303316%
	County, Ohio	
OH1898	Warren Township, Trumbull	0.0001534515%
	County, Ohio	
OH1899	Warren Township, Tuscarawas	0.0002069255%
	County, Ohio	
OH1900	Warren Township, Washington	0.0008773149%
	County, Ohio	
OH1901	Warrensville Heights City, Ohio	0.0361164097%
OH1902	Warsaw Village, Ohio	0.0003911414%
OH1903	Warwick Township, Ohio	0.0008474093%
OH1904	Washington County, Ohio	0.3325608246%
OH1905	Washington Court House City,	0.0376016242%
	Ohio	
OH1906	Washington Township, Auglaize	0.0023680955%
	County, Ohio	
OH1907	Washington Township, Belmont	0.0000843643%
	County, Ohio	
OH1908	Washington Township, Brown	0.0011782387%
	County, Ohio	
OH1909	Washington Township, Carroll	0.0002178675%
	County, Ohio	
OH1910	Washington Township, Clermont	0.0305984481%
	County, Ohio	
OH1911	Washington Township, Clinton	0.0029440948%
	County, Ohio	
OH1912	Washington Township,	0.0006256408%
0111010	Columbiana County, Ohio	0.00000410150/
OH1913	Washington Township, Coshocton	0.0000841915%
0111014	County, Ohio	0.00021005700/
OH1914	Washington Township, Darke	0.0003198579%
0111015	County, Ohio	0 00025210700/
OH1915	Washington Township, Defiance	0.0003531079%
0111016	County, Ohio Washington Township, Engeldin	0 1225220(100/
OH1916	Washington Township, Franklin County, Ohio	0.1225330619%
OH1917	Washington Township, Guernsey	0.0000951853%
011917	County, Ohio	0.000093183376
OH1918	Washington Township, Hancock	0.0008925122%
0111910	County, Ohio	0.000892312270
OH1919	Washington Township, Harrison	0.0003339830%
0111717	County, Ohio	0.000555765070
OH1920	Washington Township, Henry	0.0002571801%
J111740	County, Ohio	0.00023/1001/0
OH1921	Washington Township, Highland	0.0004065339%
J111/#1	County, Ohio	0.000100000000000
OH1922	Washington Township, Hocking	0.0002427514%
	County, Ohio	
	J,	



OH1923	Washington Township, Holmes	0.0000261741%
OH1924	County, Ohio Washington Township, Jackson	0.0003315132%
0111/21	County, Ohio	0.000551515270
OH1925	Washington Township, Lawrence	0.0000695420%
OH1926	County, Ohio Washington Townshin, Lieking	0.0008154920%
011920	Washington Township, Licking County, Ohio	0.0008134920%
OH1927	Washington Township, Logan	0.0017756185%
	County, Ohio	
OH1928	Washington Township, Lucas	0.0071150384%
	County, Ohio	
OH1929	Washington Township, Mercer	0.0001173080%
	County, Ohio	
OH1930	Washington Township, Miami	0.0009766897%
	County, Ohio	
OH1931	Washington Township, Monroe	0.0000062341%
0111022	County, Ohio	0 101 (01500 40/
OH1932	Washington Township,	0.1316317394%
0111022	Montgomery County, Ohio	0.0002420(000/
OH1933	Washington Township, Morrow	0.0002420690%
0111024	County, Ohio	0 001 40 457 (70/
OH1934	Washington Township,	0.0014845767%
0111025	Muskingum County, Ohio	0.00004020000/
OH1935	Washington Township, Paulding County, Ohio	0.0000402008%
ОН1936	Washington Township, Pickaway	0.0003983733%
0111950	County, Ohio	0.000398373370
OH1937	Washington Township, Preble	0.0006874604%
0111757	County, Ohio	0.000007100170
OH1938	Washington Township, Richland	0.0012132000%
	County, Ohio	
OH1939	Washington Township, Sandusky	0.0006510581%
	County, Ohio	
OH1940	Washington Township, Scioto	0.0113445935%
	County, Ohio	
OH1941	Washington Township, Shelby	0.0000798653%
	County, Ohio	
OH1942	Washington Township, Stark	0.0006531299%
	County, Ohio	
OH1943	Washington Township, Wood	0.0002265264%
	County, Ohio	
OH1944	Washingtonville Village, Ohio	0.0014015930%
OH1945	Waterford Township, Ohio	0.0050048725%
OH1946	Waterloo Township, Ohio	0.0006670006%
OH1947	Watertown Township, Ohio	0.0001503968%
OH1948	Waterville City, Ohio	0.0124831621%
OH1949	Waterville Township, Ohio	0.0015558460%
OH1950	Wauseon City, Ohio	0.0277126990%
OH1951 OH1952	Waverly Village, Ohio Waver County, Ohio	0.0077490360% 0.2257675097%
OH1952	Wayne County, Ohio	0.2257073097%



OH1953	Wayne Lakes Village, Ohio	0.0075166600%
OH1954	Wayne Township, Adams County,	0.0012649279%
	Ohio	
OH1955	Wayne Township, Ashtabula	0.0005165967%
	County, Ohio	
OH1956	Wayne Township, Auglaize	0.0004273255%
0111750	County, Ohio	0.000 12/5255/0
OH1957	Wayne Township, Belmont	0.0000562429%
0111757	County, Ohio	0.000030242970
OH1958	Wayne Township, Butler County,	0.0007432325%
011938	Ohio	0.000743232370
0111050		0 001 4000 2 4 40/
OH1959	Wayne Township, Champaign	0.0014909244%
01110/0	County, Ohio	0.00005120000/
OH1960	Wayne Township, Clermont	0.0020513889%
0111071	County, Ohio	0.00000000000000
OH1961	Wayne Township, Clinton County,	0.0002007337%
	Ohio	
OH1962	Wayne Township, Columbiana	0.0005990178%
	County, Ohio	
OH1963	Wayne Township, Darke County,	0.0000369067%
	Ohio	
OH1964	Wayne Township, Fayette County,	0.0001404303%
	Ohio	
OH1965	Wayne Township, Jefferson	0.0021038433%
	County, Ohio	
OH1966	Wayne Township, Monroe	0.0000062341%
	County, Ohio	
OH1967	Wayne Township, Muskingum	0.0001404329%
	County, Ohio	
OH1968	Wayne Township, Noble County,	0.0000862387%
	Ohio	
OH1969	Wayne Township, Pickaway	0.0000437239%
	County, Ohio	
OH1970	Wayne Township, Tuscarawas	0.0003941438%
0111770	County, Ohio	0.0000000000000000000000000000000000000
OH1971	Wayne Township, Warren County,	0.0038164622%
0111971	Ohio	0.005010102270
OH1972	Wayne Village, Ohio	0.0008081483%
OH1972 OH1973	Waynesburg Village, Ohio	0.0012073007%
OH1973 OH1974	Waynesfield Village, Ohio	0.0007567223%
OH1974 OH1975	Waynesville Village, Ohio	0.0046309511%
OH1975 OH1976	Weathersfield Township, Ohio	0.0249955502%
	Weller Township, Ohio	0.0004460294%
OH1977 OH1978	Wellington Village, Ohio	
	6 6	0.0164981765%
OH1979	Wells Township, Ohio	0.0100888848%
OH1980	Wellston City, Ohio	0.0406103723%
OH1981	Wellsville Village, Ohio	0.0125660620%
OH1982	Wesley Township, Ohio	0.0001253307%
OH1983	West Alexandria Village, Ohio	0.0099845432%
OH1984	West Carrollton City, Ohio	0.0603546931%
OH1985	West Chester Township, Ohio	0.3737167118%



OH1986	West Elkton Village, Ohio	0.0026843690%
OH1987	West Farmington Village, Ohio	0.0001875519%
OH1988	West Jefferson Village, Ohio	0.0159155640%
OH1989	West Lafayette Village, Ohio	0.0026252451%
OH1990	West Leipsic Village, Ohio	0.0002152376%
OH1991	West Liberty Village, Ohio	0.0035013600%
OH1992	West Manchester Village, Ohio	0.0025206880%
OH1993	West Mansfield Village, Ohio	0.0000798031%
OH1994	West Millgrove Village, Ohio	0.0001102020%
OH1995	West Milton Village, Ohio	0.0098350376%
OH1995 OH1996	West Rushville Village, Ohio	0.0001070525%
OH1997	West Salem Village, Ohio	0.0004987159%
OH1998	West Township, Ohio	0.0005857063%
OH1999	West Union Village, Ohio	0.0111998820%
OH2000	West Unity Village, Ohio	0.0014694352%
OH2001	Westerville City, Ohio	0.2122517954%
OH2002	Westfield Center Village, Ohio	0.0015469538%
OH2002 OH2003	Westfield Township, Ohio	0.0022200558%
OH2003 OH2004	A 1	0.0470647273%
OH2004 OH2005	Westlake City, Ohio	
OH2003 OH2006	Westland Township, Ohio	0.0000407937%
	Weston Township, Ohio	0.0001040797%
OH2007	Weston Village, Ohio	0.0009305950%
OH2008	Wharton Village, Ohio	0.0000269859%
OH2009	Wheeling Township, Belmont	0.0005343072%
0110010	County, Ohio	0.00004070270/
OH2010	Wheeling Township, Guernsey	0.0000407937%
0.110.01.1	County, Ohio	
OH2011	Whetstone Township, Ohio	0.0003262846%
OH2012	White Eyes Township, Ohio	0.0001913444%
OH2013	Whitehall City, Ohio	0.0708163966%
OH2014	Whitehouse Village, Ohio	0.0191159792%
OH2015	Whitewater Township, Ohio	0.0072647461%
OH2016	Wickliffe City, Ohio	0.0543194216%
OH2017	Wilkesville Township, Ohio	0.0005461896%
OH2018	Wilkesville Village, Ohio	0.0001034151%
OH2019	Willard City, Ohio	0.0338504955%
OH2020	Williams County, Ohio	0.1507467614%
OH2021	Williamsburg Township, Ohio	0.0138253270%
OH2022	Williamsburg Village, Ohio	0.0064127452%
OH2023	Williamsfield Township, Ohio	0.0004696334%
OH2024	Williamsport Village, Ohio	0.0004226644%
OH2025	Willoughby City, Ohio	0.1356374532%
OH2026	Willoughby Hills City, Ohio	0.0528410843%
OH2027	Willowick City, Ohio	0.0540256495%
OH2028	Wills Township, Ohio	0.0001087832%
OH2029	Willshire Village, Ohio	0.0006690639%
OH2030	Wilmington City, Ohio	0.1278227818%
OH2031	Wilmot Village, Ohio	0.0024343932%
OH2032	Wilson Township, Ohio	0.0006914162%
OH2033	Wilson Village, Ohio	0.0001415832%
OH2034	Winchester Village, Ohio	0.0033994936%
	6 ,	



OH2035	Windham Township, Ohio	0.0001218723%
OH2036	Windham Village, Ohio	0.0030305573%
OH2037	Windsor Township, Ashtabula	0.0006340051%
0.110.000	County, Ohio	0.000=1.000=00/
OH2038	Windsor Township, Lawrence	0.0007128053%
0112020	County, Ohio	0.000400604004
OH2039	Windsor Township, Morgan	0.0004926943%
0.110.0.40	County, Ohio	0.01.60.500.51.00/
OH2040	Wintersville Village, Ohio	0.0169582518%
OH2041	Wood County, Ohio	0.6017827347%
OH2042	Woodlawn Village, Ohio	0.0240822158%
OH2043	Woodmere Village, Ohio	0.0007072352%
OH2044	Woodsfield Village, Ohio	0.0011221301%
OH2045	Woodstock Village, Ohio	0.0001517571%
OH2046	Woodville Township, Ohio	0.0019622167%
OH2047	Woodville Village, Ohio	0.0034270973%
OH2048	Wooster City, Ohio	0.4046402646%
OH2049	Wooster Township, Ohio	0.0017358405%
OH2050	Worthington City, Ohio	0.0819890902%
OH2051	Worthington Township, Ohio	0.0017573559%
OH2052	Wren Village, Ohio	0.0008301349%
OH2053	Wyandot County, Ohio	0.0959147354%
OH2054	Wyoming City, Ohio	0.0220280462%
OH2055	Xenia City, Ohio	0.1268376308%
OH2056	Xenia Township, Ohio	0.0075532986%
OH2057	Yankee Lake Village, Ohio	0.0000341003%
OH2058	Yellow Creek Township, Ohio	0.0010782320%
OH2059	Yellow Springs Village, Ohio	0.0142295064%
OH2060	York Township, Athens County,	0.0005523599%
	Ohio	
OH2061	York Township, Fulton County,	0.0061882726%
	Ohio	
OH2062	York Township, Medina County,	0.0023145263%
	Ohio	
OH2063	York Township, Sandusky	0.0006239306%
	County, Ohio	
OH2064	York Township, Tuscarawas	0.0007784341%
	County, Ohio	
OH2065	York Township, Van Wert	0.0001115107%
	County, Ohio	
OH2066	Yorkshire Village, Ohio	0.0007627380%
OH2067	Yorkville Village, Ohio	0.0011795516%
OH2068	Youngstown City, Ohio	0.5751891038%
OH2069	Zaleski Village, Ohio	0.0000780271%
OH2070	Zane Township, Ohio	0.0012568985%
OH2071	Zanesfield Village, Ohio	0.0001257699%
OH2072	Zanesville City, Ohio	0.1371227251%
OH2073	Zoar Village, Ohio	0.0002364863%



OK1	Ada City, Oklahoma	0.8751127538%
OK2	Adair County, Oklahoma	0.4266209709%
OK3	Alfalfa County, Oklahoma	0.0752358760%
OK4	Altus City, Oklahoma	0.0622184471%
OK5	Anadarko City, Oklahoma	0.2177062552%
OK6	Ardmore City, Oklahoma	0.8834203994%
OK7	Atoka County, Oklahoma	0.3570166411%
OK8	Bartlesville City, Oklahoma	0.7616370548%
OK9	Beaver County, Oklahoma	0.0784743727%
OK10	Beckham County, Oklahoma	0.2846460130%
OK11	Bethany City, Oklahoma	0.2482441625%
OK12	Bixby City, Oklahoma	0.2557077913%
OK13	Blaine County, Oklahoma	0.1909298641%
OK14	Broken Arrow City, Oklahoma	1.9405732012%
OK15	Bryan County, Oklahoma	0.5253079080%
OK16	Burns Flat Town, Oklahoma	0.0297825750%
OK17	Caddo County, Oklahoma	0.4845736458%
OK18	Canadian County, Oklahoma	0.5808839408%
OK19	Carter County, Oklahoma	1.0204659663%
OK20	Cherokee County, Oklahoma	0.0547155245%
OK21	Chickasha City, Oklahoma	0.1510124411%
OK22	Choctaw City, Oklahoma	0.0613538158%
OK23	Choctaw County, Oklahoma	0.4004199348%
OK24	Cimarron County, Oklahoma	0.0722904419%
OK25	Claremore City, Oklahoma	0.7190775254%
OK26	Cleveland County, Oklahoma	0.2725422694%
OK27	Coal County, Oklahoma	0.1610866236%
OK28	Comanche County, Oklahoma	2.0790341012%
OK29	Cotton County, Oklahoma	0.1077265239%
OK30	Coweta City, Oklahoma	0.3910652406%
OK31	Craig County, Oklahoma	0.2892248732%
OK32	Creek County, Oklahoma	1.2474865281%
OK33	Custer County, Oklahoma	0.4049880250%
OK34	Del City, Oklahoma	0.2643825434%
OK35	Delaware County, Oklahoma	0.8410533842%
OK36	Dewey County, Oklahoma	0.0676712782%
OK37	Duncan City, Oklahoma	0.8937861298%
OK38	Durant City, Oklahoma	0.7336303563%
OK39	Edmond City, Oklahoma	1.4615935748%
OK40	El Reno City, Oklahoma	0.2053992273%
OK40 OK41	Elk City, Oklahoma	0.3587477547%
OK42	Ellis County, Oklahoma	0.0583375351%
OK42 OK43	Enid City, Oklahoma	0.7392412881%
OK44	Garfield County, Oklahoma	0.2542221165%
OK45	Garvin County, Oklahoma	0.8411004189%
OK45 OK46	Glenpool City, Oklahoma	0.1608895657%
OK40 OK47	Grady County, Oklahoma	1.0545977812%
OK47 OK48	Grant County, Oklahoma	0.0405478903%
OK48 OK49	Greer County, Oklahoma	0.1583252054%
OK49 OK50	Guthrie City, Oklahoma	0.1856265512%
OK50 OK51	Guymon City, Oklahoma	0.0547591936%
		0.00 1707170070



OK52	Harmon County, Oklahoma	0.0673861249%
OK53	Harper County, Oklahoma	0.0522026584%
OK54	Haskell County, Oklahoma	0.2531508354%
OK55	Hughes County, Oklahoma	0.2061436213%
OK56	Jackson County, Oklahoma	0.4801048418%
OK57	Jefferson County, Oklahoma	0.3090924602%
OK58	Jenks City, Oklahoma	0.1806228639%
OK59	Johnston County, Oklahoma	0.4472082986%
OK60	Kay County, Oklahoma	0.5067583031%
OK61	Kingfisher County, Oklahoma	0.2717757463%
OK62	Kiowa County, Oklahoma	0.2298382701%
OK63	Latimer County, Oklahoma	0.3148762172%
OK64	Lawton City, Oklahoma	0.3312681144%
OK65	Le Flore County, Oklahoma	1.4166392289%
OK66	Lincoln County, Oklahoma	0.6999457500%
OK67	Logan County, Oklahoma	0.5399784520%
OK68	Love County, Oklahoma	0.2288662752%
OK69	Major County, Oklahoma	0.0852741304%
OK70	Marshall County, Oklahoma	0.2609426135%
OK71	Mayes County, Oklahoma	1.2431623622%
OK72	McAlester City, Oklahoma	1.2318612380%
OK73	McClain County, Oklahoma	0.6643227071%
OK74	McCurtain County, Oklahoma	0.8951427325%
OK75	McIntosh County, Oklahoma	0.6473819592%
OK76	Miami City, Oklahoma	0.3080134381%
OK77	Midwest City, Oklahoma	1.3662006673%
OK78	Moore City, Oklahoma	0.2533704430%
OK79	Murray County, Oklahoma	0.5297956437%
OK80	Muskogee City, Oklahoma	2.5039385148%
OK81	Muskogee County, Oklahoma	0.1783839604%
OK82	Mustang City, Oklahoma	0.1655020823%
OK83	Newcastle City, Oklahoma	0.2606099206%
OK84	Noble County, Oklahoma	0.1688783176%
OK85	Norman City, Oklahoma	4.4189589851%
OK86	Nowata County, Oklahoma	0.1569775216%
OK87	Okfuskee County, Oklahoma	0.2609296558%
OK88	Oklahoma City, Oklahoma	14.3489114350%
OK89	Oklahoma County, Oklahoma	3.3422940072%
OK90	Okmulgee City, Oklahoma	0.5086746948%
OK91	Okmulgee County, Oklahoma	0.4742639531%
OK92	Osage County, Oklahoma	0.5896618496%
OK93	Ottawa County, Oklahoma	0.3159777890%
OK94	Owasso City, Oklahoma	0.7456266521%
OK95	Pawnee County, Oklahoma	0.6201145221%
OK96	Payne County, Oklahoma	0.6719554590%
OK97	Pittsburg County, Oklahoma	0.1253496540%
OK98	Ponca City, Oklahoma	0.4343605817%
OK99	Pontotoc County, Oklahoma	0.3451006157%
OK100	Pottawatomie County, Oklahoma	0.8536612997%
OK100 OK101	Pushmataha County, Oklahoma	0.3982344607%
OK101 OK102	Roger Mills County, Oklahoma	0.0439550052%
011102	Roger mins county, oktailoina	0.013733000270



OK103	Rogers County, Oklahoma	1.2081401690%
OK104	Sand Springs City, Oklahoma	0.3849881687%
OK105	Sapulpa City, Oklahoma	1.1421081226%
OK106	Seminole City, Oklahoma	0.2214634802%
OK107	Seminole County, Oklahoma	0.4144393970%
OK108	Sequoyah County, Oklahoma	1.5345087624%
OK109	Shawnee City, Oklahoma	1.3614784311%
OK110	Stephens County, Oklahoma	0.8246887486%
OK111	Stillwater City, Oklahoma	0.8442351700%
OK112	Tahlequah City, Oklahoma	1.5329176592%
OK113	Texas County, Oklahoma	0.3711376613%
OK114	Tillman County, Oklahoma	0.1988848754%
OK115	Tulsa City, Oklahoma	11.8499277217%
OK116	Tulsa County, Oklahoma	5.3498014970%
OK117	Wagoner County, Oklahoma	0.8686244855%
OK118	Warr Acres City, Oklahoma	0.1616160377%
OK119	Washington County, Oklahoma	0.3936750370%
OK120	Washita County, Oklahoma	0.1931168527%
OK121	Weatherford City, Oklahoma	0.1872773945%
OK122	Woods County, Oklahoma	0.1975804400%
OK123	Woodward City, Oklahoma	0.2327716722%
OK124	Woodward County, Oklahoma	0.1781706634%
OK125	Yukon City, Oklahoma	0.3103071173%



OR1	Albany City, Oregon	1.1574421234%
OR2	Ashland City, Oregon	0.5725593238%
OR3	Astoria City, Oregon	0.1859283065%
OR4	Baker County, Oregon	0.4771636205%
OR5	Beaverton City, Oregon	0.9709676029%
OR6	Bend City, Oregon	0.9443519043%
OR7	Benton County, Oregon	1.0219885306%
OR8	Canby City, Oregon	0.1716812437%
OR9	Central Point City, Oregon	0.1718730043%
OR10	Clackamas County, Oregon	7.7713142577%
OR11	Clatsop County, Oregon	1.1423692099%
OR12	Columbia County, Oregon	1.0096699413%
OR13	Coos Bay City, Oregon	0.2538945929%
OR14	Coos County, Oregon	1.5633002470%
OR15	Cornelius City, Oregon	0.0949750265%
OR15 OR16	Corvallis City, Oregon	0.6633711425%
OR10 OR17	Cottage Grove City, Oregon	0.0910229575%
OR17 OR18	Crook County, Oregon	0.3513229911%
OR18 OR19	Curry County, Oregon	0.7612961295%
OR19 OR20		0.1606964683%
	Dallas City, Oregon	
OR21	Deschutes County, Oregon	2.2569753600%
OR22	Douglas County, Oregon	2.5689481047%
OR23	Eugene City, Oregon	2.7611039932%
OR24	Forest Grove City, Oregon	0.2522169415%
OR26	Gladstone City, Oregon	0.1181360032%
OR28	Grants Pass City, Oregon	0.8232581895%
OR29	Gresham City, Oregon	0.9831942718%
OR30	Happy Valley City, Oregon	0.0103506009%
OR32	Hermiston City, Oregon	0.1316304314%
OR33	Hillsboro City, Oregon	1.5083519364%
OR34	Hood River County, Oregon	0.3553687498%
OR35	Independence City, Oregon	0.0808970601%
OR36	Jackson County, Oregon	4.0769510640%
OR37	Jefferson County, Oregon	0.3674692915%
OR38	Josephine County, Oregon	1.6536523798%
OR39	Keizer City, Oregon	0.1916558451%
OR40	Klamath County, Oregon	1.2169628601%
OR41	Klamath Falls City, Oregon	0.3209275214%
OR42	La Grande City, Oregon	0.2715648669%
OR44	Lake Oswego City, Oregon	0.6934160342%
OR45	Lane County, Oregon	6.3326808234%
OR46	Lebanon City, Oregon	0.3269345282%
OR47	Lincoln County, Oregon	1.5190343268%
OR48	Linn County, Oregon	1.8185376689%
OR49	Malheur County, Oregon	0.5014027023%
OR50	Marion County, Oregon	4.1636475308%
OR51	McMinnville City, Oregon	0.4803592635%
OR52	Medford City, Oregon	1.5540758598%
OR53	Milwaukie City, Oregon	0.2113647118%
OR54	Monmouth City, Oregon	0.0706960930%
OR55	Morrow County, Oregon	0.1351544937%



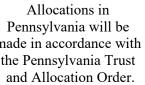
OR56	Multnomah County, Oregon	13.9643815662%
OR57	Newberg City, Oregon	0.4093257361%
OR58	Newport City, Oregon	0.1908392623%
OR59	Ontario City, Oregon	0.1869780182%
OR60	Oregon City, Oregon	0.2765040475%
OR61	Pendleton City, Oregon	0.3521049458%
OR62	Polk County, Oregon	0.7074299681%
OR63	Portland City, Oregon	8.2736702858%
OR64	Prineville City, Oregon	0.0924861843%
OR65	Redmond City, Oregon	0.1550311086%
OR66	Roseburg City, Oregon	0.6370799877%
OR67	Salem City, Oregon	3.0438221421%
OR68	Sandy City, Oregon	0.0775015682%
OR70	Sherwood City, Oregon	0.1404204928%
OR71	Silverton City, Oregon	0.0775630731%
OR72	Springfield City, Oregon	1.1667234659%
OR73	St. Helens City, Oregon	0.1964453077%
OR74	The Dalles City, Oregon	0.1723418738%
OR75	Tigard City, Oregon	0.5049875956%
OR76	Tillamook County, Oregon	0.9001228870%
OR77	Troutdale City, Oregon	0.0899929610%
OR78	Tualatin City, Oregon	0.1551565618%
OR79	Umatilla County, Oregon	0.9738633884%
OR80	Union County, Oregon	0.4153841374%
OR82	Wasco County, Oregon	0.4116278731%
OR83	Washington County, Oregon	7.2167622210%
OR84	West Linn City, Oregon	0.1600504983%
OR86	Wilsonville City, Oregon	0.1383351396%
OR87	Woodburn City, Oregon	0.2069349266%
OR88	Yamhill County, Oregon	1.4120246444%

PA2	Adams County, Pennsylvania	
PA4	Aliquippa City, Pennsylvania	
PA5	Allegheny County, Pennsylvania	
PA6	Allentown City, Pennsylvania	
PA10	Armstrong County, Pennsylvania	
PA13	Beaver County, Pennsylvania	
PA14	Bedford County, Pennsylvania	
PA15	Bensalem Township, Pennsylvania	
PA16	Berks County, Pennsylvania	
PA20	Blair County, Pennsylvania	
PA22	Bradford County, Pennsylvania	
PA23	Bristol Township, Pennsylvania	
PA25	Bucks County, Pennsylvania	
PA27	Butler County, Pennsylvania	
PA30	Cambria County, Pennsylvania	
PA31	Cameron County, Pennsylvania	
PA32	Carbon County, Pennsylvania	
PA36	Centre County, Pennsylvania	
PA40	Chester County, Pennsylvania	
PA42	Clarion County, Pennsylvania	
PA43	Clearfield County, Pennsylvania	
PA44	Clinton County, Pennsylvania	
PA46	Coatesville City, Pennsylvania	Allocations in
PA49	Columbia County, Pennsylvania	Pennsylvania will be
PA53	Crawford County, Pennsylvania	made in accordance with
PA54	Cumberland County, Pennsylvania	the Pennsylvania Trust
PA57	Dauphin County, Pennsylvania	and Allocation Order.
PA58	Delaware County, Pennsylvania	
PA76	Edwardsville Borough,	
	Pennsylvania	
PA79	Elk County, Pennsylvania	
PA84	Erie County, Pennsylvania	
PA85	Exeter Borough, Pennsylvania	
PA90	Fayette County, Pennsylvania	
PA92	Forest County, Pennsylvania	
PA94	Forty Fort Borough, Pennsylvania	
PA96	Franklin County, Pennsylvania	
PA98	Fulton County, Pennsylvania	
PA99	Greene County, Pennsylvania	
PA107	Hanover Township, Luzerne	
	County, Pennsylvania	
PA114	Hazleton City, Pennsylvania	
PA120	Huntingdon County, Pennsylvania	
PA122	Indiana County, Pennsylvania	
PA123	Jefferson County, Pennsylvania	
PA126	Juniata County, Pennsylvania	
PA127	Kingston Borough, Pennsylvania	
PA128	Lackawanna County, Pennsylvania	
PA130	Lancaster County, Pennsylvania	

PA134	Lawrence County, Pennsylvania	
PA136	Lebanon County, Pennsylvania	
PA137	Lehigh County, Pennsylvania	
PA141	Lock Haven City, Pennsylvania	
PA147	Lower Makefield Township,	
	Pennsylvania	
PA155	Lower Southampton Township,	
	Pennsylvania	
PA157	Luzerne County, Pennsylvania	
PA158	Lycoming County, Pennsylvania	
PA348	Mahoning Township, Lawrence	
	County, Pennsylvania	
PA164	McKean County, Pennsylvania	
PA167	Mercer County, Pennsylvania	
PA169	Middletown Township, Bucks	
	County, Pennsylvania	
PA171	Mifflin County, Pennsylvania	
PA174	Monroe County, Pennsylvania	
PA176	Montgomery County,	
	Pennsylvania	
PA178	Montour County, Pennsylvania	
PA180	Morrisville Borough, Pennsylvania	A 11 (* *
PA187	Nanticoke City, Pennsylvania	Allocations in
PA190	New Castle City, Pennsylvania	Pennsylvania will be
PA195	Newtown Township, Bucks	made in accordance with
	County, Pennsylvania	the Pennsylvania Trust
PA197	Norristown Borough,	and Allocation Order.
	Pennsylvania	
PA205	Northampton County,	
	Pennsylvania	
PA207	Northumberland County,	
	Pennsylvania	
PA213	Perry County, Pennsylvania	
PA215	Philadelphia City, Pennsylvania	
PA217	Pike County, Pennsylvania	
PA219	Pittsburgh City, Pennsylvania	
PA220	Plains Township, Pennsylvania	
PA225	Potter County, Pennsylvania	
PA241	Schuylkill County, Pennsylvania	
PA248	Snyder County, Pennsylvania	
PA249	Somerset County, Pennsylvania	
PA265	Sugar Notch Borough,	
	Pennsylvania	
PA266	Sullivan County, Pennsylvania	
PA267	Susquehanna County,	
	Pennsylvania	
PA270	Tioga County, Pennsylvania	
PA273	Union County, Pennsylvania	Allocations in
PA349	Union Township, Lawrence	Pennsylvania will be made
	County, Pennsylvania	in accordance with the
PA290	Venango County, Pennsylvania	Pennsylvania Trust and
		Allocation Order.



PA350	Wampum Borough, Pennsylvania	
PA291	Warminster Township,	
	Pennsylvania	
PA292	Warren County, Pennsylvania	
PA293	Warrington Township, Bucks	
	County, Pennsylvania	
PA297	Washington County, Pennsylvania	
PA299	Wayne County, Pennsylvania	
PA310	West Norriton Township,	
	Pennsylvania	
PA311	West Pittston Borough,	
	Pennsylvania	
PA313	Westmoreland County,	
	Pennsylvania	
PA320	Wilkes Barre Township,	
	Pennsylvania	
PA321	Wilkes-Barre City, Pennsylvania	
PA327	Wright Township, Pennsylvania	
PA328	Wyoming Borough, Pennsylvania	
PA329	Wyoming County, Pennsylvania	
PA333	York County, Pennsylvania	
PA335	Fairview Township, Luzerne	
	County, Pennsylvania	
PA336	District Attorney of Allegheny	
	County, Pennsylvania	
PA337	District Attorney of Berks County,	
	Pennsylvania	
PA338	District Attorney of Bucks County,	
	Pennsylvania	
PA339	District Attorney of Chester	
	County, Pennsylvania	
PA340	District Attorney of Clearfield	
	County, Pennsylvania	
PA341	District Attorney of Dauphin	
	County, Pennsylvania	
PA342	District Attorney of Delaware	
	County, Pennsylvania	
PA343	District Attorney of Erie County,	
	Pennsylvania	
PA344	District Attorney of Lehigh	
	County, Pennsylvania	
PA345	District Attorney of Northampton	
	County, Pennsylvania	
PA346	District Attorney of Philadelphia	
D 4 0 4 5	County, Pennsylvania	
PA347	District Attorney of Westmoreland	A
D 4 2 5 1	County, Pennsylvania	Penn
PA351	Southeastern Pennsylvania	made in
	Transportation Authority,	the Pe
	Pennsylvania	and A





PR1	Adjuntas, Puerto Rico	0.4468461493%
PR2	Aguada, Puerto Rico	0.9238661758%
PR3	Aguadilla, Puerto Rico	1.6156167759%
PR4	Aguas Buenas, Puerto Rico	0.7490858028%
PR5	Aibonito, Puerto Rico	0.7959428477%
PR6	Anasco, Puerto Rico	0.5050154853%
PR7	Arecibo, Puerto Rico	1.3074850692%
PR8	Arroyo, Puerto Rico	2.0592191012%
PR9	Barceloneta, Puerto Rico	0.5768569406%
PR10	Barranquitas, Puerto Rico	0.7167107056%
PR11	Bayamon, Puerto Rico	5.7282390971%
PR12	Cabo Rojo, Puerto Rico	1.1570847420%
PR13	Caguas, Puerto Rico	4.7119895861%
PR14	Camuy, Puerto Rico	0.7759381807%
PR15	Canovanas, Puerto Rico	1.0721780377%
PR16	Carolina, Puerto Rico	4.3228006165%
PR17	Catano, Puerto Rico	0.7612066695%
PR18	· · · · · · · · · · · · · · · · · · ·	1.3596493469%
PR18 PR19	Cayey, Puerto Rico Ceiba, Puerto Rico	0.2896687707%
PR20	Ciales, Puerto Rico	0.4533215195%
PR21	Cidra, Puerto Rico	1.1671492158%
PR22	Coamo, Puerto Rico	0.9970822347%
PR23	Comerio, Puerto Rico	0.5268640655%
PR24	Corozal, Puerto Rico	0.8595048594%
PR25	Culebra, Puerto Rico	0.0380175870%
PR26	Dorado, Puerto Rico	0.8970759382%
PR27	Fajardo, Puerto Rico	1.1102770585%
PR28	Florida, Puerto Rico	0.2695408253%
PR29	Guanica, Puerto Rico	0.4269617539%
PR30	Guayama, Puerto Rico	1.3293151076%
PR31	Guayanilla, Puerto Rico	0.4886780984%
PR32	Guaynabo, Puerto Rico	2.3185934725%
PR33	Gurabo, Puerto Rico	0.9866291335%
PR34	Hatillo, Puerto Rico	1.0577790273%
PR35	Hormigueros, Puerto Rico	0.3963005262%
PR36	Humacao, Puerto Rico	1.8829438530%
PR37	Isabela, Puerto Rico	1.0062900243%
PR38	Jayuya, Puerto Rico	0.3757431113%
PR39	Juana Diaz, Puerto Rico	1.7179648597%
PR40	Juncos, Puerto Rico	0.9543672919%
PR41	Lajas, Puerto Rico	0.5633742491%
PR42	Lares, Puerto Rico	0.6852103333%
PR43	Las Marias, Puerto Rico	0.2285582941%
PR44	Las Piedras, Puerto Rico	0.8440153869%
PR45	Loiza, Puerto Rico	0.7971240145%
PR46	Luquillo, Puerto Rico	0.5035020683%
PR47	Manati, Puerto Rico	1.3858134207%
PR48	Maricao, Puerto Rico	0.1311593846%
PR49	Maunabo, Puerto Rico	0.2983734242%
PR50	Mayaguez, Puerto Rico	2.7384221211%
PR51	Moca, Puerto Rico	0.9400143856%
11.71		0.7400143030/0



PR52	Morovis, Puerto Rico	0.7678286207%
PR53	Naguabo, Puerto Rico	0.6776685553%
PR54	Naranjito, Puerto Rico	0.6713715879%
PR55	Orocovis, Puerto Rico	0.5209419444%
PR56	Patillas, Puerto Rico	0.4307397840%
PR57	Penuelas, Puerto Rico	0.5782731381%
PR58	Ponce, Puerto Rico	5.1762853836%
PR59	Quebradillas, Puerto Rico	0.6086201563%
PR60	Rincon, Puerto Rico	0.3607312171%
PR61	Rio Grande, Puerto Rico	1.2995118170%
PR62	Sabana Grande, Puerto Rico	0.5625075422%
PR63	Salinas, Puerto Rico	0.8069301551%
PR64	San German, Puerto Rico	0.9914753253%
PR65	San Juan, Puerto Rico	13.8003700360%
PR66	San Lorenzo, Puerto Rico	1.0322446251%
PR67	San Sebastian, Puerto Rico	0.9222442638%
PR68	Santa Isabel, Puerto Rico	0.5210354055%
PR69	Toa Alta, Puerto Rico	1.7552873773%
PR70	Toa Baja, Puerto Rico	2.1783919223%
PR71	Trujillo Alto, Puerto Rico	1.9136501824%
PR72	Utuado, Puerto Rico	0.7718304061%
PR73	Vega Alta, Puerto Rico	0.9338331796%
PR74	Vega Baja, Puerto Rico	1.6886509241%
PR75	Vieques, Puerto Rico	0.1979351524%
PR76	Villalba, Puerto Rico	0.5576736281%
PR77	Yabucoa, Puerto Rico	0.8842993409%
PR78	Yauco, Puerto Rico	1.1383015829%

SC1	Abbeville County, South Carolina	0.3350059823%
SC2	Aiken City, South Carolina	0.7838026892%
SC3	Aiken County, South Carolina	2.5661670597%
SC4	Allendale County, South Carolina	0.1220441823%
SC4 SC5	•	
	Anderson City, South Carolina	1.1735303052%
SC6	Anderson County, South Carolina	3.3392231904%
SC7	Bamberg County, South Carolina	0.2705913372%
SC8	Barnwell County, South Carolina	0.4653224769%
SC9	Beaufort City, South Carolina	0.0769982478%
SC10	Beaufort County, South Carolina	2.3364418352%
SC11	Berkeley County, South Carolina	2.0961440294%
SC12	Bluffton Town, South Carolina	0.0481968917%
SC12 SC13	Calhoun County, South Carolina	0.1833260393%
SC14	•	
	Cayce City, South Carolina	0.2572136960%
SC15	Charleston City, South Carolina	2.3004340552%
SC16	Charleston County, South Carolina	3.8016438488%
SC17	Cherokee County, South Carolina	0.9440700745%
SC18	Chester City, South Carolina	0.1299573133%
SC19	Chester County, South Carolina	0.3947965211%
SC20	Chesterfield County, South	0.9443488664%
	Carolina	
SC21	Clarendon County, South Carolina	0.5705383575%
SC22	•	0.3311616877%
	Clemson City, South Carolina	
SC23	Colleton County, South Carolina	0.8589365535%
SC24	Columbia City, South Carolina	2.3918060702%
SC25	Conway City, South Carolina	0.2894739402%
SC26	Darlington County, South Carolina	1.6906462867%
SC27	Dillon County, South Carolina	0.6608411417%
SC28	Dorchester County, South	1.6015765975%
	Carolina	
SC29	Easley City, South Carolina	0.8565835771%
SC30	Edgefield County, South Carolina	0.3586097074%
SC31	Fairfield County, South Carolina	0.3536421891%
SC32	Florence City, South Carolina	1.0065336904%
SC33	Florence County, South Carolina	2.2059006272%
SC34	Forest Acres City, South Carolina	0.0995929056%
SC35	Fort Mill Town, South Carolina	0.1714974802%
SC36	Fountain Inn City, South Carolina	0.1975697094%
SC37	Gaffney City, South Carolina	0.2044353782%
SC38	Georgetown City, South Carolina	0.2626233562%
SC39	Georgetown County, South	1.1895098900%
5057	Carolina	1.10/20/0/00/0
5040		0.5473575768%
SC40	Goose Creek City, South Carolina	
SC41	Greenville City, South Carolina	2.2705648395%
SC42	Greenville County, South Carolina	7.1502328364%
SC43	Greenwood City, South Carolina	0.0308220618%
SC44	Greenwood County, South	1.3388944490%
	Carolina	
SC45	Greer City, South Carolina	0.5590564672%
SC46	Hampton County, South Carolina	0.3450376919%
SC47	Hanahan City, South Carolina	0.2279684840%
	Humanan Ory, South Carolilla	0.22/2007070707070/0



SC48	Hilton Head Island Town, South	0.2323878458%
	Carolina	
SC49	Horry County, South Carolina	5.2166718879%
SC50	Irmo Town, South Carolina	0.0942740906%
SC51	James Island Town, South	0.0461551887%
	Carolina	
SC52	Jasper County, South Carolina	0.4278548317%
SC53	Kershaw County, South Carolina	1.0780892823%
SC54	Lancaster County, South Carolina	1.4809282603%
SC55	Laurens County, South Carolina	1.3598442946%
SC56	Lee County, South Carolina	0.2176621820%
SC57	Lexington County, South Carolina	4.4881391605%
SC58	Lexington Town, South Carolina	0.2342104062%
SC59	Marion County, South Carolina	0.6973242307%
SC60	Marlboro County, South Carolina	0.4878238042%
SC61	Mauldin City, South Carolina	0.4253253929%
SC62	McCormick County, South	0.1281623493%
	Carolina	
SC63	Moncks Corner Town, South	0.1965426445%
	Carolina	
SC64	Mount Pleasant Town, South	0.5750801889%
	Carolina	
SC65	Myrtle Beach City, South Carolina	1.9068234068%
SC66	Newberry City, South Carolina	0.0344864657%
SC67	Newberry County, South Carolina	0.5656551710%
SC68	North Augusta City, South	0.5139678525%
	Carolina	
SC69	North Charleston City, South	1.7751090959%
	Carolina	
SC70	North Myrtle Beach City, South	0.6366313248%
	Carolina	
SC71	Oconee County, South Carolina	2.8099515214%
SC72	Orangeburg City, South Carolina	0.0468940344%
SC73	Orangeburg County, South	1.4543982912%
	Carolina	
SC74	Pickens County, South Carolina	2.8143347165%
SC75	Port Royal Town, South Carolina	0.0206098617%
SC76	Richland County, South Carolina	3.8816723839%
SC77	Rock Hill City, South Carolina	1.3120073555%
SC78	Saluda County, South Carolina	0.2604801809%
SC79	Simpsonville City, South Carolina	0.3497064495%
SC80	Spartanburg City, South Carolina	1.1890308958%
SC81	Spartanburg County, South	6.4084293395%
	Carolina	
SC82	Summerville Town, South	0.6446011912%
	Carolina	
SC83	Sumter City, South Carolina	0.5390642671%
SC84	Sumter County, South Carolina	0.9480995733%
SC85	Tega Cay City, South Carolina	0.0433365022%
SC86	Union County, South Carolina	0.6499524020%



SC87	West Columbia City, South	0.3943858322%
	Carolina	
SC88	Williamsburg County, South	0.4931357629%
	Carolina	
SC89	York County, South Carolina	2.5800878865%



SD1	Aberdeen City, South Dakota	1.7806789284%
SD2	Aurora County, South Dakota	0.1283252150%
SD3	Beadle County, South Dakota	0.8743032704%
SD4	Bennett County, South Dakota	0.1895703332%
SD5	Bon Homme County, South	0.6047162426%
	Dakota	
SD6	Box Elder City, South Dakota	0.2251076107%
SD7	Brandon City, South Dakota	0.4012895918%
SD8	Brookings City, South Dakota	2.4259611863%
SD9	Brookings County, South Dakota	0.2802421588%
SD10	Brown County, South Dakota	1.7764564315%
SD11	Brule County, South Dakota	0.8045710091%
SD12	Buffalo County, South Dakota	0.1823519926%
SD12 SD13	Butte County, South Dakota	0.8926544344%
SD13	Campbell County, South Dakota	0.0682419048%
SD14 SD15	Charles Mix County, South Dakota	0.8084433424%
5015	Dakota	0.000445542470
CD1(		0.25502(0(010/
SD16	Clark County, South Dakota	0.2550260601%
SD17	Clay County, South Dakota	0.4415194932%
SD18	Codington County, South Dakota	0.8721266365%
SD19	Corson County, South Dakota	0.3429322421%
SD20	Custer County, South Dakota	1.0868471426%
SD21	Davison County, South Dakota	0.6815458005%
SD22	Day County, South Dakota	0.3921680475%
SD23	Deuel County, South Dakota	0.4035008098%
SD24	Dewey County, South Dakota	0.3699996685%
SD25	Douglas County, South Dakota	0.2891518759%
SD26	Edmunds County, South Dakota	0.2529348056%
SD27	Fall River County, South Dakota	2.1968904590%
SD28	Faulk County, South Dakota	0.2772473959%
SD29	Grant County, South Dakota	0.6923230564%
SD30	Gregory County, South Dakota	0.5555128599%
SD31	Haakon County, South Dakota	0.1774497029%
SD32	Hamlin County, South Dakota	0.3340117176%
SD33	Hand County, South Dakota	0.2401311401%
SD34	Hanson County, South Dakota	0.1484271966%
SD35	Harding County, South Dakota	0.0620805393%
SD36	Hughes County, South Dakota	0.8137066032%
SD37	Huron City, South Dakota	0.8308959590%
SD38	Hutchinson County, South Dakota	0.5659237410%
SD39	Hyde County, South Dakota	0.0640529112%
SD40	Jackson County, South Dakota	0.1437421380%
SD41	Jerauld County, South Dakota	0.3258250234%
SD41 SD42	Jones County, South Dakota	0.0451732597%
SD42 SD43	Kingsbury County, South Dakota	0.3721763025%
SD43 SD44	Lake County, South Dakota	0.8273932428%
SD44 SD45	•	
	Lawrence County, South Dakota	2.3838237581%
SD46 SD47	Lincoln County, South Dakota	1.2611723923%
SD47	Lyman County, South Dakota	0.3239942300%
SD48	Marshall County, South Dakota	0.5625107271%
SD49	McCook County, South Dakota	0.3047773840%



SD50	McPherson County, South Dakota	0.1613184030%
SD51	Meade County, South Dakota	3.2698326502%
SD52	Mellette County, South Dakota	0.1848247525%
SD53	Miner County, South Dakota	0.1616739703%
SD54	Minnehaha County, South Dakota	12.2243522517%
SD55	Mitchell City, South Dakota	1.5031732329%
SD56	Moody County, South Dakota	0.4743937985%
SD57	Oglala Lakota County, South	1.3919692864%
	Dakota	
SD58	Pennington County, South Dakota	8.0611767283%
SD59	Perkins County, South Dakota	0.3755374403%
SD60	Pierre City, South Dakota	0.6216678331%
SD61	Potter County, South Dakota	0.1893444561%
SD62	Rapid City, South Dakota	6.9492723574%
SD63	Roberts County, South Dakota	0.9943780269%
SD64	Sanborn County, South Dakota	0.1141857404%
SD65	Sioux Falls City, South Dakota	21.6732660428%
SD66	Spearfish City, South Dakota	0.8208633410%
SD67	Spink County, South Dakota	0.7324773052%
SD68	Stanley County, South Dakota	0.1733882380%
SD69	Sully County, South Dakota	0.0632218131%
SD70	Todd County, South Dakota	1.0677859248%
SD71	Tripp County, South Dakota	0.6252580903%
SD72	Turner County, South Dakota	0.6536969906%
SD73	Union County, South Dakota	1.4531041680%
SD74	Vermillion City, South Dakota	0.5912781760%
SD75	Walworth County, South Dakota	0.5615110318%
SD76	Watertown City, South Dakota	1.6132964277%
SD77	Yankton City, South Dakota	1.2219897393%
SD78	Yankton County, South Dakota	1.4233435084%
SD79	Ziebach County, South Dakota	0.3085103004%

TN 12		1 20/22 4002/0/
TN3	Anderson County, Tennessee	1.2063249026%
TN5	Arlington Town, Tennessee	0.0036566309%
TN8	Bartlett City, Tennessee	0.0730561566%
TN10	Bedford County, Tennessee	0.5762663555%
TN12	Benton County, Tennessee	0.5216608068%
TN13	Bledsoe County, Tennessee	0.1398580820%
TN14	Blount County, Tennessee	1.9196465581%
TN15	Bradley County, Tennessee	1.0430217552%
TN16	Brentwood City, Tennessee	0.0478208600%
TN17	Bristol City, Tennessee	0.5426871150%
TN19	Campbell County, Tennessee	1.5974370559%
TN20	Cannon County, Tennessee	0.3205453949%
TN21	Carroll County, Tennessee	0.4438060785%
TN22	Carter County, Tennessee	0.8435596891%
TN27	Chattanooga City, Tennessee	0.4981237028%
TN28	Cheatham County, Tennessee	0.8209998781%
TN29	Chester County, Tennessee	0.1751399118%
TN30	Claiborne County, Tennessee	1.1929412357%
TN31	Clarksville City, Tennessee	0.2296815192%
TN32	Clay County, Tennessee	0.3261509170%
TN33	Cleveland City, Tennessee	0.5531282252%
TN36	Cocke County, Tennessee	0.8746257470%
TN37	Coffee County, Tennessee	0.8953551698%
TN39	Collierville Town, Tennessee	0.0617375387%
TN41	Columbia City, Tennessee	0.0390894158%
TN42	Cookeville City, Tennessee	0.8404101920%
TN45	Crockett County, Tennessee	0.1232062476%
TN47	Cumberland County, Tennessee	0.8784847959%
TN48	Dandridge Town, Tennessee	0.0109089663%
TN49	De Kalb County, Tennessee	0.4478425886%
TN50	Decatur County, Tennessee	0.3607195939%
TN51	Decatur Town, Tennessee	0.0050599481%
TN53	Dickson County, Tennessee	0.8341347308%
TN56	Dyer County, Tennessee	0.4019088559%
TN64	Fayette County, Tennessee	0.3157083831%
TN66		0.5526714656%
	Fentress County, Tennessee	
TN67	Franklin City, Tennessee	0.1089989646%
TN68	Franklin County, Tennessee	0.6323371108%
TN69	Gallatin City, Tennessee	0.0760079674%
TN70	Gatlinburg City, Tennessee	0.0507819668%
TN71	Germantown City, Tennessee	0.0687501047%
TN72	Gibson County, Tennessee	0.4940695219%
TN73	Giles County, Tennessee	0.4604367666%
TN75	Grainger County, Tennessee	0.4671260668%
TN76	Greene County, Tennessee	1.2127967101%
TN78	Grundy County, Tennessee	0.3896858892%
TN79	Hamblen County, Tennessee	2.2614488604%
TN80	Hamilton County, Tennessee	4.2055530346%
TN81	Hancock County, Tennessee	0.2089065376%
TN82	Hardeman County, Tennessee	0.2150658408%
TN83	Hardin County, Tennessee	0.5683946644%



	Hartsville/Trousdale County,	
TN84	Tennessee	0.1139641522%
TN85	Hawkins County, Tennessee	1.0968095083%
TN86	Haywood County, Tennessee	0.1104263592%
TN87	Henderson County, Tennessee	0.2498867656%
TN88	Hendersonville City, Tennessee	0.1137407554%
TN89	Henry County, Tennessee	0.6661685991%
TN90	Hickman County, Tennessee	0.2804089244%
TN91	Houston County, Tennessee	0.1198735525%
TN92	Humphreys County, Tennessee	0.2441608982%
TN93	Jackson City, Tennessee	0.0431370644%
TN94	Jackson County, Tennessee	0.2780985367%
TN95	Jefferson County, Tennessee	0.8912247367%
TN96	Johnson City, Tennessee	1.0682855260%
TN97	Johnson County, Tennessee	0.2282065978%
TN98	Kingsport City, Tennessee	0.9871149359%
TN99	Knox County, Tennessee	9.1809198144%
TN100	Knoxville City, Tennessee	1.5417816888%
TN100	La Vergne City, Tennessee	0.0518950147%
TN102	Lake County, Tennessee	0.0671464632%
TN102	Lauderdale County, Tennessee	0.2733775153%
TN104 TN105	Lawrence County, Tennessee	0.6992850503%
TN103 TN107	Lebanon City, Tennessee	0.1110258247%
TN107 TN108	Lewis County, Tennessee	0.1528225920%
TN108 TN110	Lewis County, Tennessee	0.1328223920%
TN110 TN112	÷ •	0.4060784411%
TN112 TN115	Lincoln County, Tennessee	0.8992484296%
TN115 TN116	Loudon County, Tennessee	0.0579106070%
110110	Lynchburg, Moore County	0.03/91000/0%
	Metropolitan Government, Tennessee	
TN118		0.3091017000%
	Macon County, Tennessee	0.8907256845%
TN119	Madison County, Tennessee	
TN121	Marion County, Tennessee	0.3637161259% 0.5422227344%
TN122	Marshall County, Tennessee	
TN124	Maryville City, Tennessee	0.3223901040%
TN125	Maury County, Tennessee	1.0772540178%
TN126	McMinn County, Tennessee	0.9297273747%
TN128	McNairy County, Tennessee	0.4269884656%
TN129	Meigs County, Tennessee	0.2016450737%
TN130	Memphis City, Tennessee	4.9079216307%
TN131	Millington City, Tennessee	0.0212200583%
TN133	Monroe County, Tennessee	0.7506735593%
TN135	Montgomery County, Tennessee	1.6758545682%
TN136	Morgan County, Tennessee	0.5132562715%
TN138	Morristown City, Tennessee	0.3919462797%
TN139	Mount Juliet City, Tennessee	0.0577622481%
TN141	Murfreesboro City, Tennessee	0.7283549414%
TN142	Nashville-Davidson Metropolitan	8.9810236006%
	Government, Tennessee	0.0.7000555555
TN145	Oak Ridge City, Tennessee	0.9598050011%
TN146	Obion County, Tennessee	0.3198033491%



TN147	Overton County Tennesses	0.5461670803%
	Overton County, Tennessee	
TN149	Perry County, Tennessee	0.0857864664%
TN151	Pickett County, Tennessee	0.1471132648%
TN152	Pigeon Forge City, Tennessee	0.0877322588%
TN154	Polk County, Tennessee	0.3220131560%
TN157	Putnam County, Tennessee	0.3930896023%
TN159	Rhea County, Tennessee	0.5404420504%
TN160	Ripley City, Tennessee	0.0190759934%
TN161	Roane County, Tennessee	1.6361535854%
TN162	Robertson County, Tennessee	0.9333043197%
TN163	Rutherford County, Tennessee	2.5756978154%
TN164	Scott County, Tennessee	0.5189341096%
TN165	Sequatchie County, Tennessee	0.2433974548%
TN166	Sevier County, Tennessee	1.4412782095%
TN168	Shelby County, Tennessee	3.5255489082%
TN170	Smith County, Tennessee	0.5711842980%
TN172	Smyrna Town, Tennessee	0.1314691656%
TN176	Spring Hill City, Tennessee	0.0244598773%
TN179	Stewart County, Tennessee	0.1459273147%
TN180	Sullivan County, Tennessee	1.4573397906%
TN181	Sumner County, Tennessee	1.7449087187%
TN182	Tipton County, Tennessee	0.6312749815%
TN184	Unicoi County, Tennessee	0.3464527663%
TN186	Union County, Tennessee	0.5606745148%
TN187	Van Buren County, Tennessee	0.0479172535%
TN189	Warren County, Tennessee	0.5719112694%
TN191	Washington County, Tennessee	1.1061046159%
TN192	Wayne County, Tennessee	0.2328717594%
TN194	Weakley County, Tennessee	0.3874777573%
TN195	White County, Tennessee	0.4162394991%
TN197	Williamson County, Tennessee	1.6843304984%
TN198	Wilson County, Tennessee	1.4019072760%
	, insom county, remiessee	1.101/07/2700/0



UT3	Beaver County, Utah	0.2280000000%
UT6	Box Elder County, Utah	1.464000000%
UT8	Cache County, Utah	2.649000000%
UT9	Carbon County, Utah	2.718000000%
UT16	Daggett County, Utah	0.028000000%
UT17	Davis County, Utah	8.695000000%
UT19	Duchesne County, Utah	0.641000000%
UT21	Emery County, Utah	0.938000000%
UT23	Garfield County, Utah	0.147000000%
UT24	Grand County, Utah	0.304000000%
UT31	Iron County, Utah	1.622000000%
UT32	Juab County, Utah	0.352000000%
UT33	Kane County, Utah	0.439000000%
UT41	Millard County, Utah	0.3550000000%
UT42	Morgan County, Utah	0.216000000%
UT50	Piute County, Utah	0.022000000%
UT54	Rich County, Utah	0.061000000%
UT58	Salt Lake County, Utah	42.271000000%
UT59	San Juan County, Utah	0.249000000%
UT61	Sanpete County, Utah	1.013000000%
UT64	Sevier County, Utah	0.661000000%
UT72	Summit County, Utah	0.944000000%
UT76	Tooele County, Utah	2.233000000%
UT77	Uintah County, Utah	0.866000000%
UT78	Utah County, Utah	15.426000000%
UT81	Wasatch County, Utah	0.601000000%
UT83	Washington County, Utah	4.865000000%
UT84	Wayne County, Utah	0.109000000%
UT85	Weber County, Utah	9.883000000%



X 777 1		0.72550400100/
VT1	Addison County, Vermont	0.7355948910%
VT2	Albany Town, Vermont	0.0345075405%
VT3	Albany Village, Vermont	0.0160668267%
VT4	Alburgh Town, Vermont	0.0606145322%
VT5	Alburgh Village, Vermont	0.0525580527%
VT6	Andover Town, Vermont	0.0012398034%
VT7	Arlington Town, Vermont	0.0885559202%
VT8	Athens Town, Vermont	0.0006484140%
VT9	Bakersfield Town, Vermont	0.0549127180%
VT10	Baltimore Town, Vermont	0.0024796068%
VT11	Barnard Town, Vermont	0.0830636232%
VT12	Barnet Town, Vermont	0.0471074029%
VT13	Barre City, Vermont	2.1256028600%
VT14	Barre Town, Vermont	1.3320832015%
VT15	Barton Town, Vermont	0.3252065150%
VT16	Barton Village, Vermont	0.0324162133%
VT17	Bellows Falls Village, Vermont	0.9422159742%
VT18	Belvidere Town, Vermont	0.0049931720%
VT19	Bennington County, Vermont	0.9901518348%
VT20	Bennington Town, Vermont	2.4851413569%
VT21	Benson Town, Vermont	0.0225970986%
VT22	Berlin Town, Vermont	0.5526473249%
VT23	Bethel Town, Vermont	0.0892626402%
VT24	Bloomfield Town, Vermont	0.0119245379%
VT25	Bolton Town, Vermont	0.1874031696%
VT26	Bradford Town, Vermont	0.7724442824%
VT27	Braintree Town, Vermont	0.0619908100%
VT28	Brandon Town, Vermont	0.5039156835%
VT29	Brattleboro Town, Vermont	2.8616648398%
VT30	Bridgewater Town, Vermont	0.2045592293%
VT31	Bridport Town, Vermont	0.0525426753%
VT32	Brighton Town, Vermont	0.1371312246%
VT32 VT33		0.4536168281%
	Bristol Town, Vermont	
VT34	Brookfield Town, Vermont	0.0181094589%
VT35	Brookline Town, Vermont	0.0142663887%
VT36	Brownington Town, Vermont	0.0209132726%
VT37	Brunswick Town, Vermont	0.0071549790%
VT38	Burke Town, Vermont	0.0035553845%
VT39	Burlington City, Vermont	10.6984139884%
VT40	Cabot Town, Vermont	0.0223388863%
VT41	Calais Town, Vermont	0.0461347819%
VT42	Caledonia County, Vermont	0.8505961058%
VT43	Cambridge Town, Vermont	0.0682410850%
VT44	Cambridge Village, Vermont	0.0012481328%
VT45	Canaan Town, Vermont	0.1359388349%
VT46	Castleton Town, Vermont	0.4255786906%
VT47	Cavendish Town, Vermont	0.0216955982%
VT48	Charleston Town, Vermont	0.0460098405%
VT49	Charlotte Town, Vermont	0.2587947007%
VT50	Chelsea Town, Vermont	0.0097511978%
VT51	Chester Town, Vermont	0.3719262791%



		0 ( 70 1 1 5 0 0 5 5 0 /
VT52	Chittenden County, Vermont	0.6721150355%
VT53	Chittenden Town, Vermont	0.0203372606%
VT54	Clarendon Town, Vermont	0.0632716198%
VT55	Colchester Town, Vermont	2.5489633597%
VT56	Concord Town, Vermont	0.0166940968%
VT57	Corinth Town, Vermont	0.0626872784%
VT58	Cornwall Town, Vermont	0.0577966224%
VT59	Coventry Town, Vermont	0.0376445314%
VT60	Craftsbury Town, Vermont	0.0501924950%
VT61	Danby Town, Vermont	0.0082858591%
VT62	Danville Town, Vermont	0.0302198071%
VT63	Derby Center Village, Vermont	0.0488117321%
VT64	Derby Line Village, Vermont	0.0549242511%
VT65	Derby Town, Vermont	0.5855806035%
VT66	Dorset Town, Vermont	0.0697288490%
VT67	Dover Town, Vermont	0.6426262960%
VT68	Dummerston Town, Vermont	0.0577133282%
VT69	East Haven Town, Vermont	0.0107321482%
VT70	East Montpelier Town, Vermont	0.1121807421%
VT71	Eden Town, Vermont	0.0299596726%
VT72	Elmore Town, Vermont	0.0195568572%
VT73	Enosburg Falls Village, Vermont	0.0515847910%
VT74	Enosburgh Town, Vermont	0.0873609676%
VT75	Essex County, Vermont	0.3791972294%
VT76	Essex Junction Village, Vermont	0.1451319610%
VT77	Essex Town, Vermont	1.8402135758%
VT78	Fair Haven Town, Vermont	0.3879168595%
VT79	Fairfax Town, Vermont	0.1256334098%
VT80	Fairfield Town, Vermont	0.0981770508%
VT81	Fairlee Town, Vermont	0.0592042959%
VT82	Fayston Town, Vermont	0.0053417265%
VT83	Ferrisburgh Town, Vermont	0.1296046250%
VT84	Fletcher Town, Vermont	0.0216321664%
VT85	Franklin County, Vermont	1.4110871894%
VT86	Franklin Town, Vermont	0.0432643327%
VT87	Georgia Town, Vermont	0.2512668196%
VT88	Goshen Town, Vermont	0.0148872515%
VT89	Grafton Town, Vermont	0.0220479971%
VT90	Grand Isle County, Vermont	0.4312958821%
VT91	Grand Isle Town, Vermont	0.1561992085%
VT92	Granville Town, Vermont	0.0131355086%
VT93	Greensboro Town, Vermont	0.2645567430%
VT94	Groton Town, Vermont	0.0719938128%
VT95	Guildhall Town, Vermont	0.0155017070%
VT96	Guilford Town, Vermont	0.0032420698%
VT97	Halifax Town, Vermont	0.0155632167%
VT98	Hancock Town, Vermont	0.0534179060%
VT99	Hardwick Town, Vermont	0.7839350493%
VT100	Hartford Town, Vermont	3.2053851113%
VT101	Hartland Town, Vermont	0.0483504099%
VT102	Highgate Town, Vermont	0.2362905072%
, 1102	ingagate rown, vermont	0.2002/00072/0



VT103	Hinesburg Town, Vermont	0.2869757200%
VT104	Holland Town, Vermont	0.0010456636%
VT105	Hubbardton Town, Vermont	0.0632716198%
VT106	Huntington Town, Vermont	0.0422712086%
VT107	Hyde Park Town, Vermont	0.0374497510%
VT108	Hyde Park Village, Vermont	0.0025481644%
VT109	Ira Town, Vermont	0.0067788733%
VT110	Irasburg Town, Vermont	0.0909740173%
VT111	Isle La Motte Town, Vermont	0.0520666164%
VT112	Jacksonville Village, Vermont	0.0061977355%
VT113	Jamaica Town, Vermont	0.0259384809%
VT114	Jay Town, Vermont	0.0031369909%
VT115	Jeffersonville Village, Vermont	0.0039462269%
VT116	Jericho Town, Vermont	0.0422712086%
VT117	Johnson Town, Vermont	0.2812873611%
VT118	Johnson Village, Vermont	0.1616364031%
VT119	Killington Town, Vermont	0.2124125988%
VT120	Kirby Town, Vermont	0.0008886859%
VT121	Lamoille County, Vermont	1.1151624597%
VT122	Landgrove Town, Vermont	0.0125511672%
VT123	Leicester Town, Vermont	0.0481639588%
VT124	Lincoln Town, Vermont	0.0718080025%
VT125	Londonderry Town, Vermont	0.0382589870%
VT126	Lowell Town, Vermont	0.0481011678%
VT127	Ludlow Town, Vermont	0.7209171567%
VT128	Ludlow Village, Vermont	0.2940730337%
VT129	Lunenburg Town, Vermont	0.0965880521%
VT130	Lyndon Town, Vermont	0.4559618826%
VT131	Lyndonville Village, Vermont	0.0079994549%
VT132	Maidstone Town, Vermont	0.0214642963%
VT133	Manchester Town, Vermont	0.6972897719%
VT134	Manchester Village, Vermont	0.0076701221%
VT135	Marlboro Town, Vermont	0.0129695608%
VT136	Marshfield Town, Vermont	0.0174828296%
VT137	Marshfield Village, Vermont	0.0171445266%
VT138	Mendon Town, Vermont	0.0971672678%
VT139	Middlebury Town, Vermont	1.3520936922%
VT140	Middlesex Town, Vermont	0.0165114901%
VT141	Middletown Springs Town,	0.0587525845%
, , , , , , , , , , , , , , , , , , , ,	Vermont	0.000702001070
VT142	Milton Town, Vermont	0.9332579943%
VT143	Monkton Town, Vermont	0.0210170701%
VT144	Montgomery Town, Vermont	0.0432643327%
VT145	Montpelier City, Vermont	2.1358012840%
VT145 VT146	Moretown, Vermont	0.0140831413%
VT140 VT147	Morgan Town, Vermont	0.0271878951%
VT147 VT148	Morristown, Vermont	0.5887893556%
VT148 VT149	Morrisville Village, Vermont	0.2266450291%
VT150	Mount Holly Town, Vermont	0.0918947396%
VT150 VT151	Mount Tabor Town, Vermont	0.0241034437%
VT151 VT152	New Haven Town, Vermont	0.1313563678%
1132	new naven rown, vernont	0.13133030707070



		0.050(0054000)
VT153	Newbury Town, Vermont	0.0536325490%
VT154	Newbury Village, Vermont	0.0020894051%
VT155	Newfane Town, Vermont	0.0603069840%
VT156	Newfane Village, Vermont	0.0032420698%
VT157	Newport City, Vermont	1.2443589426%
VT158	Newport Town, Vermont	0.5761696308%
VT159	North Bennington Village,	0.1073823506%
	Vermont	
VT160	North Hero Town, Vermont	0.0916986776%
VT161	North Troy Village, Vermont	0.0345075405%
VT162	Northfield Town, Vermont	0.5366215046%
VT163	Norton Town, Vermont	0.0131169276%
VT164	Norwich Town, Vermont	0.4866039276%
VT165	Old Bennington Village, Vermont	0.0014256137%
VT166	Orange County, Vermont	0.5836866196%
VT167	Orange Town, Vermont	0.0271641883%
VT168	Orleans County, Vermont	0.4475510820%
VT169	Orleans Village, Vermont	0.1150249216%
VT170	Orwell Town, Vermont	0.0350284502%
VT171	Panton Town, Vermont	0.0402823974%
VT172	Pawlet Town, Vermont	0.0497138732%
VT173	Peacham Town, Vermont	0.0373299353%
VT174	Perkinsville Village, Vermont	0.0463135443%
VT175	Peru Town, Vermont	0.0034861862%
VT176	Pittsfield Town, Vermont	0.0090387113%
VT177	Pittsford Town, Vermont	0.2538406130%
VT178	Plainfield Town, Vermont	0.0684736682%
VT179	Plymouth Town, Vermont	0.0681866233%
VT180	Pomfret Town, Vermont	0.0750052216%
VT181	Poultney Town, Vermont	0.1634522185%
VT182	Poultney Village, Vermont	0.3218151562%
VT182 VT183	Pownal Town, Vermont	0.1568905511%
VT184	Proctor Town, Vermont	0.1581796903%
VT185	Putney Town, Vermont	0.1348803568%
VT185 VT186	Randolph Town, Vermont	1.0482675385%
	1	
VT187	Reading Town, Vermont	0.0006195813%
VT188	Readsboro Town, Vermont	0.0495075597%
VT189	Richford Town, Vermont	0.3377954850%
VT190	Richmond Town, Vermont	0.3085809759%
VT191	Ripton Town, Vermont	0.0402823974%
VT192	Rochester Town, Vermont	0.1090982129%
VT193	Rockingham Town, Vermont	0.4824558723%
VT194	Roxbury Town, Vermont	0.0082557450%
VT195	Royalton Town, Vermont	0.1989804344%
VT196	Rutland City, Vermont	6.2978142029%
VT197	Rutland County, Vermont	1.5426293676%
VT198	Rutland Town, Vermont	0.3201255637%
VT199	Ryegate Town, Vermont	0.0515514733%
VT200	Salisbury Town, Vermont	0.0271468887%
VT201	Sandgate Town, Vermont	0.0257994435%
VT202	Saxtons River Village, Vermont	0.0156375408%
	-	



		0.01105405010/
VT203	Searsburg Town, Vermont	0.0118540581%
VT204	Shaftsbury Town, Vermont	0.0697288490%
VT205	Sharon Town, Vermont	0.1462910330%
VT206	Sheffield Town, Vermont	0.0302198071%
VT207	Shelburne Town, Vermont	0.7838991687%
VT208	Sheldon Town, Vermont	0.1372817951%
VT209	Shoreham Town, Vermont	0.0359043216%
VT210	Shrewsbury Town, Vermont	0.0323893028%
VT211	South Burlington City, Vermont	4.2811506559%
VT212	South Hero Town, Vermont	0.0559519744%
VT213	Springfield Town, Vermont	2.0400160607%
VT214	St Albans Town, Vermont	0.7155280165%
VT215	St George Town, Vermont	0.0117419312%
VT216	St Johnsbury Town, Vermont	1.7171904807%
VT217	St. Albans City, Vermont	3.9012902759%
VT218	Stamford Town, Vermont	0.0495075597%
VT219	Stannard Town, Vermont	0.0017773719%
VT220	Starksboro Town, Vermont	0.0070056900%
VT221	Stockbridge Town, Vermont	0.0737654182%
VT222	Stowe Town, Vermont	0.9395659345%
VT223	Strafford Town, Vermont	0.0821896740%
VT224	Stratton Town, Vermont	0.1614672516%
VT225	Sudbury Town, Vermont	0.0135583873%
VT226	Sunderland Town, Vermont	0.0341673154%
VT227	Sutton Town, Vermont	0.0364412494%
VT228	Swanton Town, Vermont	0.1297936389%
VT228 VT229	Swanton Village, Vermont	0.5715903674%
VT230	Thetford Town, Vermont	0.2618926073%
VT230 VT231	Tinmouth Town, Vermont	0.0120520422%
VT231 VT232		0.0592042959%
VT232 VT233	Topsham Town, Vermont Townshend Town, Vermont	0.0596585701%
		0.0365988678%
VT234	Troy Town, Vermont	
VT235	Underhill Town, Vermont	0.0897092257%
VT236	Vergennes City, Vermont	1.4746932678%
VT237	Vernon Town, Vermont	0.3196917927%
VT238	Vershire Town, Vermont	0.0006964684%
VT239	Victory Town, Vermont	0.0095397585%
VT240	Waitsfield Town, Vermont	0.0485631307%
VT241	Walden Town, Vermont	0.0071107690%
VT242	Wallingford Town, Vermont	0.0165710775%
VT243	Waltham Town, Vermont	0.0201411987%
VT244	Warren Town, Vermont	0.0480774609%
VT245	Washington County, Vermont	0.9081281087%
VT246	Washington Town, Vermont	0.0529360806%
VT247	Waterbury Town, Vermont	0.4584350821%
VT248	Waterford Town, Vermont	0.0577729156%
VT249	Waterville Town, Vermont	0.0004158307%
VT250	Weathersfield Town, Vermont	0.1692264346%
VT251	Wells River Village, Vermont	0.1107474397%
VT252	Wells Town, Vermont	0.0444407043%
VT253	West Burke Village, Vermont	0.0017773719%



WT254	West Fairles Town Vorment	0 00005472040/
VT254	West Fairlee Town, Vermont	0.0090547294%
VT255	West Haven Town, Vermont	0.0090387113%
VT256	West Rutland Town, Vermont	0.1212713522%
VT257	West Windsor Town, Vermont	0.0210760168%
VT258	Westfield Town, Vermont	0.0250965679%
VT259	Westford Town, Vermont	0.0657557117%
VT260	Westminster Town, Vermont	0.0752217867%
VT261	Westminster Village, Vermont	0.0079763888%
VT262	Westmore Town, Vermont	0.0365988678%
VT263	Weston Town, Vermont	0.0291344185%
VT264	Weybridge Town, Vermont	0.0245199151%
VT265	Wheelock Town, Vermont	0.0222203522%
VT266	Whiting Town, Vermont	0.0026269736%
VT267	Whitingham Town, Vermont	0.0901365894%
VT268	Williston Town, Vermont	1.4048183334%
VT269	Wilmington Town, Vermont	0.4344700351%
VT270	Windham County, Vermont	0.7048785219%
VT271	Windham Town, Vermont	0.0155632167%
VT272	Windsor County, Vermont	0.7909631647%
VT273	Windsor Town, Vermont	1.5118803214%
VT274	Winhall Town, Vermont	0.3772340472%
VT275	Winooski City, Vermont	1.3620774732%
VT276	Wolcott Town, Vermont	0.0337047118%
VT277	Woodbury Town, Vermont	0.0267099141%
VT278	Woodford Town, Vermont	0.0383512514%
VT279	Woodstock Town, Vermont	0.5151181240%
VT280	Woodstock Village, Vermont	0.3241960913%
VT281	Worcester Town, Vermont	0.0233102258%



VA1	Accomack County, Virginia	0.3480034800%
VA2	Albemarle County, Virginia	0.8630086301%
VA3	Alexandria City, Virginia	1.1620116201%
VA4	Alleghany County, Virginia	0.2130021300%
VA5	Amelia County, Virginia	0.1000010000%
VA6	Amherst County, Virginia	0.2990029900%
VA7	Appomattox County, Virginia	0.1330013300%
VA8	Arlington County, Virginia	1.3780137801%
VA9	Augusta County, Virginia	0.8350083501%
VA10	Bath County, Virginia	0.0370003700%
VA11	Bedford County, Virginia	0.7770077701%
VA12	Bland County, Virginia	0.1470014700%
VA13	Botetourt County, Virginia	0.3620036200%
VA14	Bristol City, Virginia	0.4340043400%
VA15	Brunswick County, Virginia	0.1070010700%
VA16	Buchanan County, Virginia	0.9290092901%
VA17	Buckingham County, Virginia	0.1270012700%
VA17 VA18	Buena Vista City, Virginia	0.0780007800%
VA19	Campbell County, Virginia	0.4560045600%
VA19 VA20	Caroline County, Virginia	0.3180031800%
VA20 VA21	Carroll County, Virginia	0.4400044000%
		0.0730007300%
VA22	Charles City County, Virginia	
VA23	Charlotte County, Virginia	0.1380013800%
VA24	Charlottesville City, Virginia	0.4630046300%
VA25	Chesapeake City, Virginia	2.9120291203%
VA26	Chesterfield County, Virginia	4.0880408804%
VA27	Clarke County, Virginia	0.1250012500%
VA28	Colonial Heights City, Virginia	0.2830028300%
VA29	Covington City, Virginia	0.1000010000%
VA30	Craig County, Virginia	0.0700007000%
VA31	Culpeper County, Virginia	0.7900079001%
VA32	Cumberland County, Virginia	0.1000010000%
VA33	Danville City, Virginia	0.6370063701%
VA34	Dickenson County, Virginia	0.9480094801%
VA35	Dinwiddie County, Virginia	0.1960019600%
VA36	Emporia City, Virginia	0.0500005000%
VA37	Essex County, Virginia	0.1010010100%
VA38	Fairfax City, Virginia	0.2690026900%
VA39	Fairfax County, Virginia	8.6720867209%
VA40	Falls Church City, Virginia	0.1020010200%
VA41	Fauquier County, Virginia	1.2100121001%
VA42	Floyd County, Virginia	0.1820018200%
VA43	Fluvanna County, Virginia	0.1940019400%
VA44	Franklin City, Virginia	0.0790007900%
VA45	Franklin County, Virginia	0.9540095401%
VA46	Frederick County, Virginia	1.2770127701%
VA47	Fredericksburg City, Virginia	0.5240052401%
VA48	Galax City, Virginia	0.1390013900%
VA49	Giles County, Virginia	0.4090040900%
VA50	Gloucester County, Virginia	0.4240042400%
VA50 VA51	Goochland County, Virginia	0.2250022500%
v / 1.J 1	Goodmand County, virginia	0.223002230070



VA52	Grayson County, Virginia	0.2240022400%
VA53	Greene County, Virginia	0.1780017800%
VA54	Greensville County, Virginia	0.1240012400%
VA55	Halifax County, Virginia	0.3530035300%
VA56	Hampton City, Virginia	1.5380153802%
VA57	Hanover County, Virginia	1.0790107901%
VA58	Harrisonburg City, Virginia	0.5230052301%
VA59	Henrico County, Virginia	4.4730447304%
VA60	Henry County, Virginia	1.2200122001%
VA61	Highland County, Virginia	0.0230002300%
VA62	Hopewell City, Virginia	0.3440034400%
VA63	Isle of Wight County, Virginia	0.3560035600%
VA64	James City County, Virginia	0.6120061201%
VA65	King and Queen County, Virginia	0.0720007200%
VA66	King George County, Virginia	0.3060030600%
VA67	King William County, Virginia	0.1780017800%
VA68	Lancaster County, Virginia	0.1350013500%
VA69	Lee County, Virginia	0.5560055601%
VA70	Lexington City, Virginia	0.0930009300%
VA71	Loudoun County, Virginia	2.5670256703%
VA72	Louisa County, Virginia	0.4490044900%
VA73	Lunenburg County, Virginia	0.0880008800%
VA74	Lynchburg City, Virginia	0.8160081601%
VA75	Madison County, Virginia	0.1630016300%
VA76	Manassas City, Virginia	0.4520045200%
VA77	Manassas Park City, Virginia	0.0950009500%
VA78	Martinsville City, Virginia	0.4940049400%
VA79	Mathews County, Virginia	0.0880008800%
VA80	Mecklenburg County, Virginia	0.3440034400%
VA81	Middlesex County, Virginia	0.1080010800%
VA82	Montgomery County, Virginia	1.2050120501%
VA83	Nelson County, Virginia	0.1470014700%
VA84	New Kent County, Virginia	0.1560015600%
VA85	Newport News City, Virginia	2.0470204702%
VA86	Norfolk City, Virginia	3.3880338803%
VA87	Northampton County, Virginia	0.1220012200%
VA88	Northumberland County, Virginia	0.1290012900%
VA89	Norton City, Virginia	0.1100011000%
VA90	Nottoway County, Virginia	0.1330013300%
VA91	Orange County, Virginia	0.6380063801%
VA92	Page County, Virginia	0.4100041000%
VA93	Patrick County, Virginia	0.3290032900%
VA94	Petersburg City, Virginia	0.3950039500%
VA95	Pittsylvania County, Virginia	0.7500075001%
VA96	Poquoson City, Virginia	0.1860018600%
VA97	Portsmouth City, Virginia	1.9370193702%
VA98	Powhatan County, Virginia	0.2620026200%
VA99	Prince Edward County, Virginia	0.1900019000%
VA100	Prince George County, Virginia	0.3510035100%
VA101	Prince William County, Virginia	3.5560355604%
VA102	Pulaski County, Virginia	1.0610106101%



VA103	Radford City, Virginia	0.2470024700%
VA104	Rappahannock County, Virginia	0.0910009100%
VA105	Richmond City, Virginia	4.2250422504%
VA106	Richmond County, Virginia	0.0840008400%
VA107	Roanoke City, Virginia	1.8590185902%
VA108	Roanoke County, Virginia	1.4980149801%
VA109	Rockbridge County, Virginia	0.2350023500%
VA110	Rockingham County, Virginia	0.6140061401%
VA111	Russell County, Virginia	1.0640106401%
VA112	Salem City, Virginia	0.7860078601%
VA113	Scott County, Virginia	0.4210042100%
VA114	Shenandoah County, Virginia	0.6600066001%
VA115	Smyth County, Virginia	0.5920059201%
VA116	Southampton County, Virginia	0.1370013700%
VA117	Spotsylvania County, Virginia	1.4170141701%
VA118	Stafford County, Virginia	1.4430144301%
VA119	Staunton City, Virginia	0.4400044000%
VA120	Suffolk City, Virginia	0.7100071001%
VA121	Surry County, Virginia	0.0580005800%
VA122	Sussex County, Virginia	0.0810008100%
VA123	Tazewell County, Virginia	1.6060160602%
VA124	Virginia Beach City, Virginia	4.8590485905%
VA125	Warren County, Virginia	0.7660076601%
VA126	Washington County, Virginia	0.9960099601%
VA127	Waynesboro City, Virginia	0.3630036300%
VA128	Westmoreland County, Virginia	0.2230022300%
VA129	Williamsburg City, Virginia	0.0860008600%
VA130	Winchester City, Virginia	0.6490064901%
VA131	Wise County, Virginia	1.7560175602%
VA132	Wythe County, Virginia	0.6420064201%
VA133	York County, Virginia	0.5610056101%



WA1	Aberdeen City, Washington	0.2491525333%
WA2	Adams County, Washington	0.1638732475%
WA3	Anacortes City, Washington	0.1774962906%
WA4	Arlington City, Washington	0.2620524080%
WA5	Asotin County, Washington	0.4694498386%
WA6	Auburn City, Washington	0.3251297029%
WA7	Bainbridge Island City,	0.1364686014%
	Washington	
WA8	Battle Ground City, Washington	0.1384729857%
WA9	Bellevue City, Washington	1.1300592573%
WA10	Bellingham City, Washington	0.8978614577%
WA11	Benton County, Washington	1.4848831892%
WA12	Bonney Lake City, Washington	0.1190773864%
WA13	Bothell City, Washington	0.4476161304%
WA14	Bremerton City, Washington	0.6193374389%
WA15	Burien City, Washington	0.0270962921%
WA16	Burlington City, Washington	0.1146861661%
WA17	Camas City, Washington	0.2691592724%
WA18	Centralia City, Washington	0.1909990353%
WA19	Chelan County, Washington	0.7434914485%
WA20	Cheney City, Washington	0.1238454349%
WA21	Clallam County, Washington	1.3076983401%
WA22	Clark County, Washington	4.5149775326%
WA23	Columbia County, Washington	0.0561699537%
WA24	Covington City, Washington	0.0118134406%
WA25	Cowlitz County, Washington	1.7226945990%
WA26	Des Moines City, Washington	0.1179764526%
WA27	Douglas County, Washington	0.3932175175%
WA28	East Wenatchee City, Washington	0.0799810865%
WA29	Edgewood City, Washington	0.0048016791%
WA30	Edmonds City, Washington	0.3058936009%
WA31	Ellensburg City, Washington	0.0955824915%
WA32	Enumclaw City, Washington	0.0537768326%
WA33	Everett City, Washington	1.9258363241%
WA34	Federal Way City, Washington	0.3061452240%
WA35	Ferndale City, Washington	0.0646101891%
WA36	Ferry County, Washington	0.1153487994%
WA37	Fife City, Washington	0.1955185481%
WA38	Franklin County, Washington	0.3361237144%
WA39	Garfield County, Washington	0.0321982209%
WA40	Gig Harbor City, Washington	0.0859963345%
WA41	Grandview City, Washington	0.0530606109%
WA42	Grant County, Washington	0.9932572167%
WA43	Grays Harbor County, Washington	0.9992429138%
WA44	Island County, Washington	0.6820422610%
WA45	Issaquah City, Washington	0.1876240107%
WA45 WA46	Jefferson County, Washington	0.4417137380%
WA40 WA47	Kelso City, Washington	0.1331145270%
WA48	Kenmore City, Washington	0.0204441024%
WA48 WA49	Kennewick City, Washington	0.5415650564%
WA50	Kent City, Washington	0.5377397676%
11/100	icent enty, mushington	0.00110701070



XX7.4 <b>7</b> 1		12.0742722.600/
WA51	King County, Washington	13.9743722662%
WA52	Kirkland City, Washington	0.5453525246%
WA53	Kitsap County, Washington	2.6294133668%
WA54	Kittitas County, Washington	0.3855704683%
WA55	Klickitat County, Washington	0.2211673457%
WA56	Lacey City, Washington	0.2348627221%
WA57	Lake Forest Park City,	0.0525439124%
	Washington	
WA58	Lake Stevens City, Washington	0.1385202891%
WA59	Lakewood City, Washington	0.5253640894%
WA60	Lewis County, Washington	1.0777377479%
WA61	Liberty Lake City, Washington	0.0389636519%
WA62	Lincoln County, Washington	0.1712669645%
WA63	Longview City, Washington	0.6162736905%
WA64	Lynden City, Washington	0.0827115612%
WA65	Lynnwood City, Washington	0.7704629214%
WA66	Maple Valley City, Washington	0.0093761587%
WA67	Marysville City, Washington	0.3945067827%
WA68	Mason County, Washington	0.8089918012%
WA69	Mercer Island City, Washington	0.1751797481%
WA70	Mill Creek City, Washington	0.1227939546%
WA71	Monroe City, Washington	0.1771621898%
WA72	Moses Lake City, Washington	0.2078293909%
WA73	Mount Vernon City, Washington	0.2801063665%
WA75 WA74	Mountlake Terrace City,	0.2108935805%
WA/4	Washington	0.210893380370
WA75	Mukilteo City, Washington	0.2561790702%
WA75 WA76		0.0033117880%
	Newcastle City, Washington	0.2511550431%
WA77	Oak Harbor City, Washington	
WA78	Okanogan County, Washington	0.6145043345%
WA79	Olympia City, Washington	0.6039423385%
WA80	Pacific County, Washington	0.4895416466%
WA81	Pasco City, Washington	0.4278056066%
WA82	Pend Oreille County, Washington	0.2566374940%
WA83	Pierce County, Washington	7.2310164020%
WA84	Port Angeles City, Washington	0.4598370527%
WA85	Port Orchard City, Washington	0.1009497162%
WA86	Poulsbo City, Washington	0.0773748246%
WA87	Pullman City, Washington	0.2214837491%
WA88	Puyallup City, Washington	0.3845704814%
WA89	Redmond City, Washington	0.4839486007%
WA90	Renton City, Washington	0.7652626920%
WA91	Richland City, Washington	0.4756779517%
WA92	Sammamish City, Washington	0.0224369090%
WA93	San Juan County, Washington	0.2101495171%
WA94	Seatac City, Washington	0.1481551278%
WA95	Seattle City, Washington	6.6032403816%
WA96	Sedro-Woolley City, Washington	0.0661146351%
WA97	Shelton City, Washington	0.1239179888%
WA98	Shoreline City, Washington	0.0435834501%
WA99	Skagit County, Washington	1.0526023961%
		1.00200200170



WA100	Skamania County, Washington	0.1631931925%
WA101	Snohomish City, Washington	0.0861097964%
WA102	Snohomish County, Washington	6.9054415622%
WA103	Snoqualmie City, Washington	0.0649164481%
WA104	Spokane City, Washington	3.0872078287%
WA105	Spokane County, Washington	5.5623859292%
WA106	Spokane Valley City, Washington	0.0684217500%
WA107	Stevens County, Washington	0.7479240179%
WA108	Sumner City, Washington	0.1083157569%
WA109	Sunnyside City, Washington	0.1213478384%
WA110	Tacoma City, Washington	3.2816374617%
WA111	Thurston County, Washington	2.3258492094%
WA112	Tukwila City, Washington	0.3032205739%
WA113	Tumwater City, Washington	0.2065982350%
WA114	University Place City, Washington	0.0353733363%
WA115	Vancouver City, Washington	1.7306605325%
WA116	Wahkiakum County, Washington	0.0596582197%
WA117	Walla Walla City, Washington	0.3140768654%
WA118	Walla Walla County, Washington	0.5543870294%
WA119	Washougal City, Washington	0.1279328220%
WA120	Wenatchee City, Washington	0.2968333494%
WA121	West Richland City, Washington	0.0459360490%
WA122	Whatcom County, Washington	1.3452637306%
WA123	Whitman County, Washington	0.2626805837%
WA124	Woodinville City, Washington	0.0185516364%
WA125	Yakima City, Washington	0.6060410539%
WA126	Yakima County, Washington	1.9388392959%



XX 77 4		0.000000000
WI1	Adams County, Wisconsin	0.327000000%
WI4	Ashland County, Wisconsin	0.225000000%
WI7	Barron County, Wisconsin	0.478000000%
WI8	Bayfield County, Wisconsin	0.124000000%
WI13	Brown County, Wisconsin	2.900000000%
WI15	Buffalo County, Wisconsin	0.126000000%
WI17	Burnett County, Wisconsin	0.224000000%
WI19	Calumet County, Wisconsin	0.386000000%
WI21	Chippewa County, Wisconsin	0.696000000%
WI23	Clark County, Wisconsin	0.261000000%
WI24	Columbia County, Wisconsin	1.076000000%
WI25	Crawford County, Wisconsin	0.195000000%
WI26	Cudahy City, Wisconsin	0.087000000%
WI27	Dane County, Wisconsin	8.248000000%
WI30	Dodge County, Wisconsin	1.302000000%
WI31	Door County, Wisconsin	0.282000000%
WI32	Douglas County, Wisconsin	0.5540000000%
WI33	Dunn County, Wisconsin	0.442000000%
WI35	Eau Claire County, Wisconsin	1.177000000%
WI38	Florence County, Wisconsin	0.053000000%
WI40	Fond Du Lac County, Wisconsin	1.196000000%
WI41	Forest County, Wisconsin	0.127000000%
WI43	Franklin City, Wisconsin	0.1550000000%
WI48	Grant County, Wisconsin	0.498000000%
WI50	Green County, Wisconsin	0.4660000000%
WI51	Green Lake County, Wisconsin	0.280000000%
WI53	Greenfield City, Wisconsin	0.163000000%
WI61	Iowa County, Wisconsin	0.2790000000%
WI62	Iron County, Wisconsin	0.061000000%
WI63	Jackson County, Wisconsin	0.236000000%
WI65	Jefferson County, Wisconsin	1.051000000%
WI66	Juneau County, Wisconsin	0.4380000000%
WI68	Kenosha City, Wisconsin	0.4840000000%
WI69	Kenosha County, Wisconsin	3.712000000%
WI70	Kewaunee County, Wisconsin	0.156000000%
WI72	La Crosse County, Wisconsin	1.649000000%
WI73	Lafayette County, Wisconsin	0.134000000%
WI74	Langlade County, Wisconsin	0.3120000000%
WI75	Lincoln County, Wisconsin	0.350000000%
WI80	Manitowoc County, Wisconsin	1.403000000%
WI81	Marathon County, Wisconsin	1.259000000%
WI82	Marinette City, Wisconsin	0.0320000000%
WI83	Marinette County, Wisconsin	0.503000000%
WI84	Marquette County, Wisconsin	0.2460000000%
WI87	Menominee County, Wisconsin	0.080000000%
WI92	Milwaukee City, Wisconsin	7.8150000000%
W192 W193	Milwaukee County, Wisconsin	25.2210000000%
W195	Monroe County, Wisconsin	0.655000000%
,,175	Mount Pleasant Village,	0.02200000070
WI96	Wisconsin	0.1170000000%
W100	Oak Creek City, Wisconsin	0.166000000%
**1100	Our Creek City, Wisconsin	0.100000000/0



WI102		0.22(00000000)
WI102	Oconto County, Wisconsin	0.336000000%
WI104	Oneida County, Wisconsin	0.526000000%
WI107	Outagamie County, Wisconsin	1.836000000%
WI108	Ozaukee County, Wisconsin	1.036000000%
WI109	Pepin County, Wisconsin	0.0550000000%
WI111	Pierce County, Wisconsin	0.387000000%
	Pleasant Prairie Village,	
WI113	Wisconsin	0.059000000%
WI118	Portage County, Wisconsin	0.729000000%
WI119	Price County, Wisconsin	0.149000000%
WI121	Racine County, Wisconsin	3.208000000%
WI123	Richland County, Wisconsin	0.218000000%
WI125	Rock County, Wisconsin	2.947000000%
WI126	Rusk County, Wisconsin	0.159000000%
WI128	Sauk County, Wisconsin	1.226000000%
WI129	Sawyer County, Wisconsin	0.258000000%
WI130	Shawano County, Wisconsin	0.418000000%
WI132	Sheboygan County, Wisconsin	1.410000000%
WI134	South Milwaukee City, Wisconsin	0.096000000%
WI135	St Croix County, Wisconsin	0.829000000%
WI138	Sturtevant Village, Wisconsin	0.018000000%
WI141	Superior City, Wisconsin	0.089000000%
WI143	Taylor County, Wisconsin	0.159000000%
WI145	Trempealeau County, Wisconsin	0.320000000%
WI147	Union Grove Village, Wisconsin	0.007000000%
WI148	Vernon County, Wisconsin	0.322000000%
WI150	Vilas County, Wisconsin	0.468000000%
WI151	Walworth County, Wisconsin	1.5730000000%
WI152	Washburn County, Wisconsin	0.185000000%
WI153	Washington County, Wisconsin	1.991000000%
WI156	Waukesha County, Wisconsin	6.035000000%
WI158	Waupaca County, Wisconsin	0.606000000%
WI161	Waushara County, Wisconsin	0.231000000%
WI162	Wauwatosa City, Wisconsin	0.309000000%
WI163	West Allis City, Wisconsin	0.378000000%
WI168	Winnebago County, Wisconsin	2.176000000%
WI170	Wood County, Wisconsin	0.842000000%
WI171	Yorkville Town, Wisconsin	0.002000000%
	,	-

WY1	Albany County Wyoming	1.6329876137%
WY2	Albany County, Wyoming Big Horn County, Wyoming	3.0324432485%
	Big Horn County, Wyoming	
WY3	Campbell County, Wyoming	4.4393335213%
WY4	Carbon County, Wyoming	3.6968556043%
WY5	Casper City, Wyoming	7.3503611059%
WY6	Cheyenne City, Wyoming	1.2286265328%
WY7	Converse County, Wyoming	1.8962432493%
WY8	Crook County, Wyoming	0.5448669885%
WY9	Evanston City, Wyoming	1.9702405199%
WY10	Fremont County, Wyoming	6.7374838437%
WY11	Gillette City, Wyoming	1.7410635670%
WY12	Goshen County, Wyoming	1.6361202905%
WY13	Green River City, Wyoming	0.6122218672%
WY14	Hot Springs County, Wyoming	0.8557309329%
WY15	Jackson Town, Wyoming	0.5598544963%
WY16	Johnson County, Wyoming	0.9322427236%
WY17	Laramie City, Wyoming	3.4181078811%
WY18	Laramie County, Wyoming	15.5855269922%
WY19	Lincoln County, Wyoming	3.1228011914%
WY20	Natrona County, Wyoming	7.9000169472%
WY21	Niobrara County, Wyoming	0.1540280861%
WY22	Park County, Wyoming	5.7964268009%
WY23	Platte County, Wyoming	1.7507027157%
WY24	Riverton City, Wyoming	1.2744483314%
WY25	Rock Springs City, Wyoming	1.5261479738%
WY26	Sheridan City, Wyoming	0.3405187102%
WY27	Sheridan County, Wyoming	3.9149494912%
WY28	Sublette County, Wyoming	0.7136740477%
WY29	Sweetwater County, Wyoming	7.6391306020%
WY30	Teton County, Wyoming	1.3290900349%
WY31	Uinta County, Wyoming	4.3911508108%
WY32	Washakie County, Wyoming	1.5007597928%
WY33	Weston County, Wyoming	0.7758434851%
	Weston County, Wyonning	0.775615165170



## **Exhibit H Participation by Oklahoma Subdivisions and Special Districts**

[To be handled directly between Oklahoma subdivisions and Teva.]

## EXHIBIT A

## **Exhibit I** Primary Subdivisions and Subdivisions with Population Over 10,000<sup>1</sup>

- 1. Alabaster City, Alabama
- 2. Albertville City, Alabama
- 3. Alexander City City, Alabama
- 4. Anniston City, Alabama
- 5. Athens City, Alabama
- 6. Barbour County, Alabama
- 7. Bessemer City, Alabama
- 8. Bibb County, Alabama
- 9. Bullock County, Alabama
- 10. Butler County, Alabama
- 11. Calera City, Alabama
- 12. Center Point City, Alabama
- 13. Chelsea City, Alabama
- 14. Cherokee County, Alabama
- 15. Choctaw County, Alabama
- 16. Clarke County, Alabama
- 17. Clay County, Alabama
- 18. Cleburne County, Alabama
- 19. Conecuh County, Alabama
- 20. Coosa County, Alabama
- 21. Crenshaw County, Alabama
- 22. Cullman City, Alabama
- 23. Daphne City, Alabama
- 24. Enterprise City, Alabama
- 25. Eufaula City, Alabama
- 26. Fairfield City, Alabama
- 27. Fairhope City, Alabama
- 28. Fayette County, Alabama
- 29. Foley City, Alabama
- 30. Fort Payne City, Alabama
- 31. Gardendale City, Alabama
- 32. Geneva County, Alabama
- 33. Gulf Shores City, Alabama
- 34. Hale County, Alabama
- 35. Hartselle City, Alabama
- 36. Helena City, Alabama
- 37. Henry County, Alabama
- 38. Homewood City, Alabama
- 39. Hueytown City, Alabama
- 40. Irondale City, Alabama

entities listed have population greater than 10,000 but less than 30,000.

- 41. Jacksonville City, Alabama
- 42. Jasper City, Alabama
- 43. Lamar County, Alabama
- 44. Leeds City, Alabama
- 45. Macon County, Alabama
- 46. Marengo County, Alabama
- 47. Marion County, Alabama
- 48. Millbrook City, Alabama
- 49. Monroe County, Alabama
- 50. Moody City, Alabama
- 51. Mountain Brook City, Alabama
- 52. Muscle Shoals City, Alabama
- 53. Northport City, Alabama
- 54. Oxford City, Alabama
- 55. Ozark City, Alabama
- 56. Pelham City, Alabama
- 57. Pell City City, Alabama
- 58. Pickens County, Alabama
- 59. Pike Road town, Alabama
- 60. Prichard City, Alabama
- 61. Randolph County, Alabama
- 62. Saraland City, Alabama
- 63. Scottsboro City, Alabama
- 64. Selma City, Alabama
- 65. Sumter County, Alabama
- 66. Sylacauga City, Alabama
- 67. Talladega City, Alabama
- 68. Troy City, Alabama
- 69. Trussville City, Alabama
- 70. Washington County, Alabama
- 71. Wilcox County, Alabama
- 72. Winston County, Alabama
- 73. Auburn City, Alabama\*
- 74. Autauga County, Alabama\*
- 75. Baldwin County, Alabama\*
- 76. Birmingham City, Alabama\*

<sup>1</sup> Entities denoted with an asterisk (\*) are Primary Subdivisions with population greater than 30,000. All other

I-1

- 77. Blount County, Alabama\*
- 78. Calhoun County, Alabama\*
- 79. Chambers County, Alabama\*
- 80. Chilton County, Alabama\*
- 81. Coffee County, Alabama\*
- 82. Colbert County, Alabama\*
- 83. Covington County, Alabama\*
- 84. Cullman County, Alabama\*
- 85. Dale County, Alabama\*
- 86. Dallas County, Alabama\*
- 87. Decatur City, Alabama\*88. DeKalb County, Alabama\*
- 89. Dothan City, Alabama\*
- 90. Elmore County, Alabama\*
- 91. Escambia County, Alabama\*
- 92. Etowah County, Alabama\*
- 93. Florence City, Alabama\*
- 94. Franklin County, Alabama\*
- 95. Gadsden City, Alabama\*
- 96. Hoover City, Alabama\*
- 97. Houston County, Alabama\*
- 98. Huntsville City, Alabama\*
- 99. Jackson County, Alabama\*
- 100. Jefferson County, Alabama\*

Alabama\*

Alabama\*

Alabama\*

Alabama\*

101. Lauderdale County,

102. Lawrence County,

104. Limestone County,

106. Madison County,

103. Lee County, Alabama\*

105. Madison City, Alabama\*

EXHIBIT A

107. Marshall County, Alabama\* 108. Mobile City, Alabama\* 109. Mobile County, Alabama\* 110. Montgomery City, Alabama\* 111. Montgomery County, Alabama\* 112. Morgan County, Alabama\* 113. Opelika City, Alabama\* 114. Phenix City City, Alabama\* 115. Pike County, Alabama\* 116. Prattville City, Alabama\* 117. Russell County, Alabama\* 118. Shelby County, Alabama\* 119. St. Clair County, Alabama\* 120. Talladega County, Alabama\* 121. Tallapoosa County, Alabama\* 122. Tuscaloosa City, Alabama\* 123. Tuscaloosa County, Alabama\* 124. Vestavia Hills City, Alabama\* 125. Walker County, Alabama\* 126. Ketchikan Gateway Borough, Alaska 127. Kodiak Island Borough, Alaska 128. Wasilla City, Alaska 129. Anchorage municipality, Alaska\* 130. Fairbanks City, Alaska\* 131. Fairbanks North Star Borough, Alaska\* 132. Juneau City and borough, Alaska\* 133. Kenai Peninsula Borough, Alaska\* 134. Matanuska-Susitna Borough, Alaska\*

135. Camp Verde town, Arizona 136. Chino Valley town, Arizona 137. Coolidge City, Arizona 138. Cottonwood City, Arizona 139. Douglas City, Arizona 140. Eloy City, Arizona 141. Florence town, Arizona 142. Fountain Hills town, Arizona 143. La Paz County, Arizona 144. Nogales City, Arizona 145. Paradise Valley town, Arizona 146. Payson town, Arizona 147. Sedona City, Arizona 148. Show Low City, Arizona 149. Somerton City, Arizona 150. Apache County, Arizona\* 151. Apache Junction City, Arizona\* 152. Avondale City, Arizona\* 153. Buckeye City, Arizona\* 154. Bullhead City City, Arizona\* 155. Casa Grande City, Arizona\* 156. Chandler City, Arizona\* 157. Cochise County, Arizona\* 158. Coconino County, Arizona\* 159. El Mirage City, Arizona\* 160. Flagstaff City, Arizona\* 161. Gila County, Arizona\* 162. Gilbert town, Arizona\* 163. Glendale City, Arizona\* 164. Goodyear City, Arizona\* 165. Graham County, Arizona\* 166. Kingman City, Arizona\* 167. Lake Havasu City City, Arizona\* 168. Marana town, Arizona\* 169. Maricopa City, Arizona\* 170. Maricopa County, Arizona\* 171. Mesa City, Arizona\*

172. Mohave County, Arizona\* 173. Navajo County, Arizona\* 174. Oro Valley town, Arizona\* 175. Peoria City, Arizona\* 176. Phoenix City, Arizona\* 177. Pima County, Arizona\* 178. Pinal County, Arizona\* 179. Prescott City, Arizona\* 180. Prescott Valley town, Arizona\* 181. Queen Creek town, Arizona\* 182. Sahuarita town. Arizona\* 183. San Luis City, Arizona\* 184. Santa Cruz County, Arizona\* 185. Scottsdale City, Arizona\* 186. Sierra Vista City, Arizona\* 187. Surprise City, Arizona\* 188. Tempe City, Arizona\* 189. Tucson City, Arizona\* 190. Yavapai County, Arizona\* 191. Yuma City, Arizona\* 192. Yuma County, Arizona\* 193. Arkadelphia City, Arkansas 194. Arkansas County, Arkansas 195. Ashley County, Arkansas 196. Batesville City, Arkansas 197. Bella Vista City, Arkansas 198. Blytheville City, Arkansas 199. Bradley County, Arkansas 200. Bryant City, Arkansas 201. Cabot City, Arkansas 202. Camden City, Arkansas 203. Carroll County, Arkansas 204. Centerton City, Arkansas 205. Chicot County, Arkansas 206. Clark County, Arkansas 207. Clay County, Arkansas

208. Cleburne County, Arkansas

209. Columbia County, Arkansas 210. Conway County, Arkansas 211. Cross County, Arkansas 212. Desha County, Arkansas 213. Drew County, Arkansas 214. El Dorado City, Arkansas 215. Forrest City City, Arkansas 216. Franklin County, Arkansas 217. Fulton County, Arkansas 218. Grant County, Arkansas 219. Harrison City, Arkansas 220. Helena-West Helena City, Arkansas 221. Hempstead County, Arkansas 222. Howard County, Arkansas 223. Izard County, Arkansas 224. Jackson County, Arkansas 225. Jacksonville City, Arkansas 226. Johnson County, Arkansas 227. Lawrence County, Arkansas 228. Lincoln County, Arkansas 229. Little River County, Arkansas 230. Logan County, Arkansas 231. Madison County, Arkansas 232. Magnolia City, Arkansas 233. Malvern City, Arkansas 234. Marion City, Arkansas 235. Marion County, Arkansas 236. Maumelle City, Arkansas 237. Mountain Home City, Arkansas 238. Ouachita County, Arkansas 239. Paragould City, Arkansas 240. Perry County, Arkansas 241. Phillips County, Arkansas

242. Pike County, Arkansas

243. Poinsett County, Arkansas 244. Polk County, Arkansas 245. Randolph County, Arkansas 246. Russellville City, Arkansas 247. Scott County, Arkansas 248. Searcy City, Arkansas 249. Sevier County, Arkansas 250. Sharp County, Arkansas 251. Siloam Springs City, Arkansas 252. St. Francis County, Arkansas 253. Stone County, Arkansas 254. Texarkana City, Arkansas 255. Van Buren City, Arkansas 256. Van Buren County, Arkansas 257. West Memphis City, Arkansas 258. Yell County, Arkansas 259. Baxter County, Arkansas\* 260. Benton City, Arkansas\* 261. Benton County, Arkansas\* 262. Bentonville City, Arkansas\* 263. Boone County, Arkansas\* 264. Conway City, Arkansas\* 265. Craighead County, Arkansas\* 266. Crawford County, Arkansas\* 267. Crittenden County, Arkansas\* 268. Faulkner County, Arkansas\* 269. Fayetteville City, Arkansas\* 270. Fort Smith City, Arkansas\* 271. Garland County, Arkansas\* 272. Greene County, Arkansas\*

273. Hot Spring County, Arkansas\* 274. Hot Springs City, Arkansas\* 275. Independence County, Arkansas\* 276. Jefferson County, Arkansas\* 277. Jonesboro City, Arkansas\* 278. Little Rock City, Arkansas\* 279. Lonoke County, Arkansas\* 280. Miller County, Arkansas\* 281. Mississippi County, Arkansas\* 282. North Little Rock City, Arkansas\* 283. Pine Bluff City, Arkansas\* 284. Pope County, Arkansas\* 285. Pulaski County, Arkansas\* 286. Rogers City, Arkansas\* 287. Saline County, Arkansas\* 288. Sebastian County, Arkansas\* 289. Sherwood City, Arkansas\* 290. Springdale City, Arkansas\* 291. Union County, Arkansas\* 292. Washington County, Arkansas\* 293. White County, Arkansas\* 294. Agoura Hills City, California 295. Albany City, California 296. American Canyon City, California 297. Anderson City, California 298. Arcata City, California 299. Arroyo Grande City, California 300. Artesia City, California 301. Arvin City, California 302. Atwater City, California 303. Auburn City, California 304. Avenal City, California

305. Barstow City, California



306. Belmont City, California 307. Benicia City, California 308. Blythe City, California 309. Brawley City, California 310. Calabasas City, California 311. California City City, California 312. Canyon Lake City, California 313. Capitola City, California 314. Carpinteria City, California 315. Chowchilla City, California 316. Clayton City, California 317. Clearlake City, California 318. Coalinga City, California 319. Colusa County, California 320. Commerce City, California 321. Corcoran City, California 322. Coronado City, California 323. Cudahy City, California 324. Del Norte County, California 325. Desert Hot Springs City, California 326. Dinuba City, California 327. Dixon City, California 328. Duarte City, California 329. East Palo Alto City, California 330. El Cerrito City, California 331. El Segundo City, California 332. Emeryville City, California 333. Eureka City, California 334. Exeter City, California 335. Farmersville City, California 336. Fillmore City, California 337. Fortuna City, California 338. Galt City, California 339. Glenn County, California 340. Grand Terrace City, California 341. Grass Valley City, California

342. Greenfield City, California 343. Grover Beach City, California 344. Half Moon Bay City, California 345. Hawaiian Gardens City, California 346. Healdsburg City, California 347. Hercules City, California 348. Hermosa Beach City, California 349. Hillsborough town, California 350. Imperial Beach City, California 351. Imperial City, California 352. Invo County, California 353. Kerman City, California 354. King City City, California 355. Kingsburg City, California 356. La Cañada Flintridge City, California 357. La Palma City, California 358. Lafayette City, California 359. Laguna Beach City, California 360. Laguna Woods City, California 361. Larkspur City, California 362. Lathrop City, California 363. Lemon Grove City, California 364. Lemoore City, California 365. Lindsay City, California 366. Livingston City, California 367. Loma Linda City, California 368. Lomita City, California 369. Los Alamitos City, California 370. Malibu City, California 371. Marina City, California 372. Mariposa County, California 373. Marysville City, California

374. Maywood City, California275. McFeeland City

- 375. McFarland City, California
- 376. Mendota City, California
- 377. Mill Valley City, California
- 378. Millbrae City, California
- 379. Mono County, California
- 380. Monterey City, California
- 381. Moraga town, California
- 382. Morro Bay City, California
- 383. Newman City, California
- 384. Norco City, California
- 385. Oakdale City, California
- 386. Orange Cove City, California
- 387. Orinda City, California
- 388. Oroville City, California
- 389. Pacific Grove City, California
- 390. Palos Verdes Estates City, California
- 391. Parlier City, California
- 392. Patterson City, California
- 393. Piedmont City, California
- 394. Pinole City, California
- 395. Placerville City, California
- 396. Plumas County, California
- 397. Port Hueneme City, California
- 398. Rancho Mirage City, California
- 399. Red Bluff City, California
- 400. Reedley City, California
- 401. Ridgecrest City, California
- 402. Ripon City, California
- 403. Riverbank City, California
- 404. San Anselmo town, California
- 405. San Fernando City, California
- 406. San Francisco Count, California\*
- 407. San Marino City, California

408. Sanger City, California 409. Santa Fe Springs City, California 410. Santa Paula City, California 411. Scotts Valley City, California 412. Seal Beach City, California 413. Selma City, California 414. Shafter City, California 415. Shasta Lake City, California 416. Sierra Madre City, California 417. Signal Hill City, California 418. Solana Beach City, California 419. Soledad City, California 420. Sonoma City, California 421. South El Monte City, California 422. South Lake Tahoe City, California 423. South Pasadena City, California 424. Suisun City City, California 425. Susanville City, California 426. Tehachapi City, California 427. Trinity County, California 428. Truckee town, California 429. Twentynine Palms City, California 430. Ukiah City, California 431. Walnut City, California 432. Wasco City, California 433. Windsor town, California 434. Yucca Valley town, California 435. Adelanto City, California\* 436. Alameda City, California\* 437. Alameda County, California\*

438. Alhambra City, California\* 439. Aliso Viejo City, California\* 440. Amador County, California\* 441. Anaheim City, California\* 442. Antioch City, California\* 443. Apple Valley town, California\* 444. Arcadia City, California\* 445. Atascadero City, California\* 446. Azusa City, California\* 447. Bakersfield City, California\* 448. Baldwin Park City, California\* 449. Banning City, California\* 450. Beaumont City, California\* 451. Bell City, California\* 452. Bell Gardens City, California\* 453. Bellflower City, California\* 454. Berkeley City, California\* 455. Beverly Hills City, California\* 456. Brea City, California\* 457. Brentwood City, California\* 458. Buena Park City, California\* 459. Burbank City, California\* 460. Burlingame City, California\* 461. Butte County, California\* 462. Calaveras County, California\* 463. Calexico City, California\* 464. Camarillo City, California\* 465. Campbell City, California\* 466. Carlsbad City, California\* 467. Carson City, California\*

468. Cathedral City City, California\* 469. Ceres City, California\* 470. Cerritos City, California\* 471. Chico City, California\* 472. Chino City, California\* 473. Chino Hills City, California\* 474. Chula Vista City, California\* 475. Citrus Heights City, California\* 476. Claremont City, California\* 477. Clovis City, California\* 478. Coachella City, California\* 479. Colton City, California\* 480. Compton City, California\* 481. Concord City, California\* 482. Contra Costa County, California\* 483. Corona City, California\* 484. Costa Mesa City, California\* 485. Covina City, California\* 486. Culver City City, California\* 487. Cupertino City, California\* 488. Cypress City, California\* 489. Daly City City, California\* 490. Dana Point City, California\* 491. Danville town, California\* 492. Davis City, California\* 493. Delano City, California\* 494. Diamond Bar City, California\* 495. Downey City, California\* 496. Dublin City, California\* 497. Eastvale City, California\* 498. El Cajon City, California\* 499. El Centro City, California\* 500. El Dorado County, California\*

501. El Monte City, California\* 502. Elk Grove City, California\* 503. Encinitas City, California\* 504. Escondido City, California\* 505. Fairfield City, California\* 506. Folsom City, California\* 507. Fontana City, California\* 508. Foster City City, California\* 509. Fountain Valley City, California\* 510. Fremont City, California\* 511. Fresno City, California\* 512. Fresno County, California\* 513. Fullerton City, California\* 514. Garden Grove City, California\* 515. Gardena City, California\* 516. Gilroy City, California\* 517. Glendale City, California\* 518. Glendora City, California\* 519. Goleta City, California\* 520. Hanford City, California\* 521. Hawthorne City, California\* 522. Hayward City, California\* 523. Hemet City, California\* 524. Hesperia City, California\* 525. Highland City, California\* 526. Hollister City, California\* 527. Humboldt County, California\* 528. Huntington Beach City, California\* 529. Huntington Park City, California\* 530. Imperial County, California\* 531. Indio City, California\*

532. Inglewood City, California\* 533. Irvine City, California\* 534. Jurupa Valley City, California\* 535. Kern County, California\* 536. Kings County, California\* 537. La Habra City, California\* 538. La Mesa City, California\* 539. La Mirada City, California\* 540. La Puente City, California\* 541. La Quinta City, California\* 542. La Verne City, California\* 543. Laguna Hills City, California\* 544. Laguna Niguel City, California\* 545. Lake County, California\* 546. Lake Elsinore City, California\* 547. Lake Forest City, California\* 548. Lakewood City, California\* 549. Lancaster City, California\* 550. Lassen County, California\* 551. Lawndale City, California\* 552. Lincoln City, California\* 553. Livermore City, California\* 554. Lodi City, California\* 555. Lompoc City, California\* 556. Long Beach City, California\* 557. Los Altos City, California\* 558. Los Angeles City, California\* 559. Los Angeles County, California\* 560. Los Banos City, California\*

561. Los Gatos town, California\* 562. Lynwood City, California\* 563. Madera City, California\* 564. Madera County, California\* 565. Manhattan Beach City, California\* 566. Manteca City, California\* 567. Marin County, California\* 568. Martinez City, California\* 569. Mendocino County, California\* 570. Menifee City, California\* 571. Menlo Park City, California\* 572. Merced City, California\* 573. Merced County, California\* 574. Milpitas City, California\* 575. Mission Viejo City, California\* 576. Modesto City, California\* 577. Monrovia City, California\* 578. Montclair City, California\* 579. Montebello City, California\* 580. Monterey County, California\* 581. Monterey Park City, California\* 582. Moorpark City, California\* 583. Moreno Valley City, California\* 584. Morgan Hill City, California\* 585. Mountain View City, California\* 586. Murrieta City, California\* 587. Napa City, California\* 588. Napa County, California\* 589. National City City, California\*

590. Nevada County, California\* 591. Newark City, California\* 592. Newport Beach City, California\* 593. Norwalk City, California\* 594. Novato City, California\* 595. Oakland City, California\* 596. Oakley City, California\* 597. Oceanside City, California\* 598. Ontario City, California\* 599. Orange City, California\* 600. Orange County, California\* 601. Oxnard City, California\* 602. Pacifica City, California\* 603. Palm Desert City, California\* 604. Palm Springs City, California\* 605. Palmdale City, California\* 606. Palo Alto City, California\* 607. Paramount City, California\* 608. Pasadena City, California\* 609. Perris City, California\* 610. Petaluma City, California\* 611. Pico Rivera City, California\* 612. Pittsburg City, California\* 613. Placentia City, California\* 614. Placer County, California\* 615. Pleasant Hill City, California\* 616. Pleasanton City, California\* 617. Pomona City, California\* 618. Porterville City, California\* 619. Poway City, California\* 620. Rancho Cordova City, California\*

621. Rancho Cucamonga City, California\* 622. Rancho Palos Verdes City, California\* 623. Rancho Santa Margarita City, California\* 624. Redding City, California\* 625. Redlands City, California\* 626. Redondo Beach City, California\* 627. Redwood City City, California\* 628. Rialto City, California\* 629. Richmond City, California\* 630. Riverside City, California\* 631. Riverside County, California\* 632. Rocklin City, California\* 633. Rohnert Park City, California\* 634. Rosemead City, California\* 635. Roseville City, California\* 636. Sacramento City, California\* 637. Sacramento County, California\* 638. Salinas City, California\* 639. San Benito County, California\* 640. San Bernardino City, California\* 641. San Bernardino County, California\* 642. San Bruno City, California\* 643. San Carlos City, California\* 644. San Clemente City, California\* 645. San Diego City, California\* 646. San Diego County, California\* 647. San Dimas City, California\*

648. San Gabriel City, California\* 649. San Jacinto City, California\* 650. San Joaquin County, California\* 651. San Jose City, California\* 652. San Juan Capistrano City, California\* 653. San Leandro City, California\* 654. San Luis Obispo City, California\* 655. San Luis Obispo County, California\* 656. San Marcos City, California\* 657. San Mateo City, California\* 658. San Mateo County, California\* 659. San Pablo City, California\* 660. San Rafael City, California\* 661. San Ramon City, California\* 662. Santa Ana City, California\* 663. Santa Barbara City, California\* 664. Santa Barbara County, California\* 665. Santa Clara City, California\* 666. Santa Clara County, California\* 667. Santa Clarita City, California\* 668. Santa Cruz City, California\* 669. Santa Cruz County, California\* 670. Santa Maria City, California\* 671. Santa Monica City, California\* 672. Santa Rosa City, California\* 673. Santee City, California\*



674. Saratoga City, California\* 675. Seaside City, California\* 676. Shasta County, California\* 677. Simi Valley City, California\* 678. Siskiyou County, California\* 679. Solano County, California\* 680. Sonoma County, California\* 681. South Gate City, California\* 682. South San Francisco City, California\* 683. Stanislaus County, California\* 684. Stanton City, California\* 685. Stockton City, California\* 686. Sunnyvale City, California\* 687. Sutter County, California\* 688. Tehama County, California\* 689. Temecula City, California\* 690. Temple City City, California\* 691. Thousand Oaks City, California\* 692. Torrance City, California\* 693. Tracy City, California\* 694. Tulare City, California\* 695. Tulare County, California\* 696. Tuolumne County, California\* 697. Turlock City, California\* 698. Tustin City, California\* 699. Union City City, California\* 700. Upland City, California\* 701. Vacaville City, California\* 702. Vallejo City, California\*

703. Ventura County, California\* 704. Victorville City, California\* 705. Visalia City, California\* 706. Vista City, California\* 707. Walnut Creek City, California\* 708. Watsonville City, California\* 709. West Covina City, California\* 710. West Hollywood City, California\* 711. West Sacramento City, California\* 712. Westminster City, California\* 713. Whittier City, California\* 714. Wildomar City, California\* 715. Woodland City, California\* 716. Yolo County, California\* 717. Yorba Linda City, California\* 718. Yuba City City, California\* 719. Yuba County, California\* 720. Yucaipa City, California\* 721. Alamosa County, Colorado 722. Archuleta County, Colorado 723. Broomfield City / Broomfield County, Colorado\* 724. Cañon City City, Colorado 725. Castle Pines City, Colorado 726. Chaffee County, Colorado 727. Denver City / Denver County, Colorado\* 728. Durango City, Colorado 729. Elbert County, Colorado 730. Erie town, Colorado 731. Evans City, Colorado 732. Federal Heights City, Colorado

733. Firestone town, Colorado 734. Fort Morgan City, Colorado 735. Frederick town, Colorado 736. Fruita City, Colorado 737. Golden City, Colorado 738. Grand County, Colorado 739. Greenwood Village City, Colorado 740. Gunnison County, Colorado 741. Johnstown town, Colorado 742. Las Animas County, Colorado 743. Logan County, Colorado 744. Lone Tree City, Colorado 745. Louisville City, Colorado 746. Moffat County, Colorado 747. Montezuma County, Colorado 748. Montrose City, Colorado 749. Morgan County, Colorado 750. Otero County, Colorado 751. Park County, Colorado 752. Pitkin County, Colorado 753. Prowers County, Colorado 754. Rio Grande County, Colorado 755. Routt County, Colorado 756. Steamboat Springs City, Colorado 757. Sterling City, Colorado 758. Superior town, Colorado 759. Teller County, Colorado 760. Wellington town, Colorado 761. Yuma County, Colorado 762. Adams County, Colorado\* 763. Arapahoe County, Colorado\* 764. Arvada City, Colorado\* 765. Aurora City, Colorado\* 766. Boulder City, Colorado\* 767. Boulder County, Colorado\* 768. Brighton City, Colorado\*

769. Castle Rock town, Colorado\* 770. Centennial City, Colorado\* 771. Colorado Springs City, Colorado\* 772. Commerce City City, Colorado\* 773. Delta County, Colorado\* 774. Douglas County, Colorado\* 775. Eagle County, Colorado\* 776. El Paso County, Colorado\* 777. Englewood City, Colorado\* 778. Fort Collins City, Colorado\* 779. Fountain City, Colorado\* 780. Fremont County, Colorado\* 781. Garfield County, Colorado\* 782. Grand Junction City, Colorado\* 783. Greeley City, Colorado\* 784. Jefferson County, Colorado\* 785. La Plata County, Colorado\* 786. Lafayette City, Colorado\* 787. Lakewood City, Colorado\* 788. Larimer County, Colorado\* 789. Littleton City, Colorado\* 790. Longmont City, Colorado\* 791. Loveland City, Colorado\* 792. Mesa County, Colorado\* 793. Montrose County, Colorado\* 794. Northglenn City, Colorado\* 795. Parker town, Colorado\* 796. Pueblo City, Colorado\* 797. Pueblo County, Colorado\* 798. Summit County, Colorado\*

799. Thornton City, Colorado\*

800. Weld County, Colorado\* 801. Westminster City, Colorado\* 802. Wheat Ridge City, Colorado\* 803. Windsor town, Colorado\* 804. Ansonia City / Ansonia Town, Connecticut 805. Avon town, Connecticut 806. Berlin town, Connecticut 807. Bethel town, Connecticut 808. Bloomfield town. Connecticut 809. Branford town, Connecticut 810. Bridgeport Town / Bridgeport City, Connecticut\* 811. Bristol City / Bristol Town, Connecticut\* 812. Brookfield town. Connecticut 813. Canton town, Connecticut 814. Cheshire town, Connecticut 815. Clinton town, Connecticut 816. Colchester town. Connecticut 817. Coventry town, Connecticut 818. Cromwell town, Connecticut 819. Danbury City / Danbury Town. Connecticut\* 820. Darien town, Connecticut 821. Derby City / Derby town, Connecticut 822. East Hampton town, Connecticut 823. East Haven town, Connecticut 824. East Lyme town, Connecticut 825. East Windsor town, Connecticut 826. Ellington town, Connecticut 827. Farmington town,

828. Granby town, Connecticut 829. Griswold town, Connecticut 830. Guilford town. Connecticut 831. Hartford City / Hartford Town, Connecticut\* 832. Killingly town, Connecticut 833. Ledyard town, Connecticut 834. Madison town, Connecticut 835. Mansfield town. Connecticut 836. Meriden City / Meriden Town, Connecticut\* 837. Middletown City / Middletown Town, Connecticut\* 838. Monroe town, Connecticut 839. Montville town, Connecticut 840. Naugatuck Borough / Naugatuck Town, Connecticut\* 841. New Britain City / New Britain Town, Connecticut\* 842. New Canaan town, Connecticut 843. New Fairfield town, Connecticut 844. New Haven Town / New Haven City, Connecticut\* 845. New London City / New London Town, Connecticut 846. New Milford town, Connecticut 847. Newtown town, Connecticut 848. North Branford town, Connecticut 849. North Haven town, Connecticut 850. Norwalk City / Norwalk Town, Connecticut\*

Connecticut

851. Norwich City / Norwich Town, Connecticut\* 852. Old Saybrook town, Connecticut 853. Orange town, Connecticut 854. Oxford town, Connecticut 855. Plainfield town, Connecticut 856. Plainville town, Connecticut 857. Plymouth town, Connecticut 858. Ridgefield town, Connecticut 859. Rocky Hill town, Connecticut 860. Seymour town, Connecticut 861. Shelton City / Shelton Town, Connecticut\* 862. Simsbury town, Connecticut 863. Somers town, Connecticut 864. South Windsor town, Connecticut 865. Southbury town, Connecticut 866. Stafford town, Connecticut 867. Stamford City / Stamford Town, Connecticut\* 868. Stonington town, Connecticut 869. Suffield town, Connecticut 870. Tolland town. Connecticut 871. Torrington City / Torrington Town, Connecticut\* 872. Vernon town. Connecticut 873. Waterbury City / Waterbury Town, Connecticut\* 874. Waterford town. Connecticut 875. Watertown town, Connecticut

876. West Haven Town / West Haven City, Connecticut\* 877. Weston town, Connecticut 878. Westport town, Connecticut 879. Wethersfield town, Connecticut 880. Wilton town, Connecticut 881. Winchester town, Connecticut 882. Windham town, Connecticut 883. Windsor Locks town, Connecticut 884. Windsor town, Connecticut 885. Wolcott town, Connecticut 886. East Hartford town, Connecticut\* 887. Enfield town, Connecticut\* 888. Fairfield town, Connecticut\* 889. Glastonbury town, Connecticut\* 890. Greenwich town. Connecticut\* 891. Groton town, Connecticut\* 892. Hamden town, Connecticut\* 893. Manchester town, Connecticut\* 894. Milford City, Connecticut\* 895. Milford town. Connecticut\* 896. Newington town, Connecticut\* 897. Southington town, Connecticut\* 898. Stratford town, Connecticut\* 899. Trumbull town, Connecticut\* 900. Wallingford town, Connecticut\* 901. West Hartford town, Connecticut\*

902. Middletown town, Delaware 903. Milford City, Delaware 904. Smyrna town, Delaware 905. Dover City, Delaware\* 906. Kent County, Delaware\* 907. New Castle County, Delaware\* 908. Newark City, Delaware\* 909. Sussex County, Delaware\* 910. Wilmington City, Delaware\* 911. Acworth City, Georgia 912. Americus City, Georgia 913. Appling County, Georgia 914. Bacon County, Georgia 915. Bainbridge City, Georgia 916. Banks County, Georgia 917. Ben Hill County, Georgia 918. Berrien County, Georgia 919. Bleckley County, Georgia 920. Brantley County, Georgia 921. Braselton town, Georgia 922. Brooks County, Georgia 923. Brunswick City, Georgia 924. Buford City, Georgia 925. Burke County, Georgia 926. Butts County, Georgia 927. Calhoun City, Georgia 928. Candler County, Georgia 929. Carrollton City, Georgia 930. Cartersville City, Georgia 931. Charlton County, Georgia 932. Chattooga County, Georgia 933. Clarkston City, Georgia 934. College Park City, Georgia 935. Columbus City / Muscogee County, Georgia\* 936. Conyers City, Georgia 937. Cook County, Georgia 938. Cordele City, Georgia 939. Covington City, Georgia 940. Crawford County, Georgia 941. Crisp County, Georgia

- 942. Dade County, Georgia
- 943. Dallas City, Georgia

944. Dawson County, Georgia 945. Decatur City, Georgia 946. Decatur County, Georgia 947. Dodge County, Georgia 948. Dooly County, Georgia 949. Doraville City, Georgia 950. Douglas City, Georgia 951. Dublin City, Georgia 952. Duluth City, Georgia 953. Early County, Georgia 954. Elbert County, Georgia 955. Emanuel County, Georgia 956. Evans County, Georgia 957. Fairburn City, Georgia 958. Fannin County, Georgia 959. Fayetteville City, Georgia 960. Forest Park City, Georgia 961. Franklin County, Georgia 962. Grady County, Georgia 963. Greene County, Georgia 964. Griffin City, Georgia 965. Grovetown City, Georgia 966. Haralson County, Georgia 967. Hart County, Georgia 968. Heard County, Georgia 969. Holly Springs City, Georgia 970. Jasper County, Georgia 971. Jeff Davis County, Georgia 972. Jefferson City, Georgia 973. Jefferson County, Georgia 974. Jones County, Georgia 975. Kingsland City, Georgia 976. Lamar County, Georgia 977. Lanier County, Georgia 978. Lee County, Georgia 979. Lilburn City, Georgia 980. Loganville City, Georgia 981. Long County, Georgia 982. Macon County, Georgia 983. Madison County, Georgia 984. McDonough City, Georgia 985. McDuffie County, Georgia 986. McIntosh County, Georgia

987. Meriwether County, Georgia 988. Milledgeville City, Georgia 989. Mitchell County, Georgia 990. Monroe City, Georgia 991. Monroe County, Georgia 992. Morgan County, Georgia 993. Moultrie City, Georgia 994. Norcross City, Georgia 995. Oglethorpe County, Georgia 996. Peach County, Georgia 997. Perry City, Georgia 998. Pierce County, Georgia 999. Pike County, Georgia 1000. Pooler City, Georgia 1001. Powder Springs City, Georgia 1002. Pulaski County, Georgia 1003. Putnam County, Georgia 1004. Rabun County, Georgia 1005. Richmond Hill City, Georgia 1006. Rincon City, Georgia 1007. Riverdale City, Georgia 1008. Screven County, Georgia 1009. Snellville City, Georgia 1010. St. Marys City, Georgia 1011. Stephens County, Georgia 1012. Stockbridge City, Georgia 1013. Sugar Hill City, Georgia 1014. Sumter County, Georgia 1015. Suwanee City, Georgia 1016. Tattnall County, Georgia 1017. Telfair County, Georgia 1018. Thomasville City, Georgia 1019. Tifton City, Georgia 1020. Toombs County, Georgia 1021. Towns County, Georgia 1022. Union City City, Georgia 1023. Union County, Georgia 1024. Upson County, Georgia 1025. Vidalia City, Georgia 1026. Villa Rica City, Georgia

1027. Washington County, Georgia 1028. Waycross City, Georgia 1029. Wayne County, Georgia 1030. Winder City, Georgia 1031. Worth County, Georgia 1032. Albany City, Georgia\* 1033. Alpharetta City, Georgia\* 1034. Athens-Clarke County unified government, Georgia\* 1035. Atlanta City, Georgia\* 1036. Augusta-Richmond County consolidated government, Georgia\* 1037. Baldwin County, Georgia\* 1038. Barrow County, Georgia\* 1039. Bartow County, Georgia\* 1040. Brookhaven City, Georgia\* 1041. Bryan County, Georgia\* 1042. Bulloch County, Georgia\* 1043. Camden County, Georgia\* 1044. Canton City, Georgia\* 1045. Carroll County, Georgia\* 1046. Catoosa County, Georgia\* 1047. Chamblee City, Georgia\* 1048. Chatham County, Georgia\* 1049. Cherokee County, Georgia\* 1050. Clayton County, Georgia\* 1051. Cobb County, Georgia\* 1052. Coffee County, Georgia\* 1053. Colquitt County, Georgia\* 1054. Columbia County, Georgia\* 1055. Coweta County, Georgia\*

1056. Cusseta-Chattahoochee County unified government, Georgia 1057. Dalton City, Georgia\* 1058. DeKalb County, Georgia\* 1059. Dougherty County, Georgia\* 1060. Douglas County, Georgia\* 1061. Douglasville City, Georgia\* 1062. Dunwoody City, Georgia\* 1063. East Point City, Georgia\* 1064. Effingham County, Georgia\* 1065. Fayette County, Georgia\* 1066. Floyd County, Georgia\* 1067. Forsyth County, Georgia\* 1068. Fulton County, Georgia\* 1069. Gainesville City, Georgia\* 1070. Gilmer County, Georgia\* 1071. Glynn County, Georgia\* 1072. Gordon County, Georgia\* 1073. Gwinnett County, Georgia\* 1074. Habersham County, Georgia\* 1075. Hall County, Georgia\* 1076. Harris County, Georgia\* 1077. Henry County, Georgia\* 1078. Hinesville City, Georgia\* 1079. Houston County, Georgia\* 1080. Jackson County, Georgia\* 1081. Johns Creek City, Georgia\* 1082. Kennesaw City, Georgia\* 1083. LaGrange City, Georgia\*

1084. Laurens County, Georgia\* 1085. Lawrenceville City, Georgia\* 1086. Liberty County, Georgia\* 1087. Lowndes County, Georgia\* 1088. Lumpkin County, Georgia\* 1089. Macon-Bibb County, Georgia\* 1090. Marietta City, Georgia\* 1091. Milton City, Georgia\* 1092. Murray County, Georgia\* 1093. Newnan City, Georgia\* 1094. Newton County, Georgia\* 1095. Oconee County, Georgia\* 1096. Paulding County, Georgia\* 1097. Peachtree City City, Georgia\* 1098. Peachtree Corners City, Georgia\* 1099. Pickens County, Georgia\* 1100. Polk County, Georgia\* 1101. Rockdale County, Georgia\* 1102. Rome City, Georgia\* 1103. Roswell City, Georgia\* 1104. Sandy Springs City, Georgia\* 1105. Savannah City, Georgia\* 1106. Smyrna City, Georgia\* 1107. South Fulton City, Georgia\* 1108. Spalding County, Georgia\* 1109. Statesboro City, Georgia\* 1110. Stonecrest City, Georgia\* 1111. Thomas County, Georgia\* 1112. Tift County, Georgia\* 1113. Troup County, Georgia\* 1114. Tucker City, Georgia\*

1115. Valdosta City, Georgia\* 1116. Walker County, Georgia\* 1117. Walton County, Georgia\* 1118. Ware County, Georgia\* 1119. Warner Robins City, Georgia\* 1120. White County, Georgia\* 1121. Whitfield County, Georgia\* 1122. Woodstock City, Georgia\* 1123. Honolulu County / Honolulu City, Hawaii\* 1124. Hawaii County, Hawaii\* 1125. Kauai County, Hawaii\* 1126. Maui County, Hawaii\* 1127. Ammon City, Idaho 1128. Blackfoot City, Idaho 1129. Blaine County, Idaho 1130. Boundary County, Idaho 1131. Burley City, Idaho 1132. Cassia County, Idaho 1133. Chubbuck City, Idaho 1134. Eagle City, Idaho 1135. Elmore County, Idaho 1136. Franklin County, Idaho 1137. Fremont County, Idaho 1138. Garden City City, Idaho 1139. Gem County, Idaho 1140. Gooding County, Idaho 1141. Hayden City, Idaho 1142. Idaho County, Idaho 1143. Jefferson County, Idaho 1144. Jerome City, Idaho 1145. Jerome County, Idaho 1146. Kuna City, Idaho 1147. Minidoka County, Idaho 1148. Moscow City, Idaho 1149. Mountain Home City, Idaho 1150. Owyhee County, Idaho 1151. Payette County, Idaho 1152. Rexburg City, Idaho 1153. Shoshone County, Idaho 1154. Star City, Idaho 1155. Teton County, Idaho 1156. Valley County, Idaho 1157. Washington County, Idaho

1158. Ada County, Idaho\* 1159. Bannock County, Idaho\* 1160. Bingham County, Idaho\* 1161. Boise City City, Idaho\* 1162. Bonner County, Idaho\* 1163. Bonneville County, Idaho\* 1164. Caldwell City, Idaho\* 1165. Canyon County, Idaho\* 1166. Coeur d'Alene City, Idaho\* 1167. Idaho Falls City, Idaho\* 1168. Kootenai County, Idaho\* 1169. Latah County, Idaho\* 1170. Lewiston City, Idaho\* 1171. Madison County, Idaho\* 1172. Meridian City, Idaho\* 1173. Nampa City, Idaho\* 1174. Nez Perce County, Idaho\* 1175. Pocatello City, Idaho\* 1176. Post Falls City, Idaho\* 1177. Twin Falls City, Idaho\* 1178. Twin Falls County, Idaho\* 1179. Alsip village, Illinois 1180. Alton City, Illinois 1181. Alton township, Illinois 1182. Antioch township, Illinois 1183. Antioch village, Illinois 1184. Aux Sable township, Illinois 1185. Barrington township, Illinois 1186. Barrington village, Illinois 1187. Batavia City, Illinois 1188. Beach Park village, Illinois 1189. Bellwood village, Illinois 1190. Belvidere City, Illinois 1191. Belvidere township, Illinois 1192. Bensenville village, Illinois 1193. Benton township, Illinois

1194. Blackberry township, Illinois 1195. Bloomingdale village, Illinois 1196. Blue Island City, Illinois 1197. Bond County, Illinois 1198. Bourbonnais village, Illinois 1199. Bradley village, Illinois 1200. Bridgeview village, Illinois 1201. Brookfield village, Illinois 1202. Bruce township, Illinois 1203. Burbank City, Illinois 1204. Burr Ridge village, Illinois 1205. Cahokia village, Illinois 1206. Calumet township, Illinois 1207. Campton Hills village, Illinois 1208. Campton township, Illinois 1209. Canton City, Illinois 1210. Canton township, Illinois 1211. Carbondale City, Illinois 1212. Carbondale township, Illinois 1213. Carroll County, Illinois 1214. Cary village, Illinois 1215. Cass County, Illinois 1216. Centralia City, Illinois 1217. Centralia township, Illinois 1218. Centreville township, Illinois 1219. Champaign township, Illinois 1220. Channahon township, Illinois 1221. Channahon village, Illinois 1222. Charleston City, Illinois 1223. Charleston township, Illinois 1224. Chatham village, Illinois 1225. Cherry Valley township, Illinois

1226. Chicago Heights City, Illinois 1227. Chicago Ridge village, Illinois 1228. Cicero Town / Cicero Township, Illinois\* 1229. Clark County, Illinois 1230. Clay County, Illinois 1231. Collinsville City, Illinois 1232. Coloma township, Illinois 1233. Columbia City, Illinois 1234. Cortland township, Illinois 1235. Country Club Hills City, Illinois 1236. Crawford County, Illinois 1237. Crest Hill City, Illinois 1238. Crestwood village, Illinois 1239. Crete township, Illinois 1240. Cuba township, Illinois 1241. Cumberland County, Illinois 1242. Danville township, Illinois 1243. Darien City, Illinois 1244. De Witt County, Illinois 1245. Deerfield village, Illinois 1246. Dixon City, Illinois 1247. Dixon township, Illinois 1248. Dolton village, Illinois 1249. Dorr township, Illinois 1250. Douglas County, Illinois 1251. Douglas township, Illinois 1252. East Moline City, Illinois 1253. East Peoria City, Illinois 1254. East St. Louis City, Illinois 1255. East St. Louis township, Illinois 1256. Edgar County, Illinois 1257. Edwardsville City, Illinois 1258. Effingham City, Illinois 1259. Elmwood Park village, Illinois

1260. Evergreen Park village, Illinois 1261. Fairview Heights City, Illinois 1262. Fayette County, Illinois 1263. Flagg township, Illinois 1264. Fondulac township, Illinois 1265. Ford County, Illinois 1266. Forest Park village, Illinois 1267. Fox Lake village, Illinois 1268. Frankfort village, Illinois 1269. Franklin Park village, Illinois 1270. Freeport City, Illinois 1271. Freeport township, Illinois 1272. Geneva City, Illinois 1273. Geneva township, Illinois 1274. Glen Carbon village, Illinois 1275. Glen Ellyn village, Illinois 1276. Godfrey township, Illinois 1277. Godfrey village, Illinois 1278. Granite City City, Illinois 1279. Granite City township, Illinois 1280. Grant township, Illinois\* 1281. Grayslake village, Illinois 1282. Greene County, Illinois 1283. Greenwood township, Illinois 1284. Groveland township, Illinois 1285. Hampton township, Illinois 1286. Hancock County, Illinois 1287. Harrisburg township, Illinois 1288. Harvey City, Illinois 1289. Hazel Crest village, Illinois 1290. Herrin City, Illinois

1291. Hickory Hills City, Illinois 1292. Hickory Point township, Illinois 1293. Highland Park City, Illinois 1294. Hinsdale village, Illinois 1295. Homer Glen village, Illinois 1296. Homewood village, Illinois 1297. Huntley village, Illinois 1298. Iroquois County, Illinois 1299. Jacksonville City, Illinois 1300. Jarvis township, Illinois 1301. Jersey County, Illinois 1302. Jo Daviess County, Illinois 1303. Johnson County, Illinois 1304. Justice village, Illinois 1305. Kankakee City, Illinois 1306. Kankakee township, Illinois 1307. Kewanee City, Illinois 1308. La Grange Park village, Illinois 1309. La Grange village, Illinois 1310. Lake Forest City, Illinois 1311. Lake in the Hills village, Illinois 1312. Lake Zurich village, Illinois 1313. Lansing village, Illinois 1314. LaSalle township, Illinois 1315. Lawrence County, Illinois 1316. Lemont township, Illinois 1317. Lemont village, Illinois 1318. Libertyville village, Illinois 1319. Limestone township, Illinois 1320. Lincoln City, Illinois 1321. Lincolnwood village, Illinois 1322. Lindenhurst village, Illinois

1323. Lisle village, Illinois 1324. Little Rock township, Illinois 1325. Lockport City, Illinois 1326. Logan County, Illinois 1327. Long Creek township, Illinois 1328. Loves Park City, Illinois 1329. Lyons village, Illinois 1330. Machesney Park village, Illinois 1331. Macomb City, Illinois 1332. Macomb City township, Illinois 1333. Mahomet township, Illinois 1334. Manhattan township, Illinois 1335. Manteno township, Illinois 1336. Marion City, Illinois 1337. Markham City, Illinois 1338. Marshall County, Illinois 1339. Mason County, Illinois 1340. Massac County, Illinois 1341. Matteson village, Illinois 1342. Mattoon City, Illinois 1343. Mattoon township, Illinois 1344. Maywood village, Illinois 1345. McDonough County, Illinois 1346. McHenry City, Illinois 1347. Medina township, Illinois 1348. Melrose Park village, Illinois 1349. Menard County, Illinois 1350. Mercer County, Illinois 1351. Midlothian village, Illinois 1352. Minooka village, Illinois 1353. Mokena village, Illinois 1354. Moline township, Illinois 1355. Monee township, Illinois 1356. Montgomery County, Illinois 1357. Montgomery village, Illinois

1358. Morris City, Illinois 1359. Morton Grove village, Illinois 1360. Morton township, Illinois 1361. Morton village, Illinois 1362. Moultrie County, Illinois 1363. Mount Vernon City, Illinois 1364. Mount Vernon township, Illinois 1365. Nameoki township, Illinois 1366. New Lenox village, Illinois 1367. Newell township, Illinois 1368. Niles village, Illinois 1369. Norridge village, Illinois 1370. North Aurora village, Illinois 1371. North Chicago City, Illinois 1372. Northlake City, Illinois 1373. Norwood Park township, Illinois 1374. Oak Forest City, Illinois 1375. O'Fallon City, Illinois 1376. O'Fallon township, Illinois 1377. Ottawa City, Illinois 1378. Ottawa township, Illinois 1379. Palos Heights City, Illinois 1380. Palos Hills City, Illinois 1381. Park Forest village, Illinois 1382. Pekin township, Illinois 1383. Perry County, Illinois 1384. Peru township, Illinois 1385. Piatt County, Illinois 1386. Pike County, Illinois 1387. Plano City, Illinois 1388. Pontiac City, Illinois 1389. Pontiac township, Illinois 1390. Prospect Heights City, Illinois 1391. Rantoul township, Illinois

1392. Rantoul village, Illinois 1393. Richland County, Illinois 1394. Richton Park village, Illinois 1395. River Forest township, Illinois 1396. River Forest village, Illinois 1397. Riverdale village, Illinois 1398. Riverside township, Illinois 1399. Rock Island township, Illinois 1400. Rockton township, Illinois 1401. Rolling Meadows City, Illinois 1402. Roscoe township, Illinois 1403. Roscoe village, Illinois 1404. Roselle village, Illinois 1405. Round Lake Beach village, Illinois 1406. Round Lake village, Illinois 1407. Rutland township, Illinois 1408. Saline County, Illinois 1409. Sauk Village village, Illinois 1410. Schiller Park village, Illinois 1411. Shelby County, Illinois 1412. Shiloh Valley township, Illinois 1413. Shiloh village, Illinois 1414. Shorewood village, Illinois 1415. South Elgin village, Illinois 1416. South Holland village, Illinois 1417. South Rock Island township, Illinois 1418. Sterling City, Illinois 1419. Sterling township, Illinois 1420. Streator City, Illinois

1421. Sugar Grove township, Illinois 1422. Summit village, Illinois 1423. Swansea village, Illinois 1424. Sycamore City, Illinois 1425. Sycamore township, Illinois 1426. Taylorville City, Illinois 1427. Taylorville township, Illinois 1428. Troy City, Illinois 1429. Union County, Illinois 1430. Vernon Hills village, Illinois 1431. Villa Park village, Illinois 1432. Wabash County, Illinois 1433. Warren County, Illinois 1434. Warrenville City, Illinois 1435. Washington City, Illinois 1436. Washington County, Illinois 1437. Washington township, Illinois\* 1438. Waterloo City, Illinois 1439. Wauconda township, Illinois 1440. Wauconda village, Illinois 1441. Wayne County, Illinois 1442. West Chicago City, Illinois 1443. Westchester village, Illinois 1444. Western Springs village, Illinois 1445. Westmont village, Illinois 1446. White County, Illinois 1447. Wilmette village, Illinois 1448. Winnetka village, Illinois 1449. Wood Dale City, Illinois 1450. Wood River City, Illinois 1451. Woodside township, Illinois 1452. Woodstock City, Illinois 1453. Worth village, Illinois 1454. Yorkville City, Illinois

1455. Zion City, Illinois 1456. Zion township, Illinois 1457. Adams County, Illinois\* 1458. Addison township, Illinois\* 1459. Addison village, Illinois\* 1460. Algonquin township, Illinois\* 1461. Algonquin village, Illinois\* 1462. Arlington Heights village, Illinois\* 1463. Aurora City, Illinois\* 1464. Aurora township, Illinois\* 1465. Avon township, Illinois\* 1466. Bartlett village, Illinois\* 1467. Batavia township, Illinois\* 1468. Belleville City, Illinois\* 1469. Berwyn City, Illinois\* 1470. Berwyn township, Illinois\* 1471. Bloom township, Illinois\* 1472. Bloomingdale township, Illinois\* 1473. Bloomington City, Illinois\* 1474. Bloomington City township, Illinois\* 1475. Bolingbrook village, Illinois\* 1476. Bolingbrook village, Illinois\* 1477. Boone County, Illinois\* 1478. Bourbonnais township, Illinois\* 1479. Bremen township, Illinois\* 1480. Bristol township, Illinois\* 1481. Buffalo Grove village, Illinois\* 1482. Bureau County, Illinois\* 1483. Calumet City City, Illinois\* 1484. Capital township, Illinois\*

1485. Carol Stream village, Illinois\* 1486. Carpentersville village, Illinois\* 1487. Caseyville township, Illinois\* 1488. Champaign City, Illinois\* 1489. Champaign City township, Illinois\* 1490. Champaign County, Illinois\* 1491. Chicago City, Illinois\* 1492. Christian County, Illinois\* 1493. Clinton County, Illinois\* 1494. Coles County, Illinois\* 1495. Collinsville township, Illinois\* 1496. Cook County, Illinois\* 1497. Crystal Lake City, Illinois\* 1498. Cunningham township, Illinois\* 1499. Danville City, Illinois\* 1500. Decatur City, Illinois\* 1501. Decatur township, Illinois\* 1502. DeKalb City, Illinois\* 1503. DeKalb County, Illinois\* 1504. DeKalb township, Illinois\* 1505. Des Plaines City, Illinois\* 1506. Downers Grove township, Illinois\* 1507. Downers Grove village, Illinois\* 1508. Du Page township, Illinois\* 1509. Dundee township, Illinois\* 1510. DuPage County, Illinois\* 1511. Edwardsville township, Illinois\* 1512. Effingham County, Illinois\* 1513. Ela township, Illinois\* 1514. Elgin City, Illinois\*

1515. Elgin township, Illinois\* 1516. Elk Grove township, Illinois\* 1517. Elk Grove Village village, Illinois\* 1518. Elmhurst City, Illinois\* 1519. Evanston City, Illinois\* 1520. Frankfort township, Illinois\* 1521. Franklin County, Illinois\* 1522. Fremont township, Illinois\* 1523. Fulton County, Illinois\* 1524. Galesburg City, Illinois\* 1525. Galesburg City township, Illinois\* 1526. Glendale Heights village, Illinois\* 1527. Glenview village, Illinois\* 1528. Grafton township, Illinois\* 1529. Grundy County, Illinois\* 1530. Gurnee village, Illinois\* 1531. Hanover Park village, Illinois\* 1532. Hanover township, Illinois\* 1533. Harlem township, Illinois\* 1534. Henry County, Illinois\* 1535. Hoffman Estates village, Illinois\* 1536. Homer township, Illinois\* 1537. Jackson County, Illinois\* 1538. Jefferson County, Illinois\* 1539. Joliet City, Illinois\* 1540. Joliet township, Illinois\* 1541. Kane County, Illinois\* 1542. Kankakee County, Illinois\* 1543. Kendall County, Illinois\* 1544. Knox County, Illinois\* 1545. Lake County, Illinois\* 1546. Lake Villa township, Illinois\*

1547. LaSalle County, Illinois\* 1548. Lee County, Illinois\* 1549. Leyden township, Illinois\* 1550. Libertyville township, Illinois\* 1551. Lisle township, Illinois\* 1552. Livingston County, Illinois\* 1553. Lockport township, Illinois\* 1554. Lombard village, Illinois\* 1555. Lyons township, Illinois\* 1556. Macon County, Illinois\* 1557. Macoupin County, Illinois\* 1558. Madison County, Illinois\* 1559. Maine township, Illinois\* 1560. Marion County, Illinois\* 1561. McHenry County, Illinois\* 1562. McHenry township, Illinois\* 1563. McLean County, Illinois\* 1564. Milton township, Illinois\* 1565. Moline City, Illinois\* 1566. Monroe County, Illinois\* 1567. Moraine township, Illinois\* 1568. Morgan County, Illinois\* 1569. Mount Prospect village, Illinois\* 1570. Mundelein village, Illinois\* 1571. Naperville City, Illinois\* 1572. Naperville township, Illinois\* 1573. New Lenox township, Illinois\* 1574. New Trier township, Illinois\* 1575. Niles township, Illinois\* 1576. Normal town. Illinois\*

1577. Normal township, Illinois\* 1578. Northbrook village, Illinois\* 1579. Northfield township, Illinois\* 1580. Nunda township, Illinois\* 1581. Oak Lawn village, Illinois\* 1582. Oak Park township, Illinois\* 1583. Oak Park village, Illinois\* 1584. Ogle County, Illinois\* 1585. Orland Park village, Illinois\* 1586. Orland Park village, Illinois\* 1587. Orland township, Illinois\* 1588. Oswego township, Illinois\* 1589. Oswego village, Illinois\* 1590. Palatine township, Illinois\* 1591. Palatine village, Illinois\* 1592. Palos township, Illinois\* 1593. Park Ridge City, Illinois\* 1594. Pekin City, Illinois\* 1595. Peoria City, Illinois\* 1596. Peoria City township, Illinois\* 1597. Peoria County, Illinois\* 1598. Plainfield township, Illinois\* 1599. Plainfield village, Illinois\* 1600. Proviso township, Illinois\* 1601. Quincy City, Illinois\* 1602. Quincy township, Illinois\* 1603. Randolph County, Illinois\* 1604. Rich township, Illinois\* 1605. Rock Island City, Illinois\* 1606. Rock Island County, Illinois\*

1607. Rockford City, Illinois\* 1608. Rockford township, Illinois\* 1609. Romeoville village, Illinois\* 1610. Sangamon County, Illinois\* 1611. Schaumburg township, Illinois\* 1612. Schaumburg village, Illinois\* 1613. Shields township, Illinois\* 1614. Skokie village, Illinois\* 1615. South Moline township, Illinois\* 1616. Springfield City, Illinois\* 1617. St. Charles City, Illinois\* 1618. St. Charles township, Illinois\* 1619. St. Clair County, Illinois\* 1620. St. Clair township, Illinois\* 1621. Stephenson County, Illinois\* 1622. Stickney township, Illinois\* 1623. Streamwood village, Illinois\* 1624. Tazewell County, Illinois\* 1625. Thornton township, Illinois\* 1626. Tinley Park village, Illinois\* 1627. Tinley Park village, Illinois\* 1628. Troy township, Illinois\* 1629. Urbana City, Illinois\* 1630. Vermilion County, Illinois\* 1631. Vernon township, Illinois\* 1632. Warren township, Illinois\* 1633. Waukegan City, Illinois\* 1634. Waukegan township, Illinois\*

1635. Wayne township, Illinois\* 1636. West Deerfield township, Illinois\* 1637. Wheatland township, Illinois\* 1638. Wheaton City, Illinois\* 1639. Wheeling township, Illinois\* 1640. Wheeling village, Illinois\* 1641. Whiteside County, Illinois\* 1642. Will County, Illinois\* 1643. Williamson County, Illinois\* 1644. Winfield township, Illinois\* 1645. Winnebago County, Illinois\* 1646. Wood River township, Illinois\* 1647. Woodford County, Illinois\* 1648. Woodridge village, Illinois\* 1649. Worth township, Illinois\* 1650. York township, Illinois\* 1651. Addison township, Indiana 1652. Auburn City, Indiana 1653. Avon town, Indiana 1654. Bainbridge township, Indiana 1655. Baugo township, Indiana 1656. Bedford City, Indiana 1657. Beech Grove City, Indiana 1658. Blackford County, Indiana 1659. Bluffton City, Indiana 1660. Boon township, Indiana 1661. Brown County, Indiana 1662. Brown township, Indiana\* 1663. Brownsburg town, Indiana 1664. Carroll County, Indiana 1665. Cedar Creek township, Indiana

1666. Cedar Lake town, Indiana 1667. Center township, Indiana\* 1668. Centre township, Indiana 1669. Charlestown township, Indiana 1670. Chesterton town. Indiana 1671. Clarksville town, Indiana 1672. Clay County, Indiana 1673. Cleveland township, Indiana 1674. Columbia township, Indiana 1675. Connersville City, Indiana 1676. Connersville township, Indiana 1677. Coolspring township, Indiana 1678. Crawford County, Indiana 1679. Crawfordsville City, Indiana 1680. Danville town, Indiana 1681. Decatur County, Indiana 1682. Dyer town, Indiana 1683. East Chicago City, Indiana 1684. Eel township, Indiana 1685. Fall Creek township, Indiana\* 1686. Fayette County, Indiana 1687. Fountain County, Indiana 1688. Frankfort City, Indiana 1689. Franklin City, Indiana 1690. Franklin County, Indiana 1691. Franklin township, Indiana\* 1692. Fulton County, Indiana 1693. Georgetown township, Indiana 1694. Greencastle City, Indiana 1695. Greencastle township, Indiana 1696. Greenfield City, Indiana 1697. Greensburg City, Indiana

1698. Griffith town, Indiana 1699. Hanover township, Indiana 1700. Harris township, Indiana 1701. Harrison township, Indiana\* 1702. Henry township, Indiana 1703. Highland town, Indiana 1704. Hobart City, Indiana 1705. Honey Creek township, Indiana 1706. Huntington City, Indiana 1707. Huntington township, Indiana 1708. Jackson township, Indiana\* 1709. Jasper City, Indiana 1710. Jay County, Indiana 1711. Jefferson township, Indiana\* 1712. Jennings County, Indiana 1713. Keener township, Indiana 1714. La Porte City, Indiana 1715. Lake Station City, Indiana 1716. Lawrenceburg township, Indiana 1717. Lebanon City, Indiana 1718. Logansport City, Indiana 1719. Lost Creek township, Indiana 1720. Madison City, Indiana 1721. Madison township, Indiana\* 1722. Marion City, Indiana 1723. Marion County / Indianapolis city, Indiana\* 1724. Marion Township, Indiana\* 1725. Martin County, Indiana 1726. Martinsville City, Indiana 1727. Michigan township, Indiana 1728. Mill township, Indiana 1729. Munster town, Indiana 1730. New Castle City, Indiana

1731. New Haven City, Indiana 1732. Newton County, Indiana 1733. Noble township, Indiana 1734. Orange County, Indiana 1735. Osolo township, Indiana 1736. Owen County, Indiana 1737. Parke County, Indiana 1738. Patoka township, Indiana 1739. Perry County, Indiana 1740. Perry township, Indiana\* 1741. Peru City, Indiana 1742. Peru township, Indiana 1743. Pigeon township, Indiana\* 1744. Pike County, Indiana 1745. Pipe Creek township, Indiana 1746. Pleasant township, Indiana\* 1747. Posey County, Indiana 1748. Pulaski County, Indiana 1749. Randolph County, Indiana 1750. Richland township, Indiana\* 1751. Ripley County, Indiana 1752. Rush County, Indiana 1753. Schererville town, Indiana 1754. Scott County, Indiana 1755. Seymour City, Indiana 1756. Shawswick township, Indiana 1757. Shelbyville City, Indiana 1758. Silver Creek township, Indiana 1759. Speedway town, Indiana 1760. Spencer County, Indiana 1761. St. John town, Indiana 1762. Starke County, Indiana 1763. Sugar Creek township, Indiana 1764. Sullivan County, Indiana 1765. Switzerland County, Indiana 1766. Tipton County, Indiana 1767. Troy township, Indiana 1768. Union township, Indiana\*

1769. Van Buren township, Indiana\* 1770. Vermillion County, Indiana 1771. Vernon township, Indiana 1772. Vincennes City, Indiana 1773. Vincennes township, Indiana 1774. Warsaw City, Indiana 1775. Washington City, Indiana 1776. Washington County, Indiana 1777. Washington township, Indiana\* 1778. Wayne township, Indiana\* 1779. Wells County, Indiana 1780. Westchester township, Indiana 1781. White County, Indiana 1782. Winfield township, Indiana 1783. Yorktown town, Indiana 1784. Zionsville town, Indiana 1785. Aboite township, Indiana\* 1786. Adams County, Indiana\* 1787. Adams township, Indiana\* 1788. Allen County, Indiana\* 1789. Anderson City, Indiana\* 1790. Anderson township, Indiana\* 1791. Bartholomew County, Indiana\* 1792. Bloomington City, Indiana\* 1793. Bloomington township, Indiana\* 1794. Boone County, Indiana\* 1795. Calumet township, Indiana\* 1796. Carmel City, Indiana\* 1797. Cass County, Indiana\* 1798. Clark County, Indiana\* 1799. Clay township, Indiana\* 1800. Clinton County, Indiana\* 1801. Columbus City, Indiana\* 1802. Columbus township, Indiana\* 1803. Concord township, Indiana\* 1804. Crown Point City, Indiana\* 1805. Daviess County, Indiana\* 1806. Dearborn County, Indiana\* 1807. Decatur township, Indiana\* 1808. DeKalb County, Indiana\* 1809. Delaware County, Indiana\* 1810. Delaware township, Indiana\* 1811. Dubois County, Indiana\* 1812. Elkhart City, Indiana\* 1813. Elkhart County, Indiana\* 1814. Elkhart township, Indiana\* 1815. Evansville City, Indiana\* 1816. Fairfield township, Indiana\* 1817. Fishers City, Indiana\* 1818. Floyd County, Indiana\* 1819. Fort Wayne City, Indiana\* 1820. Gary City, Indiana\* 1821. Gibson County, Indiana\* 1822. Goshen City, Indiana\* 1823. Grant County, Indiana\* 1824. Greene County, Indiana\* 1825. Greenwood City, Indiana\* 1826. Guilford township, Indiana\* 1827. Hamilton County, Indiana\* 1828. Hammond City, Indiana\* 1829. Hancock County, Indiana\* 1830. Harrison County, Indiana\* 1831. Hendricks County, Indiana\*



1832. Henry County, Indiana\* 1833. Hobart township, Indiana\* 1834. Howard County, Indiana\* 1835. Huntington County, Indiana\* 1836. Jackson County, Indiana\* 1837. Jasper County, Indiana\* 1838. Jefferson County, Indiana\* 1839. Jeffersonville City, Indiana\* 1840. Jeffersonville township, Indiana\* 1841. Johnson County, Indiana\* 1842. Knight township, Indiana\* 1843. Knox County, Indiana\* 1844. Kokomo City, Indiana\* 1845. Kosciusko County, Indiana\* 1846. Lafayette City, Indiana\* 1847. LaGrange County, Indiana\* 1848. Lake County, Indiana\* 1849. LaPorte County, Indiana\* 1850. Lawrence City, Indiana\* 1851. Lawrence County, Indiana\* 1852. Lawrence township, Indiana\* 1853. Lincoln township, Indiana\* 1854. Madison County, Indiana\* 1855. Marshall County, Indiana\* 1856. Merrillville town, Indiana\* 1857. Miami County, Indiana\* 1858. Michigan City City, Indiana\* 1859. Mishawaka City, Indiana\* 1860. Monroe County, Indiana\*

1861. Montgomery County, Indiana\* 1862. Morgan County, Indiana\* 1863. Muncie City, Indiana\* 1864. New Albany City, Indiana\* 1865. New Albany township, Indiana\* 1866. Noble County, Indiana\* 1867. Noblesville City, Indiana\* 1868. Noblesville township, Indiana\* 1869. North township, Indiana\* 1870. Ohio township, Indiana\* 1871. Penn township, Indiana\* 1872. Pike township, Indiana\* 1873. Plainfield town, Indiana\* 1874. Portage City, Indiana\* 1875. Portage township, Indiana\* 1876. Porter County, Indiana\* 1877. Putnam County, Indiana\* 1878. Richmond City, Indiana\* 1879. Ross township, Indiana\* 1880. Shelby County, Indiana\* 1881. South Bend City, Indiana\* 1882. St. John township, Indiana\* 1883. St. Joseph County, Indiana\* 1884. St. Joseph township, Indiana\* 1885. Steuben County, Indiana\* 1886. Terre Haute City, Indiana\* 1887. Tippecanoe County, Indiana\* 1888. Valparaiso City, Indiana\* 1889. Vanderburgh County, Indiana\* 1890. Vigo County, Indiana\*

1891. Wabash County, Indiana\* 1892. Wabash township, Indiana\* 1893. Warren township, Indiana\* 1894. Warrick County, Indiana\* 1895. Wayne County, Indiana\* 1896. Wea township, Indiana\* 1897. West Lafayette City, Indiana\* 1898. Westfield City, Indiana\* 1899. White River township, Indiana\* 1900. Whitley County, Indiana\* 1901. Allamakee County, Iowa 1902. Altoona City, Iowa 1903. Appanoose County, Iowa 1904. Benton County, Iowa 1905. Boone City, Iowa 1906. Boone County, Iowa 1907. Bremer County, Iowa 1908. Buchanan County, Iowa 1909. Buena Vista County, Iowa 1910. Burlington City, Iowa 1911. Butler County, Iowa 1912. Carroll County, Iowa 1913. Cass County, Iowa 1914. Cedar County, Iowa 1915. Cherokee County, Iowa 1916. Chickasaw County, Iowa 1917. Clay County, Iowa 1918. Clayton County, Iowa 1919. Clinton City, Iowa 1920. Clive City, Iowa 1921. Coralville City, Iowa 1922. Crawford County, Iowa 1923. Delaware County, Iowa 1924. Dickinson County, Iowa 1925. Fairfield City, Iowa 1926. Fayette County, Iowa 1927. Floyd County, Iowa 1928. Fort Dodge City, Iowa 1929. Fort Madison City, Iowa 1930. Franklin County, Iowa 1931. Grimes City, Iowa 1932. Grundy County, Iowa



1933. Guthrie County, Iowa 1934. Hamilton County, Iowa 1935. Hancock County, Iowa 1936. Hardin County, Iowa 1937. Harrison County, Iowa 1938. Henry County, Iowa 1939. Indianola City, Iowa 1940. Iowa County, Iowa 1941. Jackson County, Iowa 1942. Jefferson County, Iowa 1943. Johnston City, Iowa 1944. Jones County, Iowa 1945. Keokuk City, Iowa 1946. Keokuk County, Iowa 1947. Kossuth County, Iowa 1948. Le Mars City, Iowa 1949. Louisa County, Iowa 1950. Lyon County, Iowa 1951. Madison County, Iowa 1952. Mahaska County, Iowa 1953. Marshalltown City, Iowa 1954. Mason City City, Iowa 1955. Mills County, Iowa 1956. Mitchell County, Iowa 1957. Muscatine City, Iowa 1958. Newton City, Iowa 1959. North Liberty City, Iowa 1960. Norwalk City, Iowa 1961. O'Brien County, Iowa 1962. Oskaloosa City, Iowa 1963. Ottumwa City, Iowa 1964. Page County, Iowa 1965. Pella City, Iowa 1966. Pleasant Hill City, Iowa 1967. Plymouth County, Iowa 1968. Poweshiek County, Iowa 1969. Shelby County, Iowa 1970. Spencer City, Iowa 1971. Storm Lake City, Iowa 1972. Tama County, Iowa 1973. Union County, Iowa 1974. Washington County, Iowa 1975. Waukee City, Iowa 1976. Waverly City, Iowa 1977. Winnebago County, Iowa 1978. Winneshiek County, Iowa 1979. Wright County, Iowa 1980. Ames City, Iowa\*

1981. Ankeny City, Iowa\* 1982. Bettendorf City, Iowa\* 1983. Black Hawk County, Iowa\* 1984. Cedar Falls City, Iowa\* 1985. Cedar Rapids City, Iowa\* 1986. Cerro Gordo County, Iowa\* 1987. Clinton County, Iowa\* 1988. Council Bluffs City, Iowa\* 1989. Dallas County, Iowa\* 1990. Davenport City, Iowa\* 1991. Des Moines City, Iowa\* 1992. Des Moines County, Iowa\* 1993. Dubuque City, Iowa\* 1994. Dubuque County, Iowa\* 1995. Iowa City City, Iowa\* 1996. Jasper County, Iowa\* 1997. Johnson County, Iowa\* 1998. Lee County, Iowa\* 1999. Linn County, Iowa\* 2000. Marion City, Iowa\* 2001. Marion County, Iowa\* 2002. Marshall County, Iowa\* 2003. Muscatine County, Iowa\* 2004. Polk County, Iowa\* 2005. Pottawattamie County, Iowa\* 2006. Scott County, Iowa\* 2007. Sioux City City, Iowa\* 2008. Sioux County, Iowa\* 2009. Story County, Iowa\* 2010. Urbandale City, Iowa\* 2011. Wapello County, Iowa\* 2012. Warren County, Iowa\* 2013. Waterloo City, Iowa\* 2014. Webster County, Iowa\* 2015. West Des Moines City, Iowa\* 2016. Woodbury County, Iowa\* 2017. Allen County, Kansas 2018. Andover City, Kansas 2019. Arkansas City City, Kansas 2020. Atchison City, Kansas

2021. Atchison County, Kansas 2022. Barton County, Kansas 2023. Bourbon County, Kansas 2024. Bruno township, Kansas 2025. Cherokee County, Kansas 2026. Derby City, Kansas 2027. Dickinson County, Kansas 2028. Dodge City City, Kansas 2029. El Dorado City, Kansas 2030. Ellis County, Kansas 2031. Emporia City, Kansas 2032. Fairmount township, Kansas 2033. Franklin County, Kansas 2034. Garden City City, Kansas 2035. Gardner City, Kansas 2036. Great Bend City, Kansas 2037. Hays City, Kansas 2038. Haysville City, Kansas 2039. Jackson County, Kansas 2040. Jefferson County, Kansas 2041. Junction City City, Kansas 2042. Labette County, Kansas 2043. Lansing City, Kansas 2044. Liberal City, Kansas 2045. Madison township, Kansas 2046. Marion County, Kansas 2047. McPherson City, Kansas 2048. McPherson County, Kansas 2049. Merriam City, Kansas 2050. Nemaha County, Kansas 2051. Neosho County, Kansas 2052. Newton City, Kansas 2053. Osage County, Kansas 2054. Ottawa City, Kansas 2055. Pittsburg City, Kansas 2056. Pottawatomie County, Kansas 2057. Prairie Village City, Kansas 2058. Riverside township, Kansas



2059. Rockford township, Kansas 2060. Seward County, Kansas 2061. Soldier township, Kansas 2062. Sumner County, Kansas 2063. Winfield City, Kansas 2064. Butler County, Kansas\* 2065. Cowley County, Kansas\* 2066. Crawford County, Kansas\* 2067. Douglas County, Kansas\* 2068. Finney County, Kansas\* 2069. Ford County, Kansas\* 2070. Geary County, Kansas\* 2071. Harvey County, Kansas\* 2072. Hutchinson City, Kansas\* 2073. Johnson County, Kansas\* 2074. Lawrence City, Kansas\* 2075. Leavenworth City, Kansas\* 2076. Leavenworth County, Kansas\* 2077. Leawood City, Kansas\* 2078. Lenexa City, Kansas\* 2079. Lyon County, Kansas\* 2080. Manhattan City, Kansas\* 2081. Miami County, Kansas\* 2082. Montgomery County, Kansas\* 2083. Olathe City, Kansas\* 2084. Overland Park City, Kansas\* 2085. Reno County, Kansas\* 2086. Riley County, Kansas\* 2087. Salina City, Kansas\* 2088. Saline County, Kansas\* 2089. Sedgwick County, Kansas\* 2090. Shawnee City, Kansas\* 2091. Shawnee County, Kansas\* 2092. Topeka City, Kansas\* 2093. Wichita City, Kansas\* 2094. Adair County, Kentucky 2095. Allen County, Kentucky

2096. Anderson County, Kentucky 2097. Ashland City, Kentucky 2098. Bardstown City, Kentuckv 2099. Bath County, Kentucky 2100. Bell County, Kentucky 2101. Berea City, Kentucky 2102. Bourbon County, Kentucky 2103. Breathitt County, Kentucky 2104. Breckinridge County, Kentucky 2105. Butler County, Kentucky 2106. Caldwell County, Kentucky 2107. Campbellsville City, Kentucky 2108. Carroll County, Kentuckv 2109. Carter County, Kentucky 2110. Casey County, Kentucky 2111. Clay County, Kentucky 2112. Clinton County, Kentucky 2113. Danville City, Kentucky 2114. Edmonson County, Kentuckv 2115. Erlanger City, Kentucky 2116. Estill County, Kentucky 2117. Fleming County, Kentucky 2118. Fort Thomas City, Kentucky 2119. Frankfort City, Kentucky 2120. Garrard County, Kentucky 2121. Glasgow City, Kentucky 2122. Grant County, Kentucky 2123. Grayson County, Kentucky 2124. Green County, Kentucky 2125. Harlan County, Kentucky 2126. Harrison County, Kentucky 2127. Hart County, Kentucky 2128. Henderson City, Kentucky

2129. Henry County, Kentucky 2130. Independence City, Kentucky 2131. Jackson County, Kentucky 2132. Jeffersontown City, Kentucky 2133. Johnson County, Kentucky 2134. Knott County, Kentucky 2135. Larue County, Kentucky 2136. Lawrence County, Kentucky 2137. Lawrenceburg City, Kentuckv 2138. Letcher County, Kentucky 2139. Lewis County, Kentucky 2140. Lincoln County, Kentucky 2141. Logan County, Kentucky 2142. Lyndon City, Kentucky 2143. Madisonville City, Kentucky 2144. Magoffin County, Kentucky 2145. Marion County, Kentucky 2146. Martin County, Kentucky 2147. Mason County, Kentucky 2148. McCreary County, Kentucky 2149. Meade County, Kentucky 2150. Mercer County, Kentucky 2151. Metcalfe County, Kentucky 2152. Monroe County, Kentucky 2153. Montgomery County, Kentucky 2154. Morgan County, Kentucky 2155. Mount Washington City, Kentucky 2156. Murray City, Kentucky 2157. Newport City, Kentucky

2158. Ohio County, Kentucky 2159. Owen County, Kentucky 2160. Paducah City, Kentucky 2161. Pendleton County, Kentucky 2162. Perry County, Kentucky 2163. Powell County, Kentucky 2164. Radcliff City, Kentucky 2165. Rockcastle County, Kentucky 2166. Rowan County, Kentucky 2167. Russell County, Kentucky 2168. Shelbyville City, Kentucky 2169. Shepherdsville City, Kentucky 2170. Shively City, Kentucky 2171. Simpson County, Kentucky 2172. Somerset City, Kentucky 2173. Spencer County, Kentucky 2174. St. Matthews City, Kentucky 2175. Taylor County, Kentucky 2176. Todd County, Kentucky 2177. Trigg County, Kentucky 2178. Union County, Kentucky 2179. Washington County, Kentucky 2180. Wayne County, Kentucky 2181. Webster County, Kentucky 2182. Winchester City, Kentucky 2183. Woodford County, Kentucky 2184. Barren County, Kentucky\* 2185. Boone County, Kentucky\* 2186. Bowling Green City, Kentucky\* 2187. Boyd County, Kentucky\*

2188. Boyle County, Kentucky\* 2189. Bullitt County, Kentucky\* 2190. Calloway County, Kentucky\* 2191. Campbell County, Kentucky\* 2192. Christian County, Kentucky\* 2193. Clark County, Kentucky\* 2194. Covington City, Kentucky\* 2195. Daviess County, Kentucky\* 2196. Elizabethtown City, Kentucky\* 2197. Florence City, Kentucky\* 2198. Floyd County, Kentucky\* 2199. Franklin County, Kentucky\* 2200. Georgetown City, Kentucky\* 2201. Graves County, Kentucky\* 2202. Greenup County, Kentucky\* 2203. Hardin County, Kentucky\* 2204. Henderson County, Kentucky\* 2205. Hopkins County, Kentucky\* 2206. Hopkinsville City, Kentucky\* 2207. Jessamine County, Kentucky\* 2208. Kenton County, Kentucky\* 2209. Knox County, Kentucky\* 2210. Laurel County, Kentucky\* 2211. Lexington-Fayette urban county, Kentucky\* 2212. Louisville/Jefferson County metro government, Kentucky\*

2213. Madison County, Kentucky\* 2214. Marshall County, Kentucky\* 2215. McCracken County, Kentucky\* 2216. Muhlenberg County, Kentucky\* 2217. Nelson County, Kentucky\* 2218. Nicholasville City, Kentucky\* 2219. Oldham County, Kentucky\* 2220. Owensboro City, Kentucky\* 2221. Pike County, Kentucky\* 2222. Pulaski County, Kentucky\* 2223. Richmond City, Kentucky\* 2224. Scott County, Kentucky\* 2225. Shelby County, Kentucky\* 2226. Warren County, Kentucky\* 2227. Whitley County, Kentucky\* 2228. Auburn City, Maine 2229. Augusta City, Maine 2230. Biddeford City, Maine 2231. Brunswick town, Maine 2232. Falmouth town, Maine 2233. Gorham town, Maine 2234. Kennebunk town, Maine 2235. Orono town, Maine 2236. Piscataquis County, Maine 2237. Saco City, Maine 2238. Sanford City, Maine 2239. Scarborough town, Maine 2240. South Portland City, Maine 2241. Standish town, Maine 2242. Waterville City, Maine 2243. Wells town, Maine 2244. Westbrook City, Maine 2245. Windham town, Maine 2246. York town, Maine

2247. Androscoggin County, Maine\* 2248. Aroostook County, Maine\* 2249. Bangor City, Maine\* 2250. Cumberland County, Maine\* 2251. Franklin County, Maine\* 2252. Hancock County, Maine\* 2253. Kennebec County, Maine\* 2254. Knox County, Maine\* 2255. Lewiston City, Maine\* 2256. Lincoln County, Maine\* 2257. Oxford County, Maine\* 2258. Penobscot County, Maine\* 2259. Portland City, Maine\* 2260. Sagadahoc County, Maine\* 2261. Somerset County, Maine\* 2262. Waldo County, Maine\* 2263. Washington County, Maine\* 2264. York County, Maine\* 2265. Aberdeen City, Maryland 2266. Bel Air town, Maryland 2267. Cambridge City, Maryland 2268. Cumberland City, Maryland 2269. Easton town, Maryland 2270. Elkton town, Maryland 2271. Garrett County, Maryland 2272. Greenbelt City, Maryland 2273. Havre de Grace City, Maryland 2274. Hyattsville City, Maryland 2275. Kent County, Maryland 2276. Laurel City, Maryland 2277. New Carrollton City, Maryland 2278. Somerset County, Maryland

2279. Takoma Park City, Maryland 2280. Westminster City, Maryland 2281. Allegany County, Maryland\* 2282. Annapolis City, Maryland\* 2283. Anne Arundel County, Maryland\* 2284. Baltimore City, Maryland\* 2285. Baltimore County, Maryland\* 2286. Bowie City, Maryland\* 2287. Calvert County, Maryland\* 2288. Caroline County, Maryland\* 2289. Carroll County, Maryland\* 2290. Cecil County, Maryland\* 2291. Charles County, Maryland\* 2292. College Park City, Maryland\* 2293. Dorchester County, Maryland\* 2294. Frederick City, Maryland\* 2295. Frederick County, Maryland\* 2296. Gaithersburg City, Maryland\* 2297. Hagerstown City, Maryland\* 2298. Harford County, Maryland\* 2299. Howard County, Maryland\* 2300. Montgomery County, Maryland\* 2301. Prince George's County, Maryland\* 2302. Queen Anne's County, Maryland\* 2303. Rockville City, Maryland\* 2304. Salisbury City, Maryland\*

2305. St. Mary's County, Maryland\* 2306. Talbot County, Maryland\* 2307. Washington County, Maryland\* 2308. Wicomico County, Maryland\* 2309. Worcester County, Maryland\* 2310. Abington town, Massachusetts 2311. Acton town, Massachusetts 2312. Acushnet town. Massachusetts 2313. Agawam Town City, Massachusetts 2314. Amesbury Town City, Massachusetts 2315. Ashland town. Massachusetts 2316. Athol town, Massachusetts 2317. Auburn town, Massachusetts 2318. Bedford town, Massachusetts 2319. Belchertown town, Massachusetts 2320. Bellingham town, Massachusetts 2321. Belmont town, Massachusetts 2322. Bourne town, Massachusetts 2323. Bridgewater Town City, Massachusetts 2324. Burlington town, Massachusetts 2325. Canton town, Massachusetts 2326. Carver town. Massachusetts 2327. Charlton town. Massachusetts 2328. Clinton town, Massachusetts 2329. Concord town, Massachusetts

2330. Danvers town, Massachusetts 2331. Dedham town, Massachusetts 2332. Dennis town. Massachusetts 2333. Dudley town, Massachusetts 2334. Dukes County, Massachusetts 2335. Duxbury town, Massachusetts 2336. East Bridgewater town, Massachusetts 2337. East Longmeadow town, Massachusetts 2338. Easthampton Town City, Massachusetts 2339. Easton town. Massachusetts 2340. Fairhaven town. Massachusetts 2341. Foxborough town, Massachusetts 2342. Gardner City, Massachusetts 2343. Grafton town, Massachusetts 2344. Greenfield Town City, Massachusetts 2345. Groton town, Massachusetts 2346. Hanover town. Massachusetts 2347. Hanson town. Massachusetts 2348. Harwich town, Massachusetts 2349. Hingham town, Massachusetts 2350. Holbrook town, Massachusetts 2351. Holden town. Massachusetts 2352. Holliston town. Massachusetts 2353. Hopkinton town, Massachusetts 2354. Hudson town, Massachusetts

2355. Hull town, Massachusetts 2356. Ipswich town, Massachusetts 2357. Kingston town, Massachusetts 2358. Lakeville town, Massachusetts 2359. Leicester town, Massachusetts 2360. Littleton town, Massachusetts 2361. Longmeadow town, Massachusetts 2362. Ludlow town. Massachusetts 2363. Lunenburg town, Massachusetts 2364. Lynnfield town, Massachusetts 2365. Mansfield town. Massachusetts 2366. Marblehead town, Massachusetts 2367. Marshfield town, Massachusetts 2368. Mashpee town, Massachusetts 2369. Maynard town. Massachusetts 2370. Medfield town, Massachusetts 2371. Medway town, Massachusetts 2372. Melrose City, Massachusetts 2373. Middleborough town, Massachusetts 2374. Middleton town, Massachusetts 2375. Milford town, Massachusetts 2376. Millbury town, Massachusetts 2377. Milton town. Massachusetts 2378. Nantucket Town / Nantucket County, Massachusetts 2379. Newburyport City, Massachusetts

2380. Norfolk town, Massachusetts 2381. North Adams City, Massachusetts 2382. North Attleborough town, Massachusetts 2383. North Reading town, Massachusetts 2384. Northampton City, Massachusetts 2385. Northborough town, Massachusetts 2386. Northbridge town, Massachusetts 2387. Norton town. Massachusetts 2388. Norwell town, Massachusetts 2389. Norwood town. Massachusetts 2390. Oxford town. Massachusetts 2391. Palmer Town City, Massachusetts 2392. Pembroke town, Massachusetts 2393. Pepperell town, Massachusetts 2394. Raynham town, Massachusetts 2395. Reading town, Massachusetts 2396. Rehoboth town, Massachusetts 2397. Rockland town. Massachusetts 2398. Sandwich town, Massachusetts 2399. Saugus town, Massachusetts 2400. Scituate town, Massachusetts 2401. Seekonk town. Massachusetts 2402. Sharon town. Massachusetts 2403. Somerset town, Massachusetts 2404. South Hadley town, Massachusetts

2405. Southborough town, Massachusetts 2406. Southbridge Town City, Massachusetts 2407. Spencer town, Massachusetts 2408. Stoneham town, Massachusetts 2409. Stoughton town, Massachusetts 2410. Sudbury town, Massachusetts 2411. Swampscott town, Massachusetts 2412. Swansea town. Massachusetts 2413. Tyngsborough town, Massachusetts 2414. Uxbridge town, Massachusetts 2415. Wakefield town. Massachusetts 2416. Walpole town, Massachusetts 2417. Wareham town, Massachusetts 2418. Wayland town, Massachusetts 2419. Webster town. Massachusetts 2420. Wellesley town, Massachusetts 2421. West Springfield Town City, Massachusetts 2422. Westborough town, Massachusetts 2423. Westford town, Massachusetts 2424. Weston town, Massachusetts 2425. Westport town, Massachusetts 2426. Westwood town. Massachusetts 2427. Whitman town. Massachusetts 2428. Wilbraham town, Massachusetts 2429. Wilmington town, Massachusetts

2430. Winchendon town, Massachusetts 2431. Winchester town, Massachusetts 2432. Winthrop Town City, Massachusetts 2433. Wrentham town, Massachusetts 2434. Yarmouth town, Massachusetts 2435. Amherst town, Massachusetts\* 2436. Andover town. Massachusetts\* 2437. Arlington town, Massachusetts\* 2438. Attleboro City, Massachusetts\* 2439. Barnstable County, Massachusetts\* 2440. Barnstable Town City, Massachusetts\* 2441. Beverly City, Massachusetts\* 2442. Billerica town, Massachusetts\* 2443. Boston City, Massachusetts\* 2444. Braintree Town City, Massachusetts\* 2445. Bristol County, Massachusetts\* 2446. Brockton City, Massachusetts\* 2447. Brookline town. Massachusetts\* 2448. Cambridge City, Massachusetts\* 2449. Chelmsford town, Massachusetts\* 2450. Chelsea City, Massachusetts\* 2451. Chicopee City, Massachusetts\* 2452. Dartmouth town. Massachusetts\* 2453. Dracut town, Massachusetts\* 2454. Everett City, Massachusetts\*

2455. Fall River City, Massachusetts\* 2456. Falmouth town, Massachusetts\* 2457. Fitchburg City, Massachusetts\* 2458. Framingham City, Massachusetts\* 2459. Franklin Town City, Massachusetts\* 2460. Gloucester City, Massachusetts\* 2461. Haverhill City, Massachusetts\* 2462. Holyoke City, Massachusetts\* 2463. Lawrence City, Massachusetts\* 2464. Leominster City, Massachusetts\* 2465. Lexington town, Massachusetts\* 2466. Lowell City, Massachusetts\* 2467. Lynn City, Massachusetts\* 2468. Malden City, Massachusetts\* 2469. Marlborough City, Massachusetts\* 2470. Medford City, Massachusetts\* 2471. Methuen Town City, Massachusetts\* 2472. Natick town. Massachusetts\* 2473. Needham town, Massachusetts\* 2474. New Bedford City, Massachusetts\* 2475. Newton City, Massachusetts\* 2476. Norfolk County, Massachusetts\* 2477. North Andover town. Massachusetts\* 2478. Peabody City, Massachusetts\* 2479. Pittsfield City, Massachusetts\*

2480. Plymouth County, Massachusetts\* 2481. Plymouth town, Massachusetts\* 2482. Quincy City, Massachusetts\* 2483. Randolph Town City, Massachusetts\* 2484. Revere City, Massachusetts\* 2485. Salem City, Massachusetts\* 2486. Shrewsbury town, Massachusetts\* 2487. Somerville City. Massachusetts\* 2488. Springfield City, Massachusetts\* 2489. Taunton City, Massachusetts\* 2490. Tewksbury town, Massachusetts\* 2491. Waltham City, Massachusetts\* 2492. Watertown Town City, Massachusetts\* 2493. Westfield City, Massachusetts\* 2494. Weymouth Town City, Massachusetts\* 2495. Woburn City, Massachusetts\* 2496. Worcester City, Massachusetts\* 2497. Ada township, Michigan 2498. Adrian City, Michigan 2499. Alcona County, Michigan 2500. Algoma township, Michigan 2501. Allen Park City, Michigan 2502. Allendale charter township, Michigan 2503. Alpena County, Michigan 2504. Alpine township, Michigan 2505. Antrim County, Michigan

2506. Antwerp township, Michigan 2507. Arenac County, Michigan 2508. Auburn Hills City, Michigan 2509. Bangor charter township, Michigan 2510. Bath charter township, Michigan 2511. Benton charter township, Michigan 2512. Benzie County, Michigan 2513. Berkley City, Michigan 2514. Beverly Hills village, Michigan 2515. Big Rapids City, Michigan 2516. Birmingham City, Michigan 2517. Blackman charter township, Michigan 2518. Brandon charter township, Michigan 2519. Brighton township, Michigan 2520. Burton City, Michigan 2521. Byron township, Michigan 2522. Cadillac City, Michigan 2523. Caledonia township, Michigan 2524. Cannon township, Michigan 2525. Cascade charter township, Michigan 2526. Charlevoix County, Michigan 2527. Cheboygan County, Michigan 2528. Clawson City, Michigan 2529. Coldwater City, Michigan 2530. Comstock charter township, Michigan 2531. Cooper charter township, Michigan 2532. Crawford County, Michigan

2533. Davison township, Michigan 2534. Delhi charter township, Michigan 2535. DeWitt charter township, Michigan 2536. Dickinson County, Michigan 2537. East Bay township, Michigan 2538. East Grand Rapids City, Michigan 2539. Egelston township, Michigan 2540. Emmett charter township, Michigan 2541. Escanaba City, Michigan 2542. Farmington City, Michigan 2543. Fenton charter township, Michigan 2544. Fenton City, Michigan 2545. Ferndale City, Michigan 2546. Flat Rock City, Michigan 2547. Flushing charter township, Michigan 2548. Fort Gratiot charter township, Michigan 2549. Fraser City, Michigan 2550. Frenchtown township, Michigan 2551. Fruitport charter township, Michigan 2552. Gaines charter township, Michigan 2553. Garden City City, Michigan 2554. Garfield charter township, Michigan 2555. Genesee charter township, Michigan 2556. Genoa township, Michigan 2557. Gladwin County, Michigan 2558. Gogebic County, Michigan 2559. Grand Haven charter township, Michigan



2560. Grand Haven City, Michigan 2561. Grand Rapids charter township, Michigan 2562. Grandville City, Michigan 2563. Green Oak township, Michigan 2564. Grosse Ile township, Michigan 2565. Grosse Pointe Park City, Michigan 2566. Grosse Pointe Woods City, Michigan 2567. Hamburg township, Michigan 2568. Hamtramck City, Michigan 2569. Harper Woods City, Michigan 2570. Harrison charter township, Michigan 2571. Hartland township, Michigan 2572. Hazel Park City, Michigan 2573. Highland charter township, Michigan 2574. Highland Park City, Michigan 2575. Holly township, Michigan 2576. Huron charter township, Michigan 2577. Inkster City, Michigan 2578. Ionia City, Michigan 2579. Iosco County, Michigan 2580. Iron County, Michigan 2581. Kalamazoo charter township, Michigan 2582. Kalkaska County, Michigan 2583. Lake County, Michigan 2584. Leelanau County, Michigan 2585. Lenox township, Michigan 2586. Leoni township, Michigan 2587. Lincoln charter township, Michigan

2588. Lyon charter township, Michigan 2589. Mackinac County, Michigan 2590. Madison Heights City, Michigan 2591. Manistee County, Michigan 2592. Marion township, Michigan 2593. Marquette City, Michigan 2594. Mason County, Michigan 2595. Melvindale City, Michigan 2596. Menominee County, Michigan 2597. Milford charter township, Michigan 2598. Missaukee County, Michigan 2599. Monitor charter township, Michigan 2600. Monroe charter township, Michigan 2601. Monroe City, Michigan 2602. Mount Clemens City, Michigan 2603. Mount Morris township, Michigan 2604. Mount Pleasant City, Michigan 2605. Mundy township, Michigan 2606. Muskegon charter township, Michigan 2607. Muskegon Heights City, Michigan 2608. New Baltimore City, Michigan 2609. Niles City, Michigan 2610. Niles township, Michigan 2611. Northville township, Michigan 2612. Norton Shores City, Michigan 2613. Oak Park City, Michigan 2614. Oakland charter township, Michigan

2615. Oceana County, Michigan 2616. Oceola township, Michigan 2617. Ogemaw County, Michigan 2618. Osceola County, Michigan 2619. Oshtemo charter township, Michigan 2620. Otsego County, Michigan 2621. Owosso City, Michigan 2622. Oxford charter township, Michigan 2623. Park township, Michigan 2624. Plymouth charter township, Michigan 2625. Port Huron charter township, Michigan 2626. Port Huron City, Michigan 2627. Presque Isle County, Michigan 2628. Riverview City, Michigan 2629. Rochester City, Michigan 2630. Romulus City, Michigan 2631. Roscommon County, Michigan 2632. Sault Ste. Marie City, Michigan 2633. Scio township, Michigan 2634. South Lyon City, Michigan 2635. Southfield township, Michigan 2636. Southgate City, Michigan 2637. Spring Lake township, Michigan 2638. Springfield charter township, Michigan 2639. Sturgis City, Michigan 2640. Summit township, Michigan 2641. Superior charter township, Michigan 2642. Texas charter township, Michigan

2643. Thomas township, Michigan 2644. Traverse City City, Michigan 2645. Trenton City, Michigan 2646. Tyrone township, Michigan 2647. Union charter township, Michigan 2648. Van Buren charter township, Michigan 2649. Vienna charter township, Michigan 2650. Walker City, Michigan 2651. Washington township, Michigan\* 2652. Wayne City, Michigan 2653. Wixom City, Michigan 2654. Woodhaven City, Michigan 2655. Wyandotte City, Michigan 2656. Ypsilanti City, Michigan 2657. Zeeland charter township, Michigan 2658. Allegan County, Michigan\* 2659. Ann Arbor City, Michigan\* 2660. Barry County, Michigan\* 2661. Battle Creek City, Michigan\* 2662. Bay City City, Michigan\* 2663. Bay County, Michigan\* 2664. Bedford township, Michigan\* 2665. Berrien County, Michigan\* 2666. Bloomfield charter township, Michigan\* 2667. Branch County, Michigan\* 2668. Brownstown charter township, Michigan\* 2669. Calhoun County, Michigan\* 2670. Canton charter township, Michigan\* 2671. Cass County, Michigan\*

2672. Chesterfield township, Michigan\* 2673. Chippewa County, Michigan\* 2674. Clare County, Michigan\* 2675. Clinton charter township, Michigan\* 2676. Clinton County, Michigan\* 2677. Commerce charter township, Michigan\* 2678. Dearborn City, Michigan\* 2679. Dearborn Heights City, Michigan\* 2680. Delta charter township, Michigan\* 2681. Delta County, Michigan\* 2682. Detroit City, Michigan\* 2683. East Lansing City, Michigan\* 2684. Eastpointe City, Michigan\* 2685. Eaton County, Michigan\* 2686. Emmet County, Michigan\* 2687. Farmington Hills City, Michigan\* 2688. Flint charter township, Michigan\* 2689. Flint City, Michigan\* 2690. Genesee County, Michigan\* 2691. Georgetown charter township, Michigan\* 2692. Grand Blanc charter township, Michigan\* 2693. Grand Rapids City, Michigan\* 2694. Grand Traverse County, Michigan\* 2695. Gratiot County, Michigan\* 2696. Hillsdale County, Michigan\* 2697. Holland charter township, Michigan\* 2698. Holland City, Michigan\* 2699. Houghton County, Michigan\* 2700. Huron County, Michigan\* 2701. Independence charter township, Michigan\* 2702. Ingham County, Michigan\* 2703. Ionia County, Michigan\* 2704. Isabella County, Michigan\* 2705. Jackson City, Michigan\* 2706. Jackson County, Michigan\* 2707. Kalamazoo City, Michigan\* 2708. Kalamazoo County, Michigan\* 2709. Kent County, Michigan\* 2710. Kentwood City, Michigan\* 2711. Lansing City, Michigan\* 2712. Lapeer County, Michigan\* 2713. Lenawee County, Michigan\* 2714. Lincoln Park City, Michigan\* 2715. Livingston County, Michigan\* 2716. Livonia City, Michigan\* 2717. Macomb County, Michigan\* 2718. Macomb township, Michigan\* 2719. Marquette County, Michigan\* 2720. Mecosta County, Michigan\* 2721. Meridian charter township, Michigan\* 2722. Midland City, Michigan\* 2723. Midland County, Michigan\* 2724. Monroe County, Michigan\* 2725. Montcalm County, Michigan\* 2726. Muskegon City, Michigan\*

2727. Muskegon County, Michigan\* 2728. Newaygo County, Michigan\* 2729. Novi City, Michigan\* 2730. Oakland County, Michigan\* 2731. Orion charter township, Michigan\* 2732. Ottawa County, Michigan\* 2733. Pittsfield charter township, Michigan\* 2734. Plainfield charter township, Michigan\* 2735. Pontiac City, Michigan\* 2736. Portage City, Michigan\* 2737. Redford charter township, Michigan\* 2738. Rochester Hills City, Michigan\* 2739. Roseville City, Michigan\* 2740. Royal Oak City, Michigan\* 2741. Saginaw charter township, Michigan\* 2742. Saginaw City, Michigan\* 2743. Saginaw County, Michigan\* 2744. Sanilac County, Michigan\* 2745. Shelby charter township, Michigan\* 2746. Shiawassee County, Michigan\* 2747. Southfield City, Michigan\* 2748. St. Clair County, Michigan\* 2749. St. Clair Shores City, Michigan\* 2750. St. Joseph County, Michigan\* 2751. Sterling Heights City, Michigan\* 2752. Taylor City, Michigan\* 2753. Troy City, Michigan\* 2754. Tuscola County, Michigan\*

2755. Van Buren County, Michigan\* 2756. Warren City, Michigan\* 2757. Washtenaw County, Michigan\* 2758. Waterford charter township, Michigan\* 2759. Wayne County, Michigan\* 2760. West Bloomfield charter township, Michigan\* 2761. Westland City, Michigan\* 2762. Wexford County, Michigan\* 2763. White Lake charter township, Michigan\* 2764. Wyoming City, Michigan\* 2765. Ypsilanti charter township, Michigan\* 2766. Aitkin County, Minnesota 2767. Albert Lea City, Minnesota 2768. Alexandria City, Minnesota 2769. Anoka City, Minnesota 2770. Arden Hills City, Minnesota 2771. Austin City, Minnesota 2772. Bemidji City, Minnesota 2773. Big Lake City, Minnesota 2774. Brainerd City, Minnesota 2775. Brown County, Minnesota 2776. Buffalo City, Minnesota 2777. Cass County, Minnesota 2778. Champlin City, Minnesota 2779. Chanhassen City, Minnesota 2780. Chaska City, Minnesota 2781. Chippewa County, Minnesota 2782. Cloquet City, Minnesota 2783. Columbia Heights City, Minnesota

2784. Cottonwood County, Minnesota 2785. Crystal City, Minnesota 2786. Dodge County, Minnesota 2787. East Bethel City, Minnesota 2788. Elk River City, Minnesota 2789. Fairmont City, Minnesota 2790. Faribault City, Minnesota 2791. Faribault County, Minnesota 2792. Farmington City, Minnesota 2793. Fergus Falls City, Minnesota 2794. Fillmore County, Minnesota 2795. Forest Lake City, Minnesota 2796. Fridley City, Minnesota 2797. Golden Valley City, Minnesota 2798. Grand Rapids City, Minnesota 2799. Ham Lake City, Minnesota 2800. Hastings City, Minnesota 2801. Hibbing City, Minnesota 2802. Hopkins City, Minnesota 2803. Houston County, Minnesota 2804. Hubbard County, Minnesota 2805. Hugo City, Minnesota 2806. Hutchinson City, Minnesota 2807. Kanabec County, Minnesota 2808. Koochiching County, Minnesota 2809. Lake County, Minnesota 2810. Le Sueur County, Minnesota 2811. Lino Lakes City, Minnesota

2812. Little Canada City, Minnesota 2813. Lyon County, Minnesota 2814. Marshall City, Minnesota 2815. Martin County, Minnesota 2816. Meeker County, Minnesota 2817. Mendota Heights City, Minnesota 2818. Mille Lacs County, Minnesota 2819. Monticello City, Minnesota 2820. Mounds View City, Minnesota 2821. New Brighton City, Minnesota 2822. New Hope City, Minnesota 2823. New Ulm City, Minnesota 2824. Nobles County, Minnesota 2825. North Branch City, Minnesota 2826. North Mankato City, Minnesota 2827. North St. Paul City, Minnesota 2828. Northfield City, Minnesota 2829. Oakdale City, Minnesota 2830. Otsego City, Minnesota 2831. Owatonna City, Minnesota 2832. Pennington County, Minnesota 2833. Pine County, Minnesota 2834. Pope County, Minnesota 2835. Prior Lake City, Minnesota 2836. Ramsey City, Minnesota 2837. Red Wing City, Minnesota 2838. Redwood County, Minnesota 2839. Renville County, Minnesota

2840. Robbinsdale City, Minnesota 2841. Rogers City, Minnesota 2842. Roseau County, Minnesota 2843. Rosemount City, Minnesota 2844. Sartell City, Minnesota 2845. Sauk Rapids City, Minnesota 2846. Shoreview City, Minnesota 2847. Sibley County, Minnesota 2848. South St. Paul City, Minnesota 2849. St. Michael City, Minnesota 2850. St. Peter City, Minnesota 2851. Stillwater City, Minnesota 2852. Todd County, Minnesota 2853. Vadnais Heights City, Minnesota 2854. Victoria City, Minnesota 2855. Wabasha County, Minnesota 2856. Waconia City, Minnesota 2857. Wadena County, Minnesota 2858. Waseca County, Minnesota 2859. Watonwan County, Minnesota 2860. West St. Paul City, Minnesota 2861. White Bear Lake City, Minnesota 2862. White Bear township, Minnesota 2863. Willmar City, Minnesota 2864. Winona City, Minnesota 2865. Worthington City, Minnesota 2866. Andover City, Minnesota\* 2867. Anoka County, Minnesota\* 2868. Apple Valley City, Minnesota\*

2869. Becker County, Minnesota\* 2870. Beltrami County, Minnesota\* 2871. Benton County, Minnesota\* 2872. Blaine City, Minnesota\* 2873. Bloomington City, Minnesota\* 2874. Blue Earth County, Minnesota\* 2875. Brooklyn Center City, Minnesota\* 2876. Brooklyn Park City, Minnesota\* 2877. Burnsville City, Minnesota\* 2878. Carlton County, Minnesota\* 2879. Carver County, Minnesota\* 2880. Chisago County, Minnesota\* 2881. Clay County, Minnesota\* 2882. Coon Rapids City, Minnesota\* 2883. Cottage Grove City, Minnesota\* 2884. Crow Wing County, Minnesota\* 2885. Dakota County, Minnesota\* 2886. Douglas County, Minnesota\* 2887. Duluth City, Minnesota\* 2888. Eagan City, Minnesota\* 2889. Eden Prairie City, Minnesota\* 2890. Edina City, Minnesota\* 2891. Freeborn County, Minnesota\* 2892. Goodhue County, Minnesota\* 2893. Hennepin County, Minnesota\* 2894. Inver Grove Heights City, Minnesota\* 2895. Isanti County, Minnesota\*

2896. Itasca County, Minnesota\* 2897. Kandiyohi County, Minnesota\* 2898. Lakeville City, Minnesota\* 2899. Mankato City, Minnesota\* 2900. Maple Grove City, Minnesota\* 2901. Maplewood City, Minnesota\* 2902. McLeod County, Minnesota\* 2903. Minneapolis City, Minnesota\* 2904. Minnetonka City, Minnesota\* 2905. Moorhead City, Minnesota\* 2906. Morrison County, Minnesota\* 2907. Mower County, Minnesota\* 2908. Nicollet County, Minnesota\* 2909. Olmsted County, Minnesota\* 2910. Otter Tail County, Minnesota\* 2911. Plymouth City, Minnesota\* 2912. Polk County, Minnesota\* 2913. Ramsey County, Minnesota\* 2914. Rice County, Minnesota\* 2915. Richfield City, Minnesota\* 2916. Rochester City, Minnesota\* 2917. Roseville City, Minnesota\* 2918. Savage City, Minnesota\* 2919. Scott County, Minnesota\* 2920. Shakopee City, Minnesota\* 2921. Sherburne County, Minnesota\*

2922. St. Cloud City, Minnesota\* 2923. St. Louis County, Minnesota\* 2924. St. Louis Park City, Minnesota\* 2925. St. Paul City, Minnesota\* 2926. Stearns County, Minnesota\* 2927. Steele County, Minnesota\* 2928. Washington County, Minnesota\* 2929. Winona County, Minnesota\* 2930. Woodbury City, Minnesota\* 2931. Wright County, Minnesota\* 2932. Amite County, Mississippi 2933. Attala County, Mississippi 2934. Bay St. Louis City, Mississippi 2935. Brandon City, Mississippi 2936. Brookhaven City, Mississippi 2937. Byram City, Mississippi 2938. Calhoun County, Mississippi 2939. Canton City, Mississippi 2940. Chickasaw County, Mississippi 2941. Clarke County, Mississippi 2942. Clarksdale City, Mississippi 2943. Clay County, Mississippi 2944. Cleveland City, Mississippi 2945. Clinton City, Mississippi 2946. Coahoma County, Mississippi 2947. Columbus City, Mississippi 2948. Copiah County, Mississippi

2949. Corinth City, Mississippi 2950. Covington County, Mississippi 2951. D'Iberville City, Mississippi 2952. Gautier City, Mississippi 2953. George County, Mississippi 2954. Greene County, Mississippi 2955. Greenville City, Mississippi 2956. Greenwood City, Mississippi 2957. Grenada City, Mississippi 2958. Grenada County, Mississippi 2959. Hernando City, Mississippi 2960. Holmes County, Mississippi 2961. Horn Lake City, Mississippi 2962. Itawamba County, Mississippi 2963. Jasper County, Mississippi 2964. Jefferson Davis County, Mississippi 2965. Laurel City, Mississippi 2966. Lawrence County, Mississippi 2967. Leake County, Mississippi 2968. Leflore County, Mississippi 2969. Long Beach City, Mississippi 2970. Madison City, Mississippi 2971. Marion County, Mississippi 2972. McComb City, Mississippi 2973. Moss Point City, Mississippi 2974. Natchez City, Mississippi 2975. Neshoba County, Mississippi

2976. Newton County, Mississippi 2977. Noxubee County, Mississippi 2978. Ocean Springs City, Mississippi 2979. Oxford City, Mississippi 2980. Pascagoula City, Mississippi 2981. Pearl City, Mississippi 2982. Perry County, Mississippi 2983. Petal City, Mississippi 2984. Picayune City, Mississippi 2985. Prentiss County, Mississippi 2986. Ridgeland City, Mississippi 2987. Scott County, Mississippi 2988. Simpson County, Mississippi 2989. Smith County, Mississippi 2990. Starkville City, Mississippi 2991. Stone County, Mississippi 2992. Sunflower County, Mississippi 2993. Tallahatchie County, Mississippi 2994. Tate County, Mississippi 2995. Tippah County, Mississippi 2996. Tishomingo County, Mississippi 2997. Union County, Mississippi 2998. Vicksburg City, Mississippi 2999. Walthall County, Mississippi 3000. Wayne County, Mississippi 3001. West Point City, Mississippi 3002. Winston County, Mississippi

3003. Yalobusha County, Mississippi 3004. Yazoo City City, Mississippi 3005. Yazoo County, Mississippi 3006. Adams County, Mississippi\* 3007. Alcorn County, Mississippi\* 3008. Biloxi City, Mississippi\* 3009. Bolivar County, Mississippi\* 3010. DeSoto County, Mississippi\* 3011. Forrest County, Mississippi\* 3012. Gulfport City, Mississippi\* 3013. Hancock County, Mississippi\* 3014. Harrison County, Mississippi\* 3015. Hattiesburg City, Mississippi\* 3016. Hinds County, Mississippi\* 3017. Jackson City, Mississippi\* 3018. Jackson County, Mississippi\* 3019. Jones County, Mississippi\* 3020. Lafayette County, Mississippi\* 3021. Lamar County, Mississippi\* 3022. Lauderdale County, Mississippi\* 3023. Lee County, Mississippi\* 3024. Lincoln County, Mississippi\* 3025. Lowndes County, Mississippi\* 3026. Madison County, Mississippi\* 3027. Marshall County, Mississippi\* 3028. Meridian City, Mississippi\*

3029. Monroe County, Mississippi\* 3030. Oktibbeha County, Mississippi\* 3031. Olive Branch City, Mississippi\* 3032. Panola County, Mississippi\* 3033. Pearl River County, Mississippi\* 3034. Pike County, Mississippi\* 3035. Pontotoc County, Mississippi\* 3036. Rankin County, Mississippi\* 3037. Southaven City, Mississippi\* 3038. Tupelo City, Mississippi\* 3039. Warren County, Mississippi\* 3040. Washington County, Mississippi\* 3041. Adair County, Missouri 3042. Andrew County, Missouri 3043. Arnold City, Missouri 3044. Audrain County, Missouri 3045. Barton County, Missouri 3046. Bates County, Missouri 3047. Bellefontaine Neighbors City, Missouri 3048. Belton City, Missouri 3049. Benton County, Missouri 3050. Bolivar City, Missouri 3051. Bollinger County, Missouri 3052. Branson City, Missouri 3053. Bridgeton City, Missouri 3054. Carthage City, Missouri 3055. Cedar County, Missouri 3056. Clayton City, Missouri 3057. Clinton County, Missouri 3058. Cooper County, Missouri 3059. Crawford County, Missouri

3060. Crestwood City, Missouri 3061. Creve Coeur City, Missouri 3062. Dallas County, Missouri 3063. Dardenne Prairie City, Missouri 3064. DeKalb County, Missouri 3065. Dent County, Missouri 3066. Douglas County, Missouri 3067. Dunklin County, Missouri 3068. Eureka City, Missouri 3069. Excelsior Springs City, Missouri 3070. Farmington City, Missouri 3071. Ferguson City, Missouri 3072. Festus City, Missouri 3073. Fulton City, Missouri 3074. Gasconade County, Missouri 3075. Gladstone City, Missouri 3076. Grain Valley City, Missouri 3077. Grandview City, Missouri 3078. Hannibal City, Missouri 3079. Harrisonville City, Missouri 3080. Hazelwood City, Missouri 3081. Henry County, Missouri 3082. Howard County, Missouri 3083. Independence township, Missouri 3084. Iron County, Missouri 3085. Jackson City, Missouri 3086. Jennings City, Missouri 3087. Kearney City, Missouri 3088. Kennett City, Missouri 3089. Kirksville City, Missouri 3090. Kirkwood City, Missouri 3091. Lake St. Louis City, Missouri 3092. Lebanon City, Missouri 3093. Liberty township, Missouri

3094. Linn County, Missouri 3095. Livingston County, Missouri 3096. Macon County, Missouri 3097. Madison County, Missouri 3098. Manchester City, Missouri 3099. Marion County, Missouri 3100. Marshall City, Missouri 3101. Maryland Heights City, Missouri 3102. Maryville City, Missouri 3103. McDonald County, Missouri 3104. Mexico City, Missouri 3105. Miller County, Missouri 3106. Mississippi County, Missouri 3107. Moberly City, Missouri 3108. Moniteau County, Missouri 3109. Montgomery County, Missouri 3110. Morgan County, Missouri 3111. Neosho City, Missouri 3112. New Madrid County, Missouri 3113. Nixa City, Missouri 3114. Nodaway County, Missouri 3115. Oregon County, Missouri 3116. Osage County, Missouri 3117. Overland City, Missouri 3118. Ozark City, Missouri 3119. Pemiscot County, Missouri 3120. Perry County, Missouri 3121. Pike County, Missouri 3122. Polk township, Missouri 3123. Poplar Bluff City, Missouri 3124. Ralls County, Missouri 3125. Randolph County, Missouri 3126. Ray County, Missouri 3127. Raymore City, Missouri

3128. Raytown City, Missouri

3129. Republic City, Missouri 3130. Ripley County, Missouri 3131. Rolla City, Missouri 3132. Saline County, Missouri 3133. Sedalia City, Missouri 3134. Sikeston City, Missouri 3135. Smithville City, Missouri 3136. St. Ann City, Missouri 3137. Ste. Genevieve County, Missouri 3138. Stoddard County, Missouri 3139. Texas County, Missouri 3140. Town and Country City, Missouri 3141. Troy City, Missouri 3142. Union City, Missouri 3143. Vernon County, Missouri 3144. Warrensburg City, Missouri 3145. Washington City, Missouri 3146. Washington County, Missouri 3147. Wayne County, Missouri 3148. Webb City City, Missouri 3149. Webster Groves City, Missouri 3150. West Plains City, Missouri 3151. Wright County, Missouri 3152. Ballwin City, Missouri\* 3153. Barry County, Missouri\* 3154. Blue Springs City, Missouri\* 3155. Boone County, Missouri\* 3156. Buchanan County, Missouri\* 3157. Butler County, Missouri\* 3158. Callaway County, Missouri\* 3159. Camden County, Missouri\* 3160. Cape Girardeau City,



Missouri\*

3161. Cape Girardeau County, Missouri\* 3162. Cass County, Missouri\* 3163. Chesterfield City, Missouri\* 3164. Christian County, Missouri\* 3165. Clay County, Missouri\* 3166. Cole County, Missouri\* 3167. Columbia City, Missouri\* 3168. Florissant City, Missouri\* 3169. Franklin County, Missouri\* 3170. Greene County, Missouri\* 3171. Howell County, Missouri\* 3172. Independence City, Missouri\* 3173. Jackson County, Missouri\* 3174. Jasper County, Missouri\* 3175. Jefferson City City, Missouri\* 3176. Jefferson County, Missouri\* 3177. Johnson County, Missouri\* 3178. Joplin City, Missouri\* 3179. Kansas City City, Missouri\* 3180. Laclede County, Missouri\* 3181. Lafayette County, Missouri\* 3182. Lawrence County, Missouri\* 3183. Lee's Summit City, Missouri\* 3184. Liberty City, Missouri\* 3185. Lincoln County, Missouri\* 3186. Newton County, Missouri\* 3187. O'Fallon City, Missouri\* 3188. Pettis County, Missouri\* 3189. Phelps County, Missouri\*

3190. Platte County, Missouri\* 3191. Polk County, Missouri\* 3192. Pulaski County, Missouri\* 3193. Scott County, Missouri\* 3194. Springfield City, Missouri\* 3195. St. Charles City, Missouri\* 3196. St. Charles County, Missouri\* 3197. St. Francois County, Missouri\* 3198. St. Joseph City, Missouri\* 3199. St. Louis City, Missouri\* 3200. St. Louis County, Missouri\* 3201. St. Peters City, Missouri\* 3202. Stone County, Missouri\* 3203. Taney County, Missouri\* 3204. University City City, Missouri\* 3205. Warren County, Missouri\* 3206. Webster County, Missouri\* 3207. Wentzville City, Missouri\* 3208. Wildwood City, Missouri\* 3209. Big Horn County, Montana 3210. Carbon County, Montana 3211. Custer County, Montana 3212. Fergus County, Montana 3213. Glacier County, Montana 3214. Hill County, Montana 3215. Jefferson County, Montana 3216. Kalispell City, Montana 3217. Lincoln County, Montana 3218. Park County, Montana 3219. Richland County, Montana

EXHIBIT A

3220. Roosevelt County,

3221. Sanders County,

3223. Bozeman City,

3224. Butte-Silver Bow,

3225. Cascade County,

3226. Flathead County,

3227. Gallatin County,

3228. Great Falls City, Montana\*

3229. Helena City, Montana\*

3230. Lake County, Montana\*

3231. Lewis and Clark County,

Montana\*

Nebraska

Nebraska

Nebraska

Nebraska

Nebraska

3239. Colfax County,

3240. Columbus City,

3242. Dakota County,

3243. Dawson County,

3249. Lexington City,

Nebraska

3232. Missoula City,

3233. Missoula County,

3234. Ravalli County,

3235. Yellowstone County,

3237. Box Butte County,

3236. Beatrice City, Nebraska

3238. Cass County, Nebraska

3241. Custer County, Nebraska

3244. Fremont City, Nebraska

3245. Gage County, Nebraska 3246. Hastings City, Nebraska

3247. Holt County, Nebraska

3248. La Vista City, Nebraska

3250. Norfolk City, Nebraska

3222. Billings City, Montana\*

Montana

Montana

3251. North Platte City, Nebraska 3252. Otoe County, Nebraska 3253. Papillion City, Nebraska 3254. Red Willow County, Nebraska 3255. Saline County, Nebraska 3256. Saunders County, Nebraska 3257. Scottsbluff City, Nebraska 3258. Seward County, Nebraska 3259. South Sioux City City, Nebraska 3260. Washington County, Nebraska 3261. York County, Nebraska 3262. Adams County, Nebraska\* 3263. Bellevue City, Nebraska\* 3264. Buffalo County, Nebraska\* 3265. Dodge County, Nebraska\* 3266. Douglas County, Nebraska\* 3267. Grand Island City, Nebraska\* 3268. Hall County, Nebraska\* 3269. Kearney City, Nebraska\* 3270. Lancaster County, Nebraska\* 3271. Lincoln City, Nebraska\* 3272. Lincoln County, Nebraska\* 3273. Madison County, Nebraska\* 3274. Omaha City, Nebraska\* 3275. Platte County, Nebraska\* 3276. Sarpy County, Nebraska\* 3277. Scotts Bluff County, Nebraska\* 3278. Boulder City City, Nevada 3279. Churchill County, Nevada

3280. Elko City, Nevada 3281. Fernley City, Nevada 3282. Humboldt County, Nevada 3283. Mesquite City, Nevada 3284. Carson City, Nevada\* 3285. Clark County, Nevada\* 3286. Douglas County, Nevada\* 3287. Elko County, Nevada\* 3288. Henderson City, Nevada\* 3289. Las Vegas City, Nevada\* 3290. Lyon County, Nevada\* 3291. North Las Vegas City, Nevada\* 3292. Nye County, Nevada\* 3293. Reno City, Nevada\* 3294. Sparks City, Nevada\* 3295. Washoe County, Nevada\* 3296. Amherst town, New Hampshire 3297. Bedford town, New Hampshire 3298. Berlin City, New Hampshire 3299. Claremont City, New Hampshire 3300. Conway town, New Hampshire 3301. Durham town, New Hampshire 3302. Exeter town, New Hampshire 3303. Goffstown town, New Hampshire 3304. Hampton town, New Hampshire 3305. Hanover town, New Hampshire 3306. Hooksett town, New Hampshire 3307. Hudson town, New Hampshire 3308. Keene City, New Hampshire 3309. Laconia City, New Hampshire

3310. Lebanon City, New Hampshire 3311. Londonderry town, New Hampshire 3312. Merrimack town, New Hampshire 3313. Milford town, New Hampshire 3314. Pelham town, New Hampshire 3315. Portsmouth City, New Hampshire 3316. Raymond town, New Hampshire 3317. Salem town, New Hampshire 3318. Somersworth City, New Hampshire 3319. Windham town, New Hampshire 3320. Belknap County, New Hampshire\* 3321. Carroll County, New Hampshire\* 3322. Cheshire County, New Hampshire\* 3323. Concord City, New Hampshire\* 3324. Coos County, New Hampshire\* 3325. Derry town, New Hampshire\* 3326. Dover City, New Hampshire\* 3327. Grafton County, New Hampshire\* 3328. Hillsborough County, New Hampshire\* 3329. Manchester City, New Hampshire\* 3330. Merrimack County, New Hampshire\* 3331. Nashua City, New Hampshire\* 3332. Rochester City, New Hampshire\* 3333. Rockingham County, New Hampshire\* 3334. Strafford County, New Hampshire\*

3335. Sullivan County, New Hampshire\* 3336. Aberdeen township, New Jersey 3337. Asbury Park City, New Jersey 3338. Barnegat township, New Jersey 3339. Beachwood borough, New Jersey 3340. Bellmawr borough, New Jersey 3341. Bergenfield borough, New Jersey 3342. Berkeley Heights township, New Jersey 3343. Bernards township, New Jersey 3344. Bordentown township, New Jersey 3345. Bound Brook borough, New Jersey 3346. Branchburg township, New Jersey 3347. Bridgeton City, New Jersey 3348. Burlington township, New Jersey 3349. Carteret borough, New Jersey 3350. Cedar Grove township, New Jersey 3351. Chatham township, New Jersey 3352. Cinnaminson township, New Jersey 3353. Clark township, New Jersey 3354. Cliffside Park borough, New Jersey 3355. Clinton township, New Jersey 3356. Collingswood borough, New Jersey 3357. Cranford township, New Jersey 3358. Delran township, New Jersey 3359. Denville township, New Jersey 3360. Dover town, New Jersey

3361. Dumont borough, New Jersey 3362. East Greenwich township, New Jersey 3363. East Hanover township, New Jersey 3364. East Windsor township, New Jersey 3365. Eatontown borough, New Jersey 3366. Edgewater borough, New Jersey 3367. Elmwood Park borough, New Jersey 3368. Englewood City, New Jersey 3369. Fairview borough, New Jersey 3370. Florence township, New Jersey 3371. Florham Park borough, New Jersey 3372. Franklin Lakes borough, New Jersey 3373. Franklin township, New Jersev\* 3374. Freehold borough, New Jersey 3375. Glassboro borough, New Jersey 3376. Glen Rock borough, New Jersey 3377. Gloucester City City, New Jersey 3378. Guttenberg town, New Jersey 3379. Haddon township, New Jersey 3380. Haddonfield borough, New Jersey 3381. Hammonton town, New Jersey 3382. Hanover township, New Jersey 3383. Harrison town, New Jersey 3384. Harrison township, New Jersey 3385. Hasbrouck Heights borough, New Jersey

Jersey 3388. Highland Park borough, New Jersey 3389. Hillsdale borough, New Jersey 3390. Hillside township, New Jersey 3391. Holmdel township, New Jersey 3392. Hopatcong borough, New Jersev 3393. Hopewell township, New Jersey 3394. Jefferson township, New Jersey 3395. Lacey township, New Jersey 3396. Lincoln Park borough, New Jersey 3397. Lindenwold borough, New Jersey 3398. Little Egg Harbor township, New Jersey 3399. Little Falls township, New Jersey 3400. Little Ferry borough, New Jersey 3401. Lodi borough, New Jersey 3402. Lower township, New Jersey 3403. Lumberton township, New Jersey 3404. Lyndhurst township, New Jersey 3405. Madison borough, New Jersey 3406. Mahwah township, New Jersey 3407. Mantua township, New Jersey 3408. Manville borough, New Jersey 3409. Maple Shade township, New Jersey 3410. Maplewood township,

3386. Hawthorne borough,

3387. Hazlet township, New

New Jersey



New Jersey

3411. Medford township, New Jersey 3412. Metuchen borough, New Jersey 3413. Middle township, New Jersey 3414. Middlesex borough, New Jersey 3415. Millburn township, New Jersey 3416. Millstone township, New Jersey 3417. Millville City, New Jersey 3418. Montgomery township, New Jersey 3419. Montville township, New Jersey 3420. Moorestown township, New Jersey 3421. Morris township, New Jersey 3422. Morristown town, New Jersey 3423. Mount Olive township, New Jersey 3424. Neptune township, New Jersey 3425. New Milford borough, New Jersey 3426. New Providence borough, New Jersey 3427. North Arlington borough, New Jersey 3428. North Plainfield borough, New Jersey 3429. Nutley township, New Jersey 3430. Oakland borough, New Jersey 3431. Ocean City City, New Jersey 3432. Ocean township, New Jersey\* 3433. Palisades Park borough, New Jersey 3434. Paramus borough, New Jersey 3435. Pemberton township, New Jersey

3436. Pennsville township, New Jersey 3437. Pequannock township, New Jersey 3438. Phillipsburg town, New Jersey 3439. Pine Hill borough, New Jersey 3440. Plainsboro township, New Jersey 3441. Pleasantville City, New Jersey 3442. Point Pleasant borough, New Jersey 3443. Pompton Lakes borough, New Jersey 3444. Rahway City, New Jersey 3445. Ramsey borough, New Jersey 3446. Randolph township, New Jersey 3447. Raritan township, New Jersey 3448. Readington township, New Jersey 3449. Red Bank borough, New Jersey 3450. Ridgefield borough, New Jersey 3451. Ridgefield Park village, New Jersey 3452. Ridgewood village, New Jersey 3453. Ringwood borough, New Jersey 3454. River Edge borough, New Jersey 3455. Robbinsville township, New Jersey 3456. Rockaway township, New Jersey 3457. Roselle borough, New Jersey 3458. Roselle Park borough, New Jersey 3459. Roxbury township, New Jersey 3460. Rutherford borough, New Jersey

3461. Saddle Brook township, New Jersey 3462. Scotch Plains township, New Jersey 3463. Secaucus town, New Jersey 3464. Somers Point City, New Jersey 3465. Somerville borough, New Jersey 3466. South Orange Village township, New Jersey 3467. South Plainfield borough, New Jersey 3468. South River borough, New Jersey 3469. Southampton township, New Jersey 3470. Sparta township, New Jersey 3471. Springfield township, New Jersey 3472. Stafford township, New Jersey 3473. Summit City, New Jersey 3474. Tenafly borough, New Jersey 3475. Tinton Falls borough, New Jersey 3476. Totowa borough, New Jersey 3477. Upper township, New Jersey 3478. Vernon township, New Jersey 3479. Verona township, New Jersey 3480. Voorhees township, New Jersey 3481. Waldwick borough, New Jersey 3482. Wall township, New Jersey 3483. Wallington borough, New Jersey 3484. Wanaque borough, New Jersey 3485. Wantage township, New Jersey

3486. Warren township, New Jersey 3487. Waterford township, New Jersey 3488. Weehawken township, New Jersey 3489. West Caldwell township, New Jersey 3490. West Deptford township, New Jersey 3491. West Milford township, New Jersey 3492. West Windsor township, New Jersey 3493. Westfield town, New Jersey 3494. Westwood borough, New Jersey 3495. Woodland Park borough, New Jersey 3496. Woolwich township, New Jersey 3497. Wyckoff township, New Jersey 3498. Atlantic City City, New Jersey\* 3499. Atlantic County, New Jersey\* 3500. Bayonne City, New Jersey\* 3501. Belleville township, New Jersey\* 3502. Bergen County, New Jersey\* 3503. Berkeley township, New Jersey\* 3504. Bloomfield township, New Jersey\* 3505. Brick township, New Jersey\* 3506. Bridgewater township, New Jersey\* 3507. Burlington County, New Jersey\* 3508. Camden City, New Jersey\* 3509. Camden County, New Jersev\* 3510. Cape May County, New Jersey\*

3511. Cherry Hill township, New Jersey\* 3512. City of Orange township, New Jersey\* 3513. Clifton City, New Jersey\* 3514. Cumberland County, New Jersey\* 3515. Deptford township, New Jersey\* 3516. East Brunswick township, New Jersey\* 3517. East Orange City, New Jersey\* 3518. Edison township, New Jersey\* 3519. Egg Harbor township, New Jersey\* 3520. Elizabeth City, New Jersey\* 3521. Essex County, New Jersey\* 3522. Evesham township, New Jersev\* 3523. Ewing township, New Jersev\* 3524. Fair Lawn borough, New Jersey\* 3525. Fort Lee borough, New Jersey\* 3526. Freehold township, New Jersev\* 3527. Galloway township, New Jersey\* 3528. Garfield City, New Jersey\* 3529. Gloucester County, New Jersev\* 3530. Gloucester township, New Jersey\* 3531. Hackensack City, New Jersev\* 3532. Hamilton township, New Jersey\* 3533. Hillsborough township, New Jersey\* 3534. Hoboken City, New Jersev\* 3535. Howell township, New Jersey\*

3536. Hudson County, New Jersev\* 3537. Hunterdon County, New Jersey\* 3538. Irvington township, New Jersey\* 3539. Jackson township, New Jersev\* 3540. Jersey City City, New Jersev\* 3541. Kearny town, New Jersey\* 3542. Lakewood township, New Jersey\* 3543. Lawrence township, New Jersey\* 3544. Linden City, New Jersev\* 3545. Livingston township, New Jersey\* 3546. Long Branch City, New Jersey\* 3547. Manalapan township, New Jersey\* 3548. Manchester township, New Jersey\* 3549. Marlboro township, New Jersey\* 3550. Mercer County, New Jersey\* 3551. Middlesex County, New Jersev\* 3552. Middletown township, New Jersey\* 3553. Monmouth County, New Jersey\* 3554. Monroe township, New Jersev\* 3555. Montclair township, New Jersey\* 3556. Morris County, New Jersev\* 3557. Mount Laurel township, New Jersey\* 3558. New Brunswick City, New Jersey\* 3559. Newark City, New Jersev\* 3560. North Bergen township, New Jersey\*

3561. North Brunswick township, New Jersey\* 3562. Ocean County, New Jersey\* 3563. Old Bridge township, New Jersey\* 3564. Parsippany-Troy Hills township, New Jersey\* 3565. Passaic City, New Jersey\* 3566. Passaic County, New Jersey\* 3567. Paterson City, New Jersey\* 3568. Pennsauken township, New Jersey\* 3569. Perth Amboy City, New Jersev\* 3570. Piscataway township, New Jersey\* 3571. Plainfield City, New Jersey\* 3572. Princeton, New Jersey\* 3573. Salem County, New Jersev\* 3574. Sayreville borough, New Jersey\* 3575. Somerset County, New Jersey\* 3576. South Brunswick township, New Jersey\* 3577. Sussex County, New Jersey\* 3578. Teaneck township, New Jersey\* 3579. Toms River township, New Jersey\* 3580. Trenton City, New Jersey\* 3581. Union City City, New Jersev\* 3582. Union County, New Jersey\* 3583. Union township, New Jersey\* 3584. Vineland City, New Jersey\* 3585. Warren County, New Jersev\* 3586. Washington township, New Jersey\*

3587. Wayne township, New Jersev\* 3588. West New York town, New Jersey\* 3589. West Orange township, New Jersey\* 3590. Willingboro township, New Jersey\* 3591. Winslow township, New Jersey\* 3592. Woodbridge township, New Jersey\* 3593. Artesia City, New Mexico 3594. Bernalillo town, New Mexico 3595. Carlsbad City, New Mexico 3596. Cibola County, New Mexico 3597. Colfax County, New Mexico 3598. Deming City, New Mexico 3599. Española City, New Mexico 3600. Gallup City, New Mexico 3601. Grant County, New Mexico 3602. Las Vegas City, New Mexico 3603. Lincoln County, New Mexico 3604. Los Alamos County, New Mexico 3605. Los Lunas village, New Mexico 3606. Lovington City, New Mexico 3607. Luna County, New Mexico 3608. Portales City, New Mexico 3609. Roosevelt County, New Mexico 3610. San Miguel County, New Mexico 3611. Sierra County, New Mexico

3612. Socorro County, New Mexico

- 3613. Sunland Park City, New Mexico
- 3614. Torrance County, New Mexico
- 3615. Alamogordo City, New Mexico\*
- 3616. Albuquerque City, New Mexico\*
- 3617. Bernalillo County, New Mexico\*
- 3618. Chaves County, New Mexico\*

3619. Clovis City, New Mexico\*

- 3620. Curry County, New Mexico\*
- 3621. Doña Ana County, New Mexico\*
- 3622. Eddy County, New Mexico\*
- 3623. Farmington City, New Mexico\*
- 3624. Hobbs City, New Mexico\*
- 3625. Las Cruces City, New Mexico\*
- 3626. Lea County, New Mexico\*
- 3627. McKinley County, New Mexico\*
- 3628. Otero County, New Mexico\*
- 3629. Rio Arriba County, New Mexico\*
- 3630. Rio Rancho City, New Mexico\*

3631. Roswell City, New Mexico\*

- 3632. San Juan County, New Mexico\*
- 3633. Sandoval County, New Mexico\*
- 3634. Santa Fe City, New Mexico\*3635. Santa Fe County, New
- Mexico\* 3636. Taos County, New Mexico\*

3637. Valencia County, New Mexico\* 3638. Amsterdam City, New York 3639. Arcadia town. New York 3640. Auburn City, New York 3641. Aurora town, New York 3642. Babylon village, New York 3643. Ballston town, New York 3644. Batavia City, New York 3645. Bath town, New York 3646. Beacon City, New York 3647. Bedford town, New York 3648. Beekman town, New York 3649. Blooming Grove town, New York 3650. New York City / Bronx County / Kings County / New York County / Oueens County / Richmond County, New York\* 3651. Brunswick town, New York 3652. Camillus town, New York 3653. Canandaigua City, New York 3654. Canandaigua town, New York 3655. Canton town, New York 3656. Catskill town, New York 3657. Chenango town, New York 3658. Chester town, New York 3659. Chili town, New York 3660. Cohoes City, New York 3661. Corning City, New York 3662. Cornwall town, New York 3663. Cortland City, New York 3664. De Witt town, New York 3665. Depew village, New York

3666. Dobbs Ferry village, New York 3667. Dryden town, New York 3668. Dunkirk City, New York 3669. East Fishkill town. New York 3670. East Greenbush town, New York 3671. East Hampton town, New York 3672. Elma town, New York 3673. Elmira City, New York 3674. Endicott village, New York 3675. Evans town, New York 3676. Fallsburg town, New York 3677. Farmington town, New York 3678. Fishkill town, New York 3679. Floral Park village, New York 3680. Fredonia village, New York 3681. Fulton City, New York 3682. Garden City village, New York 3683. Gates town. New York 3684. Geddes town. New York 3685. Geneseo town, New York 3686. Geneva City, New York 3687. German Flatts town, New York 3688. Glen Cove City, New York 3689. Glens Falls City, New York 3690. Glenville town, New York 3691. Gloversville City, New York 3692. Goshen town, New York 3693. Grand Island town, New York 3694. Great Neck village, New York 3695. Halfmoon town, New York 3696. Harrison town, New York

3697. Harrison village, New York 3698. Haverstraw village, New York 3699. Highlands town, New York 3700. Horseheads town, New York 3701. Hyde Park town, New York 3702. Ithaca town, New York 3703. Jamestown City, New York 3704. Johnson City village, New York 3705. Kenmore village, New York 3706. Kent town, New York 3707. Kingsbury town, New York 3708. Kingston City, New York 3709. Kirkland town, New York 3710. Kiryas Joel village, New York 3711. La Grange town, New York 3712. Lackawanna City, New York 3713. Lake Grove village, New York 3714. Lancaster village, New York 3715. Lansing town, New York 3716. Le Ray town, New York 3717. Lewis County, New York 3718. Lewisboro town, New York 3719. Lewiston town, New York 3720. Lindenhurst village, New York 3721. Lloyd town, New York 3722. Lockport City, New York 3723. Lockport town, New York

3724. Lynbrook village, New York 3725. Lysander town, New York 3726. Malone town. New York 3727. Malta town, New York 3728. Mamakating town, New York 3729. Mamaroneck town, New York 3730. Mamaroneck village, New York 3731. Massapequa Park village, New York 3732. Massena town. New York 3733. Massena village, New York 3734. Middletown City, New York 3735. Milton town, New York 3736. Mineola village, New York 3737. Monroe town, New York 3738. Montgomery town, New York 3739. Moreau town, New York 3740. Mount Kisco Village / Mount Kisco Town, New York 3741. New Castle town, New York 3742. New Hartford town, New York 3743. New Paltz town, New York 3744. New Windsor town, New York 3745. Newburgh City, New York 3746. Niskayuna town, New York 3747. North Castle town, New York 3748. North Greenbush town, New York 3749. Ogden town, New York 3750. Ogdensburg City, New York 3751. Olean City, New York

3752. Oneida City, New York 3753. Oneonta City, New York 3754. Onondaga town, New York 3755. Ontario town, New York 3756. Orchard Park town, New York 3757. Ossining village, New York 3758. Oswego City, New York 3759. Owego town, New York 3760. Palm Tree town. New York 3761. Parma town, New York 3762. Patchogue village, New York 3763. Patterson town, New York 3764. Peekskill City, New York 3765. Pelham town, New York 3766. Pittsford town, New York 3767. Plattekill town, New York 3768. Plattsburgh City, New York 3769. Plattsburgh town, New York 3770. Pomfret town, New York 3771. Port Chester village, New York 3772. Potsdam town, New York 3773. Putnam Valley town, New York 3774. Queensbury town, New York 3775. Red Hook town, New York 3776. Rockville Centre village, New York 3777. Rotterdam town, New York 3778. Rye City, New York 3779. Saratoga Springs City, New York 3780. Saugerties town, New York

3781. Scarsdale Village / Scarsdale Town, New York 3782. Schodack town, New York 3783. Schuyler County, New York 3784. Shawangunk town, New York 3785. Sleepy Hollow village, New York 3786. Somers town, New York 3787. Southeast town, New York 3788. Southold town, New York 3789. Stony Point town, New York 3790. Suffern village, New York 3791. Sullivan town, New York 3792. Sweden town, New York 3793. Tarrytown village, New York 3794. Thompson town, New York 3795. Tonawanda City, New York 3796. Ulster town, New York 3797. Van Buren town, New York 3798. Vestal town, New York 3799. Victor town, New York 3800. Wallkill town, New York 3801. Wappinger town, New York 3802. Watertown City, New York 3803. Wawarsing town, New York 3804. West Haverstraw village, New York 3805. Westbury village, New York 3806. Wheatfield town, New York 3807. Whitestown town, New York

3808. Wilton town, New York 3809. Woodbury town, New York 3810. Woodbury village, New York 3811. Yates County, New York 3812. Albany City, New York\* 3813. Albany County, New York\* 3814. Allegany County, New York\* 3815. Amherst town, New York\* 3816. Babylon town, New York\* 3817. Bethlehem town, New York\* 3818. Binghamton City, New York\* 3819. Brighton town, New York\* 3820. Brookhaven town, New York\* 3821. Broome County, New York\* 3822. Buffalo City, New York\* 3823. Carmel town, New York\* 3824. Cattaraugus County, New York\* 3825. Cayuga County, New York\* 3826. Chautauqua County, New York\* 3827. Cheektowaga town, New York\* 3828. Chemung County, New York\* 3829. Chenango County, New York\* 3830. Cicero town, New York\* 3831. Clarence town, New York\* 3832. Clarkstown town, New York\* 3833. Clay town, New York\*

3834. Clifton Park town, New York\* 3835. Clinton County, New York\* 3836. Colonie town, New York\* 3837. Columbia County, New York\* 3838. Cortland County, New York\* 3839. Cortlandt town, New York\* 3840. Delaware County, New York\* 3841. Dutchess County, New York\* 3842. Eastchester town, New York\* 3843. Erie County, New York\* 3844. Essex County, New York\* 3845. Franklin County, New York\* 3846. Freeport village, New York\* 3847. Fulton County, New York\* 3848. Genesee County, New York\* 3849. Greece town, New York\* 3850. Greenburgh town, New York\* 3851. Greene County, New York\* 3852. Guilderland town, New York\* 3853. Hamburg town, New York\* 3854. Haverstraw town, New York\* 3855. Hempstead town, New York\* 3856. Hempstead village, New York\* 3857. Henrietta town, New York\* 3858. Herkimer County, New York\* 3859. Huntington town, New York\*

3860. Irondequoit town, New York\* 3861. Islip town, New York\* 3862. Ithaca City, New York\* 3863. Jefferson County, New York\* 3864. Lancaster town, New York\* 3865. Livingston County, New York\* 3866. Long Beach City, New York\* 3867. Madison County, New York\* 3868. Manlius town, New York\* 3869. Monroe County, New York\* 3870. Montgomery County, New York\* 3871. Mount Pleasant town. New York\* 3872. Mount Vernon City, New York\* 3873. Nassau County, New York\* 3874. New Rochelle City, New York\* 3875. Newburgh town, New York\* 3876. Niagara County, New York\* 3877. Niagara Falls City, New York\* 3878. North Hempstead town, New York\* 3879. North Tonawanda City, New York\* 3880. Oneida County, New York\* 3881. Onondaga County, New York\* 3882. Ontario County, New York\* 3883. Orange County, New York\* 3884. Orangetown town, New York\* 3885. Orleans County, New York\*

3886. Ossining town, New York\* 3887. Oswego County, New York\* 3888. Otsego County, New York\* 3889. Oyster Bay town, New York\* 3890. Penfield town, New York\* 3891. Perinton town, New York\* 3892. Poughkeepsie City, New York\* 3893. Poughkeepsie town, New York\* 3894. Putnam County, New York\* 3895. Ramapo town, New York\* 3896. Rensselaer County, New York\* 3897. Riverhead town, New York\* 3898. Rochester City, New York\* 3899. Rockland County, New York\* 3900. Rome City, New York\* 3901. Rye town, New York\* 3902. Salina town, New York\* 3903. Saratoga County, New York\* 3904. Schenectady City, New York\* 3905. Schenectady County, New York\* 3906. Schoharie County, New York\* 3907. Seneca County, New York\* 3908. Smithtown town, New York\* 3909. Southampton town, New York\* 3910. Spring Valley village, New York\* 3911. St. Lawrence County, New York\* 3912. Steuben County, New York\*

3913. Suffolk County, New York\* 3914. Sullivan County, New York\* 3915. Syracuse City, New York\* 3916. Tioga County, New York\* 3917. Tompkins County, New York\* 3918. Tonawanda town, New York\* 3919. Troy City, New York\* 3920. Ulster County, New York\* 3921. Union town, New York\* 3922. Utica City, New York\* 3923. Valley Stream village, New York\* 3924. Warren County, New York\* 3925. Warwick town, New York\* 3926. Washington County, New York\* 3927. Wayne County, New York\* 3928. Webster town, New York\* 3929. West Seneca town, New York\* 3930. Westchester County, New York\* 3931. White Plains City, New York\* 3932. Wyoming County, New York\* 3933. Yonkers City, New York\* 3934. Yorktown town, New York\* 3935. Albemarle City, North Carolina 3936. Alleghany County, North Carolina 3937. Anson County, North Carolina 3938. Archdale City, North Carolina 3939. Ashe County, North Carolina

3940. Asheboro City, North Carolina 3941. Avery County, North Carolina 3942. Belmont City, North Carolina 3943. Bertie County, North Carolina 3944. Boone town, North Carolina 3945. Camden County, North Carolina 3946. Carrboro town, North Carolina 3947. Caswell County, North Carolina 3948. Cherokee County, North Carolina 3949. Chowan County, North Carolina 3950. Clay County, North Carolina 3951. Clayton town, North Carolina 3952. Clemmons village, North Carolina 3953. Currituck County, North Carolina 3954. Davidson town, North Carolina 3955. Eden City, North Carolina 3956. Elizabeth City City, North Carolina 3957. Elon town, North Carolina 3958. Gates County, North Carolina 3959. Graham City, North Carolina 3960. Greene County, North Carolina 3961. Harrisburg town, North Carolina 3962. Havelock City, North Carolina 3963. Henderson City, North Carolina 3964. Hendersonville City, North Carolina

I-44

3965. Hertford County, North Carolina 3966. Hope Mills town, North Carolina 3967. Kernersville town, North Carolina 3968. Kings Mountain City, North Carolina 3969. Kinston City, North Carolina 3970. Knightdale town, North Carolina 3971. Laurinburg City, North Carolina 3972. Leland town, North Carolina 3973. Lenoir City, North Carolina 3974. Lewisville town, North Carolina 3975. Lexington City, North Carolina 3976. Lincolnton City, North Carolina 3977. Lumberton City, North Carolina 3978. Madison County, North Carolina 3979. Martin County, North Carolina 3980. Mebane City, North Carolina 3981. Mint Hill town, North Carolina 3982. Mitchell County, North Carolina 3983. Montgomery County, North Carolina 3984. Morganton City, North Carolina 3985. Morrisville town, North Carolina 3986. Mount Airy City, North Carolina 3987. Mount Holly City, North Carolina 3988. New Bern City, North Carolina 3989. Newton City, North Carolina

3990. Northampton County, North Carolina 3991. Pamlico County, North Carolina 3992. Perquimans County, North Carolina 3993. Pinehurst village, North Carolina 3994. Polk County, North Carolina 3995. Reidsville City, North Carolina 3996. Roanoke Rapids City, North Carolina 3997. Shelby City, North Carolina 3998. Smithfield town, North Carolina 3999. Southern Pines town, North Carolina 4000. Spring Lake town, North Carolina 4001. Stallings town, North Carolina 4002. Statesville City, North Carolina 4003. Summerfield town, North Carolina 4004. Swain County, North Carolina 4005. Tarboro town, North Carolina 4006. Thomasville City, North Carolina 4007. Warren County, North Carolina 4008. Washington County, North Carolina 4009. Waxhaw town, North Carolina 4010. Waynesville town, North Carolina 4011. Weddington town, North Carolina 4012. Yancey County, North Carolina 4013. Alamance County, North Carolina\* 4014. Alexander County, North Carolina\*

4015. Apex town, North Carolina\* 4016. Asheville City, North Carolina\* 4017. Beaufort County, North Carolina\* 4018. Bladen County, North Carolina\* 4019. Brunswick County, North Carolina\* 4020. Buncombe County, North Carolina\* 4021. Burke County, North Carolina\* 4022. Burlington City, North Carolina\* 4023. Cabarrus County, North Carolina\* 4024. Caldwell County, North Carolina\* 4025. Carteret County, North Carolina\* 4026. Cary town, North Carolina\* 4027. Catawba County, North Carolina\* 4028. Chapel Hill town, North Carolina\* 4029. Charlotte City, North Carolina\* 4030. Chatham County, North Carolina\* 4031. Cleveland County, North Carolina\* 4032. Columbus County, North Carolina\* 4033. Concord City, North Carolina\* 4034. Cornelius town, North Carolina\* 4035. Craven County, North Carolina\* 4036. Cumberland County, North Carolina\* 4037. Dare County, North Carolina\* 4038. Davidson County, North Carolina\* 4039. Davie County, North Carolina\*

4040. Duplin County, North Carolina\* 4041. Durham City, North Carolina\* 4042. Durham County, North Carolina\* 4043. Edgecombe County, North Carolina\* 4044. Fayetteville City, North Carolina\* 4045. Forsyth County, North Carolina\* 4046. Franklin County, North Carolina\* 4047. Fuquay-Varina town, North Carolina\* 4048. Garner town, North Carolina\* 4049. Gaston County, North Carolina\* 4050. Gastonia City, North Carolina\* 4051. Goldsboro City, North Carolina\* 4052. Granville County, North Carolina\* 4053. Greensboro City, North Carolina\* 4054. Greenville City, North Carolina\* 4055. Guilford County, North Carolina\* 4056. Halifax County, North Carolina\* 4057. Harnett County, North Carolina\* 4058. Haywood County, North Carolina\* 4059. Henderson County, North Carolina\* 4060. Hickory City, North Carolina\* 4061. High Point City, North Carolina\* 4062. Hoke County, North Carolina\* 4063. Holly Springs town, North Carolina\* 4064. Huntersville town, North Carolina\*

4065. Indian Trail town, North Carolina\* 4066. Iredell County, North Carolina\* 4067. Jackson County, North Carolina\* 4068. Jacksonville City, North Carolina\* 4069. Johnston County, North Carolina\* 4070. Kannapolis City, North Carolina\* 4071. Lee County, North Carolina\* 4072. Lenoir County, North Carolina\* 4073. Lincoln County, North Carolina\* 4074. Macon County, North Carolina\* 4075. Matthews town, North Carolina\* 4076. McDowell County, North Carolina\* 4077. Mecklenburg County, North Carolina\* 4078. Monroe City, North Carolina\* 4079. Moore County, North Carolina\* 4080. Mooresville town, North Carolina\* 4081. Nash County, North Carolina\* 4082. New Hanover County, North Carolina\* 4083. Onslow County, North Carolina\* 4084. Orange County, North Carolina\* 4085. Pasquotank County, North Carolina\* 4086. Pender County, North Carolina\* 4087. Person County, North Carolina\* 4088. Pitt County, North Carolina\* 4089. Raleigh City, North Carolina\*

4090. Randolph County, North Carolina\* 4091. Richmond County, North Carolina\* 4092. Robeson County, North Carolina\* 4093. Rockingham County, North Carolina\* 4094. Rocky Mount City, North Carolina\* 4095. Rowan County, North Carolina\* 4096. Rutherford County, North Carolina\* 4097. Salisbury City, North Carolina\* 4098. Sampson County, North Carolina\* 4099. Sanford City, North Carolina\* 4100. Scotland County, North Carolina\* 4101. Stanly County, North Carolina\* 4102. Stokes County, North Carolina\* 4103. Surry County, North Carolina\* 4104. Transylvania County, North Carolina\* 4105. Union County, North Carolina\* 4106. Vance County, North Carolina\* 4107. Wake County, North Carolina\* 4108. Wake Forest town, North Carolina\* 4109. Watauga County, North Carolina\* 4110. Wayne County, North Carolina\* 4111. Wilkes County, North Carolina\* 4112. Wilmington City, North Carolina\* 4113. Wilson City, North Carolina\* 4114. Wilson County, North Carolina\*



4115. Winston-Salem City, North Carolina\* 4116. Yadkin County, North Carolina\* 4117. Barnes County, North Dakota 4118. Dickinson City, North Dakota 4119. Jamestown City, North Dakota 4120. Mandan City, North Dakota 4121. McKenzie County, North Dakota 4122. Mountrail County, North Dakota 4123. Ramsey County, North Dakota 4124. Richland County, North Dakota 4125. Rolette County, North Dakota 4126. Stutsman County, North Dakota 4127. Walsh County, North Dakota 4128. Williston City, North Dakota 4129. Bismarck City, North Dakota\* 4130. Burleigh County, North Dakota\* 4131. Cass County, North Dakota\* 4132. Fargo City, North Dakota\* 4133. Grand Forks City, North Dakota\* 4134. Grand Forks County, North Dakota\* 4135. Minot City, North Dakota\* 4136. Morton County, North Dakota\* 4137. Stark County, North Dakota\* 4138. Ward County, North Dakota\* 4139. West Fargo City, North Dakota\*

4140. Williams County, North Dakota\* 4141. Adams County, Ohio 4142. Alliance City, Ohio 4143. Alliance City, Ohio 4144. American township, Ohio 4145. Amherst City, Ohio 4146. Ashland City, Ohio 4147. Ashtabula City, Ohio 4148. Ashtabula township, Ohio 4149. Athens City, Ohio 4150. Aurora City, Ohio 4151. Avon City, Ohio 4152. Avon Lake City, Ohio 4153. Bainbridge township, Ohio 4154. Barberton City, Ohio 4155. Batavia township, Ohio 4156. Bay Village City, Ohio 4157. Beachwood City, Ohio 4158. Bedford City, Ohio 4159. Bedford Heights City, Ohio 4160. Bellefontaine City, Ohio 4161. Berea City, Ohio 4162. Bethel township, Ohio 4163. Bexley City, Ohio 4164. Blue Ash City, Ohio 4165. Brecksville City, Ohio 4166. Brimfield township, Ohio 4167. Broadview Heights City, Ohio 4168. Brook Park City, Ohio 4169. Brooklyn City, Ohio 4170. Brunswick Hills township, Ohio 4171. Bucyrus City, Ohio 4172. Cambridge City, Ohio 4173. Cambridge township, Ohio 4174. Canfield township, Ohio 4175. Canton township, Ohio 4176. Carroll County, Ohio 4177. Celina City, Ohio 4178. Centerville City, Ohio 4179. Chester township, Ohio

4180. Chillicothe City, Ohio

4181. Chippewa township, Ohio 4182. Circleville City, Ohio 4183. Clayton City, Ohio 4184. Clinton township, Ohio\* 4185. Concord township, Ohio\* 4186. Conneaut City, Ohio 4187. Copley township, Ohio 4188. Coshocton City, Ohio 4189. Coventry township, Ohio 4190. Defiance City, Ohio 4191. Defiance township, Ohio 4192. Delaware City, Ohio\* 4193. Delhi township, Ohio 4194. Dover City, Ohio 4195. Duchouquet township, Ohio 4196. East Cleveland City, Ohio 4197. East Liverpool City, Ohio 4198. Eastlake City, Ohio 4199. Englewood City, Ohio 4200. Etna township, Ohio 4201. Fairfield township, Ohio\* 4202. Fairview Park City, Ohio 4203. Falls township, Ohio 4204. Fayette County, Ohio 4205. Forest Park City, Ohio 4206. Fostoria City, Ohio 4207. Fostoria City, Ohio 4208. Franklin City, Ohio 4209. Franklin township, Ohio\* 4210. Fremont City, Ohio 4211. Gallia County, Ohio 4212. Garfield Heights City, Ohio 4213. Geneva township, Ohio 4214. Genoa township, Ohio 4215. Goshen township, Ohio\* 4216. Granville township, Ohio 4217. Green City, Ohio 4218. Greenville City, Ohio

4219. Greenville township, Ohio

4220. Hamilton township, Ohio\* 4221. Harrison City, Ohio 4222. Harrison County, Ohio 4223. Harrison township, Ohio\* 4224. Heath City, Ohio 4225. Henry County, Ohio 4226. Hocking County, Ohio 4227. Howland township, Ohio 4228. Hubbard township, Ohio 4229. Hudson City, Ohio 4230. Huron township, Ohio 4231. Ironton City, Ohio 4232. Jefferson township, Ohio\* 4233. Kent City, Ohio 4234. Lake township, Ohio\* 4235. Lancaster City, Ohio\* 4236. Lawrence township, Ohio 4237. Lebanon City, Ohio 4238. Lemon township, Ohio 4239. London City, Ohio 4240. Loveland City, Ohio 4241. Lyndhurst City, Ohio 4242. Macedonia City, Ohio 4243. Mad River township, Ohio 4244. Madison township, Ohio\* 4245. Maple Heights City, Ohio 4246. Marietta City, Ohio 4247. Marysville City, Ohio 4248. Maumee City, Ohio 4249. Mayfield Heights City, Ohio 4250. Medina City, Ohio 4251. Medina City township, Ohio 4252. Meigs County, Ohio 4253. Miamisburg City, Ohio 4254. Middleburg Heights City, Ohio 4255. Monclova township, Ohio 4256. Monroe City, Ohio 4257. Monroe County, Ohio 4258. Monroe township, Ohio\* 4259. Montgomery City, Ohio

4260. Montville township, Ohio 4261. Moorefield township, Ohio 4262. Morgan County, Ohio 4263. Mount Vernon City, Ohio 4264. New Albany City, Ohio 4265. New Franklin City, Ohio 4266. New Philadelphia City, Ohio 4267. Niles City, Ohio 4268. Noble County, Ohio 4269. North Canton City, Ohio 4270. Norton City, Ohio 4271. Norwalk City, Ohio 4272. Norwood City, Ohio 4273. Olmsted township, Ohio 4274. Oregon City, Ohio 4275. Oxford City, Ohio 4276. Oxford township, Ohio\* 4277. Painesville City, Ohio 4278. Painesville township, Ohio 4279. Paris township, Ohio\* 4280. Parma Heights City, Ohio 4281. Pataskala City, Ohio 4282. Paulding County, Ohio 4283. Pease township, Ohio 4284. Perkins township, Ohio 4285. Perry township, Ohio\* 4286. Perrysburg City, Ohio 4287. Perrysburg township, Ohio 4288. Pickerington City, Ohio 4289. Pierce township, Ohio 4290. Pike County, Ohio 4291. Piqua City, Ohio 4292. Pleasant township, Ohio\* 4293. Poland township, Ohio 4294. Portsmouth City, Ohio 4295. Powell City, Ohio 4296. Prairie township, Ohio 4297. Ravenna City, Ohio 4298. Reading City, Ohio 4299. Richland township, Ohio\* 4300. Richmond Heights City, Ohio

4301. Riverside City, Ohio 4302. Rocky River City, Ohio 4303. Sagamore Hills township, Ohio 4304. Salem City, Ohio 4305. Sandusky City, Ohio 4306. Scioto township, Ohio\* 4307. Seven Hills City, Ohio 4308. Shaker Heights City, Ohio 4309. Sharon township, Ohio\* 4310. Sharonville City, Ohio 4311. Sharonville City, Ohio 4312. Shawnee township, Ohio 4313. Sidney City, Ohio 4314. Solon City, Ohio 4315. South Euclid City, Ohio 4316. Springboro City, Ohio 4317. Springdale City, Ohio 4318. St. Marys township, Ohio 4319. Steubenville City, Ohio 4320. Streetsboro City, Ohio 4321. Struthers City, Ohio 4322. Sycamore township, Ohio 4323. Sylvania City, Ohio 4324. Symmes township, Ohio 4325. Tallmadge City, Ohio 4326. Tiffin City, Ohio 4327. Tipp City City, Ohio 4328. Trenton City, Ohio 4329. Trotwood City, Ohio 4330. Troy City, Ohio 4331. Truro township, Ohio 4332. Turtlecreek township, Ohio 4333. Twinsburg City, Ohio 4334. University Heights City, Ohio 4335. Upper township, Ohio 4336. Urbana City, Ohio 4337. Urbana township, Ohio 4338. Van Wert City, Ohio 4339. Van Wert County, Ohio 4340. Vandalia City, Ohio 4341. Vermilion City, Ohio 4342. Vinton County, Ohio 4343. Wadsworth City, Ohio 4344. Warrensville Heights City, Ohio

4345. Washington Court House City, Ohio 4346. Weathersfield township, Ohio 4347. West Carrollton City, Ohio 4348. Whitehall City, Ohio 4349. Wickliffe City, Ohio 4350. Willoughby City, Ohio 4351. Willowick City, Ohio 4352. Wilmington City, Ohio 4353. Wooster City, Ohio 4354. Worthington City, Ohio 4355. Wyandot County, Ohio 4356. Xenia City, Ohio 4357. Zanesville City, Ohio 4358. Akron City, Ohio\* 4359. Allen County, Ohio\* 4360. Anderson township, Ohio\* 4361. Ashland County, Ohio\* 4362. Ashtabula County, Ohio\* 4363. Athens County, Ohio\* 4364. Athens township, Ohio\* 4365. Auglaize County, Ohio\* 4366. Austintown township, Ohio\* 4367. Bath township, Ohio\* 4368. Beavercreek City, Ohio\* 4369. Beavercreek township, Ohio\* 4370. Belmont County, Ohio\* 4371. Boardman township, Ohio\* 4372. Bowling Green City, Ohio\* 4373. Brown County, Ohio\* 4374. Brunswick City, Ohio\* 4375. Butler County, Ohio\* 4376. Canton City, Ohio\* 4377. Champaign County, Ohio\* 4378. Cincinnati City, Ohio\* 4379. Clark County, Ohio\* 4380. Clear Creek township, Ohio\* 4381. Clermont County, Ohio\* 4382. Cleveland City, Ohio\* 4383. Cleveland Heights City, Ohio\*

4384. Clinton County, Ohio\* 4385. Colerain township, Ohio\* 4386. Columbiana County, Ohio\* 4387. Columbus City, Ohio\* 4388. Columbus City, Ohio\* 4389. Coshocton County, Ohio\* 4390. Crawford County, Ohio\* 4391. Cuyahoga County, Ohio\* 4392. Cuyahoga Falls City, Ohio\* 4393. Darke County, Ohio\* 4394. Dayton City, Ohio\* 4395. Deerfield township, Ohio\* 4396. Defiance County, Ohio\* 4397. Delaware City township, Ohio\* 4398. Delaware County, Ohio\* 4399. Dublin City, Ohio\* 4400. Elyria City, Ohio\* 4401. Erie County, Ohio\* 4402. Euclid City, Ohio\* 4403. Fairborn City, Ohio\* 4404. Fairfield City, Ohio\* 4405. Fairfield County, Ohio\* 4406. Findlay City, Ohio\* 4407. Franklin County, Ohio\* 4408. Fulton County, Ohio\* 4409. Gahanna City, Ohio\* 4410. Geauga County, Ohio\* 4411. Green township, Ohio\* 4412. Greene County, Ohio\* 4413. Grove City City, Ohio\* 4414. Guernsey County, Ohio\* 4415. Hamilton City, Ohio\* 4416. Hamilton County, Ohio\* 4417. Hancock County, Ohio\* 4418. Hardin County, Ohio\* 4419. Highland County, Ohio\* 4420. Hilliard City, Ohio\* 4421. Holmes County, Ohio\* 4422. Huber Heights City, Ohio\* 4423. Huron County, Ohio\* 4424. Jackson County, Ohio\* 4425. Jackson township, Ohio\* 4426. Jefferson County, Ohio\*

4427. Kettering City, Ohio\* 4428. Knox County, Ohio\* 4429. Lake County, Ohio\* 4430. Lakewood City, Ohio\* 4431. Lancaster City township, Ohio\* 4432. Lawrence County, Ohio\* 4433. Liberty township, Ohio\* 4434. Licking County, Ohio\* 4435. Lima City, Ohio\* 4436. Logan County, Ohio\* 4437. Lorain City, Ohio\* 4438. Lorain County, Ohio\* 4439. Lucas County, Ohio\* 4440. Madison County, Ohio\* 4441. Mahoning County, Ohio\* 4442. Mansfield City, Ohio\* 4443. Marion City, Ohio\* 4444. Marion County, Ohio\* 4445. Marion township, Ohio\* 4446. Mason City, Ohio\* 4447. Massillon City, Ohio\* 4448. Medina County, Ohio\* 4449. Mentor City, Ohio\* 4450. Mercer County, Ohio\* 4451. Miami County, Ohio\* 4452. Miami township, Ohio\* 4453. Middletown City, Ohio\* 4454. Middletown City, Ohio\* 4455. Mifflin township, Ohio\* 4456. Montgomery County, Ohio\* 4457. Morrow County, Ohio\* 4458. Muskingum County, Ohio\* 4459. Newark City, Ohio\* 4460. North Olmsted City, Ohio\* 4461. North Ridgeville City, Ohio\* 4462. North Royalton City, Ohio\* 4463. Norwich township, Ohio\* 4464. Orange township, Ohio\* 4465. Ottawa County, Ohio\* 4466. Parma City, Ohio\* 4467. Perry County, Ohio\* 4468. Pickaway County, Ohio\*

4469. Plain township, Ohio\* 4470. Portage County, Ohio\* 4471. Preble County, Ohio\* 4472. Putnam County, Ohio\* 4473. Reynoldsburg City, Ohio\* 4474. Richland County, Ohio\* 4475. Ross County, Ohio\* 4476. Sandusky County, Ohio\* 4477. Scioto County, Ohio\* 4478. Seneca County, Ohio\* 4479. Shelby County, Ohio\* 4480. Springfield City, Ohio\* 4481. Springfield township, Ohio\* 4482. Stark County, Ohio\* 4483. Stow City, Ohio\* 4484. Strongsville City, Ohio\* 4485. Summit County, Ohio\* 4486. Sylvania township, Ohio\* 4487. Toledo City, Ohio\* 4488. Trumbull County, Ohio\* 4489. Tuscarawas County, Ohio\* 4490. Union County, Ohio\* 4491. Union township, Ohio\* 4492. Upper Arlington City, Ohio\* 4493. Violet township, Ohio\* 4494. Warren City, Ohio\* 4495. Warren County, Ohio\* 4496. Washington County, Ohio\* 4497. Washington township, Ohio\* 4498. Wayne County, Ohio\* 4499. West Chester township, Ohio\* 4500. Westerville City, Ohio\* 4501. Westerville City, Ohio\* 4502. Westlake City, Ohio\* 4503. Williams County, Ohio\* 4504. Wood County, Ohio\* 4505. Youngstown City, Ohio\* 4506. Ada City, Oklahoma 4507. Adair County, Oklahoma 4508. Altus City, Oklahoma 4509. Ardmore City, Oklahoma

4510. Atoka County, Oklahoma 4511. Beckham County, Oklahoma 4512. Bethany City, Oklahoma 4513. Bixby City, Oklahoma 4514. Caddo County, Oklahoma 4515. Chickasha City, Oklahoma 4516. Choctaw City, Oklahoma 4517. Choctaw County, Oklahoma 4518. Claremore City, Oklahoma 4519. Coweta City, Oklahoma 4520. Craig County, Oklahoma 4521. Custer County, Oklahoma 4522. Del City City, Oklahoma 4523. Duncan City, Oklahoma 4524. Durant City, Oklahoma 4525. El Reno City, Oklahoma 4526. Elk City City, Oklahoma 4527. Garvin County, Oklahoma 4528. Glenpool City, Oklahoma 4529. Guthrie City, Oklahoma 4530. Guymon City, Oklahoma 4531. Haskell County, Oklahoma 4532. Hughes County, Oklahoma 4533. Jackson County, Oklahoma 4534. Jenks City, Oklahoma 4535. Johnston County, Oklahoma 4536. Kingfisher County, Oklahoma 4537. Latimer County, Oklahoma 4538. Love County, Oklahoma 4539. Marshall County, Oklahoma 4540. McAlester City, Oklahoma

4541. McIntosh County, Oklahoma 4542. Miami City, Oklahoma 4543. Murray County, Oklahoma 4544. Mustang City, Oklahoma 4545. Newcastle City, Oklahoma 4546. Noble County, Oklahoma 4547. Nowata County, Oklahoma 4548. Okfuskee County, Oklahoma 4549. Okmulgee City, Oklahoma 4550. Pawnee County, Oklahoma 4551. Ponca City City, Oklahoma 4552. Pushmataha County, Oklahoma 4553. Sand Springs City, Oklahoma 4554. Sapulpa City, Oklahoma 4555. Seminole County, Oklahoma 4556. Tahlequah City, Oklahoma 4557. Texas County, Oklahoma 4558. Warr Acres City, Oklahoma 4559. Washita County, Oklahoma 4560. Weatherford City, Oklahoma 4561. Woodward City, Oklahoma 4562. Woodward County, Oklahoma 4563. Yukon City, Oklahoma 4564. Bartlesville City, Oklahoma\* 4565. Broken Arrow City, Oklahoma\* 4566. Bryan County, Oklahoma\* 4567. Canadian County, Oklahoma\*



4568. Carter County, Oklahoma\* 4569. Cherokee County, Oklahoma\* 4570. Cleveland County, Oklahoma\* 4571. Comanche County, Oklahoma\* 4572. Creek County, Oklahoma\* 4573. Delaware County, Oklahoma\* 4574. Edmond City, Oklahoma\* 4575. Enid City, Oklahoma\* 4576. Garfield County, Oklahoma\* 4577. Grady County, Oklahoma\* 4578. Kay County, Oklahoma\* 4579. Lawton City, Oklahoma\* 4580. Le Flore County, Oklahoma\* 4581. Lincoln County, Oklahoma\* 4582. Logan County, Oklahoma\* 4583. Mayes County, Oklahoma\* 4584. McClain County, Oklahoma\* 4585. McCurtain County, Oklahoma\* 4586. Midwest City City, Oklahoma\* 4587. Moore City, Oklahoma\* 4588. Muskogee City, Oklahoma\* 4589. Muskogee County, Oklahoma\* 4590. Norman City, Oklahoma\* 4591. Oklahoma City City, Oklahoma\* 4592. Oklahoma County, Oklahoma\* 4593. Okmulgee County, Oklahoma\* 4594. Osage County, Oklahoma\*

4595. Ottawa County, Oklahoma\* 4596. Owasso City, Oklahoma\* 4597. Payne County, Oklahoma\* 4598. Pittsburg County, Oklahoma\* 4599. Pontotoc County, Oklahoma\* 4600. Pottawatomie County, Oklahoma\* 4601. Rogers County, Oklahoma\* 4602. Sequoyah County, Oklahoma\* 4603. Shawnee City, Oklahoma\* 4604. Stephens County, Oklahoma\* 4605. Stillwater City, Oklahoma\* 4606. Tulsa City, Oklahoma\* 4607. Tulsa County, Oklahoma\* 4608. Wagoner County, Oklahoma\* 4609. Washington County, Oklahoma\* 4610. Ashland City, Oregon 4611. Astoria City, Oregon 4612. Baker County, Oregon 4613. Canby City, Oregon 4614. Central Point City, Oregon 4615. Coos Bay City, Oregon 4616. Cornelius City, Oregon 4617. Cottage Grove City, Oregon 4618. Crook County, Oregon 4619. Curry County, Oregon 4620. Dallas City, Oregon 4621. Forest Grove City, Oregon 4622. Gladstone City, Oregon 4623. Happy Valley City, Oregon 4624. Hermiston City, Oregon 4625. Hood River County, Oregon

4626. Independence City, Oregon 4627. Jefferson County, Oregon 4628. Klamath Falls City, Oregon 4629. La Grande City, Oregon 4630. Lebanon City, Oregon 4631. Milwaukie City, Oregon 4632. Monmouth City, Oregon 4633. Morrow County, Oregon 4634. Newberg City, Oregon 4635. Newport City, Oregon 4636. Ontario City, Oregon 4637. Pendleton City, Oregon 4638. Prineville City, Oregon 4639. Roseburg City, Oregon 4640. Sandy City, Oregon 4641. Sherwood City, Oregon 4642. Silverton City, Oregon 4643. St. Helens City, Oregon 4644. The Dalles City, Oregon 4645. Tillamook County, Oregon 4646. Troutdale City, Oregon 4647. Tualatin City, Oregon 4648. Union County, Oregon 4649. Wasco County, Oregon 4650. West Linn City, Oregon 4651. Wilsonville City, Oregon 4652. Woodburn City, Oregon 4653. Albany City, Oregon\* 4654. Beaverton City, Oregon\* 4655. Bend City, Oregon\* 4656. Benton County, Oregon\* 4657. Clackamas County, Oregon\* 4658. Clatsop County, Oregon\* 4659. Columbia County, Oregon\* 4660. Coos County, Oregon\* 4661. Corvallis City, Oregon\* 4662. Deschutes County, Oregon\* 4663. Douglas County, Oregon\* 4664. Eugene City, Oregon\* 4665. Grants Pass City, Oregon\*

4666. Gresham City, Oregon\* 4667. Hillsboro City, Oregon\* 4668. Jackson County, Oregon\* 4669. Josephine County, Oregon\* 4670. Keizer City, Oregon\* 4671. Klamath County, Oregon\* 4672. Lake Oswego City, Oregon\* 4673. Lane County, Oregon\* 4674. Lincoln County, Oregon\* 4675. Linn County, Oregon\* 4676. Malheur County, Oregon\* 4677. Marion County, Oregon\* 4678. McMinnville City, Oregon\* 4679. Medford City, Oregon\* 4680. Multnomah County, Oregon\* 4681. Oregon City City, Oregon\* 4682. Polk County, Oregon\* 4683. Portland City, Oregon\* 4684. Redmond City, Oregon\* 4685. Salem City, Oregon\* 4686. Springfield City, Oregon\* 4687. Tigard City, Oregon\* 4688. Umatilla County, Oregon\* 4689. Washington County, Oregon\* 4690. Yamhill County, Oregon\* 4691. Adams township, Pennsylvania 4692. Amity township, Pennsylvania 4693. Antrim township, Pennsylvania 4694. Aston township, Pennsylvania 4695. Baldwin borough, Pennsylvania 4696. Bethlehem township, Pennsylvania

4697. Bloomsburg town, Pennsylvania 4698. Buckingham township, Pennsylvania 4699. Butler City, Pennsylvania 4700. Butler township, Pennsylvania\* 4701. Caln township, Pennsylvania 4702. Carlisle borough, Pennsylvania 4703. Cecil township, Pennsylvania 4704. Center township, Pennsylvania 4705. Chambersburg borough, Pennsylvania 4706. Chestnuthill township, Pennsylvania 4707. Coal township, Pennsylvania 4708. Coatesville City, Pennsylvania 4709. College township, Pennsylvania 4710. Columbia borough, Pennsylvania 4711. Concord township, Pennsylvania 4712. Coolbaugh township, Pennsylvania 4713. Cumru township, Pennsylvania 4714. Darby borough, Pennsylvania 4715. Derry township, Pennsylvania\* 4716. Dingman township, Pennsylvania 4717. Douglass township, Pennsylvania 4718. Dover township, Pennsylvania 4719. Doylestown township, Pennsylvania 4720. Dunmore borough, Pennsylvania 4721. East Cocalico township, Pennsylvania

4722. East Goshen township, Pennsylvania 4723. East Hempfield township, Pennsylvania 4724. East Lampeter township, Pennsylvania 4725. East Norriton township, Pennsylvania 4726. East Pennsboro township, Pennsylvania 4727. East Stroudsburg borough, Pennsylvania 4728. East Whiteland township, Pennsylvania 4729. Easton City, Pennsylvania 4730. Easttown township, Pennsylvania 4731. Elizabeth township, Pennsylvania 4732. Elizabethtown borough, Pennsylvania 4733. Elk County, Pennsylvania 4734. Emmaus borough, Pennsylvania 4735. Ephrata borough, Pennsylvania 4736. Ephrata township, Pennsylvania 4737. Exeter township, Pennsylvania 4738. Fairview township, Pennsylvania\* 4739. Ferguson township, Pennsylvania 4740. Forks township, Pennsylvania 4741. Franconia township, Pennsylvania 4742. Franklin Park borough, Pennsylvania 4743. Fulton County, Pennsylvania 4744. Greene township, Pennsylvania\* 4745. Greensburg City, Pennsylvania 4746. Guilford township, Pennsylvania



4747. Hamilton township, Pennsylvania 4748. Hampton township, Pennsylvania 4749. Hanover borough, Pennsylvania 4750. Hanover township, Pennsylvania\* 4751. Harborcreek township, Pennsylvania 4752. Harrison township, Pennsylvania 4753. Hatfield township, Pennsylvania 4754. Hazleton City, Pennsylvania 4755. Hermitage City, Pennsylvania 4756. Hilltown township, Pennsylvania 4757. Hopewell township, Pennsylvania 4758. Horsham township, Pennsylvania 4759. Indiana borough, Pennsylvania 4760. Jefferson Hills borough, Pennsylvania 4761. Johnstown City, Pennsylvania 4762. Juniata County, Pennsylvania 4763. Kingston borough, Pennsylvania 4764. Lancaster township, Pennsylvania 4765. Lansdale borough, Pennsylvania 4766. Lansdowne borough, Pennsylvania 4767. Lebanon City, Pennsylvania 4768. Lehigh township, Pennsylvania 4769. Lehman township, Pennsylvania 4770. Limerick township, Pennsylvania 4771. Logan township, Pennsylvania

4772. Lower Allen township, Pennsylvania 4773. Lower Burrell City, Pennsylvania 4774. Lower Gwynedd township, Pennsylvania 4775. Lower Moreland township, Pennsylvania 4776. Lower Pottsgrove township, Pennsylvania 4777. Lower Providence township, Pennsylvania 4778. Lower Salford township, Pennsylvania 4779. Lower Saucon township, Pennsylvania 4780. Lower Southampton township, Pennsylvania 4781. Loyalsock township, Pennsylvania 4782. Manchester township, Pennsylvania 4783. Manor township, Pennsylvania 4784. Marple township, Pennsylvania 4785. McCandless township, Pennsylvania 4786. McKeesport City, Pennsylvania 4787. Meadville City, Pennsylvania 4788. Middle Smithfield township, Pennsylvania 4789. Middletown township, Pennsylvania\* 4790. Milford township, Pennsylvania 4791. Monroeville municipality, Pennsylvania 4792. Montgomery township, Pennsylvania\* 4793. Montour County, Pennsylvania 4794. Moon township, Pennsylvania 4795. Mount Joy township, Pennsylvania 4796. Mount Pleasant township, Pennsylvania

4797. Muhlenberg township, Pennsylvania 4798. Munhall borough, Pennsylvania 4799. Murrysville municipality, Pennsylvania 4800. Nanticoke City, Pennsylvania 4801. Nether Providence township, Pennsylvania 4802. New Britain township, Pennsylvania 4803. New Castle City, Pennsylvania 4804. New Garden township, Pennsylvania 4805. New Hanover township, Pennsylvania 4806. New Kensington City, Pennsylvania 4807. Newberry township, Pennsylvania 4808. Newtown township, Pennsylvania\* 4809. North Fayette township, Pennsylvania 4810. North Lebanon township, Pennsylvania 4811. North Middleton township, Pennsylvania 4812. North Strabane township, Pennsylvania 4813. North Union township, Pennsylvania 4814. North Whitehall township, Pennsylvania 4815. Palmer township, Pennsylvania 4816. Patton township, Pennsylvania 4817. Penn township, Pennsylvania\* 4818. Peters township, Pennsylvania 4819. Philadelphia City / Philadelphia County, Pennsylvania\* 4820. Phoenixville borough, Pennsylvania 4821. Pine township, Pennsylvania

4822. Plum borough, Pennsylvania 4823. Plumstead township, Pennsylvania 4824. Plymouth township, Pennsylvania 4825. Pocono township, Pennsylvania 4826. Potter County, Pennsylvania 4827. Pottstown borough, Pennsylvania 4828. Pottsville City, Pennsylvania 4829. Rapho township, Pennsylvania 4830. Richland township, Pennsylvania\* 4831. Robinson township, Pennsylvania 4832. Rostraver township, Pennsylvania 4833. Salisbury township, Pennsylvania 4834. Sandy township, Pennsylvania 4835. Scott township, Pennsylvania 4836. Shaler township, Pennsylvania 4837. Sharon City, Pennsylvania 4838. Silver Spring township, Pennsylvania 4839. Skippack township, Pennsylvania 4840. Somerset township, Pennsylvania 4841. South Fayette township, Pennsylvania 4842. South Lebanon township, Pennsylvania 4843. South Middleton township, Pennsylvania 4844. South Park township, Pennsylvania 4845. South Union township, Pennsylvania 4846. South Whitehall township, Pennsylvania

4847. Spring Garden township, Pennsylvania 4848. Spring township, Pennsylvania\* 4849. Springettsbury township, Pennsylvania 4850. Springfield township, Pennsylvania\* 4851. St. Marys City, Pennsylvania 4852. Stroud township, Pennsylvania 4853. Susquehanna township, Pennsylvania 4854. Swatara township, Pennsylvania 4855. Towamencin township, Pennsylvania 4856. Tredyffrin township, Pennsylvania 4857. Unity township, Pennsylvania 4858. Upper Allen township, Pennsylvania 4859. Upper Chichester township, Pennsylvania 4860. Upper Dublin township, Pennsylvania 4861. Upper Gwynedd township, Pennsylvania 4862. Upper Macungie township, Pennsylvania 4863. Upper Moreland township, Pennsylvania 4864. Upper Providence township, Pennsylvania\* 4865. Upper Saucon township, Pennsylvania 4866. Upper Southampton township, Pennsylvania 4867. Upper St. Clair township, Pennsylvania 4868. Upper Uwchlan township, Pennsylvania 4869. Uwchlan township, Pennsylvania 4870. Walker Township, Pennsylvania 4871. Warrington township, Pennsylvania

4872. Warwick township, Pennsylvania\* 4873. Washington City, Pennsylvania 4874. Washington township, Pennsylvania\* 4875. Waynesboro borough, Pennsylvania 4876. West Bradford township, Pennsylvania 4877. West Chester borough, Pennsylvania 4878. West Deer township, Pennsylvania 4879. West Goshen township, Pennsylvania 4880. West Hanover township, Pennsylvania 4881. West Hempfield township, Pennsylvania 4882. West Lampeter township, Pennsylvania 4883. West Manchester township, Pennsylvania 4884. West Mifflin borough, Pennsylvania 4885. West Norriton township, Pennsylvania 4886. West Whiteland township, Pennsylvania 4887. Westtown township, Pennsylvania 4888. White township, Pennsylvania 4889. Whitehall borough, Pennsylvania 4890. Whitehall township, Pennsylvania 4891. Whitemarsh township, Pennsylvania 4892. Whitpain township, Pennsylvania 4893. Wilkinsburg borough, Pennsylvania 4894. Williamsport City, Pennsylvania 4895. Willistown township, Pennsylvania 4896. Windsor township, Pennsylvania

4897. Worcester township, Pennsylvania 4898. Wyoming County, Pennsylvania 4899. Wyomissing borough, Pennsylvania 4900. Yeadon borough, Pennsylvania 4901. York township, Pennsylvania 4902. Abington township, Pennsylvania\* 4903. Adams County, Pennsylvania\* 4904. Allegheny County, Pennsylvania\* 4905. Allentown City, Pennsylvania\* 4906. Altoona City, Pennsylvania\* 4907. Armstrong County, Pennsylvania\* 4908. Beaver County, Pennsylvania\* 4909. Bedford County, Pennsylvania\* 4910. Bensalem township, Pennsylvania\* 4911. Berks County, Pennsylvania\* 4912. Bethel Park municipality, Pennsylvania\* 4913. Bethlehem City, Pennsylvania\* 4914. Blair County, Pennsylvania\* 4915. Bradford County, Pennsylvania\* 4916. Bristol township, Pennsylvania\* 4917. Bucks County, Pennsylvania\* 4918. Butler County, Pennsylvania\* 4919. Cambria County, Pennsylvania\* 4920. Carbon County, Pennsylvania\* 4921. Centre County, Pennsylvania\*

4922. Cheltenham township, Pennsylvania\* 4923. Chester City, Pennsylvania\* 4924. Chester County, Pennsylvania\* 4925. Clarion County, Pennsylvania\* 4926. Clearfield County, Pennsylvania\* 4927. Clinton County, Pennsylvania\* 4928. Columbia County, Pennsylvania\* 4929. Cranberry township, Pennsylvania\* 4930. Crawford County, Pennsylvania\* 4931. Cumberland County, Pennsylvania\* 4932. Dauphin County, Pennsylvania\* 4933. Delaware County, Pennsylvania\* 4934. Erie City, Pennsylvania\* 4935. Erie County, Pennsylvania\* 4936. Falls township, Pennsylvania\* 4937. Fayette County, Pennsylvania\* 4938. Franklin County, Pennsylvania\* 4939. Greene County, Pennsylvania\* 4940. Hampden township, Pennsylvania\* 4941. Harrisburg City, Pennsylvania\* 4942. Haverford township, Pennsylvania\* 4943. Hempfield township, Pennsylvania\* 4944. Huntingdon County, Pennsylvania\* 4945. Indiana County, Pennsylvania\* 4946. Jefferson County, Pennsylvania\* 4947. Lackawanna County, Pennsylvania\*

4948. Lancaster City, Pennsylvania\* 4949. Lancaster County, Pennsylvania\* 4950. Lawrence County, Pennsylvania\* 4951. Lebanon County, Pennsylvania\* 4952. Lehigh County, Pennsylvania\* 4953. Lower Macungie township, Pennsylvania\* 4954. Lower Makefield township, Pennsylvania\* 4955. Lower Merion township, Pennsylvania\* 4956. Lower Paxton township, Pennsylvania\* 4957. Luzerne County, Pennsylvania\* 4958. Lycoming County, Pennsylvania\* 4959. Manheim township, Pennsylvania\* 4960. McKean County, Pennsylvania\* 4961. Mercer County, Pennsylvania\* 4962. Mifflin County, Pennsylvania\* 4963. Millcreek township, Pennsylvania\* 4964. Monroe County, Pennsylvania\* 4965. Montgomery County, Pennsylvania\* 4966. Mount Lebanon township, Pennsylvania\* 4967. Norristown borough, Pennsylvania\* 4968. North Huntingdon township, Pennsylvania\* 4969. Northampton County, Pennsylvania\* 4970. Northampton township, Pennsylvania\* 4971. Northumberland County, Pennsylvania\* 4972. Penn Hills township, Pennsylvania\*

4973. Perry County, Pennsylvania\* 4974. Pike County, Pennsylvania\* 4975. Pittsburgh City, Pennsylvania\* 4976. Radnor township, Pennsylvania\* 4977. Reading City, Pennsylvania\* 4978. Ridley township, Pennsylvania\* 4979. Ross township, Pennsylvania\* 4980. Schuylkill County, Pennsylvania\* 4981. Scranton City, Pennsylvania\* 4982. Snyder County, Pennsylvania\* 4983. Somerset County, Pennsylvania\* 4984. State College borough, Pennsylvania\* 4985. Susquehanna County, Pennsylvania\* 4986. Tioga County, Pennsylvania\* 4987. Union County, Pennsylvania\* 4988. Upper Darby township, Pennsylvania\* 4989. Upper Merion township, Pennsylvania\* 4990. Venango County, Pennsylvania\* 4991. Warminster township, Pennsylvania\* 4992. Warren County, Pennsylvania\* 4993. Washington County, Pennsylvania\* 4994. Wayne County, Pennsylvania\* 4995. Westmoreland County, Pennsylvania\* 4996. Wilkes-Barre City, Pennsylvania\* 4997. York City, Pennsylvania\*

4998. York County, Pennsylvania\* 4999. Adjuntas Municipio, Puerto Rico 5000. Aguada Municipio, Puerto Rico\* 5001. Aguadilla Municipio, Puerto Rico\* 5002. Aguas Buenas Municipio, Puerto Rico 5003. Aibonito Municipio, Puerto Rico 5004. Añasco Municipio, Puerto Rico 5005. Arecibo Municipio, Puerto Rico\* 5006. Arroyo Municipio, Puerto Rico 5007. Barceloneta Municipio, Puerto Rico 5008. Barranquitas Municipio, Puerto Rico 5009. Bayamón Municipio, Puerto Rico\* 5010. Cabo Rojo Municipio, Puerto Rico\* 5011. Caguas Municipio, Puerto Rico\* 5012. Camuy Municipio, Puerto Rico\* 5013. Canóvanas Municipio, Puerto Rico\* 5014. Carolina Municipio, Puerto Rico\* 5015. Cataño Municipio, Puerto Rico 5016. Cayey Municipio, Puerto Rico\* 5017. Ceiba Municipio, Puerto Rico 5018. Ciales Municipio, Puerto Rico 5019. Cidra Municipio, Puerto Rico\* 5020. Coamo Municipio, Puerto Rico\* 5021. Comerío Municipio, Puerto Rico 5022. Corozal Municipio, Puerto Rico\*

5023. Dorado Municipio, Puerto Rico\* 5024. Fajardo Municipio, Puerto Rico 5025. Florida Municipio, Puerto Rico 5026. Guánica Municipio, Puerto Rico 5027. Guayama Municipio, Puerto Rico\* 5028. Guayanilla Municipio, Puerto Rico 5029. Guaynabo Municipio, Puerto Rico\* 5030. Gurabo Municipio. Puerto Rico\* 5031. Hatillo Municipio, Puerto Rico\* 5032. Hormigueros Municipio, Puerto Rico 5033. Humacao Municipio, Puerto Rico\* 5034. Isabela Municipio, Puerto Rico\* 5035. Jayuya Municipio, Puerto Rico 5036. Juana Díaz Municipio, Puerto Rico\* 5037. Juncos Municipio, Puerto Rico\* 5038. Lajas Municipio, Puerto Rico 5039. Lares Municipio, Puerto Rico 5040. Las Piedras Municipio, Puerto Rico\* 5041. Loíza Municipio, Puerto Rico 5042. Luquillo Municipio, Puerto Rico 5043. Manatí Municipio, Puerto Rico\* 5044. Maunabo Municipio, Puerto Rico 5045. Mayagüez Municipio, Puerto Rico\* 5046. Moca Municipio, Puerto Rico\* 5047. Morovis Municipio, Puerto Rico\*



5048. Naguabo Municipio, Puerto Rico 5049. Naranjito Municipio, Puerto Rico 5050. Orocovis Municipio, Puerto Rico 5051. Patillas Municipio, Puerto Rico 5052. Peñuelas Municipio, Puerto Rico 5053. Ponce Municipio, Puerto Rico\* 5054. Quebradillas Municipio, Puerto Rico 5055. Rincón Municipio, Puerto Rico 5056. Río Grande Municipio, Puerto Rico\* 5057. Sabana Grande Municipio, Puerto Rico 5058. Salinas Municipio, Puerto Rico 5059. San Germán Municipio, Puerto Rico\* 5060. San Juan Municipio, Puerto Rico\* 5061. San Lorenzo Municipio, Puerto Rico\* 5062. San Sebastián Municipio, Puerto Rico\* 5063. Santa Isabel Municipio, Puerto Rico 5064. Toa Alta Municipio, Puerto Rico\* 5065. Toa Baja Municipio, Puerto Rico\* 5066. Trujillo Alto Municipio, Puerto Rico\* 5067. Utuado Municipio, Puerto Rico 5068. Vega Alta Municipio, Puerto Rico\* 5069. Vega Baja Municipio, Puerto Rico\* 5070. Villalba Municipio, Puerto Rico 5071. Yabucoa Municipio, Puerto Rico\* 5072. Yauco Municipio, Puerto Rico\*

5073. Abbeville County, South Carolina 5074. Anderson City, South Carolina 5075. Bamberg County, South Carolina 5076. Barnwell County, South Carolina 5077. Beaufort City, South Carolina 5078. Bluffton town, South Carolina 5079. Calhoun County, South Carolina 5080. Cayce City, South Carolina 5081. Clemson City, South Carolina 5082. Conway City, South Carolina 5083. Easley City, South Carolina 5084. Edgefield County, South Carolina 5085. Fairfield County, South Carolina 5086. Forest Acres City, South Carolina 5087. Fort Mill town, South Carolina 5088. Fountain Inn City, South Carolina 5089. Gaffney City, South Carolina 5090. Greenwood City, South Carolina 5091. Hampton County, South Carolina 5092. Hanahan City, South Carolina 5093. Irmo town, South Carolina 5094. James Island town, South Carolina 5095. Lee County, South Carolina 5096. Lexington town, South Carolina 5097. Marlboro County, South Carolina

Carolina 5099. Moncks Corner town, South Carolina 5100. Newberry City, South Carolina 5101. North Augusta City, South Carolina 5102. North Myrtle Beach City, South Carolina 5103. Orangeburg City, South Carolina 5104. Port Royal town, South Carolina 5105. Saluda County, South Carolina 5106. Simpsonville City, South Carolina 5107. Tega Cay City, South Carolina 5108. Union County, South Carolina 5109. West Columbia City, South Carolina 5110. Aiken City, South Carolina\* 5111. Aiken County, South Carolina\* 5112. Anderson County, South Carolina\* 5113. Beaufort County, South Carolina\* 5114. Berkeley County, South Carolina\* 5115. Charleston City, South Carolina\* 5116. Charleston County, South Carolina\* 5117. Cherokee County, South Carolina\* 5118. Chester County, South Carolina\* 5119. Chesterfield County, South Carolina\* 5120. Clarendon County, South Carolina\* 5121. Colleton County, South Carolina\* 5122. Columbia City, South

5098. Mauldin City, South



Carolina\*

5123. Darlington County, South Carolina\* 5124. Dillon County, South Carolina\* 5125. Dorchester County, South Carolina\* 5126. Florence City, South Carolina\* 5127. Florence County, South Carolina\* 5128. Georgetown County, South Carolina\* 5129. Goose Creek City, South Carolina\* 5130. Greenville City, South Carolina\* 5131. Greenville County, South Carolina\* 5132. Greenwood County, South Carolina\* 5133. Greer City, South Carolina\* 5134. Hilton Head Island town, South Carolina\* 5135. Horry County, South Carolina\* 5136. Jasper County, South Carolina\* 5137. Kershaw County, South Carolina\* 5138. Lancaster County, South Carolina\* 5139. Laurens County, South Carolina\* 5140. Lexington County, South Carolina\* 5141. Marion County, South Carolina\* 5142. Mount Pleasant town, South Carolina\* 5143. Myrtle Beach City, South Carolina\* 5144. Newberry County, South Carolina\* 5145. North Charleston City, South Carolina\* 5146. Oconee County, South Carolina\* 5147. Orangeburg County, South Carolina\*

5148. Pickens County, South Carolina\* 5149. Richland County, South Carolina\* 5150. Rock Hill City, South Carolina\* 5151. Spartanburg City, South Carolina\* 5152. Spartanburg County, South Carolina\* 5153. Summerville town, South Carolina\* 5154. Sumter City, South Carolina\* 5155. Sumter County, South Carolina\* 5156. Williamsburg County, South Carolina\* 5157. York County, South Carolina\* 5158. Aberdeen City, South Dakota 5159. Beadle County, South Dakota 5160. Box Elder City, South Dakota 5161. Brandon City, South Dakota 5162. Brookings City, South Dakota 5163. Butte County, South Dakota 5164. Clay County, South Dakota 5165. Codington County, South Dakota 5166. Davison County, South Dakota 5167. Hughes County, South Dakota 5168. Huron City, South Dakota 5169. Lake County, South Dakota 5170. Lawrence County, South Dakota 5171. Meade County, South Dakota 5172. Mitchell City, South Dakota

5173. Oglala Lakota County, South Dakota5174. Pierre City, South Dakota

- 5175. Roberts County, South Dakota
- 5176. Spearfish City, South Dakota
- 5177. Todd County, South Dakota
- 5178. Union County, South Dakota
- 5179. Vermillion City, South Dakota
- 5180. Watertown City, South Dakota
- 5181. Yankton City, South Dakota
- 5182. Yankton County, South Dakota
- 5183. Brookings County, South Dakota\*
- 5184. Brown County, South Dakota\*
- 5185. Lincoln County, South Dakota\*
- 5186. Minnehaha County, South Dakota\*
- 5187. Pennington County, South Dakota\*
- 5188. Rapid City City, South Dakota\*
- 5189. Sioux Falls City, South Dakota\*
- 5190. Arlington town, Tennessee
- 5191. Athens City, Tennessee
- 5192. Benton County, Tennessee 5193. Bledsoe County,
  - Tennessee
- 5194. Bristol City, Tennessee
- 5195. Cannon County, Tennessee 5196. Carroll County,
  - Tennessee
- 5197. Chester County, Tennessee5198. Clinton City, Tennessee5199. Collegedale City,

Tennessee



5200. Crockett County, Tennessee 5201. Crossville City, Tennessee 5202. Decatur County, Tennessee 5203. DeKalb County, Tennessee 5204. Dickson City, Tennessee 5205. Dyersburg City, Tennessee 5206. East Ridge City, Tennessee 5207. Elizabethton City, Tennessee 5208. Farragut town, Tennessee 5209. Fentress County, Tennessee 5210. Giles County, Tennessee 5211. Goodlettsville City, Tennessee 5212. Goodlettsville City, Tennessee 5213. Grainger County, Tennessee 5214. Greeneville town, Tennessee 5215. Grundy County, Tennessee 5216. Hardeman County, Tennessee 5217. Hardin County, Tennessee 5218. Hartsville/Trousdale County, Tennessee 5219. Haywood County, Tennessee 5220. Henderson County, Tennessee 5221. Hickman County, Tennessee 5222. Humphreys County, Tennessee 5223. Jackson County, Tennessee 5224. Johnson County, Tennessee 5225. Lakeland City, Tennessee

5226. Lauderdale County, Tennessee 5227. Lawrenceburg City, Tennessee 5228. Lewis County, Tennessee 5229. Lewisburg City, Tennessee 5230. Macon County, Tennessee 5231. Manchester City, Tennessee 5232. Marion County, Tennessee 5233. Martin City, Tennessee 5234. Maryville City, Tennessee 5235. McMinnville City, Tennessee 5236. McNairy County, Tennessee 5237. Meigs County, Tennessee 5238. Millington City, Tennessee 5239. Morgan County, Tennessee 5240. Nolensville town. Tennessee 5241. Oak Ridge City, Tennessee 5242. Overton County, Tennessee 5243. Paris City, Tennessee 5244. Polk County, Tennessee 5245. Portland City, Tennessee 5246. Red Bank City, Tennessee 5247. Scott County, Tennessee 5248. Sequatchie County, Tennessee 5249. Sevierville City, Tennessee 5250. Shelbyville City, Tennessee 5251. Smith County, Tennessee 5252. Soddy-Daisy City, Tennessee 5253. Springfield City, Tennessee

5254. Stewart County, Tennessee 5255. Tullahoma City, Tennessee 5256. Unicoi County, Tennessee 5257. Union City City, Tennessee 5258. Union County, Tennessee 5259. Wayne County, Tennessee 5260. White County, Tennessee 5261. White House City, Tennessee 5262. Anderson County, Tennessee\* 5263. Bartlett City, Tennessee\* 5264. Bedford County, Tennessee\* 5265. Blount County, Tennessee\* 5266. Bradley County, Tennessee\* 5267. Brentwood City, Tennessee\* 5268. Campbell County, Tennessee\* 5269. Carter County, Tennessee\* 5270. Chattanooga City, Tennessee\* 5271. Cheatham County, Tennessee\* 5272. Claiborne County, Tennessee\* 5273. Clarksville City, Tennessee\* 5274. Cleveland City, Tennessee\* 5275. Cocke County, Tennessee\* 5276. Coffee County, Tennessee\* 5277. Collierville town, Tennessee\* 5278. Columbia City, Tennessee\*

5279. Cookeville City, Tennessee\* 5280. Cumberland County, Tennessee\* 5281. Dickson County, Tennessee\* 5282. Dyer County, Tennessee\* 5283. Fayette County, Tennessee\* 5284. Franklin City, Tennessee\* 5285. Franklin County, Tennessee\* 5286. Gallatin City, Tennessee\* 5287. Germantown City, Tennessee\* 5288. Gibson County, Tennessee\* 5289. Greene County, Tennessee\* 5290. Hamblen County, Tennessee\* 5291. Hamilton County, Tennessee\* 5292. Hawkins County, Tennessee\* 5293. Hendersonville City, Tennessee\* 5294. Henry County, Tennessee\* 5295. Jackson City, Tennessee\* 5296. Jefferson County, Tennessee\* 5297. Johnson City City, Tennessee\* 5298. Kingsport City, Tennessee\* 5299. Knox County, Tennessee\* 5300. Knoxville City, Tennessee\* 5301. La Vergne City, Tennessee\* 5302. Lawrence County, Tennessee\* 5303. Lebanon City, Tennessee\*

5304. Lincoln County, Tennessee\* 5305. Loudon County, Tennessee\* 5306. Madison County, Tennessee\* 5307. Marshall County, Tennessee\* 5308. Maury County, Tennessee\* 5309. McMinn County, Tennessee\* 5310. Memphis City, Tennessee\* 5311. Monroe County, Tennessee\* 5312. Montgomery County, Tennessee\* 5313. Morristown City, Tennessee\* 5314. Mount Juliet City, Tennessee\* 5315. Murfreesboro City, Tennessee\* 5316. Nashville-Davidson metropolitan government, Tennessee\* 5317. Nashville-Davidson metropolitan government, Tennessee\* 5318. Obion County, Tennessee\* 5319. Putnam County, Tennessee\* 5320. Rhea County, Tennessee\* 5321. Roane County, Tennessee\* 5322. Robertson County, Tennessee\* 5323. Rutherford County, Tennessee\* 5324. Sevier County, Tennessee\* 5325. Shelby County, Tennessee\* 5326. Smyrna town, Tennessee\* 5327. Spring Hill City, Tennessee\*

5328. Sullivan County, Tennessee\* 5329. Sumner County, Tennessee\* 5330. Tipton County, Tennessee\* 5331. Warren County, Tennessee\* 5332. Washington County, Tennessee\* 5333. Weakley County, Tennessee\* 5334. Williamson County, Tennessee\* 5335. Wilson County, Tennessee\* 5336. Alpine City, Utah 5337. Bluffdale City, Utah 5338. Brigham City City, Utah 5339. Carbon County, Utah 5340. Cedar Hills City, Utah 5341. Centerville City, Utah 5342. Clinton City, Utah 5343. Duchesne County, Utah 5344. Emery County, Utah 5345. Farmington City, Utah 5346. Grantsville City, Utah 5347. Heber City, Utah 5348. Highland City, Utah 5349. Hurricane City, Utah 5350. Juab County, Utah 5351. Lindon City, Utah 5352. Magna metro township, Utah 5353. Mapleton City, Utah 5354. Millard County, Utah 5355. Morgan County, Utah 5356. North Logan City, Utah 5357. North Ogden City, Utah 5358. North Salt Lake City, Utah 5359. Payson City, Utah 5360. Pleasant View City, Utah 5361. San Juan County, Utah 5362. Santaquin City, Utah 5363. Sevier County, Utah 5364. Smithfield City, Utah 5365. South Ogden City, Utah 5366. South Salt Lake City, Utah

5367. Vernal City, Utah 5368. Vineyard town, Utah 5369. Washington City, Utah 5370. West Haven City, Utah 5371. West Point City, Utah 5372. Woods Cross City, Utah 5373. American Fork City, Utah\* 5374. Bountiful City, Utah\* 5375. Box Elder County, Utah\* 5376. Cache County, Utah\* 5377. Cedar City City, Utah\* 5378. Clearfield City, Utah\* 5379. Cottonwood Heights City, Utah\* 5380. Davis County, Utah\* 5381. Draper City, Utah\* 5382. Eagle Mountain City, Utah\* 5383. Herriman City, Utah\* 5384. Holladay City, Utah\* 5385. Iron County, Utah\* 5386. Kaysville City, Utah\* 5387. Kearns metro township, Utah\* 5388. Layton City, Utah\* 5389. Lehi City, Utah\* 5390. Logan City, Utah\* 5391. Midvale City, Utah\* 5392. Millcreek City, Utah\* 5393. Murray City, Utah\* 5394. Ogden City, Utah\* 5395. Orem City, Utah\* 5396. Pleasant Grove City, Utah\* 5397. Provo City, Utah\* 5398. Riverton City, Utah\* 5399. Roy City, Utah\* 5400. Salt Lake City City, Utah\* 5401. Salt Lake County, Utah\* 5402. Sandy City, Utah\* 5403. Sanpete County, Utah\* 5404. Saratoga Springs City, Utah\* 5405. South Jordan City, Utah\* 5406. Spanish Fork City, Utah\* 5407. Springville City, Utah\*

5408. St. George City, Utah\* 5409. Summit County, Utah\* 5410. Syracuse City, Utah\* 5411. Taylorsville City, Utah\* 5412. Tooele City, Utah\* 5413. Tooele County, Utah\* 5414. Uintah County, Utah\* 5415. Utah County, Utah\* 5416. Wasatch County, Utah\* 5417. Washington County, Utah\* 5418. Weber County, Utah\* 5419. West Jordan City, Utah\* 5420. West Valley City City, Utah\* 5421. Bennington town, Vermont 5422. Brattleboro town, Vermont 5423. Caledonia County, Vermont 5424. Colchester town, Vermont 5425. Essex Junction village, Vermont 5426. Essex town, Vermont 5427. Lamoille County, Vermont 5428. Milton town, Vermont 5429. Orange County, Vermont 5430. Orleans County, Vermont 5431. Rutland City, Vermont 5432. South Burlington City, Vermont 5433. Williston town, Vermont 5434. Addison County, Vermont\* 5435. Bennington County, Vermont\* 5436. Burlington City, Vermont\* 5437. Chittenden County, Vermont\* 5438. Franklin County, Vermont\* 5439. Rutland County, Vermont\* 5440. Washington County, Vermont\*

5441. Windham County, Vermont\* 5442. Windsor County, Vermont\* 5443. Alleghany County, Virginia 5444. Amelia County, Virginia 5445. Appomattox County, Virginia 5446. Bristol City, Virginia 5447. Brunswick County, Virginia 5448. Buchanan County, Virginia 5449. Buckingham County, Virginia 5450. Carroll County, Virginia 5451. Charlotte County, Virginia 5452. Christiansburg town, Virginia 5453. Clarke County, Virginia 5454. Colonial Heights City, Virginia 5455. Culpeper town, Virginia 5456. Dickenson County, Virginia 5457. Dinwiddie County, Virginia 5458. Essex County, Virginia 5459. Fairfax City, Virginia 5460. Falls Church City, Virginia 5461. Floyd County, Virginia 5462. Fluvanna County, Virginia 5463. Fredericksburg City, Virginia 5464. Front Royal town, Virginia 5465. Giles County, Virginia 5466. Goochland County, Virginia 5467. Grayson County, Virginia 5468. Greene County, Virginia 5469. Greensville County, Virginia 5470. Herndon town, Virginia



5472. King George County, Virginia 5473. King William County, Virginia 5474. Lancaster County, Virginia 5475. Lee County, Virginia 5476. Lunenburg County, Virginia 5477. Madison County, Virginia 5478. Manassas Park City, Virginia 5479. Martinsville City, Virginia 5480. Middlesex County, Virginia 5481. Nelson County, Virginia 5482. New Kent County, Virginia 5483. Northampton County, Virginia 5484. Northumberland County, Virginia 5485. Nottoway County, Virginia 5486. Page County, Virginia 5487. Patrick County, Virginia 5488. Poquoson City, Virginia 5489. Powhatan County, Virginia 5490. Prince Edward County, Virginia 5491. Purcellville town, Virginia 5492. Radford City, Virginia 5493. Rockbridge County, Virginia 5494. Russell County, Virginia 5495. Salem City, Virginia 5496. Scott County, Virginia 5497. Southampton County, Virginia 5498. Staunton City, Virginia 5499. Sussex County, Virginia 5500. Vienna town, Virginia 5501. Warrenton town, Virginia 5502. Waynesboro City, Virginia

5503. Westmoreland County, Virginia 5504. Williamsburg City, Virginia 5505. Winchester City, Virginia 5506. Wythe County, Virginia 5507. Accomack County, Virginia\* 5508. Albemarle County, Virginia\* 5509. Alexandria City, Virginia\* 5510. Amherst County, Virginia\* 5511. Arlington County, Virginia\* 5512. Augusta County, Virginia\* 5513. Bedford County, Virginia\* 5514. Blacksburg town, Virginia\* 5515. Botetourt County, Virginia\* 5516. Campbell County, Virginia\* 5517. Caroline County, Virginia\* 5518. Charlottesville City, Virginia\* 5519. Chesapeake City, Virginia\* 5520. Chesterfield County, Virginia\* 5521. Culpeper County, Virginia\* 5522. Danville City, Virginia\* 5523. Fairfax County, Virginia\* 5524. Fauquier County, Virginia\* 5525. Franklin County, Virginia\* 5526. Frederick County, Virginia\* 5527. Gloucester County, Virginia\* 5528. Halifax County, Virginia\* 5529. Hampton City, Virginia\* 5530. Hanover County, Virginia\* 5531. Harrisonburg City, Virginia\* 5532. Henrico County, Virginia\* 5533. Henry County, Virginia\* 5534. Isle of Wight County, Virginia\* 5535. James City County, Virginia\* 5536. Leesburg town, Virginia\* 5537. Loudoun County, Virginia\* 5538. Louisa County, Virginia\* 5539. Lynchburg City, Virginia\* 5540. Manassas City, Virginia\* 5541. Mecklenburg County, Virginia\* 5542. Montgomery County, Virginia\* 5543. Newport News City, Virginia\* 5544. Norfolk City, Virginia\* 5545. Orange County, Virginia\* 5546. Petersburg City, Virginia\* 5547. Pittsylvania County, Virginia\* 5548. Portsmouth City, Virginia\* 5549. Prince George County, Virginia\* 5550. Prince William County, Virginia\* 5551. Pulaski County, Virginia\* 5552. Richmond City, Virginia\* 5553. Roanoke City, Virginia\* 5554. Roanoke County, Virginia\* 5555. Rockingham County, Virginia\* 5556. Shenandoah County, Virginia\*

5557. Smyth County, Virginia\* 5558. Spotsylvania County, Virginia\* 5559. Stafford County, Virginia\* 5560. Suffolk City, Virginia\* 5561. Tazewell County, Virginia\* 5562. Virginia Beach City, Virginia\* 5563. Warren County, Virginia\* 5564. Washington County, Virginia\* 5565. Wise County, Virginia\* 5566. York County, Virginia\* 5567. Aberdeen City, Washington 5568. Adams County, Washington 5569. Anacortes City, Washington 5570. Arlington City, Washington 5571. Asotin County, Washington 5572. Bainbridge Island City, Washington 5573. Battle Ground City, Washington 5574. Bonney Lake City, Washington 5575. Camas City, Washington 5576. Centralia City, Washington 5577. Cheney City, Washington 5578. Covington City, Washington 5579. East Wenatchee City, Washington 5580. Edgewood City, Washington 5581. Ellensburg City, Washington 5582. Enumclaw City, Washington 5583. Ferndale City, Washington 5584. Fife City, Washington

5585. Gig Harbor City, Washington 5586. Grandview City, Washington 5587. Kelso City, Washington 5588. Kenmore City, Washington 5589. Klickitat County, Washington 5590. Lake Forest Park City, Washington 5591. Liberty Lake City, Washington 5592. Lincoln County, Washington 5593. Lynden City, Washington 5594. Maple Valley City, Washington 5595. Mercer Island City, Washington 5596. Mill Creek City, Washington 5597. Monroe City, Washington 5598. Moses Lake City, Washington 5599. Mountlake Terrace City, Washington 5600. Mukilteo City, Washington 5601. Newcastle City, Washington 5602. Oak Harbor City, Washington 5603. Pacific County, Washington 5604. Pend Oreille County, Washington 5605. Port Angeles City, Washington 5606. Port Orchard City, Washington 5607. Poulsbo City, Washington 5608. San Juan County, Washington 5609. SeaTac City, Washington 5610. Sedro-Woolley City, Washington

5611. Shelton City, Washington 5612. Skamania County, Washington 5613. Snohomish City, Washington 5614. Snoqualmie City, Washington 5615. Sumner City, Washington 5616. Sunnyside City, Washington 5617. Tukwila City, Washington 5618. Tumwater City, Washington 5619. Washougal City, Washington 5620. West Richland City, Washington 5621. Woodinville City, Washington 5622. Auburn City, Washington\* 5623. Bellevue City, Washington\* 5624. Bellingham City, Washington\* 5625. Benton County, Washington\* 5626. Bothell City, Washington\* 5627. Bremerton City, Washington\* 5628. Burien City, Washington\* 5629. Chelan County, Washington\* 5630. Clallam County, Washington\* 5631. Clark County, Washington\* 5632. Cowlitz County, Washington\* 5633. Des Moines City, Washington\* 5634. Douglas County, Washington\* 5635. Edmonds City, Washington\*

I-63

5636. Everett City, Washington\* 5637. Federal Way City, Washington\* 5638. Franklin County, Washington\* 5639. Grant County, Washington\* 5640. Grays Harbor County, Washington\* 5641. Island County, Washington\* 5642. Issaquah City, Washington\* 5643. Jefferson County, Washington\* 5644. Kennewick City, Washington\* 5645. Kent City, Washington\* 5646. King County, Washington\* 5647. Kirkland City, Washington\* 5648. Kitsap County, Washington\* 5649. Kittitas County, Washington\* 5650. Lacey City, Washington\* 5651. Lake Stevens City, Washington\* 5652. Lakewood City, Washington\* 5653. Lewis County, Washington\* 5654. Longview City, Washington\* 5655. Lynnwood City, Washington\* 5656. Marysville City, Washington\* 5657. Mason County, Washington\* 5658. Mount Vernon City, Washington\* 5659. Okanogan County, Washington\* 5660. Olympia City, Washington\* 5661. Pasco City, Washington\*

5662. Pierce County, Washington\* 5663. Pullman City, Washington\* 5664. Puyallup City, Washington\* 5665. Redmond City, Washington\* 5666. Renton City, Washington\* 5667. Richland City, Washington\* 5668. Sammamish City, Washington\* 5669. Seattle City, Washington\* 5670. Shoreline City, Washington\* 5671. Skagit County, Washington\* 5672. Snohomish County, Washington\* 5673. Spokane City, Washington\* 5674. Spokane County, Washington\* 5675. Spokane Valley City, Washington\* 5676. Stevens County, Washington\* 5677. Tacoma City, Washington\* 5678. Thurston County, Washington\* 5679. University Place City, Washington\* 5680. Vancouver City, Washington\* 5681. Walla Walla City, Washington\* 5682. Walla Walla County, Washington\* 5683. Wenatchee City, Washington\* 5684. Whatcom County, Washington\* 5685. Whitman County, Washington\* 5686. Yakima City, Washington\*

5687. Yakima County, Washington\* 5688. Adams County, Wisconsin 5689. Allouez village, Wisconsin 5690. Ashland County, Wisconsin 5691. Ashwaubenon village, Wisconsin 5692. Baraboo City, Wisconsin 5693. Bayfield County, Wisconsin 5694. Beaver Dam City, Wisconsin 5695. Bellevue village, Wisconsin 5696. Brown Deer village, Wisconsin 5697. Buffalo County, Wisconsin 5698. Burlington City, Wisconsin 5699. Burnett County, Wisconsin 5700. Caledonia village, Wisconsin 5701. Cedarburg City, Wisconsin 5702. Chippewa Falls City, Wisconsin 5703. Crawford County, Wisconsin 5704. Cudahy City, Wisconsin 5705. De Pere City, Wisconsin 5706. DeForest village, Wisconsin 5707. Door County, Wisconsin 5708. Elkhorn City, Wisconsin 5709. Fort Atkinson City, Wisconsin 5710. Fox Crossing village, Wisconsin 5711. Germantown village, Wisconsin 5712. Glendale City, Wisconsin 5713. Grafton village, Wisconsin 5714. Grand Chute town, Wisconsin



5715. Green Lake County, Wisconsin 5716. Greendale village, Wisconsin 5717. Greenville town. Wisconsin 5718. Harrison village, Wisconsin 5719. Hartford City, Wisconsin 5720. Hobart village, Wisconsin 5721. Holmen village, Wisconsin 5722. Howard village, Wisconsin 5723. Hudson City, Wisconsin 5724. Iowa County, Wisconsin 5725. Jackson County, Wisconsin 5726. Juneau County, Wisconsin 5727. Kaukauna City, Wisconsin 5728. Kewaunee County, Wisconsin 5729. Lafayette County, Wisconsin 5730. Langlade County, Wisconsin 5731. Lincoln County, Wisconsin 5732. Lisbon town, Wisconsin 5733. Little Chute village, Wisconsin 5734. Marinette City, Wisconsin 5735. Marquette County, Wisconsin 5736. Marshfield City, Wisconsin 5737. Menasha City, Wisconsin 5738. Menomonie City, Wisconsin 5739. Mequon City, Wisconsin 5740. Middleton City, Wisconsin 5741. Monroe City, Wisconsin 5742. Mount Pleasant village, Wisconsin

5743. Muskego City, Wisconsin 5744. Neenah City, Wisconsin 5745. Oconomowoc City, Wisconsin 5746. Onalaska City, Wisconsin 5747. Oregon village, Wisconsin 5748. Pewaukee City, Wisconsin 5749. Platteville City, Wisconsin 5750. Pleasant Prairie village, Wisconsin 5751. Plover village, Wisconsin 5752. Port Washington City, Wisconsin 5753. Portage City, Wisconsin 5754. Price County, Wisconsin 5755. Richfield village, Wisconsin 5756. Richland County, Wisconsin 5757. River Falls City, Wisconsin 5758. Rusk County, Wisconsin 5759. Salem Lakes village, Wisconsin 5760. Sawyer County, Wisconsin 5761. Shorewood village, Wisconsin 5762. South Milwaukee City, Wisconsin 5763. Stevens Point City, Wisconsin 5764. Stoughton City, Wisconsin 5765. Suamico village, Wisconsin 5766. Superior City, Wisconsin 5767. Sussex village, Wisconsin 5768. Taylor County, Wisconsin 5769. Trempealeau County, Wisconsin

5770. Two Rivers City, Wisconsin 5771. Verona City, Wisconsin 5772. Vilas County, Wisconsin 5773. Washburn County, Wisconsin 5774. Watertown City, Wisconsin 5775. Waunakee village, Wisconsin 5776. Waupun City, Wisconsin 5777. Waushara County, Wisconsin 5778. Weston village, Wisconsin 5779. Whitefish Bay village, Wisconsin 5780. Whitewater City, Wisconsin 5781. Wisconsin Rapids City, Wisconsin 5782. Appleton City, Wisconsin\* 5783. Barron County, Wisconsin\* 5784. Beloit City, Wisconsin\* 5785. Brookfield City, Wisconsin\* 5786. Brown County, Wisconsin\* 5787. Calumet County, Wisconsin\* 5788. Chippewa County, Wisconsin\* 5789. Clark County, Wisconsin\* 5790. Columbia County, Wisconsin\* 5791. Dane County, Wisconsin\* 5792. Dodge County, Wisconsin\* 5793. Douglas County, Wisconsin\* 5794. Dunn County, Wisconsin\* 5795. Eau Claire City, Wisconsin\* 5796. Eau Claire County, Wisconsin\*

5797. Fitchburg City, Wisconsin\* 5798. Fond du Lac City, Wisconsin\* 5799. Fond du Lac County, Wisconsin\* 5800. Franklin City, Wisconsin\* 5801. Grant County, Wisconsin\* 5802. Green Bay City, Wisconsin\* 5803. Green County, Wisconsin\* 5804. Greenfield City, Wisconsin\* 5805. Janesville City, Wisconsin\* 5806. Jefferson County, Wisconsin\* 5807. Kenosha City, Wisconsin\* 5808. Kenosha County, Wisconsin\* 5809. La Crosse City, Wisconsin\* 5810. La Crosse County, Wisconsin\* 5811. Madison City, Wisconsin\* 5812. Manitowoc City, Wisconsin\* 5813. Manitowoc County, Wisconsin\* 5814. Marathon County, Wisconsin\* 5815. Marinette County, Wisconsin\* 5816. Menomonee Falls village, Wisconsin\* 5817. Milwaukee City, Wisconsin\* 5818. Milwaukee County, Wisconsin\* 5819. Monroe County, Wisconsin\* 5820. New Berlin City, Wisconsin\* 5821. Oak Creek City, Wisconsin\*

5822. Oconto County, Wisconsin\* 5823. Oneida County, Wisconsin\* 5824. Oshkosh City, Wisconsin\* 5825. Outagamie County, Wisconsin\* 5826. Ozaukee County, Wisconsin\* 5827. Pierce County, Wisconsin\* 5828. Polk County, Wisconsin\* 5829. Portage County, Wisconsin\* 5830. Racine City, Wisconsin\* 5831. Racine County, Wisconsin\* 5832. Rock County, Wisconsin\* 5833. Sauk County, Wisconsin\* 5834. Shawano County, Wisconsin\* 5835. Sheboygan City, Wisconsin\* 5836. Sheboygan County, Wisconsin\* 5837. St. Croix County, Wisconsin\* 5838. Sun Prairie City, Wisconsin\* 5839. Vernon County, Wisconsin\* 5840. Walworth County, Wisconsin\* 5841. Washington County, Wisconsin\* 5842. Waukesha City, Wisconsin\* 5843. Waukesha County, Wisconsin\* 5844. Waupaca County, Wisconsin\* 5845. Wausau City, Wisconsin\* 5846. Wauwatosa City, Wisconsin\*

5847. West Allis City, Wisconsin\* 5848. West Bend City, Wisconsin\* 5849. Winnebago County, Wisconsin\* 5850. Wood County, Wisconsin\* 5851. Big Horn County, Wyoming 5852. Carbon County, Wyoming 5853. Converse County, Wyoming 5854. Evanston City, Wyoming 5855. Goshen County, Wyoming 5856. Green River City, Wyoming 5857. Jackson town, Wyoming 5858. Lincoln County, Wyoming 5859. Park County, Wyoming 5860. Riverton City, Wyoming 5861. Rock Springs City, Wyoming 5862. Sheridan City, Wyoming 5863. Teton County, Wyoming 5864. Uinta County, Wyoming 5865. Albany County, Wyoming\* 5866. Campbell County, Wyoming\* 5867. Casper City, Wyoming\* 5868. Cheyenne City, Wyoming\* 5869. Fremont County, Wyoming\* 5870. Gillette City, Wyoming\* 5871. Laramie City, Wyoming\* 5872. Laramie County, Wyoming\* 5873. Natrona County, Wyoming\* 5874. Sheridan County, Wyoming\* 5875. Sweetwater County, Wyoming\*



# <u>Exhibit J</u> Teva's Subsidiaries, Affiliates, and Joint Ventures

The following includes a list of Teva's current indirect parents, subsidiaries, affiliates, and joint ventures. Teva made reasonable efforts to identify all current indirect parents, subsidiaries, affiliates, and joint ventures and believes this list is complete.

- 1. 10009474 Canada Inc.
- 2. 1453350 Ontario Inc.
- 3. 9985247 Canada Inc.
- 4. Abic Investment (1959) Ltd.
- 5. Abic Ltd.
- 6. AbZ-Pharma GmbH
- 7. Actavis d.o.o. Belgrade
- 8. Actavis Dutch Holding B.V.
- 9. Actavis Elizabeth LLC
- 10. Actavis Finance LLC
- 11. Actavis Group PTC ehf.
- 12. Actavis Holdco US, Inc.
- 13. Actavis Kadian LLC
- 14. Actavis Laboratories FL, Inc.
- 15. Actavis Laboratories UT, Inc.
- 16. Actavis Limited
- 17. Actavis LLC
- 18. Actavis Mid Atlantic LLC
- 19. Actavis Pharma S. de R.L. de C.V.
- 20. Actavis Pharma, Inc.
- 21. Actavis Pharmaceuticals NJ, Inc.
- 22. Actavis Puerto Rico Holdings Inc.
- 23. Actavis South Atlantic LLC
- 24. Actavis Totowa LLC
- 25. Actavis Ukraine LLC
- 26. Actavis US Holding LLC
- 27. Anda Holdco Corp.
- 28. Anda Marketing, Inc.
- 29. Anda Pharmaceuticals, Inc.
- 30. Anda Puerto Rico Inc.
- 31. Anda Veterinary Supply, Inc.
- 32. Anda, Inc.
- 33. Andrx LLC
- 34. Anesta LLC
- 35. Arana Therapeutics, Inc.

- 36. Asaph II B.V.
- 37. Assia Chemical Industries Ltd.
- 38. Auspex Pharmaceuticals, Inc.
- 39. Balkanpharma Dupnitsa AD
- 40. Barr International Services, Inc.
- 41. Barr Laboratories, Inc.
- 42. Barr Pharmaceuticals, LLC
- 43. Cephalon (UK) Limited
- 44. Cephalon Australia (VIC) Pty Ltd
- 45. Cephalon Clinical Partners, LP
- 46. Cephalon Development Corporation
- 47. Cephalon LLC
- 48. CIMA Labs Inc.
- 49. Circa Pharmaceuticals West, Inc.
- 50. Cobalt Laboratories LLC
- 51. Copper Acquisition Corp.
- 52. Coventry Acquisition, LLC
- 53. Cupric Holding Co. LLC
- 54. Cybear, LLC
- 55. Doral Manufacturing, Inc.
- 56. East End Insurance, Ltd
- 57. FEI Products, LLC
- 58. Gecko Health Innovations, Inc.
- 59. GeminX Pharmaceuticals Canada, Inc
- 60. Genchem Pharma LLC
- 61. Goldline Laboratories, Inc.
- 62. Inmobiliaria Lemery, S.A. de C.V.
- 63. INSPIRE INCUBATOR, LIMITED PARTNERSHIP
- 64. IVAX (Bermuda) Ltd.
- 65. IVAX Argentina S.A.
- 66. IVAX Far East, Inc.
- 67. IVAX Holdings C.I.
- 68. IVAX International B.V.
- 69. IVAX Laboratories Puerto Rico, Inc.



70. IVAX LLC 71. IVAX Pharmaceuticals B.V. 72. IVAX Pharmaceuticals Caribe, Inc. 73. IVAX Pharmaceuticals Mexico, S.A. de C.V. 74. IVAX Pharmaceuticals NV, LLC 75. IVAX Pharmaceuticals, LLC 76. IVAX Specialty Chemicals Sub, LLC 77. IVAX UK Limited 78. Kilburn B.V. 79. Laboratorio Chile, S.A. 80. Laboratorios Davur S.L.U. 81. Labrys Biologics, Inc. 82. Lemery S.A. de C.V. 83. Limited Liability Company "Teva Ukraine" 84. Maancirkel Holding B.V. 85. Marsam Pharmaceuticals LLC 86. Med All Enterprise Consulting (Shanghai) Co.,Limited 87. Mepha Investigação, Desenvolvimento e Fabricação Farmacêutica, Lda. 88. Mepha Pharma AG 89. Mepha Schweiz AG 90. Merckle GmbH 91. MicroDose Therapeutx, Inc. 92. MORIAH BIOTECHNOLOGY LTD 93. Norton (Waterford) Limited 94. Norton Healthcare (1998) Limited 95. Norton Healthcare Limited 96. Novopharm Holdings, Inc. 97. NT Pharma Canada Ltd. 98. Nupathe Inc. 99. Nuvelution TS Pharma, Inc. 100.Odyssey Pharmaceuticals, Inc. 101.Oncotest Teva Ltd 102.Orvet UK 103.Patient Services and Solutions, Inc. 104.Pharma de Espana, Inc. 105.Pharmachemie (Proprietary) Limited 106.Pharmachemie B.V. 107.PharmaPlantex Limited

108.Pharmatrade S.A.

109.PharmNovo LLC 110.Plantex Ltd. 111.PLIVA d.o.o. SARAJEVO 112.PLIVA HRVATSKA d.o.o. 113.PLIVA Ljubljana d.o.o. 114.Pliva Real Estate GmbH 115.PLIVA SKOPJE d.o.o. 116.PLIVA. Inc. 117.Plus Chemicals, branch of Teva Pharmaceuticals International GmbH 118.PT Actavis Indonesia 119.Rakepoll Holding B.V. 120.ratiopharm - Comercio e Industria de Produtos Farmaceuticos. Lda. 121.ratiopharm Arzneimittel Vertriebs-GmbH 122.ratiopharm España S.A. 123.ratiopharm GmbH 124.ratiopharm Immobilienverwaltung GmbH & Co. KG 125.ratiopharm Kazakhstan LLP 126. Representaciones E Investigaciones Medicas S.A. - also called RIMSA 127.Rise Healthcare Ltd 128. Royce Research and Development Limited Partner I 129.Salomon, Levin & Elstein Ltd. 130.Sicor de México S.A. de C.V. 131.Sicor Inc. 132. Sicor Società Italiana Corticosteroidi S.r.l. 133.Sindan-Pharma Srl 134.TAGCO Incorporated 135.TAPI Puerto Rico, Inc. 136.Teva API B.V. 137.Teva API Inc. 138. TEVA API INDIA Private Limited 139. Teva API Japan LTD. 140. Teva API Services Mexico, S.de R.L. de C.V. 141.Teva B.V. 142. Teva Biopharmaceuticals USA, Inc.

143. Teva Biotech GmbH



144. Teva Branded Pharmaceutical Products R&D. Inc. 145. Teva Canada Innovation G.P. - S.E.N.C. 146. TEVA CANADA LIMITED / TEVA CANADA LIMITEE 147. Teva Capital Services Switzerland, branch of Teva Pharmaceuticals International GmbH 148. Teva Czech Industries s.r.o. 149. Teva Denmark A/S 150. Teva Digital Health, Inc. 151. Teva Farmaceutica Ltda 152. Teva Finance Holding B.V. 153. Teva Finance Services II B.V. 154. Teva Finance Services LLC 155. Teva Finland Oy 156. Teva Global Products Limited Partnership 157.Teva GmbH 158. Teva Health GmbH 159. Teva Healthcare India Private Limited 160. Teva Holdco US, Inc. 161. Teva Holdings GK 162. Teva Holdings Ltd. 163. Teva İlaçları Sanayi ve Ticaret Anonim Sirketi 164. Teva India Private Limited **165.TEVA INVERSIONES Y** EXPORTACIONES SpA 166. Teva Investments (Pty) Ltd. 167. Teva Israel Ltd 168. Teva İstanbul İlaç San. Ve Tic. Ltd. Şti 169. Teva Italia S.r.l. 170. Teva Laboratoires 171. Teva Limited Liability Company 172. Teva Logistics Services B.V. 173. Teva Medical (Marketing) Ltd. 174. Teva Medical Ltd. 175. Teva Nechasim Ltd. 176. Teva Nederland B.V. 177. Teva Neuroscience. Inc.

178.Teva Norway AS (f.k.a. ratiopharm Norway AS)

179. TEVA OPERATIONS POLAND SPÓŁKA z OGRANICZONĄ **ODPOWIEDZIALNOŚCIĄ** 180. Teva Parenteral Medicines, Inc. 181.TEVA PERU S.A. 182. Teva Pharma - Produtos Farmacêuticos Lda 183. Teva Pharma (MS) Pty Ltd 184. Teva Pharma (New Zealand) Limited 185.Teva Pharma AG 186. Teva Pharma Australia Pty Ltd 187. Teva Pharma B.V. 188. Teva Pharma Belgium N.V. 189. Teva Pharma EAD 190. Teva Pharma Holdings Limited 191. Teva Pharma Iceland 192. Teva Pharma S.L.U. **193. TEVA PHARMA UK LIMITED** 194. Teva Pharmaceutical and Chemical Industries India Private Limited 195. Teva Pharmaceutical Finance Company B.V. 196. Teva Pharmaceutical Finance Company LLC 197. Teva Pharmaceutical Finance IV B.V. 198. Teva Pharmaceutical Finance IV. LLC 199. Teva Pharmaceutical Finance Netherlands II B.V. 200. Teva Pharmaceutical Finance Netherlands III B.V. 201. Teva Pharmaceutical Finance Netherlands IV B.V. 202. Teva Pharmaceutical Finance V B.V. 203. Teva Pharmaceutical Finance V, LLC 204. Teva Pharmaceutical Finance VI. LLC 205. Teva Pharmaceutical Industries Ltd. 206. Teva Pharmaceutical Information Consulting (Shanghai) Co., Ltd. 207. Teva Pharmaceutical Investments Singapore Pte. Ltd 208. Teva Pharmaceutical R&D LP **209.TEVA Pharmaceutical Works Private** Limited Company 210. Teva Pharmaceuticals Australia Pty Ltd 211. Teva Pharmaceuticals Colombia S.A.

212. Teva Pharmaceuticals CR. s.r.o.



213. Teva Pharmaceuticals Curacao N.V. 214. Teva Pharmaceuticals Europe B.V. 215. Teva Pharmaceuticals Finance Netherlands B.V. 216. Teva Pharmaceuticals International GmbH 217.TEVA Pharmaceuticals Mexico S.A. de C.V. 218. Teva Pharmaceuticals Panama, S.A 219. Teva Pharmaceuticals Polska spółka z ograniczoną odpowiedzialnością 220. Teva Pharmaceuticals S.R.L. 221.TEVA Pharmaceuticals Slovakia s.r.o. 222. Teva Pharmaceuticals USA, Inc. 223. Teva Pharmaceuticals, Inc. 224. Teva Puerto Rico LLC 225. Teva Respiratory, LLC 226. Teva Sales and Marketing, Inc. 227. Teva Santé SAS 228. Teva Sweden AB 229. Teva Takeda Pharma Ltd. 230. Teva Takeda Yakuhin Ltd. 231. Teva UK Holdings Limited 232. Teva UK Limited 233.TEVA Uruguay S.A. 234. Teva Women's Health, LLC 235. Tevamiri Limited 236. TEVAPHARM INDIA PRIVATE LTD. 237.TEVCO Incorporated 238.TPI U.S. Holdings, Inc. 239. Transpharm Logistik GmbH 240.UAB Teva Baltics 241. Valmed Pharmaceutical, Inc. 242. Watson Laboratories, Inc. 243. Watson Laboratories, Inc. 244. Watson Laboratories, LLC 245. Watson Management Corporation

# <u>Exhibit K</u> <u>Subdivision and Special District Settlement Participation Form</u>

Governmental Entity	State:
Authorized Official	
Address 1:	
Address 2:	
City, State, Zip:	
Phone:	
Email:	

The governmental entity identified above ("Governmental Entity"), in order to obtain and in consideration for the benefits provided to the Governmental Entity pursuant to the Agreement dated November 22, 2022 ("Teva Settlement"), and acting through the undersigned authorized official, hereby elects to participate in the Teva Settlement, release all Released Claims against all Released Entities, and agrees as follows.

- 1. The Governmental Entity is aware of and has reviewed the Teva Settlement, understands that all terms in this Election and Release have the meanings defined therein, and agrees that by this Election, the Governmental Entity elects to participate in the Teva Settlement as provided therein.
- 2. Following the execution of this Settlement Participation Form, the Governmental Entity shall comply with Section III.B of the Teva Settlement regarding Cessation of Litigation Activities.
- 3. The Governmental Entity shall, within 14 days of the Reference Date and prior to the filing of the Consent Judgment, file a request to dismiss with prejudice any Released Claims that it has filed. With respect to any Released Claims pending in In re National Prescription Opiate Litigation, MDL No. 2804, the Governmental Entity authorizes the Plaintiffs' Executive Committee to execute and file on behalf of the Governmental Entity a Stipulation of Dismissal With Prejudice substantially in the form found at [website link to national settlement website to be provided].
- 4. The Governmental Entity agrees to the terms of the Teva Settlement pertaining to Subdivisions as defined therein.
- 5. By agreeing to the terms of the Teva Settlement and becoming a Releasor, the Governmental Entity is entitled to the benefits provided therein, including, if applicable, monetary payments beginning after the Effective Date.
- 6. The Governmental Entity agrees to use any monies it receives through the Teva Settlement solely for the purposes provided therein.
- 7. The Governmental Entity submits to the jurisdiction of the court in the Governmental Entity's state where the Consent Judgment is filed for purposes limited to that court's



role as provided in, and for resolving disputes to the extent provided in, the Teva Settlement.

- 8. The Governmental Entity has the right to enforce the Teva Settlement as provided therein.
- 9. The Governmental Entity, as a Participating Subdivision or Participating Special District, hereby becomes a Releasor for all purposes in the Teva Settlement, including but not limited to all provisions of Section V (Release), and along with all departments, agencies, divisions, boards, commissions, districts, instrumentalities of any kind and attorneys, and any person in their official capacity elected or appointed to serve any of the foregoing and any agency, person, or other entity claiming by or through any of the foregoing, and any other entity identified in the definition of Releasor, provides for a release to the fullest extent of its authority. As a Releasor, the Governmental Entity hereby absolutely, unconditionally, and irrevocably covenants not to bring, file, or claim, or to cause, assist or permit to be brought, filed, or claimed, or to otherwise seek to establish liability for any Released Claims against any Released Entity in any forum whatsoever. The releases provided for in the Teva Settlement are intended by Released Entitles and the Governmental Entity to be broad and shall be interpreted so as to give the Released Entities the broadest possible bar against any liability relating in any way to Released Claims and extend to the full extent of the power of the Governmental Entity to release claims. The Teva Settlement shall be a complete bar to any Released Claim.
- 10. The Governmental Entity hereby takes on all rights and obligations of a Participating Subdivision or Participating Special District as set forth in the Teva Settlement.
- 11. In connection with the releases provided for in the Teva Settlement, each Governmental Entity expressly waives, releases, and forever discharges any and all provisions, rights, and benefits conferred by any law of any state or territory of the United States or other jurisdiction, or principle of common law, which is similar, comparable, or equivalent to § 1542 of the California Civil Code, which reads:

**General Release; extent.** A general release does not extend to claims that the creditor or releasing party does not know or suspect to exist in his or her favor at the time of executing the release that, if known by him or her, would have materially affected his or her settlement with the debtor or released party.

A Releasor may hereafter discover facts other than or different from those which it knows, believes, or assumes to be true with respect to the Released Claims, but each Governmental Entity hereby expressly waives and fully, finally, and forever settles, releases and discharges, upon the Effective Date, any and all Released Claims that may exist as of such date but which Releasors do not know or suspect to exist, whether through ignorance, oversight, error, negligence or through no fault whatsoever, and which, if known, would materially affect the Governmental Entities' decision to participate in the Teva Settlement.



12. Nothing herein is intended to modify in any way the terms of the Teva Settlement, to which Governmental Entity hereby agrees. To the extent this Election and Release is interpreted differently from the Teva Settlement in any respect, the Teva Settlement controls.

I have all necessary power and authorization to execute this Election and Release on behalf of the Governmental Entity.

Signature:	
Name:	
Title:	
Date:	

# EXHIBIT A

# <u>EXHIBIT L</u>

#### **Settlement Fund Administrator Terms**

#### I. Definitions

- A. This Settlement Fund Administrator Terms incorporates all defined terms in the Teva Settlement Agreement, unless otherwise defined herein, and shall be interpreted in a manner consistent with the Teva Settlement Agreement.
- B. *Directed Trustee*. The banking institution where the Settlement Fund is established and which distributes the funds according to the instructions of the Directing Administrator.
- C. *Directing Administrator*. The institution or individual that fulfills the remaining obligations of the Settlement Fund Administrator, other than those performed by the Directed Trustee.
- D. *Settlement Fund Administrator*. The Directed Trustee together with the Directing Administrator (collectively referred to as the "Settlement Fund Administrators").

#### II. Establishment of the Settlement Fund Administrator

- A. Selection of the Settlement Fund Administrators.
  - i. The duties of the Settlement Fund Administrator under the Teva Settlement Agreement will be divided between Directed Trustee and Directing Administrator. These may be the same or different entities.
  - ii. The Directed Trustee and Directing Administrator will each be selected by agreement between Teva and the Enforcement Committee.
  - iii. Within sixty (60) calendar days of the selection of the Settlement Fund Administrators, unless such time is extended by written agreement of Teva and the Enforcement Committee, contracts shall be negotiated and finalized with the Directed Trustee and Directing Administrator.
  - iv. The terms of the Directed Trustee and Directing Administrator shall be for the duration of the Teva Settlement Agreement or as otherwise specified in the contract executed with such entity, unless the Directed Trustee or the Directing Administrator is removed pursuant to Section II.C below.
  - v. To promote efficiencies, the Settlement Fund Administrators may place the Settlement Fund into a trust that also holds funds from the similar opioid settlements with Allergan, CVS, Walgreens, and Walmart. The Settlement Fund Administrators shall create subaccounts (or a similar structure) within the trust to separate funds paid by Teva from funds paid by other Defendants. The Settlement Fund Administrators may also create additional subaccounts to separate funds paid by Teva. Interest earned by the trust shall be accounted by subaccount.



- B. Governance of the Settlement Fund Administrators.
  - i. The Settlement Fund Administrators will act as independent and neutral third parties to determine the Annual Payment; administer and disburse funds from the Abatement Accounts Fund, State Fund, Subdivision Fund, Additional Restitution Amount, and Product Cash Conversion Amount; and perform other duties as described below and in the Teva Settlement Agreement.
  - ii. All parties to the Teva Settlement Agreement are entitled to rely upon information received from the Settlement Fund Administrators, whether in oral, written, or other form. No Party to the Teva Settlement Agreement shall have any liability (whether direct or indirect, in contract or tort or otherwise) to any party for or in connection with any action taken or not taken by the Settlement Fund Administrators. In addition, no Party to the Teva Settlement Agreement shall have any liability (whether direct or indirect, in contract or tort or otherwise) to any party for or in connection with any action taken or not taken by Teva based on incorrect, inaccurate, incomplete or otherwise erroneous information or data provided by the Settlement Fund Administrators. For the avoidance of doubt, nothing in this paragraph alters Sections I to XVI of the Teva Settlement Agreement or any of the exhibits therein.
- C. Removal of the Settlement Fund Administrators.
  - i. The Directed Trustee or Directing Administrator may be removed upon agreement between Teva and the Enforcement Committee. The contracts with each entity shall describe the process for removing that entity.
  - ii. Disputes regarding the performance and/or removal of the Settlement Fund Administrators will be resolved by the National Arbitration Panel in accordance with Section XV.G of the Teva Settlement Agreement.
- D. Funding of the Settlement Fund Administrators.
  - i. The costs and fees associated with or arising out of the duties of the Settlement Fund Administrators shall be paid first from the interest accrued in the Teva and Allergan subaccounts holding the Settlement Fund.
  - ii. To promote efficiencies, Teva and Allergan have chosen to use one of more of the same Settlement Fund Administrators as CVS, Walgreens, and Walmart for purposes of their similar opioid settlements. Each Settlement Fund Administrator shall treat its costs and fees relevant to the opioid settlement of Teva, Allergan, CVS, Walgreens, and Walmart as joint costs and fees shared among each defendant retaining it ("Joint Costs and Fees"), except for costs and fees performed out of the scope of the contract covering the joint engagement. For the years that Settlement Fund Administrators are used for the Teva Settlement Agreement, the following



percentages of the Joint Costs and Fees will be attributed to the Teva and Allergan Settlement Agreements:

Payment Years 1-6:	40%
Payment Year 7:	50%
Payment Years 8-10:	33 1/3%
Payment Years 11-13:	50%

- iii. In the event that the costs and fees of the Settlement Fund Administrators allocated to the Teva and Allergan settlements exceeds the accrued interest available in the Teva and Allergan subaccounts, one-third of the additional amount shall be paid by Teva, one-third shall paid by Allergan and one-third shall be paid out of the Settlement Fund pursuant to Section VI.C of the Teva Settlement Agreement until the disbursement of Allergan's final payment. After the disbursement of Allergan's final payment, Teva shall pay one-half of the amount not covered by the accrued interest and one-half shall be paid out of the Settlement Fund. Teva will pay its amount to the Settlement Fund Administrators within 30 days of being notified by the Settlement Fund Administrators that the accrued interest is insufficient to pay the fees owed.
- iv. Teva shall not be responsible for any portion of any other Defendants' allocated share of the Joint Costs and Fees. For the years that Teva is not utilizing the Settlement Fund Administrators, it will not be responsible for any costs.
- v. Representatives of the Enforcement Committee and Teva shall negotiate a budget with the Settlement Fund Administrators, which shall be dependent on the scope of services, the number and timing of distributions from the Settlement Fund, and the reporting requirements. Representatives of the Enforcement Committee and Teva have the right to review the costs and fees of the Settlement Fund Administrators prior to payment and upon request. The deadlines and grounds for reviewing and objecting to such costs and fees will be established in the contracts executed with each of the Directed Trustee and Directing Administrator. Disputes regarding the payment of such costs and fees will be resolved by the National Arbitration Panel in accordance with Section XV.G of the Teva Settlement Agreement.

# III. Participation in the Teva Settlement Agreement

# A. Repository for Settlement Participation Forms.

i. The Directing Administrator is responsible for receiving and preserving the Settlement Participation Forms pursuant to Sections X.B, X.C, X.J, and X.K of the Teva Settlement Agreement. The Directing Administrator is responsible for ensuring newly received forms are properly executed. For forms executed and accepted prior to the retention of the Directing Administrator, the Directing Administrator shall rely on information provided by the Implementation Administrator as to the proper execution of the forms unless it is provided information that indicates such information is incorrect.

- ii. Within sixty (60) calendar days of its retention, the Directing Administrator shall establish a process to receive, preserve, and review the Settlement Participation Forms.
- iii. The Directing Administrator will make the Settlement Participation Forms available to Teva, the Enforcement Committee, and the Settling States through an online platform. If the requirements for preserving and making available the Settlement Participation Forms change, the Enforcement Committee will convey any new requirements to the Directing Administrator which will make the change.
- iv. The Directing Administrator shall promptly respond to requests by Teva, the Enforcement Committee, or the Settling States for information concerning the Settlement Participation Forms. The Directing Administrator will notify Teva and the Enforcement Committee on a regular basis when additional Settlement Participation Forms are submitted unless such information is readily available to the Parties on the online platform established under Section III.A.iii, above.
- v. Upon reasonable request, the Directing Administrator shall provide reasonably available information to Settling States, Participating Subdivisions, Participating Special Districts, and the Cost and Expense Fund Administrator (as defined by Exhibit R of the Teva Settlement Agreement) relevant to calculating amounts owed under a State Back-Stop Agreement.

# **IV.** Calculation and Allocation of Payments.

# A. General Principles.

- i. This Section IV is intended to implement the relevant provisions of Sections I through XVI of the Teva Settlement Agreement and the exhibits therein. To the extent this Section IV conflicts with Sections I through XVI of the Teva Settlement Agreement and the exhibits therein, the Teva Settlement Agreement shall control.
- ii. The Settlement Fund Administrators are entitled to rely upon information received from the Parties to the Teva Settlement Agreement, whether in oral, written, or other form, for the purpose for which it was submitted, provided that such information is not disputed by another Party.
  - 1. Teva and a Settling State shall provide the Directing Administrator notice of agreement pursuant to Section I.22 of the Teva



Settlement Agreement to populations to be used for fire districts in the Settling State.

- Teva and a Settling State may inform the Directing Administrator that they agree the Settling State qualifies for Incentive Payment A. In such cases, such agreement shall satisfy the Directing Administrator's obligations to determine the Settling State's qualification for Incentive Payment A.
- iii. Teva and the Enforcement Committee may agree to some or all of the calculations and allocations set forth in this Section IV prior to the Directing Administrator making such determination. In such cases, they shall so inform the Directing Administrator and such agreement shall satisfy the Directing Administrator's obligations to determine such calculations and allocations unless the Directing Administrator is provided with information establishing that the agreed-upon calculation or allocation is inaccurate.
- iv. The Settling States have different requirements for how payments are made to the State and its Exhibit G Participants based on applicable State-Subdivision Agreements, Allocation Statutes, Statutory Trusts, State Back-Stop Agreements, fiscal laws, and other differences. The Directing Administrator shall ask the Attorney General's Office in each Settling State to: (a) inform it whether the State has a State-Subdivision Agreement, Allocation Statute, and/or Statutory Trust; (b) submit instructions on how payments are to be made to the State and its Exhibit G Participants; and (c) submit the State's Settlement Product Election forms under sections IX.D and F of the Teva Settlement Agreement and/or instructions on how any Settlement Product Cash Conversation Amount shall be distributed. Settling States that do not submit a Settlement Product Election form shall be deemed to have elected to receive the full Settlement Product Cash Conversion Amount. The Directing Administrator shall comply with such instructions so long as it is timely submitted and permissible under Sections I through XVI of the Teva Settlement Agreement and the exhibits therein.
  - 1. A Settling State may choose to have all funds for the State and its Exhibit G Participants paid to one or more trust funds (such as a Qualified Settlement Fund or similar fund) or state accounts, which in turn will make payments to the State and its Exhibit G Participants in a manner that complies with all provisions of Sections I through XVI of the Teva Settlement Agreement and the exhibits therein.
  - 2. An Exhibit G Participant may timely choose to make a voluntary redistribution as provided by Section VIII.E.3 of the Teva Settlement Agreement by providing notice through the instructions provided by the Attorney General's Office for its State or by



providing notice directly to the Directing Administrator through the instructions provided by the Directing Administrator.

- 3. The Directing Administrator may rely on logistic information, like contact, bank account and tax identification number information, previously collected for purposes of the July 21, 2021 Distributor Settlement Agreement and/or July 21, 2021 Janssen Settlement Agreement for a Settling State and its Exhibit G Participants unless instructed otherwise by the Attorney General's Office.
- v. The Directing Administrator shall request any Settling State without a State-Subdivision Agreement, Allocation Statute, or Statutory Trust, to submit a designation of a lead State agency or other entity to serve as the single point of contact for that Settling State's funding requests from the Abatement Accounts Fund to comply with Section VIII.E.4.b of the Teva Settlement Agreement. The designated entity shall be the only entity authorized to request the Directing Administrator instruct the Directed Trustee to disburse from that Settling State's Abatement Accounts Fund. The Directing Administrator shall not instruct the Directed Trustee to disburse any moneys from these Settling States' Abatement Accounts Fund without such instructions.
- vi. In consultation with Teva and the Enforcement Committee, the Directing Administrator may set reasonable limits on the frequency with which it directs the Directed Trustee to make payments and may set other reasonable restrictions on complying with requests made by Settling States, their Participating Subdivisions, or their Participating Special Districts, to limit the burdens and costs imposed on the Settlement Fund Administrators.
- vii. The Settlement Fund Administrators may combine the payments under this Section IV with funds to be distributed by other comparable opioid settlements. In determining when payments for each Payment Year will be made, the Settlement Fund Administrators may take into account the timeline for the availability of disbursements under other comparable opioid settlements.
- B. Initial Year Payment.
  - i. If the condition set forth in Section XI.A of the Teva Settlement Agreement is met, the Payment Date for the Initial Year Payment is September 6, 2023, and the Settlement Fund Administrators shall provide the necessary wire instructions and W-9 form for the Settlement Fund to Teva by August 16, 2023. If wire instructions and/or a W-9 form are not provided to Teva by August 16. 2023, then the Payment Date for the Initial Year Payment is no later than twenty-one (21) days after Teva receives both the wire instructions and W-9 form.
  - ii. If, no later than August 7, 2023, Teva and the Enforcement Committee inform the Directing Administrator that they agree on the amount of the

August 17, 2023



Initial Year Payment and the Statewide Payment Amount for each Settling State, Teva shall pay the agreed-upon Initial Year Payment amount on the Payment Date and the Directing Administrator shall treat those amounts as the determination described in Section IV.B.iii, below.

- iii. If by August 7, 2023, Teva and the Enforcement Committee have not informed the Directing Administrator of agreed-upon amounts pursuant to Section IV.B.ii, above, the Directing Administrator shall determine the Initial Year Payment and Statewide Payment Amount for each Settling State.
  - The Directing Administrator shall determine the Initial Year Payment by calculating the total amount of the Base Payment due for the Initial Year to the Settling States. This is the Base Payment amount specified in Exhibit M-1 of the Teva Settlement Agreement for Payment Year 1, reduced by a) the shares for Non-Settling States provided in Exhibit F-2 of the Teva Settlement Agreement; and b) the difference between the excess amount Teva advanced for Implementation Costs and its one-third obligation for such costs as specified by Section VI.C of the Teva Settlement Agreement.
  - 2. The Directing Administrator shall determine each Settling State's Statewide Payment Amount using the allocation percentages in Exhibit F-2 of the Teva Settlement Agreement.
  - 3. The Directing Administrator shall give notice to Teva, the Settling States, and the Enforcement Committee of the amount of the Initial Year Payment, and the Statewide Payment Amount for each Settling State, and these notices shall be subject to dispute pursuant to the procedures provided by Section IV.D.i, below.
- iv. The Directing Administrator shall allocate the First Year Payment within the Settling States using the Statewide Payment Amount for each Settling State determined pursuant to Section IV.B.ii or Section IV.B.iii, above.
  - 1. The Directing Administrator shall determine the allocations of the Statewide Payment Amount within each Settling State pursuant to Section VIII.D, Section VIII.E, and Exhibit G of the Teva Settlement Agreement, taking into account the instructions it has received pursuant to Section IV.A.iv, above.
  - 2. If a Settling State and its Exhibit G Participants have reached consensus as to the intrastate allocation pursuant to Section VII.B.6 of the Teva Settlement Agreement, the Attorney General's Office in the Settling State shall so inform the Directing Administrator and such agreement shall satisfy the Directing Administrator's obligations under Section IV.B.iv.1, above.



- 3. If the Attorney's General Office in a Settling State does not inform the Directing Administrator that the Settling State and its Exhibit G Participants have reached consensus as to the intrastate allocation pursuant to Section VII.B.6 of the Teva Settlement Agreement, as soon as possible after making the determinations under Section IV.B.ii or Section IV.B.iii, above, the Directing Administrator shall give notice to the Settling States and their Exhibit G Participants of: (a) the amount to be received by each Settling State; (b) the amount to be received by the separate types of funds for each Settling State (if applicable); and (c) the amount to be received by each Settling State's Exhibit G Participants.
- v. The Directing Administrator shall provide instructions regarding the distribution of the Initial Year Payment to the Directed Trustee, consistent with the allocations determined in Section IV.B.iv, above, as soon as practicable; *provided, however*, the Directing Administrator shall not provide the instructions for an allocation for which notice is required pursuant to Section IV.B.iv.3, above, until the distribution is no longer subject to dispute pursuant to the procedures provided by Section IV.D, below.
- vi. The Directed Trustee shall distribute the funds consistent with the instructions it received pursuant to Section IV.B.v, above, on, or as soon as practicable after the Payment Date of the Initial Year Payment unless the requests made pursuant to Section IV.A.iv and .v, above, provide otherwise; provided, however, that for any Settling State where the Consent Judgment has not been entered as of the Payment Date, the funds allocable to that Settling State and its Exhibit G Participants shall not be transferred from the Settlement Fund or disbursed until ten (10) calendar days after the entry of the Consent Judgment in that State; provided *further* that any amounts allocated to a Participating Subdivision or Participating Special District that has not yet secured dismissal with prejudice of its lawsuit as required under Section X.C or X.K of the Teva Settlement Agreement shall not be disbursed until the Participating Subdivision or Participating Special District has secured such dismissal. Teva shall notify the Directing Administrator if they believe a Participating Subdivision or Participating Special District has not yet secured dismissal with prejudice of its lawsuit as required under Section X.C or X.K of the Teva Settlement Agreement. If so notified, the Directing Administrator will notify the Participating Subdivision or Participating Special District.
- vii. The Settlement Fund Administrators shall also be responsible for allocating and disbursing the Additional Restitution Amount for the Initial Year Payment among Settling States listed in Exhibit N of the Teva Settlement Agreement. The Directing Administrator shall account for the



instructions it has received pursuant to Section IV.A.iv, above, in directing the Directed Trustee's distribution of this money.

- C. Years 2-13 Annual Payment.
  - i. The Payment Date for Payment Year 2 and successive Payment Years is July 15 of 2024 and successive years, and the Settlement Fund Administrators shall provide the necessary wire instructions and W-9 form for the Settlement Fund to Teva by June 24 of the relevant year. If wire instructions and/or a W-9 form are not provided to Teva by June 24, then the Payment Date for the relevant year is no later than twenty-one (21) days after Teva receives both the wire instructions and W-9 form.
  - ii. The Directing Administrator shall use the data provided to it by Teva and the Enforcement Committee, which shall be submitted to the Directing Administrator no later than sixty (60) calendar days prior to the Payment Date, to fulfill its obligations under this Section IV.C and determine the allocations to Settling States and their Exhibit G Participants.
  - iii. If, no later than fifty (50) calendar days prior to the Payment Date, Teva and the Enforcement Committee inform the Directing Administrator that they agree on the amount of the Annual Payment and the Statewide Payment Amount for each Settling State, Teva shall pay the agreed-upon Annual Payment amount on the Payment Date and the Directing Administrator shall treat those amounts as the determination described in Section IV.C.iv, below.
  - iv. If fifty (50) calendar days prior to the Payment Date, Teva and the Enforcement Committee have not informed the Directing Administrator of agreed-upon amounts pursuant to Section IV.C.iii, above, the Directing Administrator shall determine the Annual Payment and the Statewide Payment Amount for each Settling State as follows:
    - 1. The Directing Administrator shall determine, for each Settling State, the amount of base and incentive payments to which the State is entitled.
      - a. The base payments will be equal to forty-five percent (45%) of the Net Abatement Amount multiplied by the aggregate Overall Allocation Percentage of the Settling States in Exhibit F-2 of the Teva Settlement Agreement. These payments will be due in installments consistent with Exhibit M of the Teva Settlement Agreement over the thirteen (13) Payment Years.
      - b. The Directing Administrator shall follow the steps outlined in Section VII.E of the Teva Settlement Agreement to determine each Settling State's eligibility for Incentive Payments A-D, which total up to a maximum of fifty-five percent (55%) of the Net Abatement Amount multiplied by



the aggregate Overall Allocation Percentage of the Settling States; *provided, however*, Settling States shall have up to two years after the Effective Date to become eligible for Incentive Payment A.

- 2. The Directing Administrator shall apply any reductions or offsets as specified under Section VII and Section XII of the Teva Settlement Agreement, and allocate and track these amounts so that they reduce payments to only those Settling States and their Exhibit G Participants subject to the relevant reduction or offset.
- 3. The Directing Administrator shall determine the amount of any Settlement Fund Administrator costs and fees that exceed the accrued interest in the Settlement Fund and Settlement Fund Escrow, as well as the amounts, if any, of such costs and fees owed by Teva and out of the Settlement Fund pursuant to Sections II.D.ii and II.D.iii, above.
- 4. The Directing Administrator shall determine the total Annual Payment owed by Teva to the Settlement Fund on the Payment Date, and the amount of the Statewide Payment Amount for each Settling State, consistent with the calculations in Sections IV.C.iv.1 through IV.C.iv.3, above.
- 5. The Directing Administrator shall give notice to Teva, the Settling States, and the Enforcement Committee of the amount of the Annual Payment, and the Statewide Payment Amount for each Settling State, and these notices shall be subject to dispute pursuant to the procedures provided by Section IV.D.i, below.
- v. The Directing Administrator shall allocate the Annual Payment (other than the amount owed for Settlement Fund Administrator costs and fees) within the Settling States using the Statewide Payment Amount for each Settling State determined pursuant to Section IV.C.iii or Section IV.C.iv, above.
  - 1. The allocations within each Settling State will be determined pursuant Section VIII.D, Section VIII.E and Exhibit G of the Teva Settlement Agreement, taking into account the instructions it has received pursuant to Section IV.A.iv, above.
  - 2. If a Settling State and its Exhibit G Participants have reached consensus as to the intrastate allocation pursuant to Section VII.B.6 of the Teva Settlement Agreement, the Attorney General's Office in the Settling State shall so inform the Directing Administrator and such agreement shall satisfy the Directing Administrator's obligations under this Section IV.C.v.
  - 3. If the Attorney's General Office in a Settling State does not inform the Directing Administrator that the Settling State and its Exhibit G Participants have reached consensus as to the intrastate allocation



pursuant to Section VII.B.6 of the Teva Settlement Agreement, as soon as possible following the determination under Section IV.C.iii or Section IV.C.iv, above, the Directing Administrator shall give notice to the Settling States and their Exhibit G Participants of: (a) the amount to be received by each Settling State (specifying the amount of base payment, of each incentive payment, and of each applicable suspension, offset, or reduction); (b) the amount to be received by the separate types of funds for each Settling State (if applicable); and (c) the amount to be received by each Settling State's Exhibit G Participants.

- vi. The Directing Administrator shall provide instructions regarding the distribution of the Annual Payment to the Directed Trustee, consistent with the allocations determined in Section IV.C.v, above, as soon as practicable; *provided, however*, the Directing Administrator shall not provide the instructions for an allocation for which notice is required pursuant to Section IV.C.v.3, above, until the distribution is no longer subject to dispute pursuant to the procedures provided by Section IV.D.ii, below.
- vii. The Directed Trustee shall distribute the funds consistent with the instructions it received pursuant to Section IV.C.vi, above, on, or as soon as practicable after the Payment Date unless the requests made pursuant to Section IV.A.iv and .v, above, provide otherwise; *provided, however*, that any amounts allocated to a Participating Subdivision or Participating Special District that has not yet secured dismissal with prejudice of its lawsuit as required under Section X.C or X.K of the Teva Settlement Agreement shall not be disbursed until the Participating Subdivision or Participating Special District has secured such dismissal. Teva shall notify the Directing Administrator if they believe a Participating Subdivision or Participating Special District has not yet secured dismissal with prejudice of its lawsuit as required under Section X.C or X.K of the Teva Settlement Agreement. If so notified, the Directing Administrator will notify the Participating Subdivision or Participating Subdivision or Participating Subdivision or Participating Subdivision or Participating Subdivision of the Section X.C or X.K of the Teva Settlement Agreement. If so notified, the Directing Administrator will notify the Participating Subdivision or Participating Subdivision or Participating Subdivision or Participating Subdivision or Participating Subdivision or X.C or X.K of the Teva Settlement Agreement. If so notified, the Directing Administrator will notify the Participating Subdivision or Participating Subdivision or Participating Subdivision or Participating Subdivision or Participating Subdivision or Participating Subdivision or Participating Subdivision or X.C or X.K of the Teva Settlement Agreement. If so notified, the Directing Administrator will notify the Participating Subdivision or Participating Special District.
- viii. The Settlement Fund Administrators shall be also responsible for allocating and disbursing the Additional Restitution Amount for Payment Years 2-6 among Settling States listed in Exhibit N of the Teva Settlement Agreement. The Directing Administrator shall account for the instructions it has received pursuant to Section IV.A.iv, above in directing the Directed Trustee's distribution of this money.
  - ix. The Settlement Fund Administrators shall be also responsible for calculating and disbursing the Product Cash Conversion Amount for Payment Years 2-13, in accordance with Section IX and Exhibit D of the Teva Settlement Agreement, to Settling States that elect to convert all or a portion of the Settlement Product allocated to it into cash. The Directing Administrator shall account for the instructions it has received pursuant to



Section IV.A.iv, above in directing the Directed Trustee's distribution of this money.

- D. Disputes Regarding Notices.
  - i. For a notice provided pursuant to Section IV.B.iii.3 or Section IV.C.iv.5, above, concerning the amount of the Annual Payment, and the Statewide Payment Amount for each Settling State, the following procedures shall apply:
    - Within twenty-one (21) calendar days of the notice provided by the Directing Administrator, Teva, any Settling State or the Enforcement Committee party may dispute, in writing, the calculation of the Annual Payment (including the amount allocated for Settlement Fund Administrator costs and fees), or the Statewide Payment Amount for a Settling State. Such disputing party must provide a written notice of dispute to the Settlement Fund Administrators, the Enforcement Committee, any affected Settling State, and Teva identifying the nature of the dispute, the amount of money that is disputed, and the Settling State(s) affected. The Directing Administrator will maintain official contact information for providing a notice of dispute.
    - 2. Within twenty-one (21) calendar days of the sending of a written notice of dispute, any affected party may submit a response, in writing, to the Settlement Fund Administrators, the Enforcement Committee, any affected Settling State, and Teva identifying the basis for disagreement with the notice of dispute.
    - 3. If no response is filed, the Directing Administrator shall adjust the amount calculated consistent with the written notice of dispute and shall notify Teva of the amount of that year's Annual Payment due on the Payment Date. If a written response to the written notice of dispute is timely sent to the Settlement Fund Administrators, the Directing Administrator shall notify Teva of the preliminary amount to be paid, which shall be the greater of the amount originally calculated by the Directing Administrator or the amount that would be consistent with the notice of dispute, *provided*, *however*, that in no circumstances shall the preliminary amount to be paid be higher than the maximum amount of Base Payment and Incentive Payments for that Payment Year as set forth on Exhibit M of the Teva Settlement Agreement. For the avoidance of doubt, a transfer of payments from the Settlement Fund Escrow for other Payment Years does not count toward determining whether the amount to be paid is higher than the maximum amount of Base Payments and Incentive Payments for that Payment Year as set forth on Exhibit M.



- 4. The Directing Administrator shall instruct the Directed Trustee to place any disputed amount of the preliminary amount paid by Teva into the Settlement Fund Escrow and to disburse any undisputed amount to each Settling State and Exhibit G Participants.
- ii. For a notice provided pursuant to Section IV.B.iv.3 or Section IV.C.v.3, above, concerning the intrastate allocation of the Statewide Payment Amount for each Settling State, the following procedures shall apply:
  - Within twenty-one (21) calendar days of the notice provided by the Directing Administrator, any Settling State or Exhibit G Participants may dispute, in writing, the calculation of the amount to be received by a Settling State and/or its Exhibit G Participants. The Directing Administrator shall disregard any dispute that challenges the allocations adopted by a State-Subdivision Agreement approved pursuant to the provisions of Exhibit O of the Teva Settlement Agreement or by statute. A disputing party must provide a written notice of dispute to the Settlement Fund Administrators, any affected Settling State, and any affected Exhibit G Participant identifying the nature of the dispute, the amount of money that is disputed, and the Settling State(s) affected. The Directing Administrator will maintain official contact information for providing a notice of dispute.
  - Within twenty-one (21) calendar days of the sending of a written notice of dispute, any affected Settling State or any affected Exhibit G Participant may submit a response, in writing, to the Settlement Fund Administrators, any affected Settling State, and any affected Exhibit G Participant identifying the basis for disagreement with the notice of dispute.
  - 3. If no response is filed, the Directing Administrator shall adjust the amount calculated consistent with the written notice of dispute.
  - 4. The Directing Administrator shall instruct the Directed Trustee to place any disputed amount into the Settlement Fund Escrow and to disburse any undisputed amount to each Settling State and Exhibit G Participants.
- iii. Disputes described in this subsection shall be resolved in accordance with the terms of Section XV.G of the Teva Settlement Agreement.
- iv. The decisions of the National Arbitration Panel shall be binding on Settling States, Participating Subdivisions, Teva, and the Settlement Fund Administrators.
- E. Extensions.
  - i. The schedule provided for in this Section IV shall be adjusted based on what is practicable. The Settlement Fund Administrators shall provide notice to Teva and the Enforcement Committee should the Directing

August 17, 2023



Administrator and/or Directed Trustee believe that the deadlines provided for in this Section IV need to be adjusted. In such a circumstance, the Settlement Fund Administrators, Teva, and the Enforcement Committee will meet and confer regarding the appropriate timeline, seeking to balance practical realities with the importance of expediting the receipt of funds by the Settling States and their Exhibit G Participants so that they can be used to provide Opioid Remediation.

ii. The deadlines in this Section IV may be extended by the written agreement of Teva and the Enforcement Committee.

# V. Reporting Obligations

#### A. Reporting of Non-Opioid Remediation Uses.

- i. The Directing Administrator shall set up a system to receive and preserve reports from Settling States and Participating Subdivisions that have used monies from the Settlement Fund for purposes that do not qualify as Opioid Remediation, pursuant to Section VIII.C of the Teva Settlement Agreement. The Directing Administrator will not require Settling States and Exhibit G Participants without any such uses of money to submit a report, and the Directing Administrator may treat the failure to submit a report as confirmation that a Settling State or Exhibit G Participants had no such uses of money.
- ii. Settling States and Exhibit G Participants shall report to the Directing Administrator the amount of funds received from the Settlement Fund used for purposes that do not qualify as Opioid Remediation (pursuant to Section VIII.C of the Teva Settlement Agreement). The format of Settling States and Exhibit G Participants' reports to the Directing Administrator shall match the format of the reports Settling States and Participating Subdivisions were required to submit on March 31, 2023 pursuant to the distributor and Janssen settlements. Such Settling State or Exhibit G Participants shall make such reports to the Directing Administrator with respect to each six-month period ending on June 30 or December 31 of any year in which funds are received from the Settlement Fund. Such Settling State or Exhibit G Participants shall make each such report within ninety (90) days of the end of the applicable six-month period. The Directing Administrator shall make such reports available to Teva and the Enforcement Committee.
- iii. The Directing Administrator shall establish a process by the due date of the first report to make the reporting under this Section V.A available to the public.

#### B. Abatement Accounts Fund Reporting.

i. Upon request by Teva, the Settlement Fund Administrators shall agree to perform such further acts and to execute and deliver such further

August 17, 2023

documents as may be reasonably necessary for Teva to establish the statements set forth in Section VIII.G of the Teva Settlement Agreement to the satisfaction of its tax advisors, its independent financial auditors, the Internal Revenue Service, or any other governmental authority, including as contemplated by Treasury Regulations Section 1.162-21(b)(3)(ii) and any subsequently proposed or finalized relevant regulations or administrative guidance. Nothing herein shall be read to conflict with or limit the Parties' obligations under Sections VIII.G and XVI.F of the Teva Settlement Agreement.

#### C. Qualified Settlement Fund Treatment.

i. Teva and the Settlement Fund Administrators shall agree that the Settlement Fund is intended to be classified as a "qualified settlement fund" within the meaning of Treasury regulations Section 1.468B-1, et seq. (and corresponding or similar provisions of state, local, or foreign law, as applicable). The Settlement Fund Administrators shall not take any action or tax position inconsistent with such treatment. The Settlement Fund shall be treated as a qualified settlement fund from the earliest date possible, and Teva and the Settlement Fund Administrators shall agree to any relation-back election required to treat the Settlement Fund as a qualified settlement fund from the earliest date possible.

#### D. Tax Administration.

i. The Directing Administrator shall serve as administrator of the Settlement Fund for tax purposes. The Directing Administrator shall (i) obtain federal and state taxpayer identification numbers for the Settlement Fund and provide the same to Teva and the Settlement Fund Administrators, (ii) seek a Private Letter Ruling from the IRS determining that all investment income earned on the Trust Assets is excludible from gross income under Section 115 of the Internal Revenue Code, 26 U.S.C. § 115, (iii) be responsible for all tax reporting, withholding and filing requirements for the Settlement Fund, (iv) provide instructions to Teva and the Settlement Fund Administrators for the release of sufficient funds from the Settlement Fund to pay all taxes owed by the Settlement Fund in accordance with Treasury regulations Section 1.468B-2 and any applicable state, local or other tax laws, (v) send copies of all such tax filings and returns to Teva, the Enforcement Committee, and the Settlement Fund Administrators, and (vi) engage, with prior approval from Teva and the Enforcement Committee, any other professionals necessary to complete these tasks. Teva, the Enforcement Committee, and the Directed Trustee shall provide such cooperation and information as the Directing Administrator may reasonably request in performing the responsibilities set forth in this Section V.D.



# <u>Exhibit M</u> <u>Settlement Payment Schedule</u>

# EXHIBIT M-1: PAYMENT SCHEDULE (Excluding Product)

Payment Year	Additional Restitution Amount & All Attorneys' Fees & Costs Funds	Base Payments (45%)	Incentives A, B, & C (maximum) (48%)	Incentive D Part 1 (maximum) (3.5%)	Incentive D Part 2 (maximum) (3.5%)	Total Abatement	Overall Total (Excluding Product)
Year 1 2023: Effective Date + 30 days	\$65,834,268.30	\$226,579,162.39				\$226,579,162.39	\$292,413,430.69
Year 2 July 15, 2024	\$65,834,268.30	\$108,757,997.98	\$117,821,164.41			\$226,579,162.39	\$292,413,430.69
Year 3 July 15, 2025	\$65,834,268.29	\$108,757,997.98	\$117,821,164.41			\$226,579,162.39	\$292,413,430.68
Year 4 July 15, 2026	\$65,834,268.29	\$88,139,294.18	\$117,821,164.41	\$20,618,703.80		\$226,579,162.39	\$292,413,430.68
Year 5 July 15, 2027	\$65,834,268.29	\$88,139,294.18	\$117,821,164.41	\$20,618,703.80		\$226,579,162.39	\$292,413,430.68
Year 6 July 15, 2028	\$65,834,268.29	\$88,139,294.17	\$117,821,164.42	\$20,618,703.80		\$226,579,162.39	\$292,413,430.68
Year 7 July 15, 2029		\$88,139,294.16	\$117,821,164.42	\$10,309,351.90	\$10,309,351.90	\$226,579,162.38	\$226,579,162.38
Year 8 July 15, 2030		\$88,139,294.16	\$117,821,164.42	\$10,309,351.90	\$10,309,351.90	\$226,579,162.38	\$226,579,162.38
Year 9 July 15, 2031		\$88,139,294.16	\$117,821,164.42	\$10,309,351.90	\$10,309,351.90	\$226,579,162.38	\$226,579,162.38
Year 10 July 15, 2032		\$88,139,294.16	\$117,821,164.42	\$10,309,351.90	\$10,309,351.90	\$226,579,162.38	\$226,579,162.38
Year 11 July 15, 2033		\$88,139,294.16	\$117,821,164.42		\$20,618,703.80	\$226,579,162.38	\$226,579,162.38
Year 12		\$88,139,294.16	\$117,821,164.42		\$20,618,703.80	\$226,579,162.38	\$226,579,162.38

July 15, 2034							
Year 13		\$88,139,294.16	\$117,821,164.42		\$20,618,703.80	\$226,579,162.38	\$226,579,162.38
July 15, 2035							
Total	\$395,005,609.76	\$1,325,488,100.00	\$1,413,853,973.00	\$103,093,519.00	\$103,093,519.00	\$2,945,529,111.00	\$3,340,534,720.76

#### NOTES:

- 1. All figures for the base and incentive payments are maximum figures that reflect the following:
  - The credits amount of \$666,032,651 for prior settlements, including San Francisco, have already been applied.
  - An assumption that all Eligible States are Settling States.
  - An assumption that all incentives are earned.
- 2. The Additional Restitution Amount and the state and subdivision fees and costs amounts will be broken out into separate columns before the exhibit is finalized.
- 3. Any offsets under Section V.C for Non-Settling States would be deducted from the Base Payments and the maximum Incentive Payments (A, B & C and D) by subtracting from all payments the amount of the payment times the State Allocation Percentage assigned to each Non-Settling State in Exhibit F-2.
- 4. A schedule for Product is in Exhibit M-2 below. Settlement Product (and Settlement Product Cash Conversion Amount) are not included in this Exhibit M-1.

#### **EXHIBIT M-2: PRODUCT PAYMENT SCHEDULE**

Payment Year	Settlement Product Maximum (Valued at WAC)	Settlement Product Cash Conversion Maximum	
Year 1			
2023: Effective Date			
+ 30 days			
Year 2	\$120,000,000.00	\$20,000,000.00	
July 15, 2024			
Year 3	\$120,000,000.00	\$20,000,000.00	
July 15, 2025			
Year 4	\$120,000,000.00	\$20,000,000.00	
July 15, 2026			
Year 5	\$120,000,000.00	\$20,000,000.00	
July 15, 2027			
Year 6	\$120,000,000.00	\$20,000,000.00	
July 15, 2028			
Year 7	\$120,000,000.00	\$20,000,000.00	
July 15, 2029			
Year 8	\$120,000,000.00	\$20,000,000.00	
July 15, 2030			
Year 9	\$120,000,000.00	\$20,000,000.00	
July 15, 2031			
Year 10	\$120,000,000.00	\$20,000,000.00	
July 15, 2032			
Year 11	\$120,000,000.00	\$20,000,000.00	
July 15, 2033			
Year 12		\$20,000,000.00	
July 15, 2034			
Year 13		\$20,000,000.00	
July 15, 2035			
Total	\$1,200,000,000.00	\$240,000,000.00	

**NOTE**: The Product Payment Schedule is showing the maximum amount of product offered (valued at WAC), which assumes all states choose to accept their full allotment of Settlement Product, and the maximum available Settlement Product Cash Conversion Amount, which assumes all

# EXHIBIT A

states fully convert the Settlement Product to cash payments. The purpose of the chart is to show the periods of time in which Settlement Product or Settlement Product Cash Conversion would be provided and the maximum amount of each per payment year. Individual Settling States will choose between Settlement Product and Settlement Product Cash Conversion (or a mix of both). The maximum amount of Settlement Product available to each Individual Settling State measured in quantity of kits per payment year is shown in Exhibit D, Schedule D-I. The deadlines in Exhibit D govern the Parties' Settlement Product obligations related to forecasting, ordering, shipment, and delivery. This chart should not suggest any obligation of Teva to provide both the maximum amount of product and the maximum amount of cash conversion.

# EXHIBIT M-3: PAYMENT SCHEDULE FOR FEE FUNDS, COST FUNDS AND ADDITIONAL RESTITUTION

#### (Breakdown of Second Column in Exhibit M-1)

Payment	Attorney Fee	State Cost Fund	State Outside	Additional	Total
Year	and MDL Cost		Counsel Fee	Restitution	(Shown in Ex. M-
	Fund		Fund	Amount	1, 2 <sup>nd</sup> Column)
Year 1	\$55,215,837.93	\$6,371,058.22	\$2,123,686.08	\$2,123,686.07	\$65,834,268.30
2023:					
Effective					
Date + 30					
days					
Year 2	\$55,215,837.93		\$5,309,215.19	\$5,309,215.18	\$65,834,268.30
July 15, 2024					
Year 3	\$55,215,837.92		\$5,309,215.19	\$5,309,215.18	\$65,834,268.29
July 15, 2025					
Year 4	\$55,215,837.92		\$5,309,215.18	\$5,309,215.19	\$65,834,268.29
July 15, 2026					
Year 5	\$55,215,837.92		\$5,309,215.18	\$5,309,215.19	\$65,834,268.29
July 15, 2027					
Year 6	\$55,215,837.92		\$5,309,215.18	\$5,309,215.19	\$65,834,268.29
July 15, 2028					· ·
Total	\$331,295,027.54	\$6,371,058.22	\$28,669,762.00	\$28,669,762.00	\$395,005,609.76

Alabama	2 25445520640/		
	2.3544553964%		
American Samoa	0.0252611439%		
Arizona	3.5048272664%		
Arkansas	1.3753411634%		
California	14.6374841151%		
Colorado	2.4514797691%		
Connecticut	1.9088192709%		
District of Columbia	0.2655292635%		
Guam	0.0708707436%		
Illinois	4.9075008432%		
Indiana	3.2706871936%		
Iowa	1.0945978299%		
Kansas	1.1567892116%		
Maine	0.7809353668%		
Maryland	3.1138810201%		
Massachusetts	3.3985744182%		
Michigan	5.0191656318%		
Minnesota	1.9139084896%		
Missouri	2.9590263237%		
Montana	0.4611170652%		
N. Mariana Islands	0.0246470315%		
Nebraska	0.6154478970%		
New Hampshire	0.8534639430%		
New Jersey	4.0647812071%		
New York	7.9526836824%		
North Carolina	4.7952508697%		
North Dakota	0.2508461905%		
Oregon	2.0273342550%		
Pennsylvania	6.7692496373%		
South Carolina	2.2710141754%		
Tennessee	3.9659507168%		
Utah	1.6917508641%		
Vermont	0.3754597005%		
Virgin Islands	0.0465728102%		
Virginia	3.3639612508%		
Washington	3.4211884061%		
Wisconsin	2.5940380399%		
Wyoming	0.2461077964%		
	0.21010/1/01/0		

<u>Exhibit N</u> Additional Restitution Amount Allocation

#### <u>Exhibit O</u> Adoption of a State-Subdivision Agreement

A State-Subdivision Agreement shall be applied if it meets the requirements of Section VIII and is approved by the State and by the State's Subdivisions as follows:

1. *Requirements for Approval.* A State-Subdivision Agreement shall be deemed as agreed to when it has been approved by the State and either (a) Subdivisions whose aggregate "Population Percentages," determined as set forth below, total more than sixty percent (60%), or (b) Subdivisions whose aggregate Population Percentages total more than fifty percent (50%) provided that these Participating Subdivisions also represent fifteen percent (15%) or more of the State's counties or parishes (or, in the case of Settling States whose counties and parishes do not function as local governments, 15% of or more of the Settling State's non-county Subdivisions), by number.

2. *Approval Authority*. Approval by the State shall be by the Attorney General. Approval by a Subdivision shall be by the appropriate official or legislative body pursuant to the required procedures for that Subdivision to agree to a legally binding settlement.

3. Population Percentage Calculation. For purposes of this Exhibit O only, Population Percentages shall be determined as follows: For States with functional counties or parishes<sup>4</sup> the Population Percentage of each county or parish shall be deemed to be equal to (a) (1) two hundred percent (200%) of the population of such county or parish, minus (2) the aggregate population of all Primary Incorporated Municipalities located in such county or parish, divided by (b) two hundred percent (200%) of the State's population. A "Primary Incorporated Municipality" means a city, town, village or other municipality incorporated under applicable state law with a population of at least 25,000 that is not located within another incorporated municipality. The Population Percentage of each Primary Incorporated Municipality shall be equal to its population (including the population of any incorporated or unincorporated municipality located therein) divided by two hundred percent (200%) of the State's population; provided that the Population Percentage of a Primary Incorporated Municipality that is not located within a county shall be equal to two hundred percent (200%) of its population (including the population of any incorporated or unincorporated municipality located therein) divided by two hundred percent (200%) of the State's population. For all States that do not have functional counties or parishes, the Population Percentage of each non-county Subdivision (including any incorporated or unincorporated municipality located therein), shall be equal to its population divided by the State's population.

4. *Preexisting Agreements and Statutory Provisions*. A State may include with the notice to its Subdivisions an existing agreement, a proposed agreement, or statutory provisions regarding the distribution and use of settlement funds and have the acceptance of such an agreement or statutory provision be part of the requirements to be an Initial Participating Subdivision.

<sup>&</sup>lt;sup>4</sup> Certain states do not have counties or parishes that have functional governments, including: Alaska, Connecticut, Massachusetts, Rhode Island, and Vermont.



5. *Revised Agreements*. A State-Subdivision Agreement that has been revised, supplemented, or refined shall be applied if it meets the requirements of Section VIII and is approved by the State and by the State's Subdivisions pursuant to the terms above.

# EXHIBIT A

# <u>Exhibit P</u> Teva Injunctive Term Sheet

# I. DEFINITIONS

- A. "Cancer-Related Pain Care" shall mean care that provides relief from pain resulting from a patient's active cancer or cancer treatment, as distinguished from treatment provided during remission.
- B. "CDC Guideline Recommendations" shall mean the 12 enumerated Recommendations published by the U.S. Centers for Disease Control and Prevention (CDC) for the prescribing of opioid pain medication for patients 18 and older in primary care settings as part of its 2016 Guideline for Prescribing Opioids for Chronic Pain (CDC Guidelines), as updated or amended by the CDC.
- C. "Downstream Customer Data" shall mean transaction information that Teva collects relating to its direct customers' sales to Downstream Customers, including but not limited to chargeback data tied to Teva providing certain discounts, "867 data," and IQVIA data.
- D. "Downstream Customers" shall mean the customers to which Teva's direct customers sell Teva product.
- E. "End-of-Life Care" shall mean care for persons with a terminal illness or at high risk for dying in the near future in hospice care, hospitals, long-term care settings, or at home.
- F. "Health Care Provider" shall mean any U.S.-based physician or U.S.-based health care practitioner who is licensed to provide health care services or to prescribe pharmaceutical products and any U.S.-based medical facility, practice, hospital, clinic or pharmacy.
- G. "Host Institution" shall refer to the academic institution(s) selected by the Settling States to host and maintain the Public Document Repository, by, without limitation: maintaining control and security over documents in the Public Document Repository; providing an accessible user interface; and providing clear and transparent explanations of its procedures to the public.
- H. "In-Kind Support" shall mean payment or assistance in the form of goods, commodities, services, or anything else of value.
- I. "Investigator Sponsored Study" (ISS) shall mean a study in which an individual both initiates and conducts an investigation, and under whose immediate direction the investigational drug is administered or dispensed. In addition to the standard investigator responsibilities, the sponsor-investigator is also responsible for planning, conducting, and monitoring the study, managing data, preparing reports, and providing oversight, monitoring, and compliance with regulatory reporting requirements.



- J. "Lobby" and "Lobbying" shall have the same meaning as "lobbying activities" and "lobbying contacts" under the federal lobbying disclosure act, 2 U.S.C. § 1602 *et seq.*, and any analogous state or local provisions governing the person or entity being lobbied. As used in this Agreement, "Lobby" and "Lobbying" include Lobbying directly or indirectly, through grantees or Third Parties.
- K. "Opioid(s)" shall mean all naturally occurring, synthetic, or semisynthetic substances that interact with opioid receptors and act like opium.
- L. "Opioid-Induced Side Effects Treatment Product" shall mean any pharmaceutical product that has been approved by the FDA and indicated for the treatment of Opioid-induced side effects. The term "Opioid-Induced Side Effects Treatment Product" shall not include products that treat opioid abuse, addiction or overdose, or respiratory depression.
- M. "Opioid Product(s)" shall mean all current and future medications containing Opioids approved by the U.S. Food & Drug Administration (FDA) and listed by the DEA as Schedule II, III, or IV drugs pursuant to the federal Controlled Substances Act, including but not limited to buprenorphine, codeine, fentanyl, hydrocodone, hydromorphone, meperidine, methadone, morphine, oxycodone, oxymorphone, tapentadol, and tramadol. The term "Opioid Products(s)" shall not include methadone, buprenorphine, and other substances when used exclusively to treat opioid abuse, addiction or overdose; raw materials and/or immediate precursors used in the manufacture or study of Opioids or Opioid Products, but only when such materials and/or immediate precursors are sold or marketed exclusively to DEA-licensed manufacturers or DEA-licensed researchers.
- N. "OUD" shall mean opioid use disorder defined in the *Diagnostic and Statistical Manual of Mental Disorders, Fifth Edition (DSM–5)*, as updated or amended.
- O. "Promote," "Promoting," and "Promotion" shall mean dissemination of information or other practices intended or that could be reasonably anticipated to (i) increase sales, prescriptions, or the utilization of prescription products in the United States, or (ii) that attempt to influence prescribing practices or formulary decisions in the United States. These terms shall not include the provision of scientific information or data in response to unsolicited requests from Health Care Providers or payors as allowed in Section II. A. 2. (e)-(h).
- P. "Qualified Researcher" shall mean any researcher holding a faculty appointment or research position at an institution of higher education, a research organization, a nonprofit organization, or a government agency.
- Q. "Suspicious Order" shall have the same meaning as provided by the Controlled Substances Act, 21 U.S.C. §§ 801-904, and the regulations promulgated thereunder and analogous state laws and regulations.
- R. "Teva" shall mean Teva Pharmaceutical Industries Ltd., Teva Pharmaceuticals USA, Inc., Cephalon, Inc., Watson Laboratories, Inc., Actavis LLC, and Actavis Pharma, Inc., f/k/a





Watson Pharma Inc., and each of their parents, subsidiaries, predecessors, successors, affiliates, divisions, assigns, officers, directors, agents, employees and principals, but shall exclude Teva's wholly owned distributor subsidiary, Anda, Inc. For the avoidance of doubt, Teva does not include entities or individuals controlled by or employed by separate and distinct legal entities that are not directly or indirectly owned by Teva.

- S. "Teva Opioid Products" shall mean Vantrela ER and Opioid Products listed on Teva's product catalog as of the Effective Date or that are added thereafter.
- T. "Third Party" shall mean any person or entity other than Teva or a government entity.
- U. "Treatment of Pain" shall mean the provision of therapeutic modalities to alleviate or reduce pain.
- V. "Unbranded Information" shall mean any information that does not identify a specific product(s).

# **II. INJUNCTIVE RELIEF**

# A. Ban on Promotion

- 1. Teva shall not engage in the Promotion of Opioids or Opioid Products including, but not limited to, by:
  - a. Employing or contracting with sales representatives or other persons to Promote Opioids or Opioid Products to Health Care Providers or patients, or to persons that influence or determine the Opioid Products included in formularies;
  - b. Using speakers, key opinion leaders, thought leaders, lecturers, and/or speaking events for Promotion of Opioids or Opioid Products;
  - c. Sponsoring, or otherwise providing financial support or In-Kind Support to medical education programs relating to Opioids or Opioid Products;
  - d. Creating, sponsoring, operating, controlling, or otherwise providing financial support or In-Kind Support to any website, network, and/or social or other media account for the Promotion of Opioids or Opioid Products;
  - e. Creating, sponsoring, distributing, or otherwise providing financial support or In-Kind Support for materials Promoting Opioids or Opioid Products, including, but not limited to,



brochures, newsletters, pamphlets, journals, books, and guides that Promote Opioids or Opioid Products;

- f. Creating, sponsoring, or otherwise providing financial support or In-Kind Support for advertisements that Promote Opioids or Opioid Products, including, but not limited to, internet advertisements or similar content that Promote Opioids or Opioid Products, and providing hyperlinks or otherwise directing internet traffic to advertisements that Promote Opioids or Opioid Products; and
- g. Engaging in Internet search engine optimization or other techniques designed to Promote Opioids or Opioid Products by improving rankings or making content appear among the top results in an Internet search or otherwise be more visible or more accessible to the public on the Internet.
- 2. Notwithstanding Section II.A.1 directly above, Teva may:
  - a. Maintain corporate websites;
  - b. Maintain a website for any Opioid Product that contains principally the following content: the FDA-approved package insert, medication guide, and labeling, and a statement directing patients or caregivers to speak with a licensed Health Care Provider;
  - c. Provide information or support the provision of information as expressly required by law or any state or federal government agency with jurisdiction in the State where the information is provided. Teva may, in relation to its expressly required participation in the TIRF REMS program, remain involved in the preparation of materials and training concerning the process for enrollment in the TIRF REMS program;
  - d. Provide the following by mail, electronic mail, on or through Teva's corporate or product websites or through other electronic or digital methods: FDA-approved package insert, medication guide, approved labeling for Opioid Products or other prescribing information for Opioid Products that are published by a state or federal government agency with jurisdiction in the State where the information is provided;
  - e. Provide scientific and/or medical information in response to an unsolicited request by a Health Care Provider consistent with the standards set forth in the FDA's Draft Guidance for Industry, *Responding to Unsolicited Requests for Off-Label Information About Prescription Drugs and Medical Devices* (Dec. 2011, as updated or amended by the FDA) and Guidance for Industry, *Good Reprint Practices for the Distribution of Medical Journal Articles and*



*Medical or Scientific Reference Publications on Unapproved New Uses of Approved Drugs and Approved or Cleared Medical Devices* (Jan. 2009, as updated or amended by the FDA). However, Teva shall not provide the following publication in response to an unsolicited request by a Health Care Provider: Weinstein, SM, et al., Fentanyl buccal tablet for the treatment of breakthrough pain in opioid-tolerant patients with chronic cancer pain: a long-term, open-label safety study. Cancer; 2009;115:2571-2579.

- f. Provide a response to any unsolicited question or request from a patient or caregiver, directing the patient or caregiver to the FDA-approved labeling or to speak with a licensed Health Care Provider without describing the safety or effectiveness of Opioids or any Opioid Product (beyond directing the patient or caregiver to the label) or naming any specific provider or healthcare institution; or directing the patient or caregiver to speak with their insurance carrier regarding coverage of an Opioid Product;
- g. Provide Health Care Economic Information, as defined at 21 U.S.C. § 352(a), to a payor, formulary committee, or other similar entity with knowledge and expertise in the area of health care economic analysis consistent with standards set forth in the FDA's Draft Questions and Answers Guidance for Industry and Review Staff, *Drug and Device Manufacturer Communications With Payors, Formulary Committees, and Similar Entities* (Jan. 2018), as updated or amended by the FDA;
- h. Provide information relating solely to the pricing and availability of any Opioid Product and negotiate contract and pricing terms with direct customers or Downstream Customers;
- i. Sponsor or provide financial support or In-Kind Support for an accredited or approved continuing medical education program required by either an FDA-approved Risk Evaluation and Mitigation Strategy (REMS) program or other federal or state law or regulation applicable in the State where the information is provided through an independent Third Party, which shall be responsible for the continuing medical education program's content without the participation of Teva; and
- j. Provide Unbranded Information in connection with managing pain in End-of-Life Care and/or Cancer-Related Pain Care relating to: the use of Opioids for managing such pain, as long as the Unbranded Information identifies Teva as the source of the information.
- 3. Teva shall not engage in the following specific Promotional activity relating to any Opioid-Induced Side Effects Treatment Product.



- a. Employing or contracting with sales representatives or other persons to Promote Opioid-Induced Side Effects Treatment Products to Health Care Providers or patients;
- b. Using speakers, key opinion leaders, thought leaders, lecturers, and/or speaking events for Promotion of Opioid-Induced Side Effects Treatment Products;
- c. Sponsoring, or otherwise providing financial support or In-Kind Support to medical education programs relating to Opioid-Induced Side Effects Treatment Products;
- d. Creating, sponsoring, or otherwise providing financial support or In-Kind Support for advertisements that Promote Opioid-Induced Side Effects Treatment Products, including, but not limited to, internet advertisements or similar content that Promote Opioid-Induced Side Effects Treatment Products, and providing hyperlinks or otherwise directing internet traffic to advertisements that Promote Opioid-Induced Side Effects Treatment Products; and
- e. Engaging in any other Promotion of Opioid-Induced Side Effects Treatment Products in a manner that encourages the utilization of Opioids or Opioid Products or normalizes the use of Opioids or Opioid Products for chronic pain.
- 4. Notwithstanding Section II.A.3 directly above, Teva may engage in Promotional activity for Opioid-Induced Side Effects Treatment Products that have non-Opioid related indications, so long as such Promotion does not explicitly or implicitly associate such Opioid-Induced Side Effects Treatment Product with Opioids or Opioid Products, except for linking to the FDA label associated with such Opioid-Induced Side Effects Treatment Product.
- 5. Treatment of Pain.
  - a. Teva shall not, either through Teva or through Third Parties, Promote the Treatment of Pain in a manner that directly or indirectly encourages the utilization of Opioids or Opioid Products.
  - b. Teva shall not, either through Teva or through Third Parties, Promote the concept that pain is undertreated in a manner that directly or indirectly encourages the utilization of Opioids or Opioid Products.
  - c. Teva shall not disseminate Unbranded Information, including Unbranded Information about a medical condition or disease state that contains links to branded information about Opioid Products or that generates data that Teva uses for Promotion of Opioids or Opioid Products.



- 6. To the extent that Teva engages in conduct permitted by Sections II.A.2 and A.4 above, Teva shall do so in a manner that is:
  - a. Consistent with the CDC Guideline Recommendations, as applicable; and
  - b. Truthful, non-misleading, accurate, non-deceptive, and does not omit any relevant information.

#### **B.** No Financial Reward or Discipline Based on Volume of Opioid Sales

- 1. Teva shall not provide financial incentives to its sales and marketing employees or discipline its sales and marketing employees based upon sales volume or sales quotas for Opioid Products. However, this provision shall not prohibit financial incentives based on overall company performance.
- 2. Teva shall not offer or pay any remuneration (including any kickback, bribe, or rebate) not subject to the Discount/Rebate Safe Harbor directly or indirectly, to or from any person in return for the prescribing, sale, use or distribution of Opioid Product.
- 3. Teva's compensation policies and procedures shall be designed to ensure compliance with this Agreement and other legal requirements.

#### C. Ban on Funding/Grants to Third Parties.

- 1. Teva shall not directly or indirectly provide financial support or In-Kind Support to any Third Party that Promotes or is for education about Opioids, Opioid Products, the Treatment of Pain, or Opioid-Induced Side Effects Treatment Products, excluding financial support otherwise required by the Judgment or by a federal or state agency.
- 2. Teva shall not create, sponsor, provide financial support or In-Kind Support to, operate, or control any medical society or patient advocacy group relating to any Opioids, Opioid Products, Treatment of Pain, or Opioid-Induced Side Effects Treatment Product.
- 3. Teva shall not provide a direct link to any Third Party website or materials or otherwise distribute materials created by a Third Party relating to any Opioids, Opioid Products, the Treatment of Pain, or Opioid-Induced Side Effects Treatment Products.
- 4. The above prohibitions do not prevent Teva from engaging with Third Parties in connection with and consistent with the activities Teva is permitted to undertake pursuant to Sections II.A.2 and II.A.4.



- 5. Teva shall not use, assist, or employ any Third Party to engage in any activity that Teva itself would be prohibited from engaging in pursuant to this Agreement.
- 6. Teva shall not enter into any contract or agreement with any person or entity or otherwise attempt to influence any person or entity in such a manner that has the purpose or foreseeable effect of limiting the dissemination of information regarding the risks and side effects of using Opioids.
- 7. Teva shall not compensate or support Health Care Providers or organizations to advocate for formulary access or treatment guideline changes that would have the effect of increasing access to any Opioid Product by third-party payers, *i.e.*, any entity, other than an individual, that pays or reimburses for the dispensing of prescription medicines, including, but not limited to, managed care organizations and pharmacy benefit managers.
- 8. No Board of Directors member, Executive Officer, or senior management-level employee of a United States Teva entity may serve as a director, board member, employee, agent, or officer of any entity that engages in Promotion relating to Opioids, Opioid Products, the Treatment of Pain, or Opioid-Induced Side Effects Treatment Products. For the avoidance of doubt, nothing in this provision shall preclude an officer or executive management-level employee of Teva from concurrently serving on the board of a hospital.
- 9. Teva shall play no role in appointing persons to the board, or hiring persons to the staff, of any entity that engages in Promotion relating to any Opioids, Opioid Products, the Treatment of Pain, or Opioid-Induced Side Effects Treatment Products.
- 10. For the avoidance of doubt:
  - a. Nothing in this Section II.C shall be construed or used to prohibit Teva from providing financial or In-Kind Support to:
    - i. universities, medical institutions, or hospitals, for the purpose of addressing, or providing education on (I) the treatment of OUD; (II) the prevention and treatment of opioid abuse, addiction, or overdose, including medication-assisted treatment for opioid addiction; and/or (III) rescue medications for opioid overdose;
    - ii. the American Medical Association (AMA), the American Cancer Society (ACS) or any other medical society solely dedicated to cancer treatment; or
    - iii. broad based trade associations including, without limitation, PhRMA (Pharmaceutical Research and Manufacturers of



America), HDA (Healthcare Distribution Alliance), AAM (Association for Accessible Medications), PCMA (Pharmaceutical Care Management Association), and NACDS (National Association of Chain Drug Stores), or successor organizations to any of the foregoing.

- 11. Teva will be in compliance with Sections II.C.2 and II.C.3 with respect to support of an individual Third Party to the extent that the Independent Monitor determines that such support does not increase the risk of the inappropriate use of Opioids and that Teva has not acted for the purpose of increasing the use of Opioids.
- 12. The above prohibitions do not apply to the donation of product pursuant to any settlement agreements or resolutions to litigation and/or investigations.
- 13. Reference to any specific Third Party organization above shall in no way be construed as an approval or sanction by the States of such Third Party's conduct or business practices.

#### D. Lobbying Restrictions.

- 1. Teva shall not Lobby for the enactment of any federal, state, or local legislation or promulgation of any rule or regulation that:
  - a. Encourages or requires Health Care Providers to prescribe Opioids or sanctions Health Care Providers for failing to prescribe Opioids or failing to treat pain with Opioids;
  - b. Would have the effect of limiting access to any non-Opioid alternative pain treatments; or
  - c. Pertains to the classification of any Opioid or Opioid Product as a scheduled drug under the Controlled Substances Act.
- 2. Teva shall not Lobby against the enactment of any provision within any federal, state, local legislation, rule, or regulation that supports:
  - a. The use of non-pharmacologic therapy and/or non-Opioid pharmacologic therapy to treat chronic pain over or instead of Opioid use, including but not limited to third party payment or reimbursement for such therapies;
  - b. The use and/or prescription of immediate release Opioids instead of extended release Opioids when Opioid use is initiated, including but not limited to third party reimbursement or payment for such prescriptions;
  - c. The prescribing of the lowest effective dose of an Opioid, including but not limited to third party reimbursement or payment for such prescription;





- d. The limitation of initial prescriptions of Opioids to treat acute pain;
- e. The prescribing and other means of distribution of naloxone to minimize the risk of overdose, including but not limited to third party reimbursement or payment for naloxone;
- f. The use of urine testing before starting Opioid use and annual urine testing when Opioids are prescribed, including but not limited to third party reimbursement or payment for such testing;
- g. Evidence-based treatment (such as using medication-assisted treatment with buprenorphine or methadone in combination with behavioral therapies) for OUD, including but not limited to third party reimbursement or payment for such treatment; or
- h. The implementation or use of Opioid drug disposal systems.
- 3. Teva shall not Lobby against the enactment of any federal, state or local legislation or promulgation of any rule or regulation expanding the operation or use of PDMPs, including but not limited to provisions requiring Health Care Providers to review PDMPs when Opioid use is initiated and with every prescription thereafter.
- 4. Notwithstanding the foregoing restrictions in subparagraphs II.D.1-3, the following conduct is not restricted:
  - a. Challenging the enforcement of, or suing for declaratory or injunctive relief with respect to legislation, rules or regulations referred to in subparagraphs II.D.1;
  - b. Communications made by Teva in response to a statute, rule, regulation, or order requiring such communication;
  - c. Communications by a Teva representative appearing before a federal or state legislative or administrative body, committee, or subcommittee as result of a mandatory order or subpoena commanding that person to testify; or Responding, in a manner consistent with this Agreement, to an unsolicited request for the input on the passage of legislation or the promulgation of any rule or regulation when such request is submitted in writing specifically to Teva from a government entity directly involved in the passage of that legislation or promulgation of that rule or regulation;
  - d. Conduct permitted pursuant to Section II.C.10; or
  - e. Responding to requests from government agencies and/or participating in panels at the request of a government agency.
- 5. Teva shall require all of its officers and employees engaged in Lobbying to certify



in writing to Teva that they are aware of and will fully comply with the provisions of this Exhibit P with respect to Lobbying.

# E. Monitoring and Reporting of Off-Label Use of Transmucosal Immediate-Release Fentanyl (TIRF) Products.

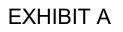
- 1. Teva shall monitor for off-label prescribing of its TIRF products in the United States, including analysis that utilizes prescription and patient diagnosis data, using the TIRF REMS program data accessible to Teva to determine:
  - a. the indication(s) or diagnoses for which the TIRF product was prescribed in the United States and whether those indications or diagnoses were on-label or off-label; and
  - b. use by opioid-intolerant patients in the United States.
- 2. Upon request of one of the following in a Settling State, Teva shall provide the requestor with the data and analysis described in Subsection II.E.1, to be used for law enforcement, counter-detailing, academic or medical research, or public health and other non-commercial purposes: State Attorney General or other law enforcement agency, State medical board, State board of pharmacy, Qualified Researchers, medical and pharmacy directors of health systems or clinics, medical associations, and other public health officials, including but not limited to city health authorities, county medical directors, and State public health authorities.
- 3. Teva shall provide the data and analysis described in Subsection II.E.1 in chart format, including breakdown of prescriptions by year, diagnosis, and county.

# F. Ban on High Dose Opioids.

1. After any related commercial commitments existing on February 15, 2022 have expired, Teva shall not manufacture, promote, or distribute any oxycodone pill that exceeds 40 milligrams.

# G. Ban on Prescription Savings Programs.

- 1. Teva shall not directly or indirectly offer any discounts, coupons, rebates, or other methods which have the effect of reducing or eliminating a patient's co-payments or the cost of prescriptions (*e.g.*, free trial prescriptions) for any Opioid Product. This does not preclude Teva from offering discounts, rebates, or other customary pricing adjustments to commercial partners for the non-retail sale of any Opioid Product, including providing discounts, coupons, rebates, or other methods for use by retail chain pharmacies, such as CVS, Walgreens, Rite Aid and the like, as well as contracting intermediaries, such as Buying Groups, Group Purchasing Organizations, and Pharmacy Benefit Managers.
- 2. Teva shall not directly or indirectly provide financial support to any Third Party that offers coupons, discounts, rebates or other methods which have the effect of reducing or



eliminating a patient's co-payments or the cost of prescriptions (*e.g.*, free trial prescriptions) for any Opioid Product.

3. Teva shall not directly or indirectly assist patients, Health Care Providers, or pharmacies regarding the claims and/or prior authorization process required for third-party payers to approve claims involving any Opioid Product.

### H. Monitoring and Reporting of Direct and Downstream Customers.

- 1. Teva shall operate an effective monitoring and reporting system in compliance with 21 C.F.R. § 1301.71(a), 21 C.F.R. §1301.74(b), 21 U.S.C. § 823(e) and Section 3292 of the SUPPORT for Patients and Communities Act, that shall include processes and procedures that:
  - a. Utilize all reasonably available transaction information to identify a Suspicious Order of an Opioid Product by a direct customer;
  - b. Utilize all reasonably available Downstream Customer Data to identify whether a Downstream Customer poses a material risk of diversion of an Opioid Product;
  - c. Utilize all information Teva receives that bears upon a direct customer's or a Downstream Customer's diversion activity or potential for diversion activity, including reports by Teva's employees, customers, Health Care Providers, law enforcement, state, tribal, or federal agencies, or the media; and
  - d. Upon request (unless otherwise required by law), report to a State agency any direct customer or Downstream Customer in such agency's State identified as part of the monitoring required by (a)-(c), above, and any customer relationship in such State terminated by Teva relating to diversion or potential for diversion. These reports shall include the following information, to the extent known to Teva:
    - i. The identity of the downstream registrant and the direct customer(s) identified by Teva engaged in the controlled substance transaction(s), to include each registrant's name, address, business type, and DEA registration number;
    - ii. The dates of reported distribution of controlled substances by direct customers to the downstream registrant during the relevant time period;
    - iii. The drug name, drug family or NDC and dosage amounts reportedly distributed;
    - iv. The transaction or order number of the reported distribution; and
    - v. A brief narrative providing a description of the circumstances leading to Teva's conclusion that there is a risk of diversion.



- 2. Teva shall not provide to any direct customer an Opioid Product to fill an order identified as a Suspicious Order unless Teva's DEA Compliance Department investigates and finds that the order is not suspicious.
- 3. Upon request, Teva shall provide full cooperation and assistance to any federal, state or local law enforcement investigations of potential diversion or suspicious circumstances involving Opioid Products, including criminal law enforcement agencies, drug control agencies, professional licensing boards, and Attorney General's offices.

# I. General Terms

- 1. To the extent that any provision in the Agreement between Teva and the States conflicts with federal or state law or regulation, the requirements of the law or regulation will prevail.
- 2. Teva shall not make any written or oral statement about Opioids or any Opioid Product that is unfair, false, misleading, deceptive or unconscionable. For purposes of this paragraph, "Opioid Product" shall also include methadone, buprenorphine, and other substances when used exclusively to treat opioid abuse, addiction, or overdose
- 3. Teva shall not represent that Opioids or any Opioid Product(s) have approvals, characteristics, uses, benefits, or qualities that they do not have. For purposes of this paragraph, "Opioid Product" shall also include methadone, buprenorphine and other substances when used exclusively to treat opioid abuse, addiction, or overdose.
- 4. For the avoidance of doubt, nothing in this Agreement is intended to or shall be construed to prohibit Teva in any way whatsoever from (a) taking legal or factual positions with regard to its Opioid Product(s) in defense of litigation or other legal proceedings or investigations, (b) communicating its positions and responding to media inquiries concerning litigation, investigations, reports, or other documents or proceedings relating to Teva or its Opioid Products, or (c) maintaining a website explaining its litigation positions and responding to allegations concerning its Opioid Products.
- 5. Upon the request of any Settling State Attorney General, Teva shall provide the requesting State Attorney General with copies of the following, within 30 days of the request:
  - a. Any litigation or civil or criminal law enforcement subpoenas or Civil Investigative Demands relating to Teva's Opioid Product(s); and
  - b. Warning or untitled letters issued by the FDA regarding Teva's Opioid Product(s) and all correspondence between Teva and the FDA related to such letters.
- 6. Nothing contained herein shall prohibit Teva from divesting any Opioid or Opioid Product, in each case, including providing technical development services, transferring know-how and patents, and/or providing such other support services in connection therewith, provided



that all provisions of this Exhibit P shall apply to any subsequent purchaser with respect to the divested Opioid or Opioid Product.

- 7. This Exhibit P applies to the manufacture, sales, Promotion, marketing and distribution by Teva within the United States and its territories or involving Health Care Providers.
- 8. For the avoidance of doubt, nothing in this Exhibit P is intended to prohibit or restrict Teva's Promotion of non-Opioid products that are approved for the Treatment of Pain (including Ajovy), including by providing educational or other information about such non-Opioid products or providing support or funding to Third Parties specifically to support the use of such non-Opioid products. Teva shall not be restricted from referencing current pain care treatments or treatment modalities for purposes of Promotion of such non-Opioid products so long as such reference does not Promote Opioids or Opioid Products. The exclusion from this Consent Judgment of non-Opioid products approved for the Treatment of Pain shall in no way be construed as an approval or a sanction by the States of Teva's business practices with respect to any such non-Opioid product.

# J. Compliance with All Laws and Regulations Relating to the Sale, Promotion, and Distribution of Any Opioid Product

- 1. Teva shall comply with all state laws and regulations that relate to the sale, promotion, distribution, and disposal of any Opioid Product, provided that nothing in this paragraph requires Teva to violate federal law or regulations, including but not limited to:
  - a. State Controlled Substances Act, including all guidance issued by applicable state regulator(s);
  - b. State Consumer Protection Laws and Unfair Trade Practices Acts;
  - c. State laws and regulations related to opioid prescribing, distribution and disposal; and
  - d. State Specific Laws.

#### K. Compliance Deadlines.

1. Teva must be in full compliance with the provisions included in Exhibit P by the Effective Date.

# L. Training

1. Teva shall provide regular training, at least once per year, to relevant employees on their obligations imposed by this Agreement.

# EXHIBIT A

# III. CLINICAL DATA TRANSPARENCY

#### A. Data to Be Shared

- 1. Teva shall share the following clinical data through a third-party data archive that conforms to the requirements defined below to increase the transparency of its clinical research.
  - a. Teva shall make available all previously disclosed data and/or information regarding Teva Opioid Products;
  - b. Teva shall make available all previously unreleased data regarding Teva Opioid Products located in its possession, custody or control after a reasonably diligent search, for both approved and unapproved indications, including:
    - i. Full analyzable data set(s) (including individual participantlevel data de-identified by an independent biostatistician);
    - ii. The clinical study report(s) redacted for commercial or personal identifying information;
    - iii. The full protocol(s) (including the initial version, final version, and all amendments); and
    - iv. Full statistical analysis plan(s) (including all amendments and documentation for additional work processes); and
  - c. Teva shall make available the above information for all studies for any new Teva Opioid Product or new indications within 6 months after regulatory approval or 18 months after study completion, whichever occurs later.
  - d. Data related to Investigator Sponsored Studies completed prior to the Effective Date are subject to the requirements in this Section III.A.1 if such data can be located in Teva's possession, custody or control after a reasonably diligent search.
  - e. Data related to Investigator Sponsored Studies completed after the Effective Date are subject to the requirements of this Section III.A.1.

# **B.** Third-Party Data Archive

1. Teva shall share the above information via a third-party data archive that makes clinical data available to Qualified Researchers with a bona fide scientific research proposal.



- 2. The data archive shall have a panel of reviewers with independent review authority to determine whether the researchers are qualified, whether a research application seeks data for bona fide scientific research, and whether a research proposal is complete.
- 3. The panel may exclude research proposals with a commercial interest.

### C. Non Interference

1. Teva shall not interfere with decisions made by the staff or reviewers associated with the third-party data archive.

#### **D. Data Use Agreement**

1. Any data sharing agreement with a Qualified Researcher who receives shared data via the third-party data archive shall contain contact information for Teva's pharmacovigilance staff. Every agreement shall require the lead Qualified Researcher to inform Teva's pharmacovigilance staff within 24 hours of any determination that research findings could detrimentally impact the risk-benefit assessment regarding the product. The lead Qualified Researcher may also inform regulatory authorities of the safety signal impacting the risk-benefit assessment. Teva's pharmacovigilance staff shall take all necessary and appropriate steps upon receipt of such safety information, including but not limited to notifying regulatory authorities or the public.

#### E. Cost

1. Teva shall bear all costs for making data and/or information available.

#### IV. TERM

- A. Unless addressed in Section IV.B below, each term of this Exhibit P shall apply for thirteen (13) years from the Effective Date.
- B. The provisions of Section II.A ("Ban on Promotion"), Section II.I ("General Provisions"), and Section II.J ("Compliance with All Laws and Regulations Relating to the Sale, Promotion and Distribution of Any Opioid Product") shall not be subject to any term.

# V. DOCUMENT DISCLOSURE

#### A. Documents Subject to Public Disclosure

The following documents must be provided to each Settling State and are subject to public disclosure in perpetuity, except for the redactions authorized by section B:

1. All Teva-produced documents admitted as trial exhibits in *In re Opioid Litigation*, Index No. 400000/2017 (N.Y. Sup. Ct., Suffolk County), *The City and County of* 



San Francisco, California and the People of the State of California, acting by and through San Francisco City Attorney David Chiu v. Purdue Pharma L.P., et al., Case No. 3:18-cv-7591-CRB (N.D. Cal.), The State of West Virginia ex rel. Patrick Morrisey, Attorney General v. Teva Pharmaceutical Industries Ltd., et al., Civil Action No. 19-C-104 BNE (W. Va. Cir. Ct., Boone County), or The People of the State of California, acting by and through Santa Clara County Counsel James R. Williams, Orange County District Attorney Tony Rackauckas, Los Angeles County Counsel Mary C. Wickham, and Oakland City Attorney Barbara J. Parker v. Purdue Pharma L.P., et al., Case No. 30-2014-00725287-CU-BT-CXC (Cal. Super. Ct., Orange County) and Oklahoma v. Purdue Pharma L.P., et al., No. CJ-2017-816 (Cleveland Cty., Okla. Dist. Ct.), together with complete trial transcripts.

- 2. All Teva deposition transcripts and exhibits from or produced in the matters identified in section A.1, as well as in *In re Nat'l Prescription Opiate Litig.*, No. 1:17-MD-2804 (N.D. Ohio).
- 3. All summary judgment filings, proposed findings of fact and law, and expert reports relating to the claims against Teva that were filed in the matters identified in section A.2 and A.3, together with related exhibits.
- 4. All documents, indices, and privilege logs produced in *In re Nat'l Prescription Opiate Litig.*, No. 1:17-MD-2804 (N.D. Ohio) ("the MDL") bearing the bates prefixes Acquired\_Actavis and TEVA\_MDL\_A and produced on or before October 4, 2019, except personnel files produced on Jan. 16, 2019, Jan. 20, 2019, Feb. 8, 2019, and Aug. 10, 2019.
- 5. All documents provided under this provision must be provided in an appropriate electronic format with appropriate metadata.

#### **B.** Information That Teva May Redact

- 1. The following categories of information are exempt from public disclosure:
  - a. Information subject to trade secret protection. A "trade secret" is information, including a formula, pattern, compilation, program, device, method, technique or process, that (a) derives independent economic value, actual or potential, from not being generally known to the public or to other persons who can obtain economic value from its disclosure and use; and (b) is the subject of efforts that are reasonable under the circumstances to maintain its secrecy. Even if the information falls within the definition, "trade secret" does not include information reflecting sales or promotional strategies, tactics, targeting, or data, or internal communications related to sales or promotion or information in documents dated more than five (5) years before the disclosure required by this section.
  - b. Confidential personal information. "Confidential personal information" means individual Social Security or tax identification numbers, personal financial account numbers, passport numbers, driver license numbers, home



addresses, home telephone numbers, personal email addresses, and other personally identifiable information protected by law from disclosure. "Confidential personal information" does not include the names of Teva's officers, directors, employees, consultants, agents, or attorneys or of prescribers or of officials of a government agency.

- c. Information that is inappropriate for public disclosure because it is subject to personal privacy interests recognized by law (e.g., HIPAA), or contractual rights of third parties that Teva may not abrogate.
- d. Information regarding Teva employees' personal matters unrelated to Teva, including emails produced by Teva custodians discussing vacation or sick leave, family, or other personal matters.
- e. Information that is protected by the attorney–client or attorney work product privilege.
- f. Financial documents designated as "Highly Confidential" or "Highly Confidential Information" under Case Management Order No. 2 in *In re Nat'l Prescription Opiate Litig.*, No. 1:17-MD-2804 (N.D. Ohio) and produced in response to the April 3, 2019 Ruling Regarding Jurisdictional Discovery on Defendants Teva, and Mallinckrodt, including tax returns including all schedules and attachments, policies regarding accounting, and annual reports.

#### C. Redaction of Documents Containing Protected Information

- 1. Whenever a document contains information subject to a claim of exemption pursuant to section B, Teva will provide the document in redacted form. Such redactions must indicate that trade secret and/or private information, as appropriate, has been redacted. Redactions are limited to the minimum redactions possible, consistent with section B.
- 2. Teva must provide to each Settling State a log noting each document redacted. The log must also provide fields stating the basis for redacting the document, with sufficient detail to allow an assessment of the merits of the assertion. The log is subject to public disclosure in perpetuity. The log shall be provided by the production deadline.
- 3. In addition to the redacted documents, Teva shall, upon any Settling State's request, also produce all documents identified in Section A above in unredacted form to such Settling State at the same time, but only to the extent the document was produced by Teva in an unredacted form in the underlying litigation, and only for the purpose of permitting a merits assessment and potential challenge of the redaction pursuant to section VII herein.





#### D. Public Disclosure Through a Document Repository

1. Each Settling State may publicly disclose all documents covered by this section through a public repository maintained by a governmental, non-profit, or academic institution. Each Settling State may specify the terms of any such repository's use of those documents, including allowing the repository to index and make searchable all documents subject to public disclosure, including the metadata associated with those documents.

#### E. Timeline for Production

1. Teva shall produce all documents required by Section A within nine months from the Effective Date.

# F. Support Payment

1. Within thirty (30) calendar days of the Effective Date, Teva will make one-time payments totaling \$1,375,000 to the University of California, San Francisco Foundation (UCSF Foundation) and The Johns Hopkins University, to be used to support a public repository of documents subject to this section.

# VI. INDEPENDENT MONITOR

#### A. Independent Monitor Committee

1. Within thirty (30) calendar days of the Effective Date, the Settling States shall designate a group of States to serve on an Independent Monitor Committee as the Settling States' representatives in the administration of the relevant terms of these Independent Monitor provisions (hereinafter, "Independent Monitor Committee").

#### **B. Independent Monitor Selection and Engagement**

- 1. Teva shall engage an Independent Monitor to review Teva's compliance with this Exhibit P. The Independent Monitor shall have or shall employ or retain personnel who have appropriate qualifications and experience related to the pharmaceutical industry and the laws governing the manufacture, marketing and sale of pharmaceuticals and controlled substances and the applicable requirements of federal and state law. To the extent that additional expertise is required for the engagement, the Independent Monitor may retain the services of third-parties, after consultation with and input from Teva and the Independent Monitor Committee.
- 2. The Independent Monitor and any retained third-parties shall at all times act in good faith and with integrity and fairness towards all parties.
- 3. The parties have agreed that the initial Independent Monitor shall be Gil Soffer of Katten, Muchin Rosenman LLP
- 4. The Independent Monitor can be replaced upon agreement of the Independent Monitor Committee and Teva. If the parties so agree, the process for selecting a replacement Independent Monitor shall be the process described in paragraphs i-iii below. The provisions of this Exhibit P shall apply to any successor Independent Monitor.
  - i. The Independent Monitor Committee and Teva will each identify the names of up to three (3) individuals, groups of individuals or firms as the pool of recommended candidates to serve as the Monitor, within (60) calendar days of the date the parties agree to replace the Monitor.
  - ii. The Independent Monitor Committee and Teva shall have the right to meet with and otherwise evaluate the candidates and conduct appropriate interviews of the personnel who are expected to work on the project. The following qualifications may be relevant considerations for the Independent Monitor Committee and Teva in evaluating candidates: (a) prior monitorship or oversight experience; (b) experience with federal health care and suspicious order monitoring laws, regulations, and programs; (c) experience with the pharmaceutical or health care industry; (d) access to sufficient resources to carry out the duties of the Monitor; and (e) experience with internal investigations or the investigative process.



- iii. If the Independent Monitor Committee and Teva do not agree on the appointment of any of the candidates from the initial pool of recommendations, the Independent Monitor Committee and/or Teva may identify additional qualified candidates, as the timeline permits. However, in the event the parties fail to reach agreement on a Monitor within ninety (90) calendar days of the date the parties agree to replace the monitor, the Independent Monitor Committee shall appoint an Independent Monitor.
- 5. In the event that the Independent Monitor Committee and Teva do not agree to the dismissal of the Independent Monitor, either the Independent Monitor Committee (through one of the Settling States on the Independent Monitor Committee) or Teva may submit the question of the Independent Monitor's dismissal to the court to which the Consent Judgment was presented in any Settling States on the Independent Monitor Committee, and the Independent Monitor shall only be dismissed if the court finds that there is Good Cause for dismissal. Good Cause for dismissal shall mean (a) a material and substantial breach of the terms of this Exhibit P by the Independent Monitor, including the failure to comply with the terms and limitations of this Exhibit P; (b) any act of dishonesty, misappropriation, embezzlement, intentional fraud, or similar conduct by the Independent Monitor; (c) any intentional act of bias or prejudice in favor or against either party by the Independent Monitor; or (d) conduct by the Independent Monitor that demonstrates unfitness to fulfill the functions of the Independent Monitor reasonably and competently. Good Cause shall not include disagreements with the decisions of the Independent Monitor pursuant to this Exhibit P, unless there is a clear pattern in the Independent Monitor's decisions that demonstrates that the Independent Monitor has not been acting as an independent third party in rendering decisions.

#### C. Costs of the Independent Monitor

1. Teva shall pay all reasonable and necessary fees and costs of the Independent Monitor. Reasonable and necessary fees and costs shall be limited to those set out in the Independent Monitor work plan and contract, but in no event shall they exceed \$1,000,000 per year, inclusive of fees and costs for any personnel or third-parties that the Independent Monitor engages or retains.

# D. Term and Reporting Periods

- 1. The term of the Independent Monitor will be five (5) years from the Effective Date, divided into ten (10) six-month periods for purposes of the reviews and reporting described in Section VI.H ("Reporting Periods").
- The Independent Monitor shall be terminated and the oversight shall cease within thirty (30) calendar days of the Independent Monitor Committee receiving a certification from Teva that it has stopped selling Opioid Products for end-use consumption in the United States.

#### E. Independent Monitor's Scope of Work

1. The Independent Monitor's responsibilities shall encompass Teva's ongoing compliance



with the specific requirements of the Exhibit P as it relates to the following areas: (1) Promotion and sale of Opioids or Opioid Products; (2) Promotion of Opioid-Induced Side Effects Treatment Product; (3) Promotion relating to the Treatment of Pain; (4) Financial Reward or Discipline Based on Volume of Opioid Sales; (5) funding and grants to third parties concerning Opioids, Opioid Products, or the Treatment of Pain; (6) lobbying concerning Opioids, Opioid Products, or the Treatment of Pain; (7) Prescription Savings Programs for Opioid Products; (8) Monitoring and Reporting of Direct and Downstream Customers; (9) training concerning Teva's obligations under Exhibit P (hereinafter referred to as the "Scope of Work"). The Independent Monitor's Scope of Work and review applies to the manufacture, sales, Promotion, marketing and distribution by Teva within the United States and its territories or involving Health Care Providers. The Independent Monitor will report his or her findings as provided in Section VI.H below.

- 2. Within thirty (30) calendar days after the appointment of the Independent Monitor, the Independent Monitor Committee and Teva shall agree with the Independent Monitor on a work plan and contract. The work plan shall set forth in detail the manner in which the Independent Monitor will carry out his or her responsibilities under this Exhibit P, and the general scope of information that the Independent Monitor will seek to review in fulfilling the Independent Monitor's Scope of Work. It is not intended that the Independent Monitor will conduct his or her own inquiry into the historical events that allegedly gave rise to this Consent Judgment. The work plan shall also include all reasonable and necessary costs of the Independent Monitor, as well as a process by which Teva may challenge Independent Monitor costs as excessive, duplicative or unnecessary.
- 3. If the Independent Monitor, the Independent Monitor Committee and Teva fail to reach agreement on a work plan within the designated time frame, the Independent Monitor Committee shall determine a fair and reasonable work plan and contract in consultation with Teva and the Independent Monitor.
- 4. At least annually, and more frequently if appropriate, Teva and the Independent Monitor Committee will meet in person or virtually to discuss the work of the Independent Monitor and any suggestions, comments, or improvements Teva may wish to discuss with or propose to the Independent Monitor Committee, including with respect to the scope and costs of the work of the Independent Monitor, unless Teva and the Independent Monitor Committee believe such a meeting is unnecessary.

#### F. Independent Monitor Access to Information

1. In connection with its review of Teva's compliance with the terms identified in Section VI.E above, the Independent Monitor shall be vested with reasonably broad discretion to review Teva's compliance with the terms of Exhibit P covered by the Scope of Work, including access to documents and the right to interview employees, as is reasonably necessary to fulfill its duties under this Consent Judgment, with reasonable notice to Teva and without unreasonable interference in Teva's or its employees' ability to perform day-to-day operations. The Independent Monitor shall have all powers reasonable and necessary to efficiently and effectively discharge its responsibilities.



- 2. The Chief Compliance Officer of Teva shall serve as the primary point of contact for the Independent Monitor to facilitate the Independent Monitor's reasonable access to documents, materials, or employees necessary to review for compliance with Exhibit P. The Independent Monitor shall make a good faith effort to leverage Teva's existing compliance mechanisms when reviewing Teva's compliance with the terms of Exhibit P identified in Section VI.E, above. The Independent Monitor shall communicate any request for documents, materials, or access to employees to the Chief Compliance Officer, but, subject to the terms hereof, is not prohibited from speaking with any other current or former employees of Teva. Teva shall not intimidate, harass, threaten, or penalize any employee or former employee for his or her cooperation with or assistance to the Independent Monitor.
- 3. If at any time the Independent Monitor reasonably believes that there is undue delay, resistance, interference, limitation, or denial of access to any records or to any employee deemed necessary by the Independent Monitor to implement or review compliance by Teva with the Injunctive Terms, the Independent Monitor may meet and confer with Teva's Chief Compliance Officer. If the Independent Monitor cannot resolve such limitation or denial, it shall be immediately reported to the Independent Monitor Committee.
- 4. To the extent that any of the documents requested by the Independent Monitor contain material protected from disclosure by the attorney-client privilege or attorney work product doctrine, Teva may redact the privileged material before providing the documents to the Independent Monitor.

#### G. Settling States' Access to Independent Monitor

1. There shall be no limitation on the ability of the Independent Monitor to communicate at any time with Settling States regarding Teva's conduct.

#### H. Independent Monitor Reports

- 1. Observations and Recommendations
  - i. To the extent that the reviews conducted by the Independent Monitor raise questions or concerns about particular decisions made or conduct engaged in by Teva regarding issues within the Scope of Work, the Independent Monitor may conduct interviews of personnel of Teva who were involved in the decisions or conduct at issue. If the Independent Monitor continues to have questions or concerns about particular decisions or conduct, after conducting interviews, the Independent Monitor shall include a description of the question or concern in the Final Report described below. If the Independent Monitor notes any areas for potential improvement regarding matters within the Scope of Work during the course of the reviews conducted pursuant to the Injunctive Relief Terms, the Independent Monitor shall include any such recommendations in the Final Report. Collectively, any such questions, concerns or recommendations will be referred to as "Observations and Recommendations."

- 2. Draft and Final Reports
  - No later than thirty (30) calendar days after the close of a Reporting Period and/or at any other time deemed reasonably necessary by the Independent Monitor, the Independent Monitor shall provide Teva with a draft report identifying and detailing any Potential Violations and the bases therefore (the "Draft Report"). Potential Violations shall mean Teva's failure to comply with the specific provisions of Exhibit P that the Independent Monitor is tasked with overseeing as set forth in the Scope of Work and work plan, as reasonably determined by the Independent Monitor and supported by documentation (where available). Identification of Potential Violations in the Draft Report shall not be considered a breach of the Consent Judgment. Teva shall have the right to cure any Potential Violation, in accordance with the below provisions. The Draft Report will also contain detailed descriptions of any Observations and Recommendations.
  - ii. Within thirty (30) calendar days of its receipt of the Draft Report, Teva will provide comments and responses to the Draft Report. Teva will, among other things:
    - (1) Respond to each Potential Violation, including, where appropriate, explaining why no violation occurred, or describing any corrective action taken (or to be taken) as a result of the findings made by the Independent Monitor, including, where appropriate, providing documentation supporting a relevant decision or additional context explaining the Potential Violation and why it occurred.
    - (2) Respond to each Observation and Recommendation.
  - iii. Within thirty (30) calendar days of receipt of Teva's comments and responses to the Draft Report, the Independent Monitor shall provide a final report (the "Final Report"). The Final Report shall be provided simultaneously to the Independent Monitor Committee and Teva. The Independent Monitor Committee may share the Final Report with any Settling State. The Independent Monitor shall provide the Independent Monitor Committee with a copy of any Draft Report that has been subsequently revised upon conferral with Teva and, upon request, the Independent Monitor Committee shall be granted access to any other Draft Reports.
  - iv. The Final Report shall set forth:
    - (1) The Independent Monitor's evaluation of Teva's compliance with the provisions identified in Sections VI.E and VI.F above and the factual basis for the Independent Monitor's conclusions, including whether a Potential Violation has occurred and an explanation of the nature of the Potential Violation.
    - (2) The Independent Monitor's conclusion as to whether Teva has cured any Potential Violations. In the event that the Independent Monitor changes its initial determination after receiving Teva's response, the Independent Monitor will report its initial determination and its revised determination in the Final Report in sufficient detail so that the Independent Monitor



Committee can evaluate the basis for both determinations. The identification of uncured Potential Violations in the Final Report can be considered a breach of the Consent Judgment.

- (3) The Final Report need not recite or describe comprehensively Teva's history or compliance policies, procedures and practices, but rather may focus on those areas with respect to which the Independent Monitor wishes to make recommendations, if any, for improvement or which the Independent Monitor otherwise concludes merit particular attention.
- (4) The Final Report shall include a listing of the Observations and Recommendations made by the Independent Monitor and responses of Teva.
- v. For the duration of the Independent Monitor's term, the Settling States may take any action against Teva to enforce the Injunctive Relief terms within the Independent Monitor's Scope of Work as identified in Section VI.E above upon receiving notice of an uncured Potential Violation in a Final Report. The Settling States are not required to abide by the procedures set forth in the Notice and Cure provision below with regard to such uncured Potential Violations.
- vi. For the duration of the Independent Monitor's term, should a Settling State disagree with the Independent Monitor's determination as to whether a Potential Violation has occurred or been cured under the Injunctive Relief terms within the Independent Monitor's Scope of Work as identified in Section VI.E above, the Settling State shall meet and confer with the Independent Monitor, the Independent Monitor Committee, and Teva to express its concerns. Teva shall have a reasonable opportunity to explain why it believes it is in compliance with Exhibit P, to further explain the actions taken to cure the Potential Violation and/or to take additional corrective actions to address the state's concerns. If, after engaging in this meet and confer process and affording Teva a reasonable opportunity to explain or take further action, the Settling State is not satisfied that the Potential Violation has been cured, it may take any action to enforce the terms of this Consent Judgment.
- vii. Notwithstanding Sections VI.H.2.v and VI.H.2.vi, the Settling States may take any action, including, but not limited to legal action to enforce compliance with the Consent Judgment, without delay if the Settling State believes that a threat to the health or safety of the public requires immediate action.
- viii. The Independent Monitor's reports and testimony may be used by the Settling States in any action or proceeding. No action or lack of action by the Settling States regarding information received from the Independent Monitor regarding Teva's conduct shall be considered affirmation, acceptance, or ratification of that conduct by the Settling States.
- ix. Nothing in this Judgment limits the right of the Settling States to conduct investigations or examinations unrelated to the work of the Independent Monitor.



# I. Confidentiality

- 1. Teva may designate materials and information that it believes contain trade secret or other commercially sensitive information as "Confidential." Materials and information provided by Teva to the Independent Monitor that are designated "Confidential" (and any parts, portions, or derivations thereof) and shall not be disclosed or distributed to any person or entity other than those authorized by these provisions, subject to the provisions in Section VI.H.2.e.
- 2. All materials obtained from Teva by the Independent Monitor and in the Independent Monitor's possession shall be returned to Teva or destroyed at the conclusion of the Independent Monitor's term.
- 3. If any of the Settling States receive a request for disclosure of any material or information received by the Settling State from the Independent Monitor, pursuant to a subpoena, court order, data practices act, freedom of information act, public information act, public records act, or similar law ("Third Party Request") the Attorney General shall notify Teva of the Third Party Request and the Confidential Information to be disclosed so that Teva may seek a protective order or otherwise challenge or object to the disclosure. Each of the Settling States agrees to provide Teva with at least ten (10) business days' advance notice before complying with any Third-Party Request for Confidential Information, except where state law requires a lesser period of advance notice.

#### J. Retention of Documents

1. Teva shall generate, retain and make readily available to any of the Settling States for inspection, upon reasonable notice and without the necessity of a subpoena or other legal process, all material records and documents reasonably necessary to document compliance with Exhibit P. Teva shall maintain these records and documents for a minimum of five (5) years after the Independent Monitor's last Final Report.

#### VII. ENFORCEMENT

- A. For the purposes of resolving disputes with respect to compliance with Exhibit P, other than those addressed in Sections VI.H.2.v and VI.H.2.vi, should any of the Settling States have reason to believe that Teva has violated a provision of Exhibit P, then such Settling State shall notify Teva in writing of the specific objection, identify with particularity the provisions of Exhibit P that the practice appears to violate, and give Teva thirty (30) days to respond to the notification ("Response Period").
- B. Upon receipt of written notice from any of the Settling States, Teva shall provide a written response to the Settling State's notification, containing either a statement explaining why Teva believes it is in compliance with Exhibit P, or a detailed explanation of how the alleged violation occurred and a statement explaining how and when Teva intends to remedy or has remedied the alleged violation. Teva may request a reasonable amount of additional time to cure any violation through such remedial measures ("Cure Period") and the Settling State shall not unreasonably withhold approval of such request.



- C. The Settling State may not take any action concerning the alleged violation of Exhibit P during the Response and Cure Periods. Nothing shall prevent the Settling State from agreeing in writing to provide Teva with additional time beyond the thirty (30) days to respond to the notice. However, the Settling State may take any action, including, but not limited to legal action to enforce compliance with the Consent Judgment, without delay if the Settling State believes that a threat to the health or safety of the public requires immediate action.
- D. The Settling State may bring an action against Teva to enforce the terms of Exhibit P, but only after providing Teva an opportunity to respond to the notification and, if agreed upon, a period to cure any violation, as described above, or within any other period as agreed to by Teva and the Settling State.
- E. Nothing in this Consent Judgment shall be interpreted to limit any Settling State's Civil Investigative Demand ("CID") or investigative subpoena authority, to the extent such authority exists under applicable state law.
- F. Nothing herein shall be construed to exonerate any failure to comply with any provision of Exhibit P after the Effective Date, or to compromise the authority of any Settling State to take action for any failure to comply with Exhibit P.

# EXHIBIT A

# <u>Exhibit Q</u> Anda Injunctive Relief

# I. <u>INTRODUCTION</u>

- A. Within ninety (90) days of the Effective Date unless otherwise set forth herein, Anda shall implement the injunctive relief terms set forth in Sections II through XIX (the *"Injunctive Relief Terms"*) in its Controlled Substance Monitoring Program ("*CSMP*").
- B. The Effective Date of these Injunctive Relief Terms shall be defined by Section <u>I</u> of the Settlement Agreement, dated as of November 22, 2022, which incorporates these Injunctive Relief Terms as <u>Exhibit Q</u>.
- C. The parties acknowledge that agreement to the Injunctive Relief Terms does not constitute an admission that Anda's existing CSMP does not comply with the requirements of law. Anda shall modify its CSMP as required by the Injunctive Relief Terms within ninety (90) days of the Effective Date.
- D. The Parties acknowledge that Anda is predominantly a Secondary Source Distributor (as defined herein) to the Anda Customers, has in place a CSMP, and will develop a modified CSMP in accordance with this Agreement, that is tailored to the business of distributing products to Customers as a Secondary Source Distributor. The Parties acknowledge that the Anda CSMP may be different from the CSMPs implemented by other distributors, including other Primary or Secondary Source Distributors.
- E. Primary Source Distributors and Secondary Source Distributors may use different analytical tools to identify and characterize Customers' ordering patterns, order frequencies and order sizes, and deviations therefrom. Analytical tools and, where applicable, algorithms, adopted and implemented by any particular distributor are not dispositive of the appropriate methods and tools to be implemented by Anda or other distributors.
- F. Nothing contained herein shall prohibit Anda from divesting any or all of its distribution operations provided that all provisions of this Injunctive Relief shall apply to any subsequent purchaser with respect to the divested operations.

# II. <u>TERM</u>

A. The duration of the Injunctive Relief Terms contained in Sections IV through XVI shall be ten (10) years from the Effective Date.

# III. <u>DEFINITIONS</u>

A. *"Anda."* Anda, Inc. and Anda Pharmaceuticals, Inc. and each of their current and former parents, subsidiaries, predecessors, successors, affiliates, divisions, assigns, officers, directors, agents, employees and principals.

- B. *"Audit Report."* As defined in Section XVIII.I.3.
- C. *"Big 3 Distributor Injunctive Terms."* Exhibit P of the Settlement Agreement, dated as of July 21, 2021, between McKesson Corporation, Cardinal Health, Inc., and AmerisourceBergen Corporation and certain States and subdivisions.
- D. "*Chain Customers.*" Chain retail pharmacies that have centralized corporate headquarters and have multiple specific retail pharmacy locations from which Controlled Substances are dispensed to individual patients.
- E. "Chief Diversion Control Officer." As defined in Section IV.A.
- F. *"Clearinghouse."* The system established by Section XVII of the Big 3 Distributor Injunctive Terms.
- G. *"Clearinghouse Advisory Panel."* As defined in Section XVII.B.4 of the Big 3 Distributor Injunctive Terms.
- H. "Controlled Substances." Those substances designated under schedules II-V pursuant to the federal Controlled Substances Act and the laws and regulations of the Settling States that incorporate federal schedules II-V. For purposes of the requirements of the Injunctive Relief Terms, Gabapentin shall be treated as a Controlled Substance, except for purposes of Section XII for Customers located in States that do not regulate it as a controlled substance or similar designation (e.g., drug of concern).
- I. *"Corrective Action Plan."* As defined in Section XIX.B.7.b.
- J. *"CSMP."* As defined in Section I.A.
- K. *"CSMP Committee."* As defined in Section VI.A.
- L. "*Customers*." Refers collectively to current, or where applicable potential, Chain Customers and Independent Retail Pharmacy Customers. "Customers" do not include long-term care facilities, hospital pharmacies, and pharmacies that serve exclusively inpatient facilities.
- M. *"Data Security Event."* Refers to any compromise, or threat that gives rise to a reasonable likelihood of compromise, by unauthorized access or inadvertent disclosure impacting the confidentiality, integrity, or availability of Dispensing Data.
- N. "Dispensing Data." Includes, unless altered by the Clearinghouse Advisory Panel:
  (i) unique patient IDs; (ii) patient zip codes; (iii) the dates prescriptions were dispensed; (iv) the NDC numbers of the drugs dispensed; (v) the quantities of drugs dispensed; (vi) the day's supply of the drugs dispensed; (vii) the methods of payment for the drugs dispensed; (viii) the prescribers' names; (ix) the prescribers' NPI or



DEA numbers; and (x) the prescribers' zip codes or addresses. The Clearinghouse will be solely responsible for collecting Dispensing Data.

- O. *"Draft Report."* As defined in Section XVIII.I.1.
- P. *"Effective Date."* As defined in Section I.B.
- Q. *"Highly Diverted Controlled Substances.*" Includes: (i) oxycodone; (ii) hydrocodone; (iii) hydromorphone; (iv) tramadol; (v) oxymorphone; (vi) morphine; (vii) methadone; (viii) carisoprodol; (ix) alprazolam; and (x) fentanyl. Anda shall annually review this list to determine whether changes are appropriate and shall add Controlled Substances to the list of Highly Diverted Controlled Substances as needed based on information provided by the DEA and/or other sources related to drug diversion trends. Anda shall notify the State Compliance Review Committee and the Monitor of any additions to the list of Highly Diverted Controlled Substances. Access to Controlled Substances predominately used for Medication-Assisted Treatment shall be considered when making such additions.
- R. *"Independent Retail Pharmacy Customers."* Retail pharmacy locations that do not have centralized corporate headquarters and dispense Controlled Substances to individual patients.
- S. *"Injunctive Relief Terms."* As defined in Section I.A.
- T. *"Monitor."* As defined in Section XVIII.
- U. *"National Arbitration Panel."* As defined by Section I of the Settlement Agreement, dated as of November 22, 2022 which incorporates these Injunctive Relief Terms as Exhibit.
- V. *"NDC."* National Drug Code.
- W. *"Non-Controlled Substance."* Prescription medications that are not Controlled Substances.
- X. *"Notice of Potential Violation."* As defined in Section XIX.B.2.
- Y. "Order." A unique Customer request on a specific date for (i) a certain amount of a specific dosage form or strength of a Controlled Substance or (ii) multiple dosage forms and/or strengths of a Controlled Substance. For the purposes of this definition, each line item on a purchasing document or DEA Form 222 is a separate order, except that a group of line items either in the same drug family or DEA base code (based upon the structure of Anda's CSMP) may be considered to be a single order.
- Z. *"Pharmacy Customer Data."* Aggregated and/or non-aggregated data provided by the Customer for a 90-day period.



- 1. To the extent feasible based on the functionality of a Customer's pharmacy management system, Pharmacy Customer Data shall contain (or, in the case of non-aggregated data, shall be sufficient to determine) the following:
  - a) A list of the total number of prescriptions and dosage units for each NDC for all Controlled Substances and non-Controlled Substances;
  - b) A list of the top five prescribers of each Highly Diverted Controlled Substance by dosage volume and the top ten prescribers of all Highly Diverted Controlled Substances combined by dosage volume. For each prescriber, the data shall include the following information:
    - Number of prescriptions and doses prescribed for each Highly Diverted Controlled Substance NDC;
    - (2) Number of prescriptions for each unique dosage amount (number of pills per prescription) for each Highly Diverted Controlled Substance NDC;
    - (3) Prescriber name, DEA registration number, and address; and
    - (4) Medical practice/specialties, if available;
  - c) Information on whether the method of payment was cash for (a) Controlled Substances, and (b) non-Controlled Substances; and
  - d) Information on top ten patient residential areas by five-digit ZIP code prefix for filled Highly Diverted Controlled Substances by dosage volume, including number of prescriptions and doses for each Highly Diverted Controlled Substance NDC.
- 2. Anda is not required to obtain Pharmacy Customer Data for all Customers. Pharmacy Customer Data only needs to be obtained under circumstances required by the Injunctive Relief Terms and the applicable CSMP policies and procedures. Anda's CSMP policies and procedures shall describe the appropriate circumstances under which and methods to be used to obtain and analyze Pharmacy Customer Data.
- 3. Anda shall only collect, use, disclose or retain Pharmacy Customer Data consistent with applicable federal and state privacy and consumer protections laws. Anda shall not be required to collect, use, disclose or retain any data element that is prohibited by law or any element that would require notice to or consent from the party who is the subject of the data element, including, but not limited to, a third party (such as a prescriber) to permit collection, use, disclosure and/or retention of the data.
- AA. *"Primary Source Distributor."* With respect to any individual Customer, a distributor of pharmaceutical products who serves with respect to such Customer as the primary source of Controlled Substances to such Customer.

- BB. "Potential Violation." As defined in Section XIX.B.1.
- CC. "Reporting Periods." As defined in Section XVIII.D.1.
- DD. "Secondary Source Distributor." With respect to any individual Customer, a distributor of pharmaceutical products who does not serve with respect to such Customer as the primary source of Controlled Substances to such Customer.
- EE. *"Settling State."* Means any Eligible State that has entered into the Settlement Agreement, dated as of November 22, 2022 which incorporates these Injunctive Relief Terms as Exhibit Q.
- FF. *"State Compliance Review Committee."* The initial State Compliance Review Committee members are representatives from the Attorneys General Offices of Connecticut, North Carolina, and Tennessee. The membership of the State Compliance Review Committee may be amended at the discretion of the Settling States.
- GG. "Suspicious Orders." As defined under federal law and regulation and the laws and regulations of the Settling States that incorporate the federal Controlled Substances Act. Suspicious Orders currently include, but are not limited to, orders of unusual size, orders deviating substantially from a normal pattern, and orders of unusual frequency.
- HH. *"Threshold."* The total volume of a particular drug family, DEA base code, or a particular formulation of a Controlled Substance that Anda shall allow a Customer to purchase in any particular period. This term may be reassessed during Phase 2-B of the Clearinghouse.
- II. *"Third Party Request."* A request from an entity other than Anda, a Settling State, or the Monitor pursuant to a subpoena, court order, data practices act, freedom of information act, public information act, public records act, or similar law.
- JJ. "Top Prescriber." A prescriber who, for a Customer, is either (i) among the top five
   (5) prescribers of each Highly Diverted Controlled Substance or (ii) among the top
   ten (10) prescribers of Highly Diverted Controlled Substances combined, as
   determined from the most recent Pharmacy Customer Data for that Customer.

#### IV. <u>CSMP PERSONNEL</u>

A. Anda shall establish or maintain the position of Chief Diversion Control Officer, or other appropriately titled position, to oversee Anda's CSMP. The Chief Diversion Control Officer shall have appropriate experience regarding compliance with the laws and regulations concerning Controlled Substances, in particular laws and regulations requiring effective controls against the potential diversion of Controlled Substances. The Chief Diversion Control Officer shall report directly to either the



senior executive responsible for U.S. pharmaceutical distribution or the most senior legal officer at Anda.

- B. The Chief Diversion Control Officer shall be responsible for the approval of material revisions to the CSMP.
- C. The Chief Diversion Control Officer shall provide at least quarterly reports to the CSMP Committee regarding Anda's operation of the CSMP, including the implementation of any changes to the CSMP required by these Injunctive Relief Terms.
- D. Anda's CSMP functions, including, but not limited to, the onboarding and approval of new Customers for the sale of Controlled Substances, setting and adjusting Customer Thresholds for Controlled Substances, terminating or suspending Customers, and submitting Suspicious Orders and other reports to Settling States (or the Clearinghouse, when operational), but excluding support necessary to perform these functions, shall be conducted exclusively by Anda's CSMP personnel or qualified third-party consultants.
- E. Staffing levels of Anda's CSMP department shall be reviewed periodically, but at least on an annual basis, by Anda's CSMP Committee. This review shall include consideration of relevant developments in technology, law, and regulations to ensure the necessary resources are in place to carry out the program in an effective manner.
- F. Personnel in Anda's CSMP department shall not report to individuals in Anda's sales department, and sales personnel shall not be authorized to make decisions regarding the promotion, compensation, demotion, admonition, discipline, commendation, periodic performance reviews, hiring, or firing of CSMP personnel.
- G. The CSMP policies and procedures shall be published in a form and location readily accessible to all CSMP personnel at Anda.

# V. <u>INDEPENDENCE</u>

- A. Anda's sales personnel compensated with commissions shall not be compensated based on revenue or profitability targets or expectations for sales of Controlled Substances. However, Anda's personnel may, as applicable, be compensated (including incentive compensation) based on formulas that include total sales for all of Anda's products, including Controlled Substances. The compensation of sales personnel shall not include incentive compensation tied solely to sales of Controlled Substances.
- B. For any Anda personnel who are compensated at least in part based on Customer sales, Anda shall ensure the compensation of such personnel is not decreased by a CSMP-related suspension or termination of a Customer or as a direct result of the reduction of sales of Controlled Substances to a Customer pursuant to the CSMP.



- C. Anda's sales personnel shall not be authorized to make decisions regarding the implementation of CSMP policies and procedures, the design of the CSMP, the setting or adjustment of Thresholds, or other actions taken pursuant to the CSMP, except sales personnel must provide information regarding compliance issues to CSMP personnel promptly. Anda's sales personnel are prohibited from interfering with, obstructing, or otherwise exerting control over any CSMP department decision-making.
- D. Anda shall review its compensation and non-retaliation policies and, if necessary, modify and implement changes to those policies to effectuate the goals of, and incentivize compliance with, the CSMP.
- E. Anda shall maintain a telephone, email, and/or web-based "hotline" to permit employees and/or Customers to anonymously report suspected diversion of Controlled Substances or violations of the CSMP, Anda company policy related to the distribution of Controlled Substances, or applicable law. Anda shall share the hotline contact information with their employees and Customers. Anda shall maintain all complaints made to the hotline, and document the determinations and bases for those determinations made in response to all complaints.

# VI. <u>OVERSIGHT</u>

- A. To the extent not already established, Anda shall establish a committee that includes senior executives with responsibility for legal, compliance, distribution and finance to provide oversight over its CSMP (the "CSMP Committee"). The Chief Diversion Control Officer shall be a member of the CSMP Committee. The CSMP Committee shall not include any employee(s) or person(s) performing any sales functions on behalf of Anda; provided that service on the CSMP Committee by any senior executives listed in this paragraph whose responsibilities may include, but are not limited to, management of sales functions shall not constitute a breach of the Injunctive Relief Terms.
- B. Anda's CSMP Committee shall have regular meetings during which the Chief Diversion Control Officer shall present to the CSMP Committee with respect to, and the CSMP Committee shall evaluate, among other things: (1) any material modifications and potential enhancements to the CSMP including, but not limited to, those relating to Customer due diligence and Suspicious Order monitoring and reporting; (2) any significant new national and regional diversion trends involving Controlled Substances; (3) Anda's adherence to the CSMP policies and procedures, the Injunctive Relief Terms, and applicable laws and regulations governing the distribution of Controlled Substances; and (4) any technology, staffing, or other resource needs for the CSMP. The CSMP Committee shall have access to all CSMP reports. The CSMP Committee will review and approve the specific metrics used to identify the Red Flags set forth in Section VIII.
- C. On a quarterly basis, Anda's CSMP Committee shall send a written report to Anda's Chief Executive, Chief Financial, and Chief Legal Officer, as well as its Board of Directors, addressing: (1) Anda's substantial adherence to the CSMP policies and



procedures, the Injunctive Relief Terms, and applicable laws and regulations governing the distribution of Controlled Substances; (2) recommendations as appropriate about the allocation of resources to ensure the proper functioning of Anda's CSMP; and (3) significant revisions to the CSMP. The Board of Directors or a committee thereof at Anda shall document in its minutes its review of the quarterly CSMP Committee reports.

- D. To the extent not already established, the Board of Directors of Anda shall establish its own compliance committee (the "Board Compliance Committee") to evaluate, at a minimum, and on a quarterly basis: (1) the CSMP Committee's written reports; (2) Anda's substantial adherence to the CSMP policies and procedures, the Injunctive Relief Terms, and applicable laws and regulations governing the distribution of Controlled Substances; (3) Anda's code of conduct and any whistleblower reporting policies, including those prescribed by Section V.E; and (4) any significant regulatory and/or government enforcement matters within the review period relating to the distribution of Controlled Substances. Anda meets this requirement if it established, prior to the Effective Date, multiple committees of its Board of Directors that together have responsibilities outlined in this paragraph.
- E. The Board Compliance Committee shall have the authority to: (1) require management of Anda to conduct audits on any CSMP or legal and regulatory concern pertaining to Controlled Substances distribution, and to update its full Board of Directors on those audits; (2) to commission studies, reviews, reports, or surveys to evaluate Anda's CSMP performance; (3) request meetings with Anda's management and CSMP staff; and (4) review the appointment, compensation, performance, and replacement of Anda's Chief Diversion Control Officer.

#### VII. <u>MANDATORY TRAINING</u>

- A. Anda shall require all new CSMP personnel to attend trainings on its CSMP, its obligations under the Injunctive Relief Terms, and its duties with respect to maintaining effective controls against potential diversion of Controlled Substances and reporting Suspicious Orders pursuant to state and federal laws and regulations prior to conducting any compliance activities for Anda without supervision.
- B. Anda shall provide annual trainings to CSMP personnel on its CSMP, its obligations under the Injunctive Relief Terms, and its duties to maintain effective controls against potential diversion of Controlled Substances and report Suspicious Orders pursuant to state and federal laws and regulations.
- C. On an annual basis, Anda shall test its CSMP personnel on their knowledge regarding its CSMP, its obligations under the Injunctive Relief Terms, and its duties to maintain effective controls against potential diversion of Controlled Substances and to report Suspicious Orders pursuant to state and federal laws and regulations.
- D. And a shall train all third-party compliance consultants (defined as non-employees who are expected to devote fifty percent (50%) or more of their time to performing work related to Anda's CSMP, excluding information technology consultants not

engaged in substantive functions related to Anda's CSMP) performing compliance functions for Anda in the same manner as Anda's CSMP personnel.

E. At least every three (3) years in the case of existing employees, and within the first six (6) months of hiring new employees, Anda shall require operations, sales, and senior executive employees to attend trainings on its CSMP, its obligations under the Injunctive Relief Terms, the hotline established in Section V.E, and its duties to maintain effective controls against potential diversion of Controlled Substances and report Suspicious Orders pursuant to state and federal laws and regulations.

### VIII. <u>RED FLAGS</u>

- A. Within one hundred and twenty days (120) of the Effective Date, Anda shall, at a minimum, apply specific metrics to identify the potential Red Flags described in Section VIII.D with respect to Independent Retail Pharmacy Customers. For Chain Customers, the metrics used to identify the Red Flags described in Section VIII.D may be adjusted based on the specific business model and supplier relationships of the Chain Customer.
- B. And a shall evaluate and, if necessary, enhance or otherwise adjust the specific metrics it uses to identify Red Flags set forth in Section VIII.D.
- C. Anda shall provide annually to the Monitor the specific metrics it uses to identify Red Flags as set forth in Section VIII.D. The Monitor shall review the metrics used to identify Red Flags as set forth in Section VIII.D to assess whether the metrics are reasonable. The Monitor may, at its discretion, suggest revisions to the metrics in the annual Audit Report as part of the Red Flags Review set forth in Section XVIII.G.3.f. Anda may rely on its specific metrics to comply with the requirements of Section VIII unless and until the Monitor proposes a revised metric in connection with Section XVIII.
- D. For purposes of the Injunctive Relief Terms, "Red Flags" are defined as follows:
  - 1. Ordering ratio of Highly Diverted Controlled Substances to non-Controlled Substances: Analyze the ratio of the order volume of all Highly Diverted Controlled Substances to the order volume of all non-Controlled Substances to identify Customers with significant rates of ordering Highly Diverted Controlled Substances.
  - 2. Ordering ratio of Highly Diverted Controlled Substance base codes or drug families to non-Controlled Substances: Analyze the ratio of the order volume of each Highly Diverted Controlled Substance base code or drug family to the total order volume of all non-Controlled Substances to identify Customers with significant rates of ordering each Highly Diverted Controlled Substance base code or drug family.
  - 3. **Excessive ordering growth of Controlled Substances**: Analyze significant increases in the ordering volume of Controlled Substances using criteria to



identify customers that exhibit percentage growth of Controlled Substances substantially in excess of the percentage growth of non-Controlled Substances.

- 4. **Unusual formulation ordering:** Analyze ordering of Highly Diverted Controlled Substances to identify customers with significant ordering of high-risk formulations. High-risk formulations include, but are not limited to, 10mg hydrocodone, 8mg hydromorphone, 2mg alprazolam, singleingredient buprenorphine (i.e., buprenorphine without naloxone), and highly-abused formulations of oxycodone. On an annual basis (or as otherwise necessary), high-risk formulations of Highly Diverted Controlled Substances may be added, removed, or revised based on Anda's assessment and regulatory guidance.
- 5. **Out-of-area patients:** Analyze Pharmacy Customer Data or Dispensing Data to assess volume of prescriptions for Highly Diverted Controlled Substances for out-of-area patients (based on number of miles traveled between a patient's zip code and the pharmacy location, depending on the geographic area of interest) taking into consideration the percentage of out-of-area patients for non-Controlled Substances.
- 6. **Cash prescriptions:** Analyze Pharmacy Customer Data or Dispensing Data to assess percentage of cash payments for purchases of Controlled Substances taking into consideration the percentage of cash payments for purchases of non-Controlled Substances.
- 7. **Prescriber activity of Customers:** Analyze Pharmacy Customer Data or Dispensing Data to identify Customers that are dispensing Highly Diverted Controlled Substance prescriptions for Top Prescribers as follows:
  - a) Top Prescribers representing a significant volume of dispensing where the prescriber's practice location is in excess of 50 miles from the pharmacy ("out-of-area"), relative to the percentage of out-ofarea prescriptions for non-Controlled Substances.
  - b) Top Prescribers representing prescriptions for the same Highly Diverted Controlled Substances in the same quantities and dosage forms indicative of pattern prescribing (e.g., a prescriber providing many patients with the same high-dose, high-quantity supply of 30mg oxycodone HCL prescription without attention to the varying medical needs of the prescriber's patient population).
  - c) Top Prescribers where the top five (5) or fewer prescribers represent more than fifty percent (50%) of total prescriptions for Highly Diverted Controlled Substances during a specified period.
- 8. **Public regulatory actions against Customers:** Review information retrieved from companies that provide licensing and disciplinary history records (e.g., LexisNexis), and/or other public sources, including governmental entities, showing that the Customer, pharmacists working for that Customer, or the Customer's Top Prescribers have been subject, in the last five (5) years, to professional disciplinary sanctions regarding the

dispensing or handling of Controlled Substances or law enforcement action related to Controlled Substances diversion. Continued licensing by a relevant state agency may be considered, but shall not be dispositive, in resolving the Red Flag. For Chain Customer locations, representations from each Chain Customer that it reviews its pharmacists' licensing statuses annually and for the regulatory actions described in this paragraph has either (i) taken appropriate employment action, or (ii) disclosed the regulatory action to Anda, may be considered in resolving the Red Flag.

- 9. **Customer termination data:** Review information from Anda's due diligence files and, when operable, from the Clearinghouse, subject to Section VIII.F, regarding Customers that have been terminated from ordering Controlled Substances by another distributor due to concerns regarding Controlled Substances.
- E. For any Red Flag evaluation in Section VIII.D that may be performed using Pharmacy Customer Data or Dispensing Data, Anda will analyze the Red Flag using Pharmacy Customer Data, to the extent feasible based on the functionality of a Customer's pharmacy management system, until Dispensing Data is collected and analyzed by the Clearinghouse as described in Section XVII. Until Dispensing Data is collected and analyzed by the Clearinghouse, Anda may satisfy the Red Flag evaluations in Sections VIII.D.5 through VIII.D.7 by engaging in considerations of out-of-area patients, cash payments for prescriptions and Top Prescribers without satisfying the specific requirements of Sections VIII.D.5 through VIII.D.7. In the event that the Clearinghouse is not collecting and analyzing Dispensing Data within two years of the Effective Date, Anda and the State Compliance Review Committee shall meet and confer to consider alternatives for the performance of the analysis required by Sections VIII.D.5 through VIII.D.7 using Pharmacy Customer Data.
- F. The foregoing Red Flag evaluations may be performed by the Clearinghouse and reported to Anda.
- G. And a and the State Compliance Review Committee shall work in good faith to identify additional potential Red Flags that can be derived from the data analytics to be performed by the Clearinghouse.

# IX. <u>ONBOARDING</u>

- A. Anda, prior to initiating the sale of Controlled Substances to a potential Customer, a member of Anda's CSMP department (or a qualified third-party compliance consultant trained on Anda's CSMP) shall perform the following due diligence:
  - 1. Interview the pharmacist-in-charge, either over the telephone, via videoconference, or in person. The interview shall include questions regarding the manner in which the potential Customer maintains effective controls against the potential diversion of Controlled Substances.
  - 2. Obtain a "Pharmacy Questionnaire" completed by the owner and/or pharmacist-in-charge of the potential Customer. The Pharmacy Questionnaire shall require going-concern potential Customers to list their

top ten (10) prescribers for Highly Diverted Controlled Substances combined, along with the prescriber's specialty, unless Anda is able to obtain this data otherwise. The Pharmacy Questionnaire shall also

require disclosure of the identity of all other distributors that serve the potential Customer, and whether the potential Customer has been terminated or suspended from ordering Controlled Substances by another

distributor and the reason for any termination or suspension. The Pharmacy Questionnaire shall request information that would allow Anda to identify Red Flags, including questions regarding the manner in which the potential Customer maintains effective controls against the potential diversion of Controlled Substances. A potential Customer's responses to the Pharmacy Questionnaire shall be verified, to the extent applicable and practicable, against external sources (for example, the Clearinghouse, once operational, and Automation of Reports and Consolidated Orders System ("ARCOS") data made available to Anda by the DEA). The Pharmacy Questionnaire shall be maintained by Anda in a database accessible to its CSMP personnel.

- 3. Complete a written onboarding report to be maintained in a database accessible to Anda's CSMP personnel reflecting the findings of the interview and any site visit, the findings regarding the identification of and, if applicable, conclusion concerning any Red Flag associated with the pharmacy, as well as an analysis of the Pharmacy Questionnaire referenced in the preceding paragraph.
- 4. For going-concern potential Customers, review Pharmacy Customer Data to assist with the identification of any Red Flags.
- 5. Document whether the potential Customer or the pharmacist-in-charge has been subject to any professional disciplinary sanctions or law enforcement activity related to Controlled Substances dispensing, and, if so, the basis for that action. For Chain Customers, this provision shall apply to the potential specific pharmacies in question.
- B. For Chain Customers, Anda may obtain the information in Section IX.A from a corporate representative of the Chain Customer.
- C. In the event that Anda identifies one or more unresolved Red Flags or other information indicative of potential diversion of Controlled Substances through the onboarding process or otherwise, Anda shall refrain from selling Controlled Substances to the potential Customer pending additional due diligence. If following additional due diligence, Anda is unable to resolve the Red Flags or other information indicative of diversion, Anda shall not initiate the sale of Controlled Substances to the potential Customer and shall report the potential Customer consistent with Section XIV. If Anda determines that the potential Customer may be onboarded for the sale of Controlled Substances, Anda shall document the decision and the bases for its decision. Such a good faith determination, if



documented, shall not serve, without more, as the basis of a future claim of noncompliance with the Injunctive Relief Terms. For Chain Customers, these provisions shall apply to the potential specific pharmacies in question.

### X. <u>ONGOING DUE DILIGENCE</u>

- A. And a shall periodically review its procedures and systems for detecting patterns or trends in Customer order data or other information used to evaluate whether a Customer is maintaining effective controls against diversion.
- B. Anda shall conduct periodic proactive compliance reviews of its Customers' performance in satisfying their corresponding responsibilities to maintain effective controls against the diversion of Controlled Substances.
- C. And a shall review ARCOS data made available to it by the DEA and, once operational, by the Clearinghouse, to assist with Customer specific due diligence. For Chain Customers, this provision shall apply to the potential specific pharmacies in question.
- D. Anda shall conduct due diligence as set forth in its CSMP policies and procedures in response to concerns of potential diversion of Controlled Substances at its Customers. For Chain Customers, these provisions shall apply to the specific pharmacies in question. The due diligence required by Anda's CSMP policies and procedures may depend on the information or events at issue. The information or events raising concerns of potential diversion of Controlled Substances at a Customer include but are not limited to:
  - 1. The discovery of one or more unresolved Red Flags;
  - 2. The receipt of information directly from law enforcement or regulators concerning potential diversion of Controlled Substances at or by a Customer;
  - 3. The receipt of information concerning the suspension or revocation of pharmacist's DEA registration or state license related to potential diversion of Controlled Substances;
  - 4. The receipt of reliable information through the hotline established in Section V.E concerning suspected diversion of Controlled Substances at the Customer;
  - 5. The receipt of reliable information from another distributor concerning suspected diversion of Controlled Substances at the Customer; or
  - 6. Receipt of other reliable information that the Customer is engaged in conduct indicative of diversion or is failing to adhere to its corresponding responsibility to prevent the diversion of Highly Diverted Controlled Substances.
- E. On an annual basis, Anda shall obtain updated pharmacy questionnaires from one hundred (100) Customers to include the following:



- 1. The top 25 Customers by combined volume of Highly Diverted Controlled Substances purchased from Anda measured as of the end of the relevant calendar year; and
- 2. Additional Customers selected as a representative sample of various geographic regions, customer types (Independent Retail Pharmacy Customers and Chain Customers), and distribution centers. Anda's Chief Diversion Control Officer shall develop risk-based criteria for the sample selection.
- F. Scope of Review
  - 1. For reviews triggered by Section X.D, Anda shall conduct due diligence and obtain updated Pharmacy Customer Data or equivalent, or more comprehensive data from the Clearinghouse if needed, as set forth in its CSMP policies and procedures.
  - 2. For questionnaires collected pursuant to Section X.E, Anda shall conduct a due diligence review consistent with Anda's CSMP policies and procedures. These annual diligence reviews shall be performed in addition to any of the diligence reviews performed under Section X.D, but may reasonably rely on reviews performed under Section X.D.
  - 3. If Anda decides to terminate the Customer due to concerns regarding potential diversion of Controlled Substances, Anda shall promptly cease the sale of Controlled Substances to the Customer and report the Customer consistent with Section XIV. If Anda decides not to terminate the Customer, Anda shall document that determination and the basis therefor. Such a good faith determination, if documented, shall not, without more, serve as the basis of a future claim of non-compliance with the Injunctive Relief Terms.

# XI. <u>SITE VISITS</u>

- A. Anda shall conduct site visits, including unannounced site visits, where appropriate, of Customers, as necessary, as part of Customer due diligence.
- B. During site visits, Anda's CSMP personnel or qualified third-party compliance consultants shall interview the pharmacist-in-charge or other relevant Customer employees, if appropriate, about any potential Red Flags and the Customer's maintenance of effective controls against the potential diversion of Controlled Substances.
- C. Anda's CSMP personnel or qualified third-party compliance consultants who conduct site visits shall document the findings of any site visit.
- D. Site visit and all other compliance reports shall be maintained by Anda in a database accessible to all CSMP personnel.



### XII. <u>THRESHOLDS</u>

- A. And a shall use Thresholds to identify potentially Suspicious Orders of Controlled Substances from Customers.
- B. Anda's CSMP department shall be responsible for the oversight of the process for establishing and modifying Thresholds. The sales departments of Anda shall not have the authority to establish or adjust Thresholds for any Customer or participate in any decisions regarding establishment or adjustment of Thresholds.
- C. And a shall not provide Customers specific information about their Thresholds or how their Thresholds are calculated.
  - 1. <u>Threshold Setting</u>
    - a) Anda shall primarily use model-based thresholds. For certain circumstances, Anda may apply a non-model threshold based on documented customer diligence and analysis.
    - b) Anda shall include in its Annual Threshold Analysis and Assessment Report (as required by Section XVIII.G.3.c) to the Monitor summary statistics regarding the use of non-model thresholds and such information shall be considered by the Monitor as part of its Threshold Setting Process Review in the annual Audit Report.
    - c) For the purposes of establishing and maintaining Thresholds, Anda shall take into account the Controlled Substances diversion risk of each drug base code. The diversion risk of each base code should be defined and reassessed annually by Anda's CSMP Committee and reviewed by the Monitor.
    - d) Anda shall establish Thresholds for new Customers prior to supplying those Customers with Controlled Substances and shall continue to have Thresholds in place at all times for each Customer to which it supplies Controlled Substances.
    - e) When ordering volume from other distributors becomes readily available from the Clearinghouse, Anda shall consider including such information as soon as reasonably practicable in establishing and maintaining Thresholds.
    - f) Anda shall incorporate the following guiding principles in establishing and maintaining Customer Thresholds, except when inapplicable to non-model Thresholds:
      - (1) Thresholds shall take into account the number of non-Controlled Substance dosage units distributed to, dispensed and/or number of prescriptions dispensed by the Customer to assist with the determination of Customer size. As a general



matter, smaller customers should have lower Thresholds than larger customers.

- (2) For the purposes of establishing and maintaining Thresholds, Anda shall use statistical models that are appropriate to the underlying data.
- (3) For the purposes of establishing and maintaining Thresholds, Anda shall take into account a Customer's ordering and/or dispensing history for a specified period of time.
- (4) For the purposes of establishing and maintaining Thresholds, Anda shall take into account the ordering history of Customers within similar geographic regions, or, where appropriate for Chain Customers, ordering history within the chain.
- (5) If appropriate, Thresholds may take into account the characteristics of Customers with similar business models.
  - (a) A Customer's statement that it employs a particular business model must be verified, to the extent practicable, before that business model is taken into account in establishing and maintaining a Customer's Threshold.
- 2. <u>Threshold Auditing</u>
  - a) And a shall review their respective Customer Thresholds at least on an annual basis and modify them where appropriate.
  - b) Anda's CSMP department shall annually evaluate its Threshold setting methodology and processes and its CSMP personnel's performance in adhering to those policies.
- 3. <u>Threshold Changes</u>
  - a) Anda may increase or decrease a Customer Threshold as set forth in its CSMP policies and procedures, subject to Sections XII.C.3.b through XII.C.3.e.
  - b) Prior to approving any Threshold change request by a Customer, Anda shall conduct due diligence to determine whether an increase to the Threshold is warranted. This due diligence shall include obtaining from the Customer the basis for the Threshold change request, obtaining and reviewing Dispensing Data and/or Pharmacy Customer Data for the previous three (3) months for due diligence purposes, and, as needed, conducting an on-site visit to the Customer. This Threshold change request diligence shall be conducted by Anda's CSMP personnel.

- c) Anda shall not proactively contact a Customer to suggest that the Customer request an increase to any of its Thresholds, to inform the Customer that its Orders-to-date are approaching its Thresholds or to recommend to the Customer the amount of a requested Threshold increase. It shall not be a violation of this paragraph to provide Chain Customer headquarters reporting on one or more individual Chain Customer pharmacy location(s) to support the anti-diversion efforts of the Chain Customer's headquarters staff, and it shall not be a violation of this paragraph for Anda's CSMP personnel to contact Customers to seek to understand a Customer's ordering patterns.
- d) Anda's Chief Diversion Control Officer may approve criteria for potential adjustments to Customer Thresholds to account for circumstances where the Thresholds produced by the ordinary operation of the statistical models require modification. Such circumstances include adjustments to account for seasonal ordering of certain Controlled Substances that are based on documented diligence and analysis, adjustments made to permit ordering of certain Controlled Substances during a declared national or state emergency (e.g., COVID-19 pandemic), IT errors, and data anomalies causing results that are inconsistent with the design of the statistical models. Anda shall include in its Annual Threshold Analysis and Assessment Report (as required by Section XVIII.G.3.c) to the Monitor information regarding the use of this paragraph and such information shall be considered by the Monitor as part of its Threshold Setting Process Review in the annual Audit Report.
- e) Any decision to raise a Customer's Threshold in response to a request by a Customer to adjust its Threshold must be documented in a writing and state the reason(s) for the change. The decision must be consistent with Anda's CSMP and documented appropriately.

#### XIII. <u>SUSPICIOUS ORDER REPORTING AND NON-SHIPMENT</u>

- A. And a shall report Suspicious Orders to the Settling States ("Suspicious Order Reports" or "SORs"), including those Settling States that do not currently require such SORs, at the election of the Settling State.
- B. For the SORs required by the Injunctive Relief Terms, Anda shall report Orders that exceed a Threshold for Controlled Substances set pursuant to the processes in Section XII that are blocked and not shipped.
- C. Anda shall not ship any Order that it (i) reports pursuant to Sections XIII.A or XIII.B, or (ii) would have been required to report pursuant to Sections XIII.A or XIII.B had the Settling State elected to receive SORs.



- D. In reporting Suspicious Orders to the Settling States, Anda shall file SORs in a standardized electronic format that is uniform among the Settling States and contains the following information fields:
  - 1. Customer name;
  - 2. Customer address;
  - 3. DEA registration number;
  - 4. State pharmacy license number;
  - 5. Date of order;
  - 6. NDC number;
  - 7. Quantity;
  - 8. Explanation for why the order is suspicious (up to 250 characters): Details that are order-specific regarding why an order was flagged as a Suspicious Order, including specific criteria used by Anda's Threshold system (except phrases such as "order is of unusual size" without any additional detail are not acceptable); and
  - 9. Name and contact information for a knowledgeable designee within Anda's CSMP department to be a point of contact for the SORs.
- E. On a quarterly basis, Anda shall provide a summary report to the Settling States that elect to receive it that provides the following information for the relevant quarter with respect to the top ten (10) Customers by volume for each Highly Diverted Controlled Substance base code that have placed a Suspicious Order for that base code, in that quarter (for Chain Customers, only individual pharmacies in the chain will considered for evaluation as a top ten (10) Customer):
  - 1. The number of SORs submitted for that Customer by base code;
  - 2. The Customer's order volume by base code for the quarter for all Highly Diverted Controlled Substances;
  - 3. The Customer's order frequency by base code for the quarter for all Highly Diverted Controlled Substances;
  - 4. For each Highly Diverted Controlled Substance base code, the ratio of the Customer's order volume for that base code to the volume of all pharmaceutical orders for the quarter; and
  - 5. The ratio of the Customer's order volume of all Controlled Substances to the volume of all pharmaceutical orders for the quarter.



- F. Anda shall only be required to file a single, uniform, electronic form of SOR with any Settling State that receives SORs pursuant to these Injunctive Relief Terms. A Settling State retains the authority pursuant to applicable state law or relevant state agency authority to request additional information about a particular SOR.
- G. It is the objective of the Settling States and Anda for Anda to provide SORs to Settling States that identify the same Suspicious Orders as reported to the DEA pursuant to the definition and requirements of the federal Controlled Substances Act and its regulations, although the fields of the SORs submitted to the Settling States as required by Section XIII may differ from the content required by the DEA. To the extent federal definitions and requirements materially change during the term of the Injunctive Relief Terms, Anda may be required to adjust the format and content of the SORs to meet these federal requirements. Anda and the State Compliance Review Committee will engage in good faith discussions regarding such adjustments.
- H. It shall not be a violation of the Injunctive Relief Terms if Anda ships a Suspicious Order or fails to submit or transmit a SOR if:
  - 1. The shipment of the Suspicious Order or failed SOR transmission was due to a computer error (data entry mistakes, coding errors, computer logic issues, software malfunctions, and other computer errors or IT failures); and
  - 2. Anda reports the error, including a description of measures that will be taken to prevent recurrence of the error, to any affected Settling State, the State Compliance Review Committee, and the Monitor within five (5) business days of its discovery.

# XIV. TERMINATED CUSTOMERS

- A. Anda shall report to the Clearinghouse, once operational, within five (5) business days (or as otherwise required by state statute or regulation), Customers it has terminated from eligibility to receive Controlled Substances or refused to onboard for the sale of Controlled Substances due to concerns regarding the Customer's ability to provide effective controls against the potential diversion of Controlled Substances following the Effective Date.
- B. Anda shall report to the relevant Settling State(s), within five (5) business days (or as otherwise required by state statute or regulation) Customers located in such Settling States that it has terminated from eligibility to receive Controlled Substances or refused to onboard for the sale of Controlled Substances due to concerns regarding the Customer's ability to provide effective controls against the potential diversion of Controlled Substances following the Effective Date. Such reports will be made in a uniform format. Anda and the State Compliance Review Committee shall use best efforts to agree on such uniform format for inclusion prior to the requirement taking effect.



- C. In determining whether a Customer should be terminated from eligibility to receive Controlled Substances, Anda shall apply factors set out in its CSMP policies and procedures, which shall include the following conduct by a Customer:
  - 1. Has generated an excessive number of Suspicious Orders, which cannot otherwise be explained;
  - 2. Has routinely demonstrated unresolved Red Flag activity;
  - 3. Has continued to fill prescriptions for Highly Diverted Controlled Substances that raise Red Flags following Anda's warning or communication about such practices;
  - 4. Has failed to provide Pharmacy Customer Data or Dispensing Data in response to a request from Anda or otherwise refuses to cooperate with Anda's CSMP after providing the Customer with a reasonable amount of time to respond to Anda's requests;
  - 5. Has been found to have made material omissions or false statements on a Pharmacy Questionnaire (the requirements for the contents of a Pharmacy Questionnaire are described in Section IX); or
  - 6. Has been the subject of discipline by a State Board of Pharmacy within the past three (3) years or has had its owner(s) or pharmacist-in-charge subject to license probation or termination within the past five (5) years by a State Board of Pharmacy for matters related to Controlled Substances dispensing or a federal or state felony conviction.
- D. Once the Clearinghouse has made Customer termination data available to Anda, Anda shall consider terminating Customers that have been terminated from eligibility to receive Controlled Substances by another distributor as a result of suspected diversion of Controlled Substances if the Customer is ordering only Controlled Substances from Anda. If Anda determines not to terminate Customers to which this paragraph applies, Anda shall document its decision-making. A good-faith decision to continue shipping Controlled Substances to Customers to which this paragraph applies, shall not serve, without more, as the basis of a future claim of non-compliance with the Injunctive Relief Terms.
- E. For Chain Customers, the provisions in Section XIV.A-D shall apply to the specific pharmacies in question.

# XV. <u>EMERGENCIES</u>

A. In the circumstances of declared national or state emergencies in which the healthcare community relies on Anda for critical medicines, medical supplies, products, and services, Anda may be required to temporarily modify its CSMP processes to meet the critical needs of the supply chain. These modifications may conflict with the requirements of the Injunctive Relief Terms.



- B. In the case of a declared national or state emergency, Anda shall be required to give notice to the State Compliance Review Committee of any temporary material changes to its CSMP processes which may conflict with the requirements of the Injunctive Relief Terms and specify the sections of the Injunctive Relief Terms which will be affected by the temporary change.
- C. And a shall document all temporary changes to their CSMP processes and appropriately document all customer-specific actions taken as a result of the declared national or state emergency.
- D. And a shall provide notice to the State Compliance Review Committee at the conclusion of the declared national or state emergency, or sooner, stating that the temporary CSMP processes put into place have been suspended.
- E. Provided Anda complies with the provisions of Sections XV.A through XV.D, Anda will not face liability for any deviations from the requirements of the Injunctive Relief Terms taken in good faith to meet the critical needs of the supply chain in response to the declared national or state emergency. Nothing herein shall limit Settling States from pursuing claims against Anda based on deviations from the requirements of the Injunctive Relief Terms not taken in good faith to meet the critical needs of the supply chain in response to a declared national or state emergency.

#### XVI. COMPLIANCE WITH LAWS AND RECORDKEEPING

- A. And a acknowledge and agree that it must comply with applicable state and federal laws governing the distribution of Controlled Substances.
- B. Good faith compliance with the Injunctive Relief Terms creates a presumption that Anda is acting reasonably and in the public interest with respect to Settling States' existing laws requiring effective controls against diversion of Controlled Substances and with respect to the identification, reporting, and blocking of Suspicious Orders of Controlled Substances.
- C. The requirements of the Injunctive Relief Terms are in addition to, and not in lieu of, any other requirements of state or federal law applicable to Controlled Substances distribution. Except as provided in Section XVI.D, nothing in the Injunctive Relief Terms shall be construed as relieving Anda of the obligation to comply with such laws, regulations, or rules. No provision of the Injunctive Relief Terms shall be deemed as permission for Anda to engage in any acts or practices prohibited by such laws, regulations, or rules.
- D. In the event of a conflict between the requirements of the Injunctive Relief Terms and any other law, regulation, or requirement such that Anda cannot comply with the law without violating the Injunctive Relief Terms or being subject to adverse action, including fines and penalties, Anda shall document such conflicts and notify the State Compliance Review Committee and any affected Settling State the extent to which it will comply with the Injunctive Relief Terms in order to eliminate the conflict within thirty (30) days of Anda's discovery of the conflict. Anda shall comply with the Injunctive Relief Terms to the fullest extent possible without violating the law.



- E. In the event of a change or modification of federal or state law governing the distribution of Controlled Substances that creates an actual or potential conflict with the Injunctive Relief Terms, Anda, any affected Settling State, or the State Compliance Review Committee may request that Anda, State Compliance Review Committee, and any affected Settling State meet and confer regarding the law change. During the meet and confer, Anda, the State Compliance Review Committee, and any affected Settling State will address whether the change or modification in federal or state law requires an amendment to the Injunctive Relief Terms. In the event Anda, the State Compliance Review Committee, and any affected Settling State cannot agree on a resolution, and the dispute relates to whether the generally applicable Injunctive Relief Terms herein should be changed, Anda, the State Compliance Review Committee, or any affected Settling State may submit the question to the National Arbitration Panel. If the dispute relates to whether a change in an individual State's law requires a modification of the Injunctive Relief Terms only with respect to that State, Anda, the State Compliance Review Committee, or any affected Settling State may seek resolution of the dispute pursuant to Section XIX. Maintenance of competition in the industry and the potential burden of inconsistent obligations on Anda shall be a relevant consideration in such resolution.
- F. <u>Recordkeeping</u>: Anda shall retain records it is required to create pursuant to its obligations hereunder in an electronic or otherwise readily accessible format. The Settling States shall have the right to review records provided to the Monitor pursuant to Section XVIII. Nothing in the Injunctive Relief Terms prohibits a Settling State from issuing a lawful subpoena for records pursuant to an applicable law.

#### XVII. CLEARINGHOUSE

- A. Starting ninety (90) days after the Effective Date, Anda shall participate in Phase 1 and Phase 2-A of the Clearinghouse.
- B. And a shall provide to the Clearinghouse and/or facilitate the Clearinghouse's collection of the following:
  - 1. Anda's transaction data for Controlled Substances and non-Controlled Substances, specified at the NDC, date, quantity, and customer level.
  - 2. Anda's information on Customers that have been terminated and/or declined onboarding due to concerns regarding Controlled Substance dispensing following the Effective Date.
- C. And a shall comply with state and federal transactional and Suspicious Order reporting requirements related to Controlled Substances as follows:
  - 1. Until such time as the Clearinghouse is able to provide transactional and Suspicious Order regulatory reporting to the states on behalf of Anda, Anda shall continue to file all required reports under state law and those reports required by these Injunctive Relief Terms.
  - 2. Once the Clearinghouse is able to process and submit such reports, the Clearinghouse may process and submit those reports on behalf of Anda to



the states. At all times during Phase 1, Anda shall remain responsible for the identification of Suspicious Orders and will remain liable for a failure to submit transactional data or Suspicious Order reports required under state law or these Injunctive Relief Terms.

- 3. And a may elect to fulfill its reporting obligations directly, rather than have the Clearinghouse assume the responsibility for the transmission of the various reports.
- D. And a shall receive information, analyses and reports from the Clearinghouse on the same basis as other distributors participating in Phase 1 and 2-A of the Clearinghouse.
  - 1. And a shall be permitted to use information obtained from the Clearinghouse for anti-diversion purposes, including the uses expressly contemplated by the Injunctive Relief Terms.
  - 2. And a shall ensure any data obtained from the Clearinghouse cannot be accessed by any of its parent's business units, or their employees or agents, who are involved in manufacturing or marketing of pharmaceuticals or sales or distribution of pharmaceuticals they manufacture.
  - 3. And a shall not receive from the Clearinghouse information specific to another distributor. Notwithstanding the prior sentence, And a may receive from the Clearinghouse blinded data reflecting total Orders (across all distributors) for a particular Customer, region, and/or state at the base code and NDC number level and all transactional data information.
  - 4. And a may use information it receives from the Clearinghouse only for the purposes of identifying, minimizing, or otherwise addressing the risk of Controlled Substances diversion. And a shall not attempt to obtain revenue from this information.
  - 5. Anda shall not sell (or obtain license fees for) data obtained from Clearinghouse to any third-parties. Nothing in the Injunctive Relief Terms shall prohibit Anda from using its own data, including data provided to Anda by third-parties other than the Clearinghouse, for any commercial purposes, including selling or licensing its data to third-parties.
- E. Anda, in its sole discretion, may elect whether to participate in Phase 2-B of the Clearinghouse. CSMP functions that are assumed by the Clearinghouse during Phase 2-B will no longer be performed by Anda individually through its CSMPs. CSMP functions performed by the Clearinghouse during Phase 2-B will assist Anda to satisfy the applicable legal obligations of Anda. In the event that Anda elects not to participate in Phase 2-B, Anda shall have no obligation to implement the Clearinghouse's determinations as to identification of Suspicious Orders and Suspicious Order reporting.
- F. Liability Related to the Clearinghouse.



- 1. Anda is entitled to rely upon information or data received from the Clearinghouse, whether in oral, written, or other form. Anda shall not have any liability (whether direct or indirect, in contract or tort or otherwise) to any party for or in connection with any action taken or not taken by the Clearinghouse. In addition, Anda shall not have any liability (whether direct or indirect, in contract or tort or otherwise) to any party for or in contract or tort or otherwise) to any party for or in contract or tort or otherwise) to any party for or in connection with any action taken or not taken by Anda based on incorrect, inaccurate, incomplete or otherwise erroneous information or data provided by the Clearinghouse, unless the information or data was incorrect, inaccurate, incomplete or otherwise erroneous because Anda itself provided incorrect, inaccurate, incomplete or otherwise erroneous data or information to the Clearinghouse.
- 2. Reports or analysis generated by the Clearinghouse may not be based on complete data due to a lack of participation by other distributors and pharmacies. As such, Anda shall not be held responsible for actions or inactions related to reports and analysis prepared by the Clearinghouse which may be based on incomplete data due to a lack of participation by other distributors and pharmacies.
- 3. Nothing in the Injunctive Relief Terms shall require Anda to indemnify or otherwise be responsible to pharmacy customers for any claims resulting from the provision of Dispensing Data to the Clearinghouse, including, but not limited to, claims related to any data breaches occurring with the data transmitted to or maintained by the Clearinghouse.
- 4. And a and the Settling States shall not be liable for any breaches of any databases maintained by the Clearinghouse. This does not excuse the Clearinghouse or its vendor(s) from compliance with all state and federal laws and regulations governing (1) the protection of personal information and protected health information, or (2) notifications relating to Data Security Events.
- 5. The Clearinghouse's performance of CSMP functions during Phase 2-B will not relieve Anda from its legal obligations unless (i) Anda and the State Compliance Review Committee jointly enter into a written agreement for the Clearinghouse to assume legal requirements during Phase 2-B; and (ii) all vendors and consultants working on the Clearinghouse agree in writing to assume such obligations.
- G. Funding Obligations.
  - 1. For a period of ten (10) years from the Effective Date, Anda will contribute to the cost of the operation of the Clearinghouse in an amount to be determined based on the financial and relative size of Anda compared to the three distributors initially participating in the Clearinghouse.
  - 2. And a shall engage with the three distributors initially participating in the Clearinghouse and the State Compliance Review Committee to determine

Anda's required contribution. If Anda and the State Compliance Review Committee cannot reach an agreement on the amount of the contribution, the issue will be submitted to the National Arbitration Panel for resolution subject to the cap provided by Section XVII.G.4.

- 3. In the event that Anda elects not to participate in Phase 2-B, Anda shall have no obligation to fund future costs directly related to Phase 2-B of the Clearinghouse.
- 4. In no case shall Anda's required contribution for Phase 1 and Phase 2-A during the first two (2) years of its participation in the Clearinghouse exceed \$250,000 per year, nor shall it exceed \$100,000 per year during its third through tenth years of participation.
- 5. Anda and the State Compliance Review Committee agree to engage in good faith discussions regarding potential continued operation and funding of the Clearinghouse following the initial ten (10) year period.

### XVIII. MONITOR

- A. Anda shall engage a Monitor to perform the reviews described in Section XVIII.G in a professionally independent and objective fashion. The Monitor shall employ or retain personnel who have appropriate qualifications related to the pharmaceutical industry and the laws governing the distribution of pharmaceuticals, the distribution of Controlled Substances, and the applicable requirements of federal and state law. The Monitor may also employ or retain personnel who have appropriate qualifications in the audit and review of sample documents in order to conduct the reviews described in Section XVIII.G. To the extent additional expertise is required for the engagement, the Monitor may retain the services of third-party consultants after consultation with and input from Anda and the State Compliance Review Committee.
- B. The Monitor and any retained third-parties shall at all times act in good faith and with integrity and fairness towards all parties.
- C. Monitor Selection and Engagement
  - 1. The parties have agreed that the initial Monitor shall be Gil Soffer of Katten, Muchin Rosenman LLP.
  - 2. The Monitor can be replaced upon agreement of the State Compliance Review Committee and Anda. If the parties so agree, the process for selecting a replacement Monitor shall be the process described in paragraphs i-iii below. The provisions of this Exhibit <u>Q</u>shall apply to any successor Monitor.
    - i. State Compliance Review Committee and Anda will each identify the names of up to three (3) individuals, groups of individuals or firms as the pool of recommended candidates to serve as the Monitor, within (60) calendar days of the date the parties agree to replace the Monitor.



- ii. The State Compliance Review Committee and Anda shall have the right to meet with and otherwise evaluate the candidates and conduct appropriate interviews of the personnel who are expected to work on the project. The following qualifications may be relevant considerations for the State Compliance Review Committee and Anda in evaluating candidates: (a) prior monitorship or oversight experience; (b) experience with applicable laws and regulations governing the distribution of Controlled Substances; (c) experience with the pharmaceutical; (d) access to sufficient resources to carry out the duties of the Monitor; and (e) experience with internal investigations or the investigative process.
- iii. If the State Compliance Review Committee and Anda do not agree on the appointment of any of the candidates from the initial pool of recommendations, State Compliance Review Committee and/or Anda may identify additional qualified candidates, as the timeline permits. However, in the event the parties fail to reach agreement on a Monitor within ninety (90) calendar days of the date the parties agree to replace the monitor, the State Compliance Review Committee shall appoint a Monitor.
- 3. In the event that the State Compliance Review Committee and Anda do not agree to the dismissal of the Independent Monitor, either the State Compliance Review Committee (through one of the Settling States on the State Compliance Review Committee) or Anda may submit the question of the Monitor's dismissal to the court to which the Consent Judgment was presented in any Settling States on the State Compliance Review Committee, and the Monitor shall only be dismissed if the court finds that there is Good Cause for dismissal. Good Cause for dismissal shall mean (a) a material and substantial breach of the terms of this Exhibit Q by the Monitor, including the failure to comply with the terms and limitations of this Exhibit Q; (b) any act of dishonesty, misappropriation, embezzlement, intentional fraud, or similar conduct by the Monitor; (c) any intentional act of bias or prejudice in favor or against either party by the Monitor; or (d) conduct by the Monitor that demonstrates unfitness to fulfill the functions of the Monitor reasonably and competently. Good Cause shall not include disagreements with the decisions of the Monitor pursuant to this Exhibit Q, unless there is a clear pattern in the Monitor's decisions that demonstrates that the Independent Monitor has not been acting as an independent third party in rendering decisions.
- 4. Anda shall be responsible for the Monitor's fees and costs directly related to its performance of the work specified by the Injunctive Relief Terms up to a limit of \$300,000 per year. Should the Monitor require additional fees and costs to perform adequately the work specified in these Anda Injunctive Terms, the Monitor may request an increase in the budget to cover these unanticipated costs, and Anda will not unreasonably withhold approval of same. Further, to the extent there remains funds not yet expended under Teva's monitor budget (Section VI.C. of Exhibit P of the Settlement Agreement), those may be used to cover these unanticipated costs at Teva's discretion.



- D. Term and Reporting Periods
  - 1. The term of the Monitor will be five (5) years from the date the Monitor is appointed, divided into one-year periods for purposes of the reviews and reporting described in Section XVIII ("Reporting Periods"). The Monitor may align Anda's Reporting Periods with the reporting periods provided by the Big 3 Distributor Injunctive Relief Terms.
- E. Monitor Access to Information
  - 1. In connection with its reviews set forth in Section XVIII.G, the Monitor may request to interview employees with appropriate authority and responsibilities as necessary. In the event that Anda believes that the Monitor is requesting an unreasonable number of interviews or requesting interviews of employees who do not have relevant information to the reviews required by Section XVIII.G, Anda and State Compliance Review Committee shall meet and confer in good faith to resolve this issue.
  - 2. The Chief Diversion Control Officer of Anda or a direct report of the Chief Diversion Control Officer shall serve as the primary point of contact for the Monitor to facilitate the Monitor's access to documents, materials, or staff necessary to conduct the reviews specified in Section XVIII.G. The Monitor shall communicate any request for documents, materials, or access to staff to the Chief Diversion Control Officer or her designee.
  - 3. If at any time the Monitor believes there is undue delay, resistance, interference, limitation, or denial of access to any records or to any employee or former employee deemed necessary by the Monitor to conduct the reviews specified in Section XVIII.G, the Monitor shall notify the Chief Diversion Control Officer of Anda and they shall meet and confer to resolve such issue. If the Monitor believes that the matter was not resolved, the Monitor shall immediately report the issue to the State Compliance Review Committee.
  - 4. To the extent any of the documents requested by the Monitor contain material protected from disclosure by any legal privilege, including the attorney-client privilege or attorney work product protections, Anda may redact such material before providing the documents to the Monitor, but must provide the Monitor with a privilege log describing the redacted information and identifying the basis for redaction.
  - 5. Notwithstanding any other information referenced and produced pursuant to Section XVIII, the Monitor shall have access to, and Anda's Chief Diversion Control Officer shall produce to the Monitor, any settlement agreements with government entities entered into after the Effective Date specifically concerning the requirements contained in the Injunctive Relief Terms and Anda's distribution of Controlled Substances (as opposed to distribution of pharmaceutical products in general).



- F. Settling States' Access to Monitor
  - 1. Other than in connection with the initiation of a Notice of Potential Violation set forth in Section XIX.B.2, should the Monitor believe it needs to initiate communication with the State Compliance Review Committee regarding Anda's compliance with the Injunctive Relief Terms, the Monitor's communications should include the Chief Diversion Control Officer or counsel of Anda, regardless of the form of communication.
  - 2. The State Compliance Review Committee shall have access to any settlement agreements produced to the Monitor pursuant to Section XVIII.E.5.
- G. Reviews to be Conducted by the Monitor
  - 1. There shall be two (2) types of reviews to be conducted by the Monitor:
    - a) Customer-specific reviews, as set forth in Section XVIII.G.2; and
    - b) System reviews, as set forth in Section XVIII.G.3.
  - 2. Customer-Specific Reviews
    - a) The following Customer-specific reviews will be conducted by the Monitor for each of the Reporting Periods:
      - (1) Threshold Change Request Review ("TCR Review");
      - (2) Onboarding New Customer Review ("Onboarding Review");
      - (3) Ongoing Due Diligence Review ("Ongoing Diligence Review");
      - (4) Customer Termination Review ("Termination Review"); and
      - (5) Orders that Exceed Thresholds but are Shipped Review ("Exceeded Threshold Review").
    - b) Sample selection and audit periods for TCR Reviews, Onboarding Reviews, Ongoing Diligence Reviews, Termination Reviews, and Exceeded Threshold Reviews:
      - (1) For each Reporting Period, the Monitor will review a representative sample of files for the performance of the TCR Reviews, Onboarding Reviews, and Ongoing Diligence Reviews. The Monitor shall select a sample representative of various geographic regions, customer types (Independent Retail Pharmacy Customers or Chain Customer), and distribution centers.
      - (2) The Monitor will meet and confer with Anda to determine the appropriate audit period within each Reporting Period from which the samples will be selected (e.g. samples will be selected from the first six (6) months of a reporting period to

allow the Monitor time to perform its review during the remainder of the reporting period).

- (3) Within thirty (30) calendar days following the close of the agreed-upon audit period, Anda (or the Clearinghouse once operational, if able to do so) will provide the Monitor with the following lists of relevant Customers for each type of review:
  - (a) A list of all Customers that requested at least one Threshold increase for a Highly Diverted Controlled Substance during the relevant audit period, including the number of such requests by each Customer;
  - (b) A list of all Customers that were onboarded during the relevant audit period and, during that period, ordered and received Highly Diverted Controlled Substances;
  - A list of all Customers that were the subject of an Ongoing Diligence Review during the relevant audit period;
  - (d) A list of all Customers that, for reasons related to Controlled Substance regulatory compliance, were terminated during the relevant audit period; and
  - (e) A list of all Orders for Highly Diverted Controlled Substances where a decision was made to ship the Order even though the order exceeded the otherwise applicable Threshold, with number of such shipped orders.
- (4) Within fifteen (15) calendar days of compiling this Customer information for sample selection, Anda shall propose a reasonable number of customer files for each review to the Monitor.
- (5) Within fifteen (15) calendar days of receiving the lists specified above from Anda, the Monitor shall choose representative files to be reviewed from these lists. Each list will include the Customers' zip code, geographic region, distribution center, and customer type (Independent Retail Pharmacy Customer or Chain Customer).

#### c) TCR Reviews

(1) For each Reporting Period, the Monitor shall conduct a TCR Review for a sample review of Customers who requested at least one Threshold increase for Highly Diverted Controlled Substances. For the TCR Reviews, the Monitor shall review the information contained in the files of the sample Customers and determine whether the information reflects substantial compliance with the requirements of Section XII.C.3.

- d) Onboarding Reviews
  - (1) For each Reporting Period, the Monitor shall conduct an Onboarding Review of a sample of Customers that were onboarded during the applicable audit period and, during that period, ordered and received Highly Diverted Controlled Substances from Anda. For the Onboarding Reviews, the Monitor shall review the information contained in the files of the sample Customers and determine whether the information reflects substantial compliance with the requirements of Section IX.
- e) Ongoing Diligence Reviews
  - (1) For each Reporting Period, the Monitor shall conduct an Ongoing Diligence Review of a sample of Customers that were the subject of Anda's Ongoing Diligence Review under Section X during the relevant audit period. For the Ongoing Diligence Reviews, the Monitor shall review the information contained in the files of the sample of Customers and determine whether the information reflects substantial compliance with the requirements of Section X.
- f) Termination Reviews
  - (1) For each Reporting Period, the Monitor shall conduct a review of a sample of Customers that were terminated by Anda during the audit period. For the Termination Reviews, the Monitor shall review the information contained in the files of the sample of Customers and determine whether the information reflects substantial compliance with the requirements of Section XIV.
- g) Exceeded Threshold Review
  - (1) For each Reporting Period, the Monitor shall conduct a review of a sample of Orders for Highly Diverted Controlled Substances where a decision was made by Anda to ship the Order even though the Order exceeded the applicable Threshold. For the Exceeded Threshold Reviews, the Monitor shall review the information contained in the Customer files related to the Orders and determine whether the information reflects substantial compliance with the requirements of Section XIII.B.



- 3. Annual System Reviews:
  - a) The following system reviews will be conducted by the Monitor for each of the Reporting Periods:
    - (1) CSMP Review;
    - (2) Threshold Setting Process Review;
    - (3) Suspicious Orders and Suspicious Order Report Review;
    - (4) Compensation Review;
    - (5) Red Flag Review; and
    - (6) Review of CSMP Integration with Clearinghouse.
  - b) CSMP Review
    - (1) For each Reporting Period, the Monitor shall conduct a review of the following materials from Anda:
      - (a) Current CSMP policies and procedures;
      - (b) Organizational charts for the departments that are relevant to the CSMP organization;
      - (c) Logs and/or summaries of any reports received on the "hot line" required by Section V.E and the action or response of Anda to any such reports;
      - (d) Copies of the quarterly reports provided by the Chief Diversion Control Officer to the CSMP Committee as required by Section IV.C;
      - (e) Copies of the quarterly reports provided by the CSMP Committee to senior management and the Board of Directors as required by Section VI.C; and
      - (f) Copies of the materials used for the training required by Section VII and lists of the attendees of the training.
  - c) Threshold Setting Process Review:
    - (1) For each Reporting Period, Anda or its outside consultants shall prepare a summary report describing how its Thresholdsetting methodology for Independent Retail Pharmacy Customers and Chain Customers complies with Section XII (the "Annual Threshold Analysis and Assessment Report").



- (2) For each Reporting Period, the Monitor shall review the Annual Threshold Analysis and Assessment Report, determine whether the information reflects substantial compliance with the requirements of Section XII, and include any Observations and Recommendations, as defined in Section XVIII.H, in its annual Audit Report.
- d) Suspicious Orders and Suspicious Order Reporting Review:
  - (1) For each Reporting Period, Anda will provide the Monitor with a report containing summary metrics for the Suspicious Orders that were reported to the DEA and the Settling States (the "Suspicious Order Metrics Report"). In the Suspicious Order Metrics Report, Anda will also provide summary metrics for Orders of Highly Diverted Controlled Substances that exceeded a Threshold but were still shipped.
  - (2) For each Reporting Period, the Monitor shall review the Suspicious Order Metrics Report, determine whether the information reflects substantial compliance with the requirements of Section XIII, and include any Observations and Recommendations in its annual Audit Report.
- e) Compensation Reviews:
  - (1) For each Reporting Period, the Monitor will review compensation-related policy documents for sales personnel. The Monitor shall analyze those documents and determine whether the compensation policies of Anda comply with the requirements contained in Section V.
- f) Red Flags Review:
  - (1) For each Reporting Period, the Monitor shall review the Red Flags defined in Section VIII and their incorporation into Anda's policies and procedures. The Monitor shall determine whether the information reflects substantial compliance with the requirements of Section VIII and include any Observations and Recommendations, as called for by Section VIII.C, about those definitions in its annual Audit Report.
- (g) Review of CSMP Integration with the Clearinghouse:
  - (1) For each Reporting Period, Anda shall prepare a report summarizing the status of Anda's CSMP integration with the operation of the Clearinghouse ("Clearinghouse Integration Report"). The Monitor shall review Anda's Clearinghouse Integration Report, determine whether the information reflects substantial compliance with the requirements of Section XVII,



and include any Observations and Recommendations in its annual Audit Report.

- H. Observations and Recommendations:
  - 1. If the Monitor notes any areas for potential improvement during the course of the reviews conducted pursuant to the Injunctive Relief Terms, the Monitor shall include any such recommendations in the Audit Report. Collectively, any such questions, concerns or recommendations will be referred to as "Observations and Recommendations."
- I. Audit Reports:
  - 1. No later than one hundred and twenty (120) calendar days prior to the end of a Reporting Period and/or at any other time deemed reasonably necessary by the Monitor, the Monitor shall provide Anda with a draft report detailing any instances of substantial noncompliance with the applicable provisions of the Injunctive Relief Terms from the reviews in Section XVIII.G (the "Draft Report"). The Draft Report will also describe any Observations and Recommendations.
  - 2. Within thirty (30) calendar days of its receipt of the Draft Report, Anda will provide comments and responses to the Draft Report. Anda will, among other things:
    - a) Respond to each instance of substantial non-compliance, including, where appropriate, describing any corrective action taken (or to be taken).
    - b) Respond to each Observation and Recommendation.
  - 3. Within thirty (30) calendar days of its receipt of Anda's responses to the Draft Report, the Monitor shall provide a final report (the "Audit Report") to Anda and the State Compliance Review Committee. The Monitor shall provide the State Compliance Review Committee with a copy of Anda's response to the Draft Report.
  - 4. No action or lack of action by the Settling States regarding information received from the Monitor concerning Anda's conduct shall be considered affirmation, acceptance, or ratification of that conduct by the Settling States.
- J. Confidentiality:
  - 1. Materials and information provided by Anda to the Monitor that are designated "Confidential" (and any parts, portions, or derivations thereof) (the "Confidential Information") will be kept confidential and not be shown, disclosed, or distributed to any other party, including any other distributor.



- 2. The Monitor will not use materials or information received from Anda, or information or analysis developed using the Confidential Information of Anda, in its assessment of any other distributor. Because Anda operates pursuant to its own unique policies and procedures intended to comply with legal and other requirements of the Injunctive Relief Terms, the Monitor shall apply the standards of Anda to its reviews without preference to the practices or standards applied by any other distributor.
- 3. If any of the Settling States or the Monitor receive a request for disclosure of any material or information created or shared under the Injunctive Relief Terms, pursuant to a Third Party Request, the Settling State or the Monitor, respectively, shall notify Anda of the Third Party Request and the Confidential Information to be disclosed so that Anda may seek a protective order or otherwise challenge or object to the disclosure. The Settling State or the Monitor will provide Anda with at least ten (10) days' advance notice before complying with any Third Party Request for Confidential Information, except where state law requires a lesser period of advance notice.
- 4. Nothing herein will be deemed to prevent any party from claiming any applicable exemption to the public information act, freedom of information act, public records act, or similar law.

# XIX. ENFORCEMENT OF INJUNCTIVE RELIEF TERMS

- A. State Compliance Review Committee:
  - 1. Any Settling State may initiate a review of a Potential Violation consistent with the process set forth in Section XIX.
  - 2. The State Compliance Review Committee shall assign the Monitor the responsibilities set forth in Sections XIX.B.3 through XIX.B.7, regarding review of a Potential Violation and an opportunity to cure, except with respect to matters requiring interpretation of the Injunctive Relief Terms subject to Section XIX.C.2. The objective of the Monitor shall be to facilitate a resolution among the parties, providing an opportunity to cure, as applicable, for the party against whom a Potential Violation has been alleged.
  - 3. No less than six (6) months before the Monitor's term expires pursuant to Section XVIII, the State Compliance Review Committee and Anda shall meet and confer in good faith to determine the parameters and processes for continued enforcement, consistent to the maximum extent possible with the provisions set forth in Section XIX, for the period after the Monitor's term has ended. Absent agreement between the State Compliance Review Committee and Anda, all provisions set forth in Section XIX involving the Monitor are excused after the Monitor's term has ended.
  - 4. Should Anda allege in good faith that a Settling State or the Monitor has impaired the ability of Anda to meet the Injunctive Relief Terms, Anda may



request the State Compliance Review Committee to mediate any dispute in an effort to avoid the time and expense of litigation regarding interpretation and enforcement of the Injunctive Relief Terms.

- B. Process for Review of Potential Violations and Opportunity to Cure:
  - 1. <u>Definition of "Potential Violation":</u> A Potential Violation occurs when Anda is alleged to not be in substantial compliance with (i) the Injunctive Relief Terms or (ii) a Corrective Action Plan adopted consistent with the process set forth in Section XIX.B.7.
  - 2. <u>Submission of Notice of Potential Violation</u>. An allegation of a Potential Violation shall be submitted to the State Compliance Review Committee in writing by one or more Settling States ("Notice of Potential Violation" or "Notice") and shall include the following to the extent practicable:
    - a) Specification of the particular Injunctive Relief Term(s) and/or Corrective Action Plan(s) implicated by the Potential Violation;
    - b) Description of the Potential Violation with specificity;
    - c) The reasoning for and, if available, any documentation supporting the allegation that a Potential Violation has occurred, including whether the Potential Violation is a matter identified by the Monitor in an Audit Report; and
    - d) Description of the time-sensitivity of the Potential Violation, if relevant.
  - 3. <u>Assignment to Monitor.</u> The State Compliance Review Committee shall review every Notice. If the State Compliance Review Committee reasonably believes that further review is warranted, the State Compliance Review Committee shall forward the Notice to the Monitor. The Monitor shall ensure that Anda receives a copy of the Notice and a proposed schedule consistent with the process set forth in Sections XIX.B.4 and XIX.B.
  - 4. <u>Response to Notice of Potential Violation</u>. Within thirty (30) days of receipt of the Notice of Potential Violation, Anda shall provide a written response to the referring Settling State(s), the Monitor, and the State Compliance Review Committee (collectively with Anda, the "parties to the Notice")". The response (a) shall set forth the reasons Anda believes that it is in substantial compliance with the relevant Injunctive Relief Term(s) and/or Corrective Action Plan(s), and (b) as applicable, shall explain efforts undertaken to cure the Potential Violation and a schedule for completing the efforts to cure.
  - 5. <u>Conference for Parties re Notice of Potential Violation</u>. The parties to the Notice shall meet or otherwise confer regarding the Potential Violation. The parties and the Monitor shall make themselves available for such a meeting (which may at any party's election be a virtual or technology-based



meeting), provided, however, that the meeting is not required to take place sooner than fifteen (15) days after a written response to the Notice of Potential Violation.

- 6. <u>Process for Previously-Submitted Notices of Potential Violation.</u> At the request of the parties to a Notice, the Monitor shall determine whether the Notice implicates the same or similar issues as a previously submitted Notice involving Anda or is a matter previously identified by the Monitor in an Audit Report involving Anda, and make an initial determination as to whether the issues needs to be addressed anew. The Monitor shall inform the Settling State and Anda of its determination within five (5) business days of receipt of the Notice. The Settling State and Anda shall have five (5) business days to object to the determination. If an objection is made, the Monitor shall respond to the objection within five (5) business days. If no objection is made, the party involved in the prior Notice may rely on the response to the previously submitted Notice or matter previously identified by the Monitor in an Audit Report and no further action shall be required.
- 7. <u>Monitor Resolution of Potential Violation and Opportunity to Cure.</u> Within thirty (30) days of the meeting pursuant to Section XIX.B.5, the Monitor, taking into consideration the submissions of the parties involved in the Notice and other information available to the Monitor, shall resolve the Notice as follows:
  - a) If the Monitor reasonably believes that a Potential Violation is not ongoing or has been substantially resolved as of thirty (30) days from the meeting pursuant to Section XIX.B.5, the Monitor shall provide written notice to the State Compliance Review Committee and the Settling State(s) and Anda.
  - b) If the Monitor reasonably believes that a Potential Violation is ongoing and has not been substantially resolved as of thirty (30) days from the meeting pursuant to Section XIX.B.5, the Monitor shall provide written notice to the State Compliance Review Committee and the Settling State(s) and Anda and request that Anda prepare, within thirty (30) days of the receipt of such written notice, a Corrective Action Plan to remedy such Potential Violation, including a reasonable period for implementation of such plan. The Monitor may extend the period of time to submit a Corrective Action Plan up to ninety (90) days based on a reasonable request by the affected party.
  - c) A Corrective Action Plan may address multiple Potential Violations, and an existing Corrective Action Plan may be amended to address additional Potential Violations.
  - d) Within ten (10) business days of submission of a Corrective Action Plan regarding a Potential Violation, the Monitor shall confer with

the State Compliance Review Committee and the Settling State(s) and Anda regarding the proposed Corrective Action Plan. The Monitor may recommend revisions in its discretion. The conference required by this paragraph may at any party's election be a virtual or technology-based meeting.

- (e) Within thirty (30) days of the conference in Section XIX.B.7.d, the Monitor shall advise the State Compliance Review Committee and the Settling State(s) and Anda whether the Monitor has adopted the proposed Corrective Action Plan or whether the Monitor has adopted it after making modifications. The Monitor shall also set forth a reasonable period for implementation of any such plan that has been adopted. Anda must begin to comply with the Corrective Action Plan within five (5) business days of receiving notice of the Corrective Action Plan has been adopted, unless it seeks review by the State Compliance Review Committee pursuant to Section XIX.C.1.
- C. Enforcement Responsibilities of State Compliance Review Committee:
  - 1. The Settling State(s) or Anda may request the State Compliance Review Committee to review the resolution (including a resolution pursuant to Section XIX.B.7.a) and/or Corrective Action Plan adopted by the Monitor regarding that Notice. Any such request must be made within five (5) business days of a resolution or adoption of a Corrective Action Plan by the Monitor. The State Compliance Review Committee, taking into consideration the resolution by the Monitor, submissions of the Settling State(s) or Anda, and other information available to the Committee, shall within thirty (30) days of receipt of the request resolve the matter by written notice to the affected parties, which shall include the State Compliance Review Committee's reasoning in reaching its resolution. The State Compliance Review Committee may agree, disagree, or modify any resolution or Corrective Action Plan that it reviews. If the Corrective Action Plan is affirmed or affirmed as amended by the State Compliance Review Committee, Anda must within five (5) business days begin to comply with the Corrective Action Plan.
  - 2. The State Compliance Review Committee shall review any issues raised by a Notice regarding the interpretation of the Injunctive Relief Terms at the request of the Settling State(s), Anda, or the Monitor. Such a request may be made at any time after the Notice's submission, and the request will not extend the timelines set forth in Sections XIX.B and XIX.C.1. The State Compliance Review Committee shall notify the Monitor, Settling State(s) and Anda of its determination. Settling States and Anda do not waive their rights to challenge the interpretation of the Injunctive Relief Terms by the State Compliance Review Committee in any subsequent proceeding pursuant to Section XIX.E.2.
  - 3. The State Compliance Review Committee may, independent of a Notice of Potential Violation, review requests by a Monitor, Settling State, or Anda regarding the interpretation of the Injunctive Relief Terms. The State

Compliance Review Committee shall notify the Monitor and requesting party of its interpretation, including the State Compliance Review Committee's reasoning in reaching its conclusion. Settling States and Anda do not waive their rights to challenge the interpretation of the Injunctive Relief Terms by the State Compliance Review Committee in any subsequent proceeding pursuant to Section XIX.E.2.

- 4. The State Compliance Review Committee shall make available to all Settling States and Anda any interpretation it issues pursuant to Sections XIX.C.2 and XIX.C.3.
- D. Composition of State Compliance Review Committee:
  - 1. A Settling State on the State Compliance Review Committee that is in active litigation with Anda, or in another potential conflict of interest involving compliance with Controlled Substances laws and regulations, may not serve on the State Compliance Review Committee, and the remaining Settling States on the State Compliance Review Committee shall within five (5) business days select an alternate Settling State as a replacement.
  - 2. If the affected state on the State Compliance Review Committee disputes that it has a disqualifying active litigation or other conflict of interest, the determination of whether that state has a conflict disqualifying it from serving on the State Compliance Review Committee shall be made by the remaining states on the State Compliance Review Committee.
- E. Enforcement Actions:
  - 1. Any written notice or resolution by the State Compliance Review Committee regarding the matters set forth in Sections XIX.B and XIX.C shall provide the State Compliance Review Committee's assessment of the matter but will not be an official opinion of any individual Settling State.
  - 2. Following the issuance of a written notice or resolution of the State Compliance Review Committee pursuant to Section XIX.C, a Settling State or Anda may take whatever action it deems necessary related to the written notice or resolution issued by the State Compliance Review Committee, provided that the Settling State or Anda is either (a) the Settling State that sought review by the State Compliance Review Committee, or (b) Anda. Such action may include but is not limited to bringing an action to enforce the settlement agreement, filing a new original action, or, the parties to a Notice attempting to negotiate a Corrective Action Plan directly with each other.
  - 3. The Settling States agree that prior to taking any court or administrative action, other than an action that is necessary to address an immediate threat to the health, safety, or welfare of the citizens of the Settling State, or that a public emergency requiring immediate action exists, it will follow the process outlined in Sections XIX.B and XIX.C.



4. A Settling State or Anda must bring a court or administrative action within six (6) months of any resolution of the State Compliance Review Committee, unless the alleged violation is also an independent violation of state or federal law, or an action that a Settling State concludes is necessary to address an immediate threat to the health, safety, or welfare of the citizens of the State, or that a public emergency requiring immediate action exists, in which cases, the applicable statute of limitations (if any) for sovereign actions shall apply.

# EXHIBIT A

#### <u>Exhibit R</u> Agreement on Attorneys' Fees, Expenses and Costs

This Agreement on Attorneys' Fees, Expenses, and Costs ("Fee Agreement") is entered between Teva, Allergan, and the Plaintiffs' Executive Committee appointed in the multidistrict litigation in the Northern District of Ohio, *In re National Prescription Opiate Litigation*, No. 1:17-MD-2804 ("MDL PEC"), in connection with the Teva Global Opioid Settlement Agreement ("Teva Agreement") and the Allergan Public Global Opioid Settlement Agreement ("Allergan Agreement"). This Fee Agreement becomes effective on the Effective Date of the Teva Agreement and Allergan Agreement or the date that the Consent Judgments anticipated under the Teva Agreement and Allergan Agreement become final in 25 Settling States (whichever is later).

#### I. Definitions

- A. This Fee Agreement incorporates all defined terms in the Teva Agreement and Allergan Agreement, unless otherwise defined herein, and shall be interpreted in a manner consistent with the Teva Agreement and Allergan Agreement.
- B. "Allergan." Allergan Finance, LLC (f/k/a Actavis, Inc., which, in turn, was f/k/a/ Watson Pharmaceuticals, Inc.) and Allergan Limited (f/k/a Allergan plc, which, in turn, was f/k/a Actavis plc). Allergan does not include Teva Pharmaceuticals Industries Ltd. ("Teva Ltd."), Teva Pharmaceuticals USA, Inc. ("Teva USA"), Cephalon, Inc. ("Cephalon"), Actavis LLC (f/k/a Actavis Inc.) ("Actavis LLC"), Watson Laboratories, Inc. ("Watson"), Actavis Pharma, Inc. (f/k/a Watson Pharma, Inc.) ("Actavis Pharma"), Actavis Elizabeth LLC ("Actavis Elizabeth"), Actavis Kadian LLC ("Actavis Kadian"), Actavis Laboratories FL, Inc. (f/k/a Watson Laboratories, Inc. - Florida) ("Actavis Labs FL"), Actavis Laboratories UT, Inc. (f/k/a Watson Laboratories, Inc. - Utah) ("Actavis Labs UT"), Actavis Mid Atlantic LLC ("Actavis Mid"), Actavis South Atlantic LLC ("Actavis South"), Actavis Totowa LLC ("Actavis Totowa"), or Anda, Inc. ("Anda").
- C. *"Applicant.*" Any Attorney or MDL Participating Counsel who seeks an award of attorneys' fees from the Attorney Fee Fund pursuant to the procedures established by the MDL Court and the Fee Panel.
- D. "*Attorney*." Any of the following retained through a legal contingency fee or hourly fee contract: a solo practitioner, multi-attorney law firm, or other legal representative of a Participating Subdivision or MDL Participating Counsel. This does not include Subdivision in-house attorneys.
- E. "*Attorney Fee Fund*." An account consisting of funds allocated to pay attorneys' fees approved pursuant to Section III of this Fee Agreement established by Order of and under the ongoing jurisdiction of the MDL Court, as provided below.
- F. "*Common Benefit.*" Work performed for the benefit of all Participating Subdivisions or Tribal Nations, including, but not limited to, pretrial matters, discovery, trial preparation, trial, settlement negotiations, and all other work that advances the interests of the Participating Subdivisions.



- G. *"Common Benefit Fund."* The sub fund of the Attorney Fee Fund described in subsection III.E.
- H. *"Contingency Fee Fund."* The sub fund of the Attorney Fee Fund described in subsection III.F.
- I. "*Cost and Expense Fund Administrator*." The administrator appointed by the MDL Court on August 12, 2021 (MDL Docket No. 3828), to administer the Cost Fund and its sub funds as provided in the Fee Agreement.
- J. "*Court Common Benefit Fund*." The Common Benefit Fund established by the MDL Court in its orders of July 22, 2021, MDL Docket No. 3794, and May 9, 2022, MDL Docket No. 4428.
- K. *"Fee Entitlement."* Any right, entitlement, or expectation, including but not limited to a fee contract, contingent fee contract, agreement, referral arrangement, co-counsel arrangement, State Back-Stop agreement, or any other arrangement by which counsel could receive compensation or other consideration. For the avoidance of doubt, the scope of Fee Entitlement under subparagraph III.G.3.a does not include any Attorneys' fees associated with representation of a State.
- L. *"Fee Panel."* The three-person panel appointed by the MDL Court on August 12, 2021 (MDL Docket No. 3828), to administer and make recommendations for the allocation and distribution of the Attorney Fee Fund and its sub funds as provided in the Fee Agreement.
- M. *"Later Litigating State"* means a State that first files a lawsuit bringing a Released Claim against a Released Entity after the Preliminary Agreement Date.
- N. *"MDL Court.*" United States District Court for the Northern District of Ohio Eastern Division, Case No. 1:17-md-2804, Judge Dan Aaron Polster.
- O. *"MDL Direct Cost Fund."* The cost fund described in subparagraph II.A.3.a below.
- P. "*MDL Participating Counsel.*" MDL Participating Counsel includes an attorney or firm authorized by MDL 2804 Lead Counsel to perform work for the Common Benefit of Participating Subdivisions. By way of example, it would include insurance counsel and appellant counsel.
- Q. "MDL PEC." The Plaintiffs' Executive Committee appointed by the MDL Court.
- R. *"Non-Participating Litigating Subdivision."* A Litigating Subdivision that is not a Participating Subdivision.
- S. "Non-Participating State." A State that is not a Participating State.



- T. *"Participating Litigating Subdivision."* A Litigating Subdivision that is also a Participating Subdivision.
- U. *"Participation Agreement."* An agreement executed by an Attorney that acknowledges the obligation to pay an appropriate MDL Common Benefit Assessment.
- V. "*Qualified Tribal Representation.*" Representation by an attorney of a Participating Tribal Government regarding Released Claims against Released Entities. Such counsel are eligible for Common Benefit Fee consideration. The Teva Tribal Global Settlement and the Allergan Tribal Global Settlement will provide for the contribution to the Common Benefit Fund as determined by the MDL Court.
- W. "*Qualifying Representation.*" Legal services provided for representation of the MDL PEC or Participating Litigating Subdivision regarding Released Claims against Released Entities.
- X. *"State Back-Stop Agreement.*" Any agreement by a Settling State and private counsel for Participating Subdivisions in that State (or legislation enacted in that State) to provide, adjust, or guarantee attorneys' fees and costs, whether from the Attorney Fee Fund or any other source recognized in the agreement or legislation.<sup>1</sup>
- Y. *"Subdivision Cost and Expense Fund."* The fund created to pay approved Subdivision and Tribal Nations costs and expenses as set forth in subparagraph II.A.3.b.
- Z. *"Teva"* means (i) Teva Pharmaceutical Industries Ltd. and (ii) all of its respective past and present direct or indirect parents, subsidiaries, divisions, affiliates, joint ventures, predecessors, successors, assigns, including but not limited to Teva Pharmaceuticals USA, Inc., the Actavis Generic Entities, and Anda Inc.

#### II. MDL Direct Cost Fund and Subdivision Cost and Expense Fund ("Cost Fund")

- A. The total Cost Fund shall be \$30 million dollars funded as set forth below.
  - 1. Total cost to be paid by Teva in each of the relevant Payment Years<sup>2</sup> under this Agreement shall be up to the following amounts, subject to the provisions set forth below:

<sup>&</sup>lt;sup>1</sup> Nothing herein shall be understood to indicate approval for additional State Back-Stop Agreements or modifications of existing State Back-Stop Agreements.

<sup>&</sup>lt;sup>2</sup> Payment Year shall have the same meaning for Teva as set forth in the Teva Agreement and Teva Exhibits M-1 and M-3. Payment Year shall carry the same definition for Allergan as set forth in the Allergan Agreement and Allergan Exhibits M-1 and M-2.

	Cost Fund
Payment Year 1	\$9,000,000.00
Payment Year 2	\$9,000,000.00

2. Total cost to be paid by Allergan in each of the relevant Payment Years under this Agreement shall be up to the following amounts, subject to the provisions set forth below:

	Cost Fund
Payment Year 1	\$6,000,000.00
Payment Year 2	\$6,000,000.00

- 3. The Cost Fund shall be split into the MDL Direct Cost Fund and the Subdivision Cost and Expense Fund.
  - a. The MDL Direct Cost Fund shall be Seven Million Five Hundred Thousand Dollars (\$7,500,000), payable 50% in Year One, and 50% in Year Two. The MDL Direct Cost Fund shall make payment without any delay to reimburse the MDL PEC for an agreed-to portion of the expenses incurred, provided the costs have been approved by the Cost and Expense Fund Administrator appointed by the Court. The MDL Direct Cost Fund will be paid directly to the MDL Opiate Capital Account. The Cost and Expense Fund Administrator may include costs incurred by the MDL PEC in furtherance of litigation, mediation, implementation, and management of the Settlements.
  - b. The Subdivision Cost and Expense Fund shall be Twenty-Two Million Five Hundred Thousand Dollars (\$22,500,000), payable 50% in Year One and 50% in Year Two.
  - c. It is the intention of the Parties that the Cost Fund shall be administered by the Cost Fund and Expense Fund Administrator (MDL Docket No. 3828), who will be governed by the provisions of this Agreement and shall design the process and procedures for the allocation of costs pursuant to this Agreement and the MDL Court's Order.
  - d. The costs of the Cost and Expense Fund Administrator shall be paid from the Cost Fund and allocated by the Cost and Expense Fund Administrator between the MDL Direct Cost Fund and the Subdivision Cost and Expense Fund to fairly charge each fund the cost incurred in implementing and supervising the specific fund.
  - e. The Cost and Expense Fund Administrator shall set the process and procedures for submission of and criteria for applications for payment of



Subdivisions' and Tribal Nations' costs and expenses. The Cost and Expense Fund Administrator shall receive and evaluate applications from Participating Litigating Subdivisions and litigating Tribal Nations, whether filed in Federal Court or State Court, to seek reimbursement for eligible costs in pursuit of claims against Allergan or Teva. The process shall require a showing that the costs or expenses sought were reasonably incurred in furtherance of active litigation of a designated state or federal bellwether trial-set case, or Common Benefit. The Cost and Expense Fund Administrator shall require transparency from all applicants as to any other sources for compensating Attorneys for Subdivisions and Tribal Nations for costs incurred. If funds remain after the reimbursement of approved out-of-pocket costs, the Cost and Expense Fund Administrator may consider reasonable and appropriate payment for client time, costs, or expenses incurred by recognized trial bellwether plaintiffs. At the conclusion of the process, any funds not allocated by the Cost and Expense Fund Administrator shall be transferred to the Common Benefit Fund established in this Exhibit R.

4. In the event that States and Subdivisions enter into an additional global settlement with a party or parties other than Teva or Allergan that is (a) under the jurisdiction of the MDL Court in MDL No. 2804, (b) creates a separate cost fund, and (c) unless the parties agree to another date, such agreement has an effective date prior to June 30, 2023, the Cost and Expense Fund Administrator shall have the authority to aggregate the Cost Fund with the cost fund created under that global settlement agreement. The Cost and Expense Fund Administrator shall have the authority to address the appropriate procedures and required information to allow the costs to be funded from the appropriate cost fund or shared by two or more cost funds.

#### III. Attorney Fee Fund

	Teva Shall Pay	Allergan Shall Pay
Payment Year 1	\$ 46,215,837.93	\$ 40,778,855.53
Payment Year 2	\$ 46,215,837.93	\$ 40,778,855.53
Payment Year 3	\$ 55,215,837.92	\$ 46,778,855.53
Payment Year 4	\$ 55,215,837.92	\$ 46,778,855.53
Payment Year 5	\$ 55,215,837.92	\$ 0.00
Payment Year 6	\$ 55,215,837.92	\$ 0.00

A. An Attorney Fee Fund shall be paid in the following amounts and years:



- B. The Attorney Fee Fund shall consist of the Contingency Fee Fund and the Common Benefit Fund.
  - 1. It is the intention of the Parties that the Contingency Fee Fund and the Common Benefit Fund shall be administered by the Fee Panel (MDL Docket No. 3828), which will be governed by the provisions of this Fee Agreement and shall design the process and procedures for the allocation of fees pursuant to this Fee Agreement and the MDL Court's Order.
- C. The fees to be paid under this Fee Agreement are available for Attorneys engaged in Qualifying Representations and Qualified Tribal Representations only. Fees to be paid under this Fee Agreement are not available prior to the Effective Date of the Teva Agreement and Allergan Agreement or if the Teva Agreement does not proceed past Teva's determination in subsection XI.A of the Teva Agreement or if the Allergan Agreement does not proceed past Allergan's determination in subsection X.A of the Allergan Agreement. Fees to be paid under this Fee Agreement are not available for representation of States, Non-Participating Subdivisions or Non-Litigating Subdivisions and are not available for representation of private hospitals, third-party payors, NAS claimants, personal injury/wrongful death claimants, or any entity other than Participating Litigating Subdivisions. In addition, fees under this Fee Agreement are not available for representation of any individual or entity in matters other than those claims against Released Entities, but may include a reasonable share of representations that involve development of facts for pursuit of opioid-related claims against multiple defendants in the pharmacy, manufacturing, and distribution chain.

#### D. Attorney Fee Fund and Sub Funds.

- 1. There shall be a split of the Attorney Fee Fund into the Contingency Fee Fund and the Common Benefit Fund. The split shall be 40% to the Contingency Fee Fund and 60% to the Common Benefit Fund.
- 2. In no event shall Teva or Allergan be required to pay more into the Attorney Fee Fund in any Payment Year than the maximum amount specified for that Payment Year in subsection III.A., which amounts are reflected in Exhibit M to the Teva Agreement and Allergan Agreement. The amounts allocated to the Contingency Fee Fund and the Common Benefit Fund set by the Fee Panel shall be subject to the reductions and offsets set forth below.
- 3. Awards of fees from the Contingency Fee Fund shall be available to Attorneys with Qualifying Representations of Participating Litigating Subdivisions eligible to receive an allocation under the Teva Agreement and Allergan Agreement, as set forth in Exhibits F-2 and G to the Teva Agreement and Exhibits F and G to the Allergan Agreement, and shall be made applying the Mathematical Model attached as Exhibit "A" to this Fee Agreement. The collection of the data and calculations for the Mathematical Model has been a cooperative effort among private counsel for a large number of Litigating Subdivisions. The analysis has been spearheaded by Joseph Tann and Andrew Arnold. The Fee Panel is



encouraged to continue working with those counsel in application of the Model. The Fee Panel shall oversee the application of the Model and resolve any questions or disputes concerning the eligibility of a Counsel to participate as required in subsection III.G. The Panel is empowered to hear disputes concerning and ensure the accuracy of the mathematical calculation.

- 4. As to awards from the Contingency Fee Fund, there shall be no right of appeal.
- 5. Any appeal of an award of the Fee Panel from the Common Benefit Fund will be made to the MDL Court and be reviewed under an abuse of discretion standard.
- E. Common Benefit Fund (60% of the Attorney Fee Fund).
  - 1. Funds in the Attorney Fee Fund shall be allocated to the Common Benefit Fund according to the schedule set forth below, subject to the adjustments described in paragraph III.E.6. The payments are to be made on the following yearly schedule, subject to the adjustments set forth below:

	Teva Shall Pay	Allergan Shall Pay
Payment Year 1	\$ 27,729,502.76	\$ 24,467,313.32
Payment Year 2	\$ 27,729,502.76	\$ 24,467,313.32
Payment Year 3	\$ 33,129,502.75	\$ 28,067,313.32
Payment Year 4	\$ 33,129,502.75	\$ 28,067,313.32
Payment Year 5	\$ 33,129,502.75	\$ 0.00
Payment Year 6	\$ 33,129,502.75	\$ 0.00

- 2. The Common Benefit Fund shall be available to compensate Attorneys engaged in Qualifying Representations of Participating Litigating Subdivisions and Qualified Tribal Representation of Tribal Participating Governments who:
  - a. have performed work for the Common Benefit of all Participating Subdivisions and/or Tribal Nations consistent with the provisions to the guidelines established by Judge Polster set forth in MDL 2804 and the May 1, 2018 Order, under docket number 358, which is incorporated herein by reference; and
  - b. satisfy the eligibility criteria set forth in subsection III.G.
- 3. For purposes of Common Benefit Fund distribution, Attorneys representing Tribal Nations litigating against Teva or Allergan have also reached a settlement for Released Claims with Teva and Allergan. These settlements shall be the subject of separate agreements with Teva and Allergan. Attorneys representing

Tribal Nations are eligible for Common Benefit consideration, provided such agreements with Teva and Allergan became effective under their terms. Such Attorneys must meet the eligibility criteria in subsection III.G.

- 4. For purposes of Common Benefit Fund distribution, MDL Participating Counsel not engaged in Qualifying Representations of Participating Litigating Subdivisions but who performed work for the Common Benefit pursuant to authorization from the MDL Co-Leads and meet the eligibility criteria in subsection III.G shall be eligible.
- 5. The Common Benefit Fund shall be overseen by the Fee Panel, which shall determine the allocation of funds to eligible Attorneys consistent with this Fee Agreement and the May 1, 2018 Order.
- 6. In assessing the benefits that an Applicant has conferred to Participating Subdivisions (including non-Litigating Subdivisions) and/or Tribes for purposes of any compensation decision, the Fee Panel shall give significant weight to the extent to which (i) the Applicant and his or her clients have contributed to increasing (or reducing) the Initial Participation in the Teva Agreement or the Allergan Agreement, and (ii) the Applicant and his or her clients have contributed to increasing (or reducing) the amounts achieved under Incentive Payments A-D through participation in the Teva Agreement, including the Teva Tribal Agreement, or the Allergan Agreement, including the Allergan Tribal Agreement. The Fee Panel shall also consider additional fee recoveries the Applicant may potentially obtain, including, but not limited to, from attorney fee funds under other settlement agreements, State Back-Stop Agreements, representations of States or Tribal Nations, representations of other clients in opioids-related matters, or through the representation of Subdivision clients, whether they participated in the Teva Agreement or Allergan Agreement or not. It is the intent of this provision to recognize that the goal of the Teva Agreement and Allergan Agreement is to provide for maximum participation by the Subdivisions, maximum abatement funding for all Subdivisions nationally, and the maximum peace for Released Entities. Therefore, representing one or more Non-Participating States or Non-Participating Subdivisions does not further the goal of the Teva Agreement or Allergan Agreement, and should not be considered Common Benefit because it does not increase funds available to Participating Subdivisions' abatement programs. Representing one or more Later Litigating States or Later Litigating Subdivisions is antithetical to the Teva Settlement and the Allergan Agreement and detracts from Common Benefit. The Fee Panel shall consider this concept of "common detriment" set forth in this paragraph in all of its decision making with respect to the allocation of the Attorney Fee Fund among Applicants, as well as, in its discretion, any offsets provided to Teva or Allergan as set forth in subsection III.H. The Fee Panel shall consider the totality of the Applicant's Participating Litigating Subdivisions as compared to the Applicant's Non-Participating Litigating Subdivisions; the Parties recognize that, although the goal is for 100% participation, Applicants with a greater number of clients have a greater probability of having one or more Non-Participating Litigating Subdivisions. As used in this paragraph, "client" or



"representing" a Subdivision shall include any Litigating Subdivision as to which the Applicant has a Fee Entitlement.

- 7. As set forth in subsection III.H, the Fee Panel must consider the factors described in paragraph III.E.6 to determine how and whether to reduce the amounts to be paid by Teva or Allergan under this Fee Agreement and to determine how to allocate funds among Applicants. They may also, at their discretion, consider other factors. Any reduction in payment obligation or credit to be given Teva or Allergan in this Fee Agreement shall be applied against the last Payment Year for that defendant and working backwards. Any reduction to an Applicant not credited to Teva or Allergan shall be allocated to attorneys whose Litigating Subdivision clients participated in the settlement by the Initial Participation Date.
- 8. The MDL PEC will seek, and the Attorneys General for Settling States, Teva, and Allergan, will not oppose, a Common Benefit Fee Order requiring an assessment of 7.5% on the gross recovery (by judgment or settlement) of any Non-Participating Subdivision that is subject to the federal court jurisdiction, represented by a MDL PEC firm, represented by any Attorney receiving fees from the Common Benefit Fund, represented by any Attorney that signed a Participation Agreement or paid in a case otherwise under the jurisdiction of the MDL Court.
- 9. If Teva and Allergan agree to go forward with their respective Agreements under subsections XI.A and X.A of their Agreements, they shall pay the full Common Benefit (60%) Fee into the Common Benefit Fund without regard to the number of Settling States or Participating Subdivisions. Should Teva and/or Allergan pay a judgment to, or settle with, a Non-Participating State or a Non-Participating Litigating Subdivision subsequent to the Reference Date, and such settlement or judgment results in a common benefit fee assessment paid into the Common Benefit Fund or the Court Common Benefit Fund, the following shall apply:
  - a. Teva or Allergan shall be credited dollar-for-dollar for the amount paid for the fee assessment up to 7.5% of the abatement amount derived from the application of the State Global Allocation Percentage as set forth in Exhibit F-1 or the abatement amount derived from the application of the Subdivision and Special District Allocation Percentage as set forth in Exhibit G that the Non-Participating State or Non-Participating Litigating Subdivision would have received if it had participated in the Settlement Agreement;
  - b. Except as set forth below in subparagraph III.E.9.c, for any settlement or judgment that meets the requirements of paragraph III.E.9 that exceeds the abatement amount derived from the application of the State Global Allocation Percentage as set forth in Exhibit F-1 or the abatement amount derived from the application of the Subdivision and Special District Allocation Percentage as set forth in Exhibit G, no credits shall be taken against Teva or Allergan's obligation to make payments into the Common Benefit Fund for that portion of the settlement or judgment in excess of the abatement amount derived from the application of the State Global Allocation Percentage as set forth in Exhibit F.



F-1 or the abatement amount derived from the application of the Subdivision and Special District Allocation Percentage as set forth in Exhibit G;

- c. For any settlement or judgment that meets the requirements of paragraph III.E.9 that exceeds the abatement amount derived from the application of the State Global Allocation Percentage as set forth in Exhibit F-1 or the abatement amount derived from the application of the Subdivision and Special District Allocation Percentage as set forth in Exhibit G that the Later Litigating State or Later Litigating Subdivision would have received if it had participated in the Settlement Agreement, where the Later Litigating State or Later Litigating Subdivision is represented by any member of the MDL PEC or that member's law firm, Teva or Allergan shall be credited dollar-for-dollar for the full amount of the 7.5% common benefit fee assessment paid into the Common Benefit Fund or the Court Common Benefit Fund;
- d. If a credit is made to Allergan or Teva pursuant to subparagraph III.E.9.c., then that amount shall be calculated as a direct reduction to any common benefit fee award made under this Fee Agreement to the MDL PEC firm(s) that represented the Later Litigating State or Later Litigating Subdivision;
- e. Any credits shall be taken first against Teva's or Allergan's payment to the Common Benefit Fund in Teva's or Allergan's respective final Payment Year as set forth in paragraph III.E.1 (for Teva Year 6; for Allergan Year 4), up to the full amount of Teva's or Allergan's final year payment obligation, then from the next-to-final Payment Year's payment obligation, and so on;
- f. Teva and Allergan shall not be entitled to any credits against the Common Benefit Fund for settlements or judgments paid after Teva's or Allergan's final fee Payment Year.
- F. Contingency Fee Fund (40% of the Attorney Fee Fund).
  - 1. Funds from the Attorney Fee Fund shall be allocated to the Contingency Fee Fund on the following yearly schedule, subject to the adjustments set forth below:

	Teva Shall Pay	Allergan Shall Pay
Payment Year 1	\$ 18,486,335.17	\$ 16,311,542.21
Payment Year 2	\$ 18,486,335.17	\$ 16,311,542.21
Payment Year 3	\$ 22,086,335.17	\$ 18,711,542.21
Payment Year 4	\$ 22,086,335.17	\$ 18,711,542.21
Payment Year 5	\$ 22,086,335.17	\$ 0.00
Payment Year 6	\$ 22,086,335.17	\$ 0.00

- 2. The Contingency Fee Fund shall be available to compensate Attorneys engaged in Qualifying Representations of Participating Litigating Subdivisions that meet the criteria set forth in subsection III.G.
  - a. The Contingency Fee Fund shall be available to Attorneys who represent Litigating Subdivisions that are Participating Subdivisions, whether their actions are filed in state or federal court, and meet the eligibility criteria of subsection III.G.
  - b. Participation in the Contingency Fee Fund by counsel that have a case that is not subject to the jurisdiction of the MDL Court shall not create, provide, or waive jurisdiction of the MDL Court over that Litigating Subdivision, that case or Attorneys, other than to oversee the fairness of the distribution process, and enforcement of this Fee Agreement.
  - c. Under the terms of the Teva Agreement and Allergan Agreement Litigating Subdivisions must become a Participating Litigating Subdivision under both Agreements to be eligible to participate. Therefore, Exhibit R applies jointly to Teva and Allergan with the Attorneys' Fee Fund and MDL Cost Fund to include the combined payment from Teva and Allergan.
- 3. Teva and/or Allergan shall each be entitled to a pro-rata reduction to their own portion of the Contingency Fee Fund payment(s) in accordance with subsection III.F.4., unless, by the Payment Date for the Initial Year Payment, (i) 41 states are Settling States for Teva or 43 states are Settling States for Allergan, (ii) 98% of all Litigating Subdivisions are Participating Subdivisions and/or Subdivisions Subject to a Bar, Case-Specific Resolution, and, (iii) 97% of all Non-Litigating Subdivisions and/or Subdivisions Subject to a Bar, Case-Specific Resolution, and, Case-Specific Resolution, in Exhibit I are Participating Subdivisions and/or Subdivisions Subject to a Bar, Case-Specific Resolution, in which case no offset shall be applied.
- 4. If the participation conditions in paragraph III.F.3 are not met, then the amounts owed by Teva and/or Allergan to the Contingency Fee Fund shall be reduced as follows:
  - a. For Non-Settling States, the Contingency Fee Fund payments shall first be reduced by the amounts identified by the Fee Panel, pursuant to paragraph III.H.7, that would have been owed to counsel for Litigating Subdivisions in Non-Settling States, had those States and those Litigating Subdivisions been Settling States and Participating Subdivisions.
  - b. Following the calculation in subparagraph III.F.4.a., the Contingency Fee Fund payments shall be reduced to reflect the non-joinder of Litigating Subdivisions in Settling States by subtracting the amounts identified by the Fee Panel, pursuant to paragraph III.H.7, that would have been owed to counsel for Non-Participating Litigating Subdivisions in Settling States had such Litigating Subdivisions been Participating Subdivisions.



- 5. In the event that after the date of the Settlement Agreement Teva, prior to the Effective Date of the Teva Agreement, or Allergan, prior to the Effective Date of the Allergan Agreement, settles with any Litigating Subdivision that would have been eligible to participate in the defendant's Agreement, and, under such settlement agreement pays attorneys' fees, the Fee Panel shall treat those Litigating Subdivisions as Participating Litigating Subdivisions and, applying the same criteria applicable to all Attorneys for Participating Litigating Subdivisions, determine what amount they would have been paid from the Contingency Fee Fund if they had become Participating Subdivisions under the Teva Agreement or the Allergan Agreement without such prior settlement. That sum, rather than being paid to the Attorney for the previously settling Litigating Subdivision, shall be credited and/or returned to Teva or Allergan as if determined under (a)(ii) above, except that such credit shall not be greater than the amount paid to the Attorneys under the Litigating Subdivision's prior settlement agreement and credits apply equally over the Fee Payment Years.
- 6. During the period between the Preliminary Agreement Date and the Effective Date, the MDL PEC, as well as Litigating Subdivisions' Attorneys, shall make best efforts to cease litigation activity against Teva and Allergan, including by jointly seeking stays or severance of claims against Teva and Allergan, where feasible, or postponements if a motion to stay or sever is not feasible or is denied, so long as such actions are not otherwise detrimental to the Litigating Subdivision.

#### G. Eligibility.

1. It is the intention of all parties participating in the Fee Panel process that there should be total transparency to the Fee Panel and to all fund participants. In connection with the process to be developed by the Fee Panel, any and all monies in attorney's fees received or awarded, including prior or future Contingency Fees, Common Benefit Fees, referral fees, expenses paid, promises for payment, or any other Fee Entitlement, to any Applicant in any opioid litigation shall be disclosed to the Fee Panel as a condition of participating in the Attorney Fee Fund and prior to an award from the Fee Panel. Any payment, expectation of payment or perceived entitlement to participate in a State Back-Stop Agreement or any other agreement reached with a Settling State or any Subdivision or any other source regarding payment of fees must be disclosed to the Fee Panel. Similarly, any right to payment from any other fund, for example a fund for payment to lawyers representing Settling States or Tribal Nations or Subdivisions shall be disclosed to the Fee Panel. Because it is anticipated that there will be multiple firms listed on contingent fee agreements with Litigating Subdivisions, the Fee Panel shall establish procedures, with input from Attorneys for Participating Litigating Subdivisions, for who should petition for fees from such groups and to whom the fee shall be paid and thereafter distributed to co-counsel in accordance with applicable agreements. For the avoidance of doubt, all Attorneys that are part of such groups must meet the eligibility criteria in paragraph III.G.3, must be subject to the criteria set forth in subsection III.C, and must be disclosed to the Fee Panel.



- 2. An Applicant may apply for and recover attorneys' fees from the Common Benefit Fund, the Contingency Fee Fund, and any fund created by a past or future State Back-Stop Agreement, provided the Applicant satisfies the requirements relevant to each such fund and requirements for disclosure to the Fee Panel.
- 3. An Attorney may not receive any payment from the Attorney Fee Fund (which includes both the Contingency Fee Fund and the Common Benefit Fund) unless the following eligibility criteria are met and annually certified by the Attorney:
  - a. The Attorney must expressly waive the enforcement against the Litigating Subdivision client of all Fee Entitlements (other than under State Back-Stop Agreements) arising out of or related to any or all Qualifying Representations of any Participating Litigating Subdivision prior to applying for attorneys' fees from the Attorney Fee Fund. All applications for attorneys' fees under this Fee Agreement shall include an affirmation by the Attorney of such waiver and notice to the client(s) of such waiver. Such waiver shall not preclude the Attorney from submitting such Fee Entitlements to the Fee Panel as a factor for consideration in allocating payments from the Attorney Fee Fund or in connection with a State Back-Stop Agreement. For the avoidance of doubt, no Attorney may recover fees under this Fee Agreement unless the Attorney expressly agrees not to enforce Fee Entitlements as to each and every Participating Litigating Subdivision represented by that Attorney, but such Attorneys may participate in and receive funds from a State Back-Stop Agreement.
  - b. The Attorney must represent that s/he has no present intent to represent or participate in the representation of any Later Litigating Subdivision or Later Litigating State with respect to Released Claims against Released Entities.
  - c. The Attorney must represent that s/he has not and will not engage in any advertising or solicitation related to Released Claims against Released Entities where such advertising or solicitation relates to a representation of a Subdivision eligible to be a Participating Subdivision after the Reference Date unless the Attorney is recommending participation in the Agreement.
  - d. The Attorney must represent s/he will not charge or accept any referral fees for any Released Claims brought against Released Entities by Later Litigating Subdivisions or Later Litigating States. This representation shall not prohibit Attorneys from receiving allocated shares of any future common benefit assessments arising out of settlements or judgments with Later Litigating Subdivisions or Later Litigating States that are the result of the MDL Court's Common Benefit order.
  - e. The Attorney may not have and must represent that s/he does not have a Fee Entitlement related to a Later Litigating Subdivision or Later Litigating State, other than a potential Common Benefit Fee.



- f. The Attorney must fully disclose the participation, or the anticipation of participation, in any agreement with a Settling State or Participating Subdivision concerning fees arising out of or related to the Teva Agreement or Allergan Agreement, including any fees paid or anticipated to be paid or any State Back-Stop Agreement.
- g. The Attorney must identify for the Fee Panel whether s/he utilized state litigation work product or MDL work product, including but not limited to ARCOS data, document repositories, experts developed in the MDL, trial transcripts, or deposition transcripts. The Attorney must identify whether s/he signed the MDL Participation Agreement.
- h. Any Attorney who applies for fees from one or both Funds must represent that, having exercised his/her independent judgment, s/he believes the Teva Agreement and the Allergan Agreement to be fair and will make or has made best efforts to recommend both Agreements to his or her Subdivision clients in Settling States. For avoidance of doubt, each Attorney is expected to exercise his or her independent judgment in the best interest of each client individually before determining whether to recommend joining the settlement. All applications for attorneys' fees or costs under this subsection shall include an affirmation by the Attorney in compliance with the foregoing subparagraphs.
- 4. No Attorney receiving fees under this Fee Agreement may apply for or recover from the Attorney Fee Fund fees arising from representing a Non-Participating Subdivision except Common Benefit Fees as described in paragraph III.E.2. All applications for attorneys' fees under this subsection shall include an affirmation by the Attorney of compliance with this paragraph.
- 5. An Attorney who has filed an application under this subsection and received an award of attorneys' fees shall provide a certification of compliance with the requirements of this Fee Agreement annually during the years upon which they are still entitled to receive attorneys' fee payments under this Agreement. This certification will be done as directed by the Panel.
- 6. If, at any time, the Attorney is unable to make the representations set forth in this subsection, such representations become untrue, or the Attorney falsely represents compliance with the eligibility criteria, the Attorney shall cease to be eligible to receive funds from the Attorney Fee Fund until further review by the Fee Panel of the Attorney's eligibility under and compliance with this subsection.
- 7. If an Attorney has a Fee Entitlement with a Later Litigating Subdivision or Later Litigating State or otherwise becomes unable to reaffirm compliance with the eligibility criteria set forth above, the Attorney shall notify the Fee Panel. For the avoidance of doubt, any Attorney who undertakes any new representation of, or has a Fee Entitlement with, a Later Litigating Subdivision or Later Litigating State shall be prohibited from receiving any future funds from the Attorney Fee Fund.



If an Attorney fails to notify the Fee Panel of such Fee Entitlement with a Later Litigating Subdivision or Later Litigating State, the Attorney shall be required to refund amounts previously paid. The Fee Panel shall notify Teva and Allergan when it receives notification.

- 8. To the extent an Attorney who has received compensation from the Attorney Fee Fund based on Qualifying Representations of Participating Litigating Subdivisions under the Teva Agreement or the Allergan Agreement, represents a Later Litigating Subdivision or Later Litigating State, such Attorney shall be obligated to refund such amounts received as compensation from the Attorney Fee Fund to Teva or Allergan. Teva, Allergan, or such Attorney may bring any dispute as to whether such Attorney shall be obligated to refund such amounts received from the Attorney Fee Fund to Allergan or Teva to the Fee Panel. Nothing herein shall require a multi-attorney law firm that has received compensation from the Attorney Fee Fund to refund such amounts if an attorney of the firm that is no longer affiliated with such law firm, after such departure, represents a Later Litigating Subdivision or Later Litigating State, provided that (a) neither the law firm nor any of its other attorneys have any contractual or financial arrangement regarding, stand to benefit directly or indirectly from, or directly or indirectly provide financial or other support of any kind to, the former attorney's representation of the Later Litigating Subdivision or Later Litigating State and (b) if the former attorney was a partner or owner of the multi-attorney law firm at the time that the law firm received compensation from the Attorney Fee Fund, the former attorney shall be obligated to refund such amounts as the former attorney earned as a result of the compensation that the law firm received from the Attorney Fee Fund.
- 9. In the event that an Attorney is deemed ineligible by the Fee Panel (whether based on its initial application or subsequent recertification), the Fee Panel shall provide notice to the Attorney and give the Attorney 30 days to provide additional information such that the Fee Panel could re-consider the Attorney's eligibility.
- 10. To the extent that an Attorney has a Fee Entitlement with a Participating Subdivision and is authorized to bring Released Claims against Released Entities, but such authorization is, in scope, less broad than the category of Released Claims set forth in the Teva Agreement or Allergan Agreement, such Attorney may participate fully in both the Contingency Fee Fund and the Common Benefit Fund, without any reduction imposed by the Fee Panel due to the scope of the authorization, so long as the Participating Subdivision fully releases all Released Claims against Released Entities.
- 11. Attorneys applying to the Attorney Fee Fund knowingly and expressly agree to be bound by the decisions of the Fee Panel, subject to the limited appeal rights set forth in this Fee Agreement, and waive the ability to assert the lack of enforceability of the allocation reached through the procedures outlined herein.
- 12. Applicants are under an ongoing obligation to inform the Fee Panel in writing of any additional fees earned, expected, or received related to any Opioid litigation throughout the period of the Fee Panel's operation.



### H. Calculation of Amounts Due.

- The Fee Panel shall be solely responsible for determining the amount of fees to be paid to each Applicant. None of the Released Entities shall have any responsibility, obligation, or liability of any kind whatsoever with respect to how attorneys' fees are calculated under this subsection, except that the Fee Panel may receive information from Teva or Allergan as to (a) the identity of Participating, Non-Participating, Litigating, Later Litigating, and Non-Litigating Subdivisions; (b) the impact of non-participation by a Litigating Subdivision as is relevant to the Fee Panel's determination in paragraph III.E.6; and (c) such other information as Teva or Allergan may voluntarily elect to provide.
- 2. The Fee Panel shall establish procedures for making determinations under this Fee Agreement consistent with this Fee Agreement and orders of the MDL Court. Such procedures may include submission of documentary and/or other evidence, interviews with Applicants and/or other counsel (including counsel for Teva and Allergan) that the Fee Panel deems appropriate, and/or other means of creating a record upon which fee awards will be based.
- 3. In making determinations under this Fee Agreement, the Fee Panel must apply the eligibility criteria set forth in subsection III.G of this Fee Agreement and the criteria set forth in paragraph III.E.2. In addition, the Fee Panel will give consideration in regard to Common Benefit Fund awards to the *Johnson* factors, as well as the following factors (which factors may be applied and given relative weight in the Fee Panel's discretion):
  - a. The Applicant's contemporaneously recorded time and labor dedicated to Qualifying Representations along with the Applicant's financial commitment to such Qualifying Representations. Claimed "time" will not be automatically accepted by the Fee Panel but will be critically reviewed and given substantially more weight and consideration if such time was subject to the audit process described in any Pretrial Order(s) governing the collection of common benefit time;
  - b. The novelty, time, and complexity of the Qualifying Representations;
  - c. The skill requisite to perform legal services properly and undesirability of the case;
  - d. The preclusion of other employment by the Applicant due to time dedicated to Qualifying Representations;
  - e. The Common Benefit, if any, alleged to have been conferred by the Applicant and whether such Common Benefit work product by that Applicant was used by others in parallel litigations against Released Entities whether within or outside the MDL, provided that any Applicant claiming that s/he substantially benefited cases other than those in which s/he entered an appearance as



counsel must substantiate such claims by proffering factual support, such as proper supporting affidavits or other documents as determined by the Fee Panel with input from Attorneys for Participating Litigating Subdivisions;

- f. Any "common detriment," as set forth in paragraph III.E.6.
- g. Any contingent fee agreement or other Fee Entitlement with Participating Subdivisions, enforcement of which, except for State Back-Stop Agreements, are waived in conjunction with the application, the nature and extent of any work for those Participating Subdivisions, whether such Participating Subdivisions actively litigated and, if so, the nature and procedural history of such case(s);
- h. The experience, reputation, and ability of the Applicant;
- i. Whether the Applicant's clients brought Released Claims against Released Entities;
- j. The status of discovery in cases primarily handled by the Applicant;
- k. The nature of any work by the Applicant on "bellwether" cases or cases that were similarly active in litigation;
- 1. Any pressure points successfully asserted by the Applicant in cases against Teva or Allergan or any risk for Teva or Allergan created by the Applicant in cases against them;
- m. Any risk for defendants created by Applicants in cases against Teva or Allergan;
- n. Successful and unsuccessful motion practice in cases worked on by the Applicant;
- o. The date of filing of any cases filed by the Applicant;
- p. Obtaining consolidation of the litigation in the Applicant's jurisdiction;
- q. The number and population of entities represented by the Applicant and the fees that would have been awarded under extinguished contingent fee arrangements;
- r. Whether the Applicant's clients brought claims against Teva or Allergan;
- s. Whether the Applicant has had a leadership role in the litigation, whether in state or federal court;
- t. Whether the Applicant has had a leadership role in any negotiations aimed at resolving the litigation;



- u. Whether the Applicant's cases have survived motions to dismiss;
- v. The extent to which the Applicant contributed to the work product used for the common benefit of opioids litigants, including, without limitation, work on ARCOS data, Prescription Data Monitoring Programs, IQVIA data, depositions, document production and analysis experts, motions, briefs and pleadings, trial preparations, and trials;
- w. The extent to which litigation was done prior to and contributed to completion of settlement negotiations, as distinct from litigation that was done litigating after the announcement of the Teva Agreement or Allergan Agreement, such latter litigation both being of less value and potentially resulting a common detriment to the settlement process; and
- x. Any other factors that the Fee Panel finds to be appropriate to consider after input from Applicants to the Attorney Fee Fund.
- 4. In the event that States and Subdivisions enter into an additional global settlement with a party or parties other than Teva or Allergan that is (a) under the jurisdiction of the MDL Court in MDL No. 2804, (b) creates a separate common benefit fund to be administered by the Fee Panel, and (c) unless the parties agree to another date, such agreement has an effective date prior to June 30, 2023, the Fee Panel may:
  - a. Consolidate the Common Benefit approval process to include evaluation of all Common Benefit Applications for all settlements entered after November 14, 2022;
  - b. Determine the fair and equitable allocation of the Aggregate Common Benefit Fees that come after November 14, 2022;
  - c. Give consideration to the amount and timing of each settlement, including the amount and timing of Common Benefit Fees;
  - d. The Fee Panel shall abide by the applicable Attorney Fee Agreement in each of the Settlements in Allocating the Common Benefit Fees provided for in the Settlement; and
  - e. Be guided in their work by the Orders of the Court related to Fees and Costs.
- 5. The Fee Panel shall develop procedures for receiving a single application, which may be updated or amended based on new information (such as participation by additional Litigating Subdivisions) from each Applicant seeking compensation from each sub fund of the Attorney Fee Fund pursuant to processes and procedures developed by the Fee Panel, which shall not be inconsistent with this Fee Agreement. Any request for attorneys' fees not included on the single application or through the updating/amendment process designed by the Fee Panel



shall be deemed waived. For purposes of transparency and to permit the Fee Panel to conduct its work, the application from each Applicant shall, at a minimum, require each Applicant to:

- a. Identify all Litigating Subdivisions for which s/he is seeking payment from the Attorney Fee Fund;
- b. Identify all Subdivisions in both Settling and Non-Settling States (and, where applicable, Tribal Nations) with respect to which s/he has a Fee Entitlement with respect to Relevant Claims against Released Entities, and identify all co-counsel in such cases;
- c. Identify which of those Subdivisions are Participating Subdivisions and which are not (with similar information for Tribal Nations, where applicable);
- d. Specify the specific fund or funds within the Attorney Fee Fund from which the Attorney is seeking compensation;
- e. Demonstrate his or her eligibility for compensation from the relevant sub funds within the Attorney Fee Fund pursuant to the criteria set forth for the relevant sub fund;
- f. Identify any and all Fee Entitlements from representations of States, Tribal Nations, or other plaintiffs related to Released Claims against Released Entities or in opioids-related matters;
- g. Notwithstanding "a-f" above, the Panel may consider a supplemental application if the Applicant shows good cause why circumstances exist that will lead to consideration for additional Common Benefit award. Examples would include, but are not limited to, an Applicant having Non-Participating Litigating Subdivision clients that subsequently become Participating Subdivisions, a Bar Date passes that increases participation or the Participation Tier, or an Allocation Agreement is reached.
- 6. With respect to the Common Benefit Fund, the Fee Panel shall (subject to any applicable MDL Court Order):
  - a. Review the applications of all Applicants seeking compensation from the Common Benefit Fund, including determining eligibility for each Applicant as set forth in subsection III.G.
  - b. Reduce, on an annual basis, Teva's or Allergan's payment obligations, as set forth in paragraph III.E.7. The Panel shall inform Teva or Allergan, and the MDL PEC of all such amounts and adjust payment obligations accordingly.
  - c. Using criteria set forth in subsections III.E and III.H, allocate amounts from the Common Benefit Fund to eligible Applicants, including payment amounts for each Payment Year. In making such allocations, the Panel shall apply the



principles set forth in paragraph III.E.6 and shall allocate any reduction in the payments specified in paragraph III.E.7 to the amounts paid to Applicants with a Common Benefit Fee Entitlement.

- 7. With respect to the Contingency Fee Fund, the Fee Panel shall:
  - a. Review the applications of all Attorneys seeking compensation from the Litigating Subdivision Fee Fund, including determining eligibility for each Attorney as set forth in subsection III.G.
  - b. Apply the Mathematical Model in Exhibit A.
  - c. Use such allocations to reduce on an annual basis the payment obligations of Teva or Allergan to the Attorney Fee Fund as set forth in paragraph III.F.4, and distributions therefrom, and inform Teva or Allergan and the MDL PEC of all such adjustments.
- 8. To the extent that there is a dispute about the calculations of the Fee Panel related to the amounts that Teva or Allergan is required to pay (including application of any reductions or offsets under this Fee Agreement), such disputes shall be presented to the Fee Panel and any disputed funds be paid into/held in escrow. The Fee Panel shall resolve such disputes expeditiously, with either Party having the right to seek review from the MDL Court.
- 9. For purposes of determination of fee or cost awards, allocations, reductions, and possible reversions under this Fee Agreement, unless specified otherwise a Subdivision will be considered a Non-Participating Subdivision if it is not a Participating Subdivision as of the deadline for the application for the fee at issue (or, if the determination does not involve a specific application, the date on which the record for such determination closes).
- 10. In the event that the Fee Panel, through the use of the Mathematical Model set forth in Exhibit A, allocates funds from the Contingency Fee Fund for an Attorney based on a Qualifying Representation of a Participating Litigating Subdivision and that Subdivision is in a Settling State in which the Consent Judgment has not been approved, such funds shall be placed into escrow until the Consent Judgment is approved, after which time they shall be released.
- I. Miscellaneous.
  - 1. The Fee Panel shall charge an hourly rate approved by the Court. The Pre-Effective Date costs associated with the Cost and Expense Fund Administrator shall be paid from funds in the Cost Fund. Post-Effective Date, the cost of the Fee Panel shall be charged against the applicable Fee Fund based on allocation by the Fee Panel and shall not be otherwise funded by Teva and Allergan.
  - 2. The MDL PEC shall provide to Teva and Allergan information they have that identifies Attorneys who represent Litigating Subdivisions who are not

Participating Subdivisions and who have an obligation to pay a common benefit assessment, either due to the MDL Court's orders or pursuant to a Participation Agreement.

3. Participating Subdivisions agree to instruct their counsel to treat information, work product and expert materials as confidential under Rule 1.6 of the ABA Model Rules of Professional Conduct. Accordingly, an Attorney shall not share information or work product with, or experts or materials to, non-participants (other than the Attorney's own current clients or their lawyers, consultants, experts or other representatives or agents). However, nothing herein shall prevent MDL Leadership or PEC Counsel from fulfilling their obligations in any MDL and the MDL Court Order.

#### IV. Miscellaneous

- A. *Termination*. If the Teva Agreement or Allergan Agreement does not proceed past the Reference Date, whether because Teva and Allergan do not determine to proceed or for any other reason, this Fee Agreement shall be null and void, neither Teva nor Allergan shall have any obligation to make any payments under this Fee Agreement other than Fee Panel costs advanced, and Teva, Allergan, and the PEC shall take such steps as are necessary to restore the *status quo ante*.
- B. *MDL Court Consideration*. This Fee Agreement shall be attached as an exhibit to the Teva Agreement and Allergan Agreement. This Fee Agreement shall also be submitted by Teva, Allergan, and the MDL PEC to the MDL Court for approval pursuant to the motion and order that shall be attached, prior to the Preliminary Agreement Date of the Agreements, as Exhibit B.
  - 1. In the event that the MDL Court, through an order, makes any change to the amounts potentially to be paid by Teva and Allergan under this Fee Agreement, makes any change to the Fee Panel's consideration of the factors set forth in paragraph III.E.6, or any other material change to the draft Order attached as part of Exhibit B or the terms of this Fee Agreement, Teva, Allergan, and the MDL PEC shall meet and confer concerning such changes.
  - 2. If Teva, Allergan, and the MDL PEC are unable to reach agreement and revisions to this Fee Agreement, this Fee Agreement shall be null and void, Teva and Allergan shall have no obligation to make any payments under this Fee Agreement, and Teva, Allergan, and the MDL PEC shall take such steps as are necessary to restore the *status quo ante*.
- C. *Amendment*. Once the MDL Court has entered an order implementing this Fee Agreement, this Fee Agreement can only be amended by (1) written agreement of Teva, Allergan, and the MDL PEC and (2) approval by the MDL Court.
- D. *Jurisdiction and Enforcement*. The MDL Court shall have exclusive and ongoing jurisdiction over the enforcement and implementation of this Fee Agreement as set forth herein. The MDL PEC shall be the Authorized Party to enforce this Fee

Agreement, as to the payment obligations of Teva and Allergan as set forth in this subsection and as to Attorneys making application to the Funds under this Fee Agreement. Solely for purposes of assessing or allocating common benefit fees, the MDL Court will continue to have jurisdiction over the work product developed in the MDL Court by and under the direction of the MDL PEC with respect to claims against Teva or Allergan, including data and documents, depositions, expert reports, briefs and pleadings; and the MDL Court's protective orders, management orders, and other decisions regarding such discovery and other work product, including but not limited to, conditions on its use, will continue in full force and effect. Nothing in this subsection authorizes the MDL Court to act contrary to this Agreement or provides the MDL Court with jurisdiction over the Teva Agreement or Allergan Agreement.

#### Description of Mathematical Model for the Allocation of the Contingency Fee Funds

Allergan Settlement Agreement and Teva Settlement Agreement

This document describes the Mathematical Model for the allocation of the Contingency Fee Fund described in Exhibit R (Agreement of Attorney's Fees, Expenses and Costs) to the Allergan Settlement Agreement and Teva Settlement Agreement, respectively.<sup>1</sup> Awards of fees from the Contingency Fee Funds shall be available to Attorneys engaged in Qualifying Representations of Participating Litigating Subdivisions that meet the eligibility criteria.<sup>2</sup> A Fee Panel shall oversee the application of the Model and resolve any questions or disputes concerning the eligibility of a counsel to participate. The Panel is empowered to hear disputes concerning and ensure the accuracy of the mathematical calculations.

In general terms, allocation of the Contingency Fee Fund shall be made by (1) determining the amount of the Settlement Fund that is attributable to each Litigating Subdivision; (2) making certain adjustments to these amounts based on when the Subdivision filed suit and the terms of the applicable fee contract; and (3) dividing the Contingency Fee Fund proportionately among counsel for each Participating Litigating Subdivision based on the amounts calculated in subpart 2.

The total amount of the Contingency Fee Funds is \$195,364,179.86, of which \$70,046,168.84 is to be contributed by Allergan<sup>3</sup> and \$125,318,011.02 is to be contributed by Teva.<sup>4</sup> Attorneys with Qualifying Representations of Participating Litigating Subdivisions that timely named one or more Released Entities of either Settlement Agreement and meet the other eligibility requirements shall receive the full amount due from the combined Contingency Fee Funds.<sup>5</sup>

Allocation of the Contingency Fee Funds shall be made according to the following steps. These calculations are made only to determine the percentage share of the Contingency Fee Funds that Attorneys for each Participating Litigating Subdivision would receive, *not* for determining the dollar amount each Subdivision would receive.

(1) For each Settling State, attribute 50% of the settlement funds for that State to its Subdivisions according to the Subdivision Allocation Percentage in Exhibit G to the Allergan Settlement Agreement or Teva Settlement Agreement.

Illustrative example for the Allergan Settlement Agreement:



<sup>&</sup>lt;sup>1</sup> See Allergan Settlement Agreement, Exhibit R § III.D.3; Teva Settlement Agreement, Exhibit R § III.D.3.

<sup>&</sup>lt;sup>2</sup> Allergan Settlement Agreement, Exhibit R § III.F.2; Teva Settlement Agreement, Exhibit R § III.F.2.

<sup>&</sup>lt;sup>3</sup> Allergan Settlement Agreement, Exhibit R § III.F.1.

<sup>&</sup>lt;sup>4</sup> Teva Settlement Agreement, Exhibit R § III.F.1.

<sup>&</sup>lt;sup>5</sup> For example, Attorneys with Qualifying Representations whose suits named Teva, but did not name Allergan, shall be treated the same as Attorneys whose suits named Allergan but did not name Teva. Furthermore, Attorneys whose suits named both Allergan and Teva shall be treated the same as Attorneys who named only Teva or Allergan.

- The combined Net Abatement Amount is \$4,984,715,862 (\$1,799,186,751 for Allergan and \$3,185,529,111 for Teva, including the cash value of the product). See Allergan Settlement Agreement, Exhibit M-1 and Teva Settlement Agreement, Exhibits M-1 and M-2.
- Assume that State A is allocated 1.00000% of the \$1,799,186,751 Allergan Net Abatement Amount.
- 50% of the 1% share allocated to State A is \$8,995,933.76.
- Assume that, per Exhibit G of the Agreement, the Subdivision Allocation Percentage for City B in State A is 1.00000000%.
- For purposes of determining its counsel's share of the Contingency Fee Fund, City B is attributed 1.00000000% of \$8,995,933.76, or \$89,959.34.
- These steps would need to be repeated for the Teva Settlement Agreement since the state allocation percentages are different in that agreement.
- (2) Adjust the amounts in paragraph 1 as follows:
  - *Upward Adjustment for Early Filers.* Increase the amount calculated in paragraph 1 above by 10% for any Litigating Subdivision that named a Released Entity in a suit before December 5, 2017, the date the National Prescription Opiate Litigation MDL was formed. This adjustment must be done individually for each defendant. If the Litigating Subdivision did not name a Released Entity in a suit before December 2, 2022, then fees from the Contingency Fee Fund will not be awarded for otherwise Qualifying Representations of that Participating Litigating Subdivision.

Illustrative Example:

- Assume City C is attributed \$1,000,000 under paragraph 1 above.
- If City C named the defendant(s) before 12/5/2017, the attributed amount would be adjusted to \$1,100,000.
- b. *Determine Amount Due under Contingency Fee Contract.* Determine the amount that would be due to Attorneys with Qualifying Representations of each Participating Litigating Subdivision under the terms of the applicable fee contract if the Participating Litigating Subdivision were to receive the amount calculated in paragraph 2.a. This amount can be referred to as the Contingency Fee Assumption.

```
Illustrative Example:
Continuing the example given in paragraph 2.a, if Attorneys have a
20% contingency fee contract with City C for the relevant
litigation, the amount calculated in this step would be 20% of
$1,100,000, or $220,000.
```



In the next step, the Contingency Fee Assumption is used to determine the percentage share of the Contingency Fee Fund due to Attorneys for each Participating Litigating Subdivision.

- (3) Divide the Contingency Fee Fund proportionately among Attorneys for each Participating Litigating Subdivision in two ways:
  - a. *National Fee Pool Calculation*. Determine each Litigating Subdivision's percentage share of all amounts due under contingency fee contracts nationwide by dividing the Contingency Fee Assumption calculated for each Subdivision in paragraph 2.b by the sum of all Contingency Fee Assumptions. Then multiply that percentage by the total amount of the Contingency Fee Funds to figure each Subdivision's dollar share of the Contingency Fee Funds.

Illustrative example:

- \$220,000 [from para. 2.b] ÷ \$500,000,000 [total amount owed under contingency fee contracts nationwide] = 0.044%<sup>6</sup>
- 0.044% \* \$195,364,179.86 [Contingency Fee Funds] = \$85,960.24
- b. Separate State Fee Pools Calculation. Determine each Litigating Subdivision's percentage share of all amounts due under contingency fee contracts statewide by dividing the Contingency Fee Assumption calculated for each Subdivision in paragraph 2.b by the sum of all Contingency Fee Assumptions in the same State. Then multiply that percentage by the portion of the Contingency Fee Fund that corresponds to that State's Overall Allocation Percentage, shown in Exhibit F of the relevant Settlement Agreement, to figure each Subdivision's dollar share of the Contingency Fee Fund.

Illustrative example:


- 1% \* \$195,364,179.86 = \$1,953,641.80 [amount of the Contingency Fee Fund corresponding to State A]
- Assume a total of \$6,000,000 is owed under contingency fee contracts for State A.
- \$220,000 [from para. 2.b] ÷ \$6,000,000 = 3.66666667%
- 3.66666667% \* \$1,953,641.80 = \$71,633.53

<sup>&</sup>lt;sup>6</sup> In this example, \$500 million is the amount theoretically owed under all contingency fee contracts for litigation against Released Entities as calculated in paragraph 2.b. This amount is illustrative only; the actual amount will not be known until all litigating subdivisions are identified and the terms of all of their contingency fee contracts are collected.



The award of fees to Attorneys with Qualifying Representations of Participating Litigating Subdivisions will be the average of the final amounts calculated in paragraphs 3.a and 3.b above less any amounts the Fee Panel is authorized to, and does, withhold.<sup>7</sup>

Paragraph 3.a represents allocation based on a proportional share of a National Fee Pool, while paragraph 3.b represents allocation based on a proportional share of the Separate State Fee Pools. In other words, for the National Fee Pool described above in paragraph 3.a, the contingency fee contract rate is compared to all other contingency fee contract rates in the nation. For the Separate State Fee Pools described above in paragraph 3.b, the contingency fee contract terms are compared to the other contingency fee contract terms in that same State. The National Fee Pool and the Separate State Fee Pools are given equal weighting. This is illustrated below.



Using the first methodology, Attorneys for two Subdivisions <u>in different States</u> with the same amount calculated under paragraph 2.b would be assigned the same amount under paragraph 3.a. Using the second methodology, Attorneys for the same two Subdivisions would be assigned different amounts under paragraph 3.b because they are in different States. Specifically, the Subdivision in the State with a smaller proportion of Litigating Subdivisions would be allocated more than the Subdivision in the State with a greater proportion of Litigating Subdivisions.

<sup>&</sup>lt;sup>7</sup> The model also enforces a maximum fee award of 20% of the amount calculated in 2.b. This rule is designed to prevent windfalls by addressing over-allocation in a small number of states with relatively few Litigating Subdivisions. The description in this document of the Mathematical Model is by necessity an abstraction; the precise contours of the calculations are defined in the model itself.



# EXHIBIT S [State Outside Counsel Fee Fund]

# Agreement on the State Outside Counsel Fee Fund for Manufacturer Settlements

### 1. **Definitions**.

- a. "<u>Manufacturer</u>" means any of Teva and Allergan, and "Manufacturers" means all of the foregoing.
- b. "<u>Multistate Manufacturer Settlement Agreement</u>" means This Settlement Agreement along with the separate settlement of opioids-related claims among 30 or more states and the other Manufacturer.
- c. "<u>This Settlement Agreement</u>" means the settlement agreement between the Settling States and the Manufacturer to which this Agreement is attached as an Exhibit.
- d. "<u>Settling Manufacturer</u>" means the Manufacturer that is a party to This Settlement Agreement.
- e. "<u>Settling States</u>" has the meaning given such term in the relevant Multistate Manufacturer Settlement Agreement.

2. **Creation of a State Outside Counsel Manufacturers Fee Fund.** The Settling States have agreed to the creation of a state outside counsel fee fund to pay reasonable attorneys' fees of Settling States which have retained outside counsel in connection with litigation against one or more Manufacturers (such fund, the "<u>State Outside Counsel Manufacturers Fee Fund</u>").

3. **State Outside Counsel Manufacturers Fee Fund Administration.** The State Outside Counsel Manufacturers Fee Fund shall be administered separately from any other funds for the payment of attorneys fees or costs in connection with This Settlement Agreement, including any common benefit fund, contingency fee fund for subdivision counsel, state cost fund, or MDL expense fund. If necessary, a committee of Attorneys General shall be convened to oversee the State Outside Counsel Manufacturers Fee Fund (the "<u>Manufacturers Fee Fund</u> <u>Committee</u>"). The Manufacturers Fee Fund Committee shall be appointed by the Settling State Members of the Enforcement Committee and shall be comprised solely of Attorneys General of Settling States that engaged outside counsel to pursue litigation against one or more Manufacturers. The Settlement Fund Administrator (the "<u>Fee Fund Administrator</u>") shall administer the State Outside Counsel Manufacturers Fee Fund according to this Exhibit and, if convened, the guidelines and directives of the Manufacturers Fee Fund Committee.

# 4. State Outside Counsel Manufacturers Fee Eligibility.

- a. To receive any amount from the State Outside Counsel Manufacturers Fee Fund, both of the following must be true:
  - 1. an outside counsel to a Settling State must have filed and maintained



an action in the name of a Settling State or its Attorney General against a Manufacturer in a state or federal court as of November 1, 2022; and

- 2. the State must become a Settling State for each Multistate Manufacturer Settlement Agreement for which it is eligible.
- b. No Settling State (or its outside counsel) shall receive funds from both the State Outside Counsel Manufacturers Fee Fund and any "Additional Restitution Amount" as may be provided for in This Settlement Agreement.
- c. In addition to the eligibility criteria set forth in Paragraph 4.a, above, and for the avoidance of doubt, only Settling States under This Settlement Agreement are eligible to receive any funds paid into the State Outside Counsel Manufacturers Fee Fund as a result of This Settlement Agreement.

5. **State Outside Counsel Manufacturers Fee Fund Amount.** The Settling Manufacturer shall pay funds into the State Outside Counsel Manufacturers Fee Fund in an amount equal to, and on the schedule identified in, Exhibit M (the "<u>Contribution</u>"). The Settling Manufacturer's Contribution shall subject to a reduction as described in Paragraph 8, below.

# 6. State Outside Counsel Manufacturers Fee Fund Availability and Calculation of Amount.

- a. The State Outside Counsel Manufacturers Fee Fund shall be available to compensate private outside counsel for Settling State Attorneys General for approved fees arising out of representation of the Settling State pursuant to the schedule attached to this agreement as Schedule I (the "Fee Schedule").
- b. The Fee Schedule is intended to reflect the fee calculation in subparagraphs 6.c and 6.d, below (the "Fee Calculation"). Subject to adjustments required by Paragraph 8, below, in the event of any discrepancy between the Fee Schedule and the Fee Calculation, the Fee Schedule shall control. Each Settling State, by becoming a Participating State in This Settlement Agreement, agrees that the Fee Schedule reflects the Fee Calculation and waives any right to contest the accuracy of the Fee Schedule, absent manifest error, the exclusion of a Settling State, or the inclusion of a Non-Settling State. The version of the Fee Schedule reflecting any necessary adjustments shall be the "Final Fee Schedule."
- c. Except as provided in Paragraph 6.d, below, fees shall be aggregated across the Multistate Manufacturer Settlement Agreements and be calculated by adding two components: (a) a fixed amount consisting of fifty percent (50%) of the amount of remediation funds allocated to a Settling State and its Subdivisions pursuant to the Multistate Manufacturer Settlement Agreements multiplied by 4.5%; and (b) a proportional percentage of the remaining fee due under that Settling State's contract with its outside counsel assuming that fifty percent (50%) of the Settling State's recovery is allocable to a Settling State (rather than allocable to the Settling State's Participating Subdivisions) so that the fees of all eligible Settling States (minus the fixed amount that



would have been allocated to any Non-Settling States had they become Settling States) exhausts the State Outside Counsel Manufacturers Fee Fund. The proportional share percentage will be the same for each Settling State included in the State Outside Counsel Manufacturers Fee Fund. Except as set forth in Paragraph 6.d, fees shall be split proportionally among each Multistate Manufacturer Settlement Agreement, as set forth on the Fee Schedule.

- d. Notwithstanding the foregoing, fees for the State of Oklahoma, if it becomes a Settling State under the Multistate Manufacturer Settlement Agreement with Allergan, shall be limited to Oklahoma's share of the State Outside Counsel Manufacturers Fee Fund derived from Allergan's Contribution. Oklahoma's share of the State Outside Counsel Manufacturers Fee Fund derived from Teva's Contribution shall be reallocated proportionally among the other Settling States eligible to receive payments from the State Outside Counsel Manufacturer Fee Fund.
- e. All amounts paid will be less any costs or fees of the Fee Fund Administrator. The Fee Schedule reflects a holdback amount of \$50,000 for such administrative expenses of the Fee Fund Administrator, the remainder of which shall be disbursed proportionally to States receiving monies from the State Outside Counsel Manufacturers Fee Fund at the conclusion of such administration.

#### 7. **Payment by the Fee Fund Administrator**.

- a. The Fee Fund Administrator shall hold the Contribution in escrow until the earlier of (1) both Multistate Manufacturer Settlement Agreements become effective or (2) when instructed by the Settling State Members of the Enforcement Committee.
- b. Subject to eligibility pursuant to Paragraph 4, above, a Settling State's outside counsel may receive funds from the State Outside Counsel Manufacturers Fee Fund in the following scenarios ("<u>Payment Scenarios</u>"):
  - The Settling State's outside counsel agrees that the amount listed for such state on the Final Fee Schedule either satisfies in full or exceeds the amounts owed to all such Settling State's outside counsel and such counsel has provided written notice waiving all entitlement to additional fee in respect of any Multistate Manufacturer Settlement Agreement.
  - 2. The Settling State and its outside counsel enter into a signed writing establishing the amount owed to the counsel, which includes an agreement on the payment of the amount listed for such state on the Final Fee Schedule and waives any right of the State or its outside counsel to additional amounts from the State Outside Counsel Manufacturers Fee Fund.
  - 3. A final judgment is entered that is no longer appealable, which judgement adjudicates the amount owed to the Settling State's



counsel in respect of This Settlement Agreement and directs the Manufacturers Fee Fund Committee how to pay the amount listed on the Final Fee Schedule for such State.

If no Payment Scenario is applicable with respect to a Settling State, then the Settling State's share shall be placed in an interest-bearing escrow account (less reasonable expenses of the Fee Fund Administrator) and held unless and until a Payment Scenario is applicable.

- c. Upon the applicability of a Payment Scenario 1 with respect to a Settling State, the Fee Fund Administrator shall pay that Settling State's outside counsel the amount identified on the Final Fee Schedule for such state or such lesser amount that satisfies the Settling State's obligation to its outside counsel in full. Any remaining allocation to such State shall be paid to the Settling State.
- d. Upon the applicability of a Payment Scenario 2 or 3 with respect to a Settling State, the Fee Fund Administrator shall release monies from the State Outside Counsel Manufacturers Fee Fund in either the amount held by the Fee Fund Administrator, if the amount of the agreement or judgment is equal to or more than the amount held, or the amount indicated in the agreement or in the final judgment, if the amount in the agreement or judgment or judgment is less than the amount held.
- e. Nothing herein, including the amounts listed in Paragraph 6 above or on any Fee Schedule, shall prevent a Settling State from arguing in any proceeding with its outside counsel that (i) its recovery was less than fifty percent (50%) of the recovery in the settlement agreement down to and including fifteen percent (15%) of the total recovery; (ii) any payment should be discounted by an appropriate discount rate commensurate to the risk of the settlement agreement and the timeline that the Settling State is receiving its payments; (iii) the settlement amount should be lower because the amount a Settling State receives was reduced because such Settling State's outside counsel failed to obtain joinder from a Settling State's Subdivision(s) that the outside counsel also represented; or (iv) any limitation placed by the Settling Manufacturer bars payment of a higher fee to outside counsel.
- f. In the event the amount due to the Settling State's outside counsel from an escrow account is less than the total amount of funds escrowed on the account of the Settling State, the balance shall be paid to the Settling State. In no event, other than a State becoming a Non-Settling State, shall funds revert to a Manufacturer.

8. **Non-Settling States; Reversion and Redistribution.** Amounts owed by the Settling Manufacturer to the State Outside Counsel Manufacturers Fee Fund shall be reduced by amounts allocated to the fixed amount for such State under This Settlement Agreement in the event that a listed State becomes a Non-Settling State. The payments for the other Settling States reflected in the Fee Schedule shall be adjusted by the Fee Fund Administrator to reflect a



recalculated proportional percentage under the Fee Calculation.

#### 9. Interpretation.

- a. This Agreement shall be an Exhibit to each Multistate Manufacturer Settlement Agreement and shall include the Fee Schedule setting forth the presumptive payment calculations for each eligible Settling State. By joining This Settlement Agreement, each State agrees on the presumptive accuracy of the Fee Schedule, absent manifest error, the inclusion of a Non-Settling State, or the exclusion of a Settling State.
- b. It is the intent of all parties that the State Outside Counsel Manufacturers Fee Fund function in a similar manner, with similar calculations and mechanics, as the "State Outside Counsel Fee Fund" established in Exhibit S of that certain settlement agreement dated as of July 21, 2021 setting forth the terms of settlement between and among McKesson Corporation, Cardinal Health, Inc., and AmerisourceBergen Corporation, on the one hand, and certain settling states and certain participating subdivisions, on the other hand.

# Schedule I to Exhibit S (Allergan/Teva)

# **Final Fee Schedule**

# [This Fee Schedule has been adjusted pursuant to Paragraph 6.b of Exhibit S as of July 23, 2023 to reflect final settlement amounts and allocations]

	Total Fee	Allergan Share	Teva Share
State			
Alaska	\$1,479,408.48	\$496,133.36	\$983,275.13
Delaware	\$2,577,524.43	\$864,396.72	\$1,713,127.71
Georgia	\$7,214,966.18	\$2,419,605.82	\$4,795,360.36
Hawaii	\$1,471,874.85	\$493,606.88	\$978,267.97
Idaho	\$1,591,992.68	\$533,889.51	\$1,058,103.17
Kentucky	\$5,653,827.92	\$1,896,063.63	\$3,757,764.29
Mississippi	\$1,870,288.20	\$627,218.50	\$1,243,069.71
	\$-	\$-	
Nevada			
	\$6,213,500.97	\$2,083,755.18	\$4,129,745.79
New Mexico			
Ohio	\$7,034,487.25	\$2,359,080.54	\$4,675,406.71
Oklahoma	\$1,636,547.74	\$1,636,547.74	\$-
Puerto Rico	\$5,753,066.72	\$1,929,344.28	\$3,823,722.44
South Dakota	\$770,045.42	\$258,241.87	\$511,803.55
	Admin Expense	\$18,024.93	\$31,975.07
	Holdbacks		
	Total	\$15,615,908.97	\$27,701,621.89

Non-Settling States:

•

- Teva and Allergan: NV
  - Para 8 2.25% Reduction:
    - Teva: **\$968,140.11**
    - Allergan: \$576,771.79

### <u>Exhibit T</u> Agreement on the Joint State Cost Fund

# 1. **Definitions**.

- a. "<u>Opioids Defendant</u>" means Teva, Allergan, or such other defendant in opioids-related litigation that enters into a Multistate Settlement after November 1, 2022, and "Opioids Defendants" means all of the foregoing.
- b. "<u>Multistate Settlement</u>" means this Settlement Agreement along with any other settlement of opioids-related claims among 30 or more states and an Opioids Defendant.
- c. "<u>Settlement Agreement</u>" means the settlement agreement between the Settling States and the Opioids Defendant to which this Agreement is attached as an Exhibit.
- d. "<u>Settling Opioids Defendant</u>" means the Opioids Defendant that is a party to the Settlement Agreement.
- e. "<u>Settling States</u>" has the meaning given such term in the Settlement Agreement.

2. Creation of a State Cost Fund. The Settling Opioids Defendant and the Settling States agree to the creation of a fund to pay costs and expenses associated with litigation and investigations related to the opioids litigation (such fund, the "State Cost Fund"). The State Cost Fund shall be administered separately from any other funds for the payment of attorneys fees or costs in connection with the Settlement Agreement, including any common benefit fund, contingency fee fund for subdivision counsel, subdivision cost fund, or MDL expense fund. However, the State Cost Fund shall be administered jointly with similar "State Cost Funds" created in other Multistate Settlements after November 1, 2022; any state cost funds jointly administered in this manner shall be referred to as the "Joint State Cost Fund." To the extent permissible and feasible, the Joint State Cost Fund may also be jointly administered with any fund for reimbursement of states' litigation and investigation costs established by a bankruptcy plan, including the Mallinckrodt bankruptcy plan, any plans that may emerge from the bankruptcies of Purdue and Endo, and any similar bankruptcies of opioids defendants. To the extent feasible, the Joint State Cost Fund may also be jointly administered with the State Cost Funds established pursuant to the Distributors Multistate Settlement and the Janssen Multistate Settlement.

3. **State Cost Fund Amount.** The Settling Opioids Defendant shall pay into the State Cost Fund in the amount listed on, and on the schedule set forth in, Exhibit M (the "<u>Settling</u> <u>Opioids Defendant's Contribution</u>") for the purpose paying States' costs and expenses associated with to the opioid litigation.

4. **Joint State Cost Fund Committee.** A committee of Attorneys General or their designated representatives (such committee, the "Joint State Cost Fund Committee") shall oversee the Joint State Cost Fund. The committee shall be appointed by the Settling State Members of the Enforcement Committee, who shall aim to (i) have equal representation between states that retained contingency fee outside counsel and states that did not retain contingency fee outside counsel with respect to opioids-related litigation, and (ii) maintain consistency of committee membership across state cost funds that compose the Joint State Cost Fund. The Settling State Members of the Enforcement Committee may by majority vote add to or change the composition of the Joint State Cost Fund Committee.

# 5. Joint State Cost Fund Administrator.

- a. The Joint State Cost Fund Committee may select an administrator (the "Joint State Cost Fund Administrator"), who shall administer the Joint State Cost Fund and direct payments to Settling States according to the guidelines and directives of the Joint State Cost Fund Committee. While the expenses of the Joint State Cost Fund Administrator shall be reimbursable pursuant to the principles and guidelines listed below, the Joint State Cost Fund Administrator shall first rely on any separate funds that may be set aside for such purpose in any Multistate Settlement.
- b. The Joint State Cost Fund Administrator shall be responsible, under the direction and supervision of the Joint State Cost Fund Committee, for receiving and reviewing applications for reimbursement from the Joint State Cost Fund. This may include the creation of an audit process to ensure the integrity of submissions, as well as reimbursement rules to incentivize accurate submissions.

#### 6. State Cost Fund Guidelines and Principles.

- a. Monies in the State Cost Fund shall be released without any delay to reimburse Settling States for documented costs incurred or paid in connection with litigation and investigation related to the opioid litigation.
- b. In allocating the Joint State Cost Fund, the Joint State Cost Fund Committee shall seek to comply with the following principles:
  - 1. Each State Cost Fund should be used to reimburse costs incurred by States that are Settling States in the Multistate Settlement from which funds are paid. (However, the foregoing sentence does not preclude a Non-Settling State that joins a separate Multistate Settlement from participating in the Joint State Cost Fund with respect to contributions made by other Opioids Defendants.)
  - 2. Funds in any State Cost Fund shall be primarily used to reimburse



costs incurred prior to the date on which the relevant Multistate Settlement was first made available for participation to eligible States. Regardless of other factors considered in prioritizing payments, all costs incurred prior to January 1, 2023, shall be paid before any costs incurred after that date are paid.

- 3. The Joint State Cost Fund shall prioritize the reimbursement of the following over reimbursement of any State's litigation or investigation costs:
  - the reasonable costs of the Joint State Cost Fund Administrator;
  - repayment of National Association of Attorneys General grants made in connection with opioid investigations and litigation, without regard to when the grants were made;
  - repayment of state-attributable costs of any mediator in connection with negotiations of a Multistate Settlement;
- 4. The Joint State Cost Fund shall seek to prioritize costs in the following order:
  - litigation-related costs; then
  - investigation-related costs; then
  - settlement and negotiation related costs; then
  - cost shares.
- 5. Costs incurred by a State's outside counsel that the State is contractually obligated to reimburse shall be treated as costs incurred by a State.
- 6. As between similar categories of costs (e.g., defendant-specific litigation-related costs), the Joint State Cost Fund shall first reimburse costs incurred by a State's outside counsel that the State is contractually obligated to reimburse out of its recovery, and then reimburse costs directly incurred by States.
- 7. The Joint State Cost Fund shall be available to reimburse only those costs which have not yet been reimbursed to a State from any other source, including any other fund set aside in a Multistate Settlement or bankruptcy plan for the reimbursement of costs or any individual





state settlements.

- 8. The Joint State Cost Fund should not reimburse expenses that are expected to be reimbursed from another source, such as a bankruptcy debtor, unless such expected reimbursements do not come to fruition within a reasonable amount of time. This includes cost shares paid by states.
- 9. When coordinating among different state cost funds that each could be used to reimburse a given expense, the Joint State Cost Fund Committee may set guidelines to equitably distribute reimbursements across all state cost funds in a manner that prioritizes costs unlikely to be otherwise reimbursed to a similarly situated State.
- The Joint State Cost Fund may deny reimbursement of costs, on either an individual basis or a categorical basis, that a supermajority (75%+) of the Joint State Cost Fund Committee determines to be unreasonable.
- 11. After all costs identified in the foregoing have been reimbursed, the remaining funds in the Joint State Cost Fund shall be distributed to states in proportion to their allocation of remediation payments in the Mallinckrodt bankruptcy plan. Such distribution shall be treated as a reimbursement for States' unenumerated costs of administering the Multistate Settlements and no subdivision shares shall be carved out of such disbursement, nor shall any attorney's fees be assessed against such distribution (unless individually agreed to by a State).
- c. In applying the foregoing principles, the Joint State Cost Fund Committee shall have the discretion to vary their application in order to ensure equity among similarly situated states and to facilitate the ease and speed of administering the Joint State Cost Fund. The Joint State Cost Fund Committee may also apply percentages to approximate costs attributable to a particular Opioids Defendant (or categories of Opioids Defendants) in a manner that seeks to treat similarly situated states equitably.
- d. The Joint State Cost Fund Committee shall establish guidelines for the submission and approval of expenses eligible for reimbursement from the Joint State Cost Fund, which guidelines may be coordinated and consolidated with any similar cost funds in other state opioid settlements for purposes of joint administration and efficiency.
- e. Unless waived by the Joint State Cost Fund Committee, the Joint State Cost



Fund Administrator shall, in accordance with such guidelines, receive from Settling States records sufficient to demonstrate the incurrence and payment of each expense.

f. Where the Joint State Cost Fund Committee determines by a supermajority vote (75%+) that outside counsel for a Settling State has failed to exercise reasonable diligence in reviewing submitted costs for allowability, and such failure has resulted in the reimbursement of unallowed costs to such outside counsel, the Committee shall have the discretion to reduce or recover payments made to such outside counsel in an amount calculated to incentivize the exercise of reasonable diligence.

7. **State Undertakings.** Each State submitting for reimbursement of costs from the Joint State Cost Fund agrees:

- a. to only submit costs allowable under this Joint State Cost Fund Agreement;
- b. to provide all back-up documentation that may be requested with respect to any submitted cost and to make itself available for any questions related to such costs;
- c. to exercise reasonable diligence to ensure that all submitted costs are allowable under (i) this Joint State Cost Fund Agreement, (ii) the State's contract with its outside counsel, if relevant, (iii) state law, and (iv) the policies and procedures applicable to the State's retention of outside counsel, if relevant; and
- d. to promptly return any excess payments made to the State or its outside counsel from the Joint State Cost Fund, including payments made for costs that were reimbursed from another source or are not allowable hereunder.

# EXHIBIT A

#### MISSISSIPPI STATE-LOCAL GOVERNMENT OPIOID LITIGATION MEMORANDUM OF UNDERSTANDING

WHEREAS, the people of the State and its communities have been harmed by the actions and nonfeasance committed by certain entities within the Pharmaceutical Supply Chain; and,

WHEREAS, the State, through its Attorney General, and certain Local Governments, through their elected representatives and counsel, are separately engaged in litigation seeking to hold Pharmaceutical Supply Chain Participants accountable for the damage caused by their actions and nonfeasance; and,

WHEREAS, the State, through its Attorney General, and its Local Governments share a common desire to abate and alleviate the harmful impacts throughout the State;

NOW THEREFORE, the State and its Local Governments, subject to completing formal documents effectuating the Parties' agreements, enter into this Memorandum of Understanding ("MOU") relating to the allocation and use of the proceeds of Settlements described herein.

A. <u>Definitions</u>

As used in this MOU:

- 1. "The State" shall mean the State of Mississippi acting through the Attorney General.
- 2. "The Parties" shall mean the State and Counties and Municipalities as defined herein.
- 3. "Settlement" shall mean the negotiated resolution of legal or equitable claims against a Pharmaceutical Supply Chain Participant when that resolution has been jointly entered into by the State and the Local Governments.
- 4. "Opioid Funds" shall mean monetary amounts obtained through a Settlement as defined in this MOU.
- 5. "County" shall mean one of the 82 governmental subdivisions in the State recognized and/or established under the Mississippi Constitution of 1890 that filed a lawsuit against settling Pharmaceutical Supply Chain Participants as of August 1, 2021, or has a population greater than 10,000 individuals.
- 6. "Municipalities" shall mean cities, towns, or villages within the State with a population greater than 10,000 individuals and shall also include all cities and towns that filed a lawsuit against settling Pharmaceutical Supply Chain Participants as of August 1, 2021. The singular "Municipality" shall refer to a singular of the Municipalities.

- 7. "Pharmaceutical Supply Chain" shall mean the process and channels through which Controlled Substances are manufactured, marketed, promoted, distributed, or dispensed.
- 8. "Pharmaceutical Supply Chain Participant" shall mean any entity that engages in or has engaged in the manufacture, marketing, promotion, distribution, or dispensing of an opioid analgesic.
- 9. "Population" shall refer to published U.S. Census Bureau population estimates as of July 1, 2019, released March 2020, and shall remain unchanged during the term of this MOU. These estimates can currently be found at <u>https://www.census.gov</u>.
- B. <u>Allocation of Settlement Proceeds</u>
  - 1. All the Opioid Settlement Funds will be deposited into the Attorney General Contingency Fund and thereafter allocated as set forth below:
    - (a) <u>County/Municipality Fund 15%</u>. The County/Municipality fund will receive 15% of all Settlement funds for the direct benefit of Mississippi Counties and Municipalities. The amounts to be distributed to each County and Municipality shall be determined by the Negotiation Class Metrics or other Metrics agreed upon, in writing, by a County and Municipality. Such funds may be spent for opioid abatement, or any purpose deemed appropriate by said County or Municipality.
      - i. A County or Municipality may receive direct payments from this fund only if it executes a timely release as part of the settlement.
      - ii. A non-litigating City or Town with a population under 10,000 shall not receive direct payments, but its payments shall instead be allocated to the County in which it is located.
    - (b) <u>State of Mississippi 15%.</u> The State will receive 15% of all Opioid Funds paid to the State General Fund.
    - (c) <u>University of Mississippi Medical Center's Center for Addiction Medicine</u> (CAM) - 70%. The CAM will receive 70% of all Opioid Funds to establish a new multidisciplinary program through Mississippi's only academic medical center dedicated to both short-term and long-term opioid abatement. In the short-term, CAM will provide a patient-centered treatment program for patients of all ages and across the State through a continuum of inpatient, outpatient, and chronic care settings. This will include leveraging UMMC's Center for Telehealth and utilizing existing and new collaborative community partnerships to address healthcare disparities in rural Mississippi. In the long-term, CAM will become a hub for training medical professionals, including those in pharmacy, nursing, and emergency medicine, to screen, diagnose, and treat individuals



with addiction disorders. CAM will make Mississippi a nationally recognized leader in addiction research and treatment.

#### C. Payment of County/Municipality Counsel and Litigation Expenses

The Parties anticipate that any national settlement will provide for the payment of fees and litigation expenses to counsel for certain Counties and Municipalities. All County/Municipality counsel that seeks attorneys' fees and expenses from their clients shall first seek to recover those amounts from the national settlement. Furthermore, the Parties agree to create a supplemental fee and expense fund (the "County/Municipality Fee Fund" or "CMFF").

- 1. The CMFF shall be used to pay attorneys' fees and expenses for participating Counties/Municipalities in the State that filed opioid lawsuits on or before August 1, 2021 ("Litigating Participating Counties/Municipalities").
- 2. The amount of funds to be deposited in the CMFF shall be contingent upon the overall percentage of Incentive Payments awarded to the State under the national settlements and paid pursuant to the following table. In no circumstance shall the CMFF receive more than 7.5% of the net Total Cash Value received by the State, including any funds received from a national fee fund as described above. If the State does not receive at least 65% of the total available Incentive Payments, the CMFF shall be null and void, and no amounts shall be paid into it.

PERCENTAGE OF INCENTIVE	
PAYMENTS AWARDED	CMFF Percentage
65%	2%
70%	3%
75%	4%
80%	5%
85%	6%
90%	6.5%
95%	7%
100%	7.5%

3. The Parties further agree no counsel for any Litigating Participating County/Municipality shall recover from any national fee fund and the CMFF a combined contingency fee of more than 15% of the Total Cash Value received by their Litigating Participating County/Municipality client. If there are any funds remaining in the CMFF after payment of fees and expenses consistent with the terms of this MOU, those funds shall revert pro rata to the Litigating Participating Counties/Municipalities.

#### D. Amendments, Choice of Law, Venue, Consent Decree

- 1. The Parties agree to make such amendments as necessary to implement the intent of this MOU.
- 2. The Parties agree that this MOU, any amendments thereto, and any issue arising out of or related to this MOU shall be governed by and interpreted according to the laws of the State of Mississippi. Any action to enforce or interpret this MOU, or to resolve any dispute concerning it, shall be commenced and maintained only in a court of competent jurisdiction in Hinds County, Mississippi. The Parties understand and agree that, in connection with a settlement with any Pharmaceutical Supply Chain Participant, the State may file an action court competent jurisdiction in Hinds appropriate in а of County, Mississippi seeking a consent decree approving such settlement and the allocation of Opioid Funds within the State pursuant to this MOU.
- 3. The Parties agree that this MOU will apply to any Settlement with a Pharmaceutical Supply Chain Participant that requires State and County/Municipality resolution.
- E. <u>Signatures</u>

This MOU may be signed and executed simultaneously in any number of counterparts, each of which shall be deemed an original, but all of which together shall constitute one and the same agreement. A signature transmitted by facsimile or electronic image shall be deemed an original signature for purposes of executing this MOU. Each person signing this MOU represents that he or she is fully authorized to enter into the terms and conditions of, and to execute, this MOU, and that all necessary approvals and conditions precedent to his or her execution have been satisfied.

FOR PLAINTIFF THE STATE OF MISSISSIPPI:

Attorney General

FOR \_\_\_\_\_: County/Municipality

Signature

Printed Name and Title